

February 13, 2023

To,
The General Manager
Department of Corporate Services
BSE Limited
P.J. Towers, Dalal Street,
Mumbai - 400 001.

**Scrip Code: 540268** 

**Subject: Earnings Presentation** 

Dear Sir/Madam,

This is to inform you that the Board of Directors of TruCap Finance Limited (Formerly Dhanvarsha Finvest Limited) at its meeting held today i.e. February 13, 2023, has approved the Standalone and Consolidated Unaudited Financial Results for the quarter and nine months ended December 31, 2022, and the same has been uploaded.

A copy of the earnings presentation is attached herewith.

We request you to take the above on record.

Thanking You,

Yours faithfully, For TruCap Finance Limited

Sonal Sharma
Company Secretary & Compliance Officer

Encl: a/a





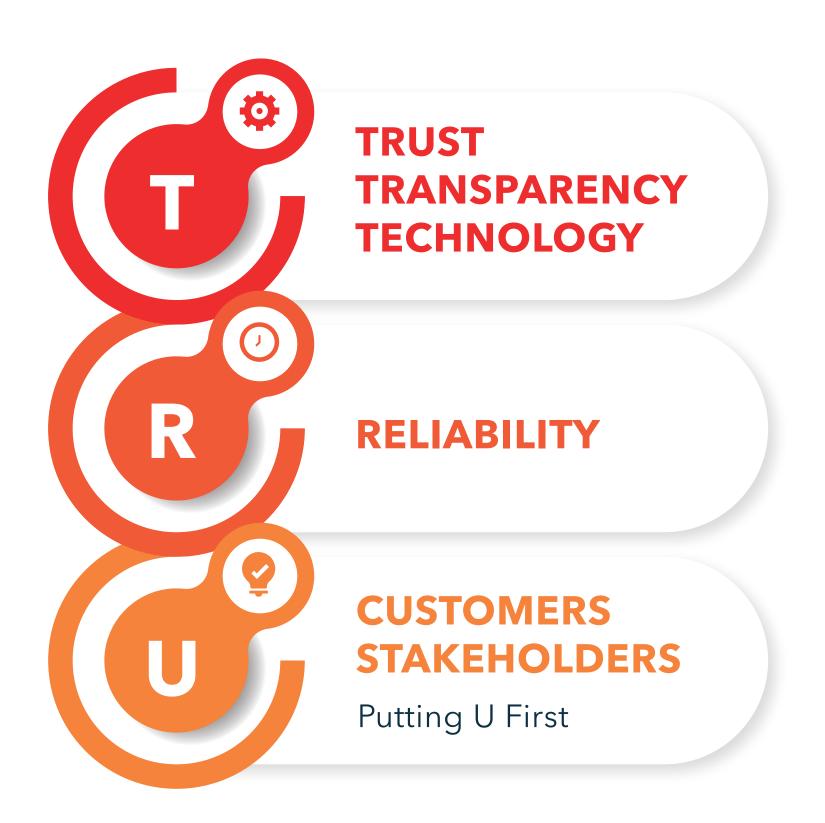
## tru

### Safe Harbor

- This presentation is not a prospectus, a statement in lieu of a prospectus, an ofering circular / memorandum, an advertisement, an ofer, an invitation to ofer or an ofer document in terms of the Companies Act, 2013, the Securities and Exchange Board of India (Issue of Capital and Disclosure Requirements) Regulations, 2009, as amended from time to time, or any other applicable law in India. This presentation does not constitute or form part of, and should not be construed as, directly or indirectly, any ofer or invitation or inducement to sell or issue any securities or an ofer / solicitation of any ofer, to purchase or sell any securities.
- This presentation should not be considered as a recommendation that any person should subscribe or purchase any securities of this Company, its subsidiaries and / or the promoter companies/entities of this Company (collectively, the "Group") and should not be used as a basis for any investment decision. The information contained in this presentation is only current as of its date, unless specified otherwise, and has not been independently verified. Please note that, you will not be updated in the event the information in the presentation becomes stale. You must make your own assessment of the relevance, accuracy and adequacy of the information contained in this presentation and make such independent investigation as you may consider necessary or appropriate for such purpose. Moreover, no express or implied representation or warranty is made as to, and no reliance should be placed on, the accuracy, fairness or completeness of the information presented or contained in this presentation. Further, past performance is not necessarily indicative of future results.
- Any opinions expressed in this presentation, or the contents of this presentation are subject to change without notice. The presentation should not be construed as legal, tax, investment or other advice. None of the Group or any of its ailiates, advisers or representatives accepts any liability whatsoever for any loss howsoever arising from any information presented or contained in this presentation. Furthermore, no person is authorized to give any information or make any representation which is not contained in, or is inconsistent with, this presentation. Any such extraneous or inconsistent information or representation, if given or made, should not be relied upon as having been authorized by or on behalf of the Group.
- This presentation contains certain statements of future expectations and other forward-looking statements, including those relating to the Group's general business plans and strategy, its future financial conditions, growth prospects and future developments in its sectors and its competitive and regulatory environment. In addition to statements which are forward looking by reason of context, the words such as 'may', 'will', 'should', 'expects', 'plans', 'intends', 'anticipates', 'believes', 'estimates', 'predicts', 'potential' 'continue' and similar expressions identify forward-looking statements. All forward-looking statements are subject to risks, uncertainties and assumptions that could cause actual results, performances or events to difer materially from the results contemplated by the such statements. The factors which may afect the results contemplated by the forward-looking statements could include, inter alia future changes or developments in (i) the Group's business, (ii) the Group's regulatory and competitive environment, (iii) the information technology service sector, and (iv) the political, economic, legal and social conditions in India. Given the risks, uncertainties and other factors, viewers of this presentation are cautioned not to place undue reliance on these forward-looking statements.
- The distribution of this presentation in certain jurisdictions may be restricted by law. Accordingly, any persons in possession of this presentation should inform themselves about and observe any such restrictions.



# Tru Cap Finance Lender to India's MSME Needs



#### **TRU Promise**

We stand by the belief that technology & capital can be employed to catalyze the growth journey of MSMEs. It can bring positive social impact by creating opportunities & supporting livelihoods through fostering of talent and facilitating people to lead a more meaningful life.

We want our customers to feel confident dealing with money instead of dread, frustration & helplessness. It is a moment of pride for us if a woman entrepreneur breaks conventional barriers to establish a business and create in turn employment for people to earn their livelihood.

We want businesses to feel secure while expanding their units without the fear of lack of money by ensuring that our support will make their cash inflows run an extra mile to build capacity and improve their profitability.

We want our stakeholders to believe that capital is not difficult but flexible, and we have their back as they chase sustainable economic & business growth.

Another milestone in TruCap's Journey.

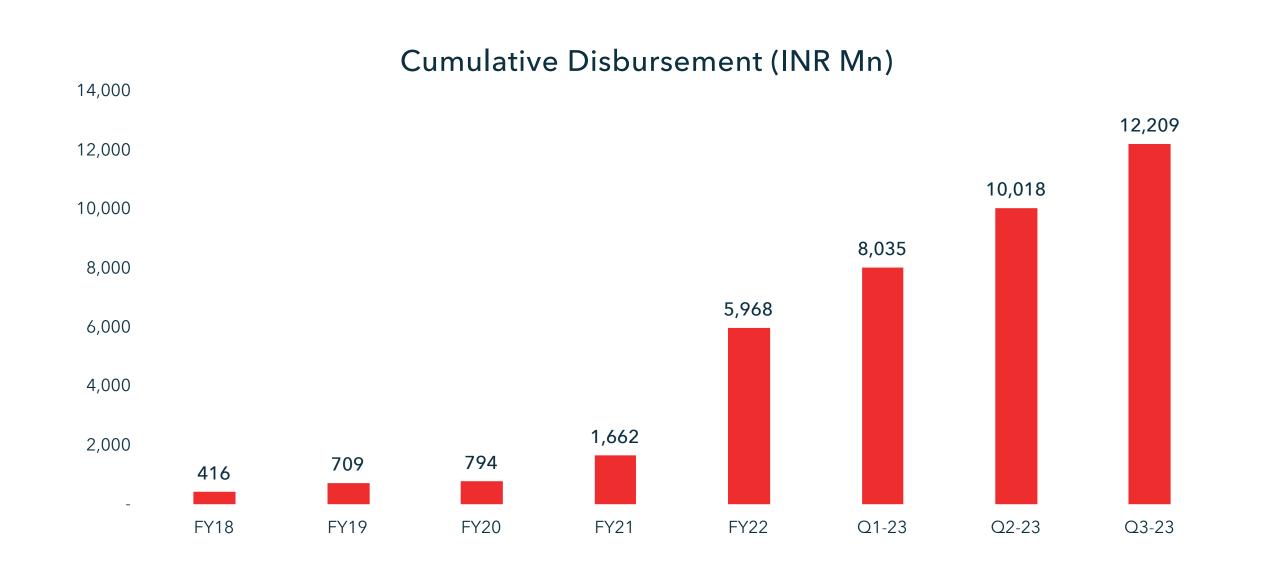


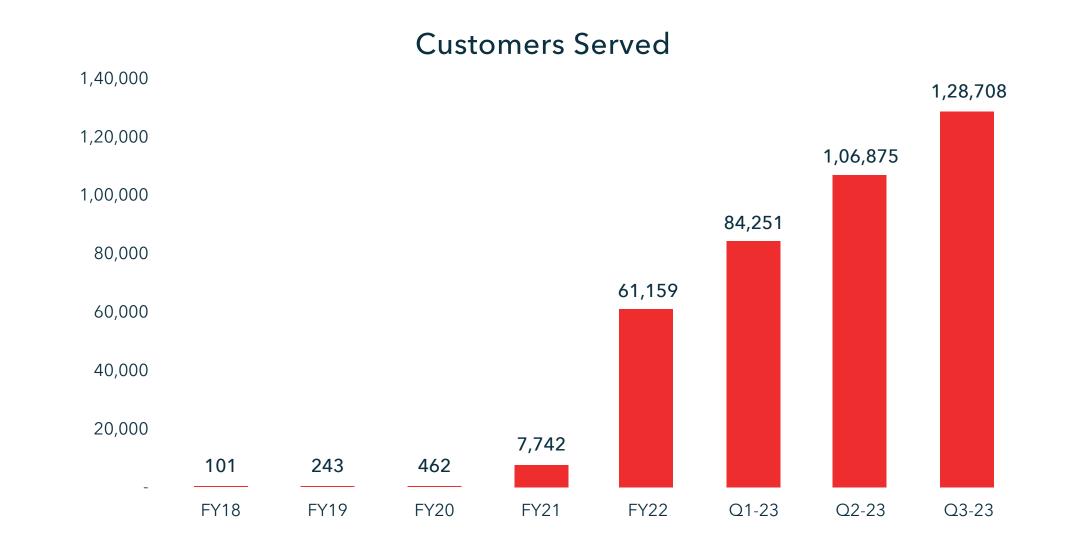


TruCap Finance - Lending Journey



## TruCap Finance - Journey to Cross INR 5 billion of AUM...





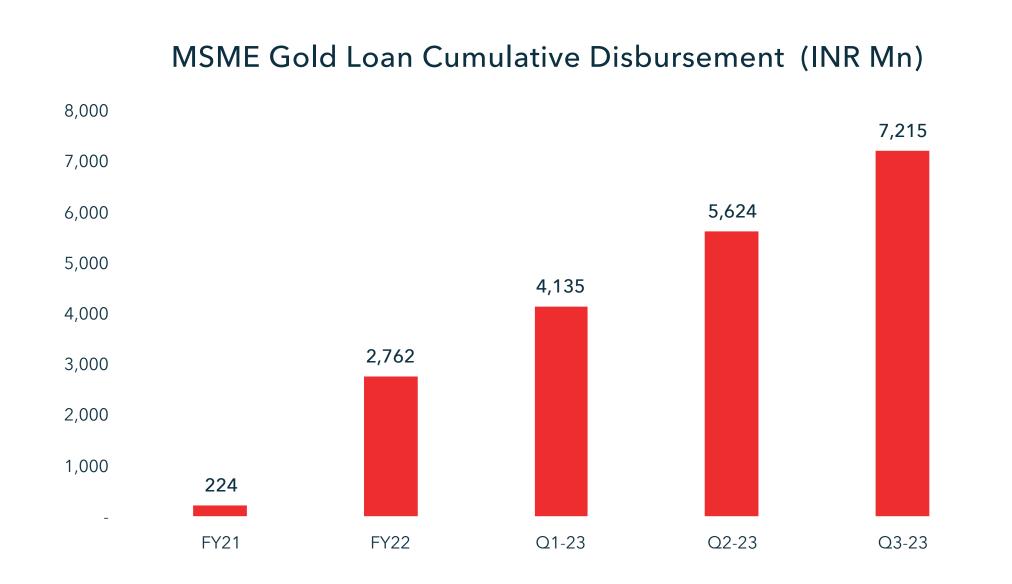
TruCap Finance in 5 years has disbursed over INR 12 billion and served close to 0.13mn customers

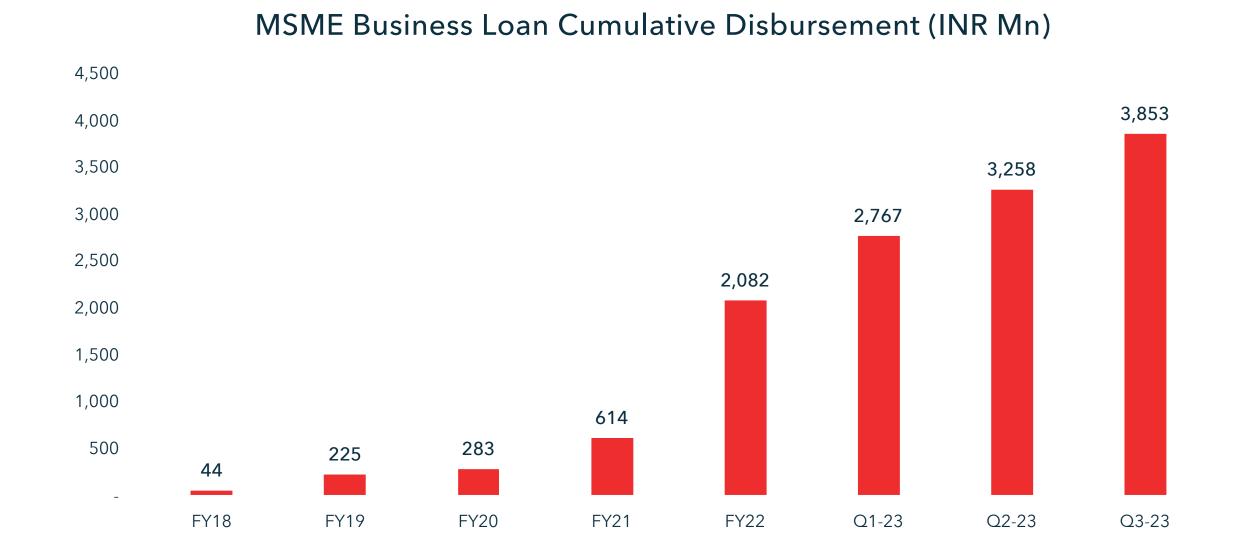
This has been built with a focus on MSME gold and business loans - both targeted to serve the Micro end of the MSME segment

TruCap's demonstrated branch network, tech enabled underwriting and process have made us a pioneer of Lending as a Service



## ...TruCap Finance - Journey to Cross INR 5 billion of AUM





TruCap Finance has disbursed more than INR 7 billion in gold loans to 65,000+ borrowers

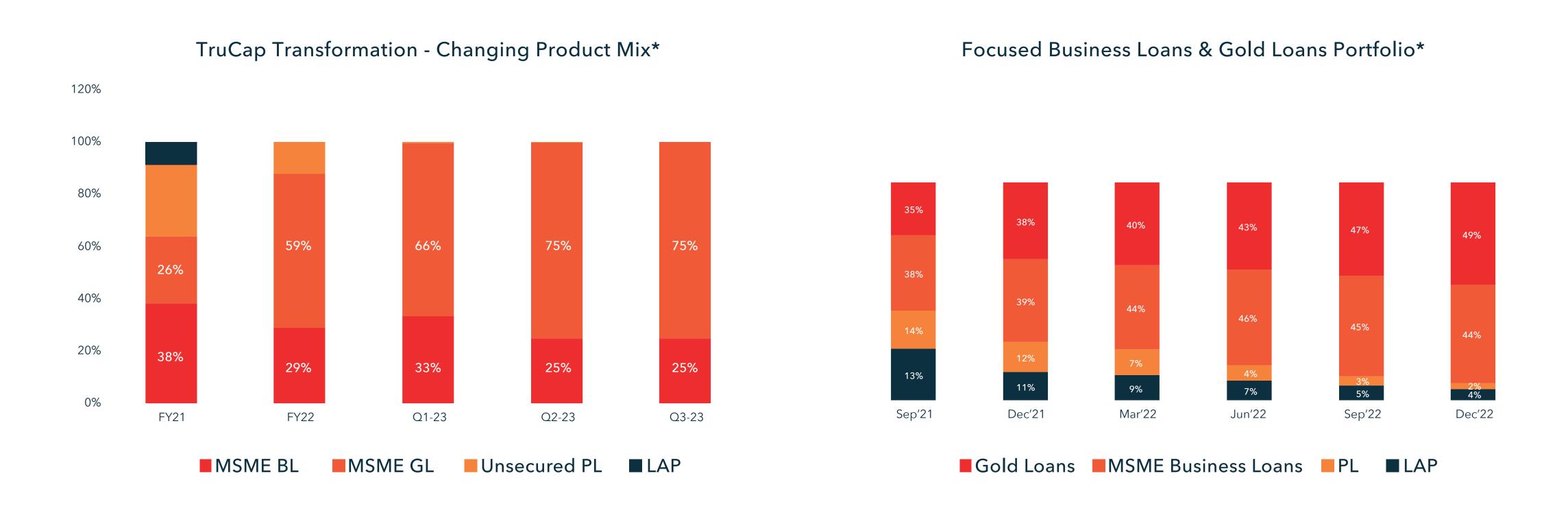
In business loans we have disbursed more than INR 3.85 billion to 47,000+ borrowers

GNPA's in the gold loan book are very low at 0.17% and in business loans are at 2.63%

Gold taken to auctions at INR 36.3 Mn (0.2% of cumulative disbursements and 0.3% of customers).

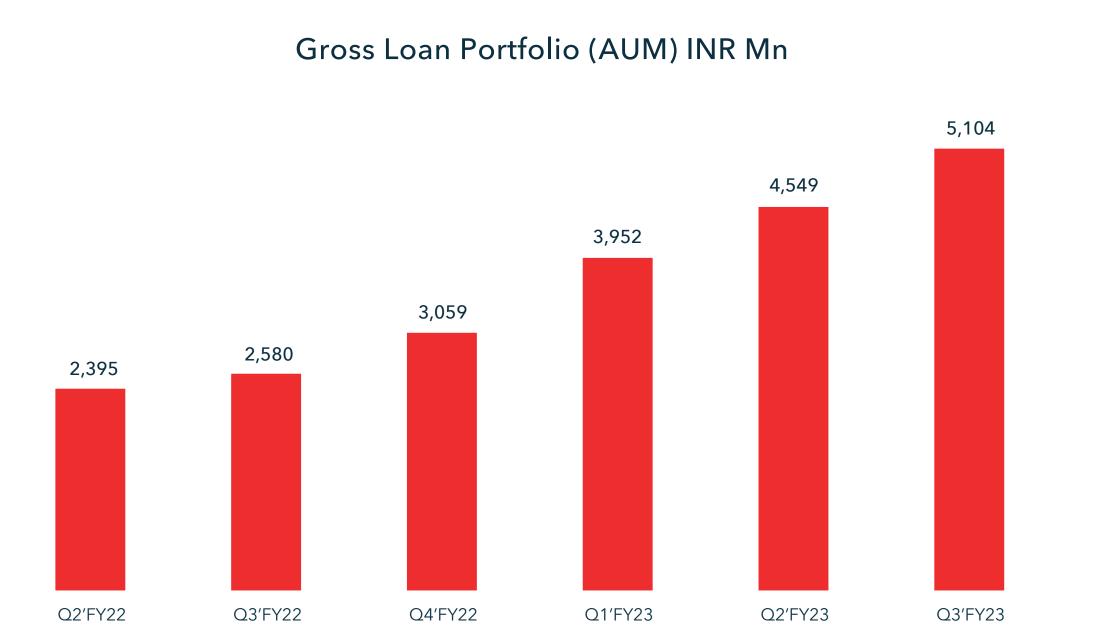


### Granular MSME Gold and Business Loan Disbursement



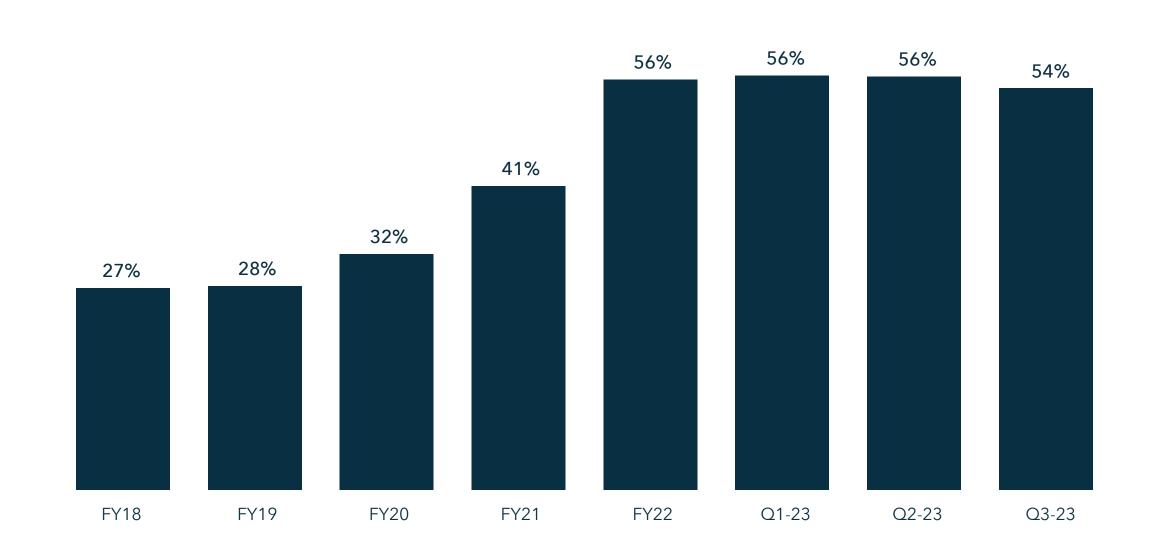






AUM = managed book which includes on and off balance sheet loans

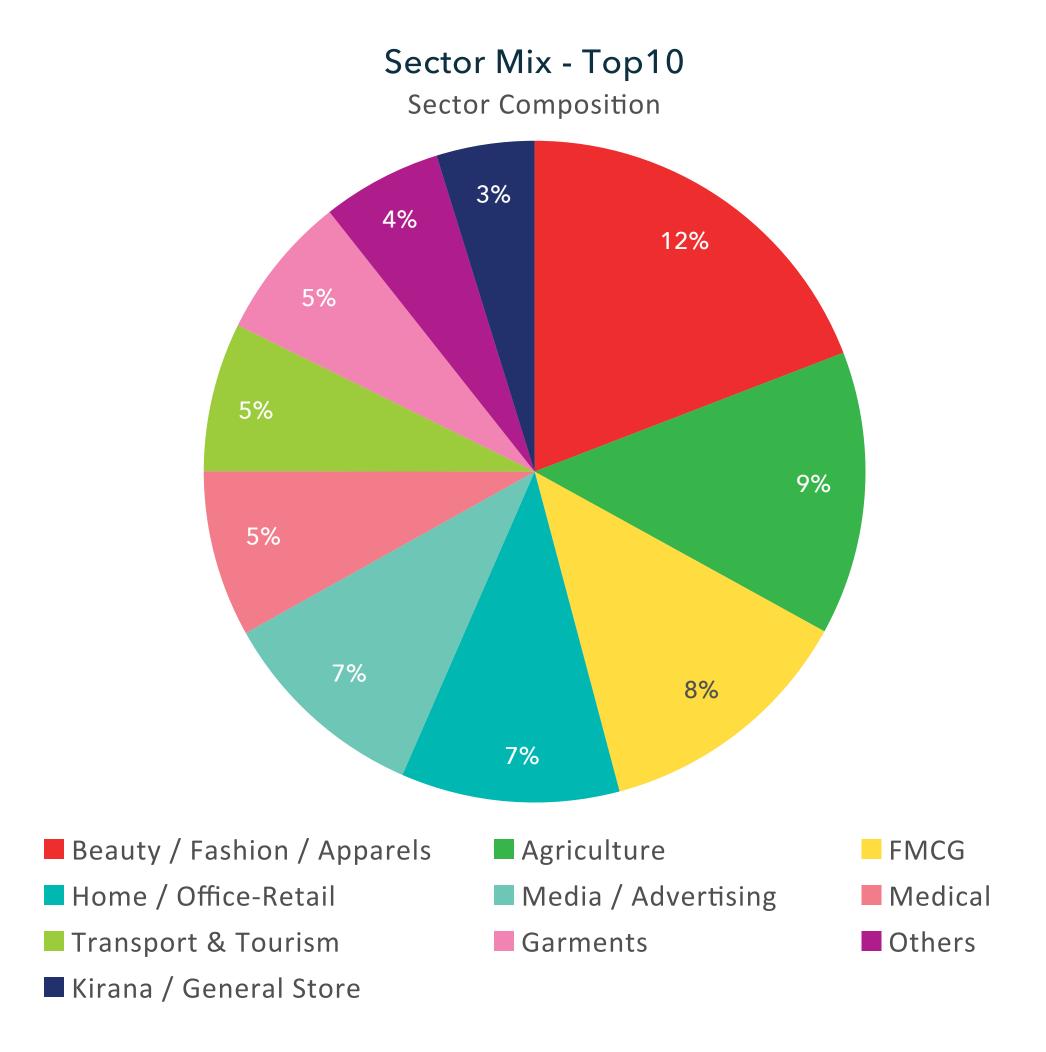
#### Essential Sector\* Portfolio Mix



<sup>\*</sup>TruCap identifies sectors such as Agri, Home/Retail, Kirana stores, E-comm, Garments amongst others as Essential Goods.



## Sectoral Composition

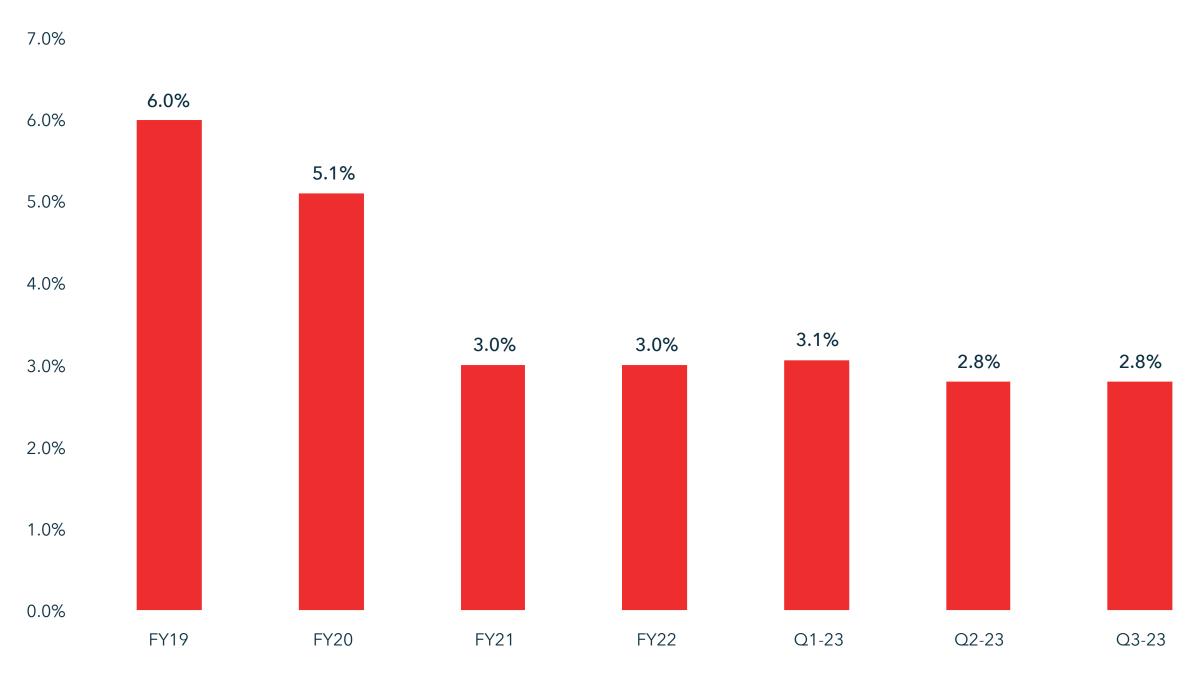


Customer Engagement in Essential goods segments

Deep Sectoral understanding

Wide spread sourcing capabilities through technology & branch network

#### Asset Quality Performance (GNPA%)



GNPA is calculated on Total AUM (On-book and off-book)

GNPA's in the gold loan book are very low at 0.17% and in business loans are at 2.63%

Gold taken to auctions at INR 36.3 Mn (0.2% of cumulative disbursements and 0.3% of customers).



# Multi Channel Distribution Built in the Last Few Years...

#### **Experiential Centers**

tru

Offers Superior Value Proposition for MSME Customers in BL & GL

Significantly increasing financial inclusion in 5 key states

74 Centers today and on track to have 100 centers in coming months

## Captive Sales Team Tru Cap Finance has

Maximising

the Funnel &

Minimizing

**TAT** 

Tru Cap Finance has a team of ~150 Strong Feet on Street

These individuals play an instrumental role in accessing the end customer for MSME Business and Gold Loans

#### **Technology Assets**

Differentiated Assets to organically scale customer acquisition

Fully integrated LOMS for monitoring and reduce TAT

Augmented systems to retain and upsell

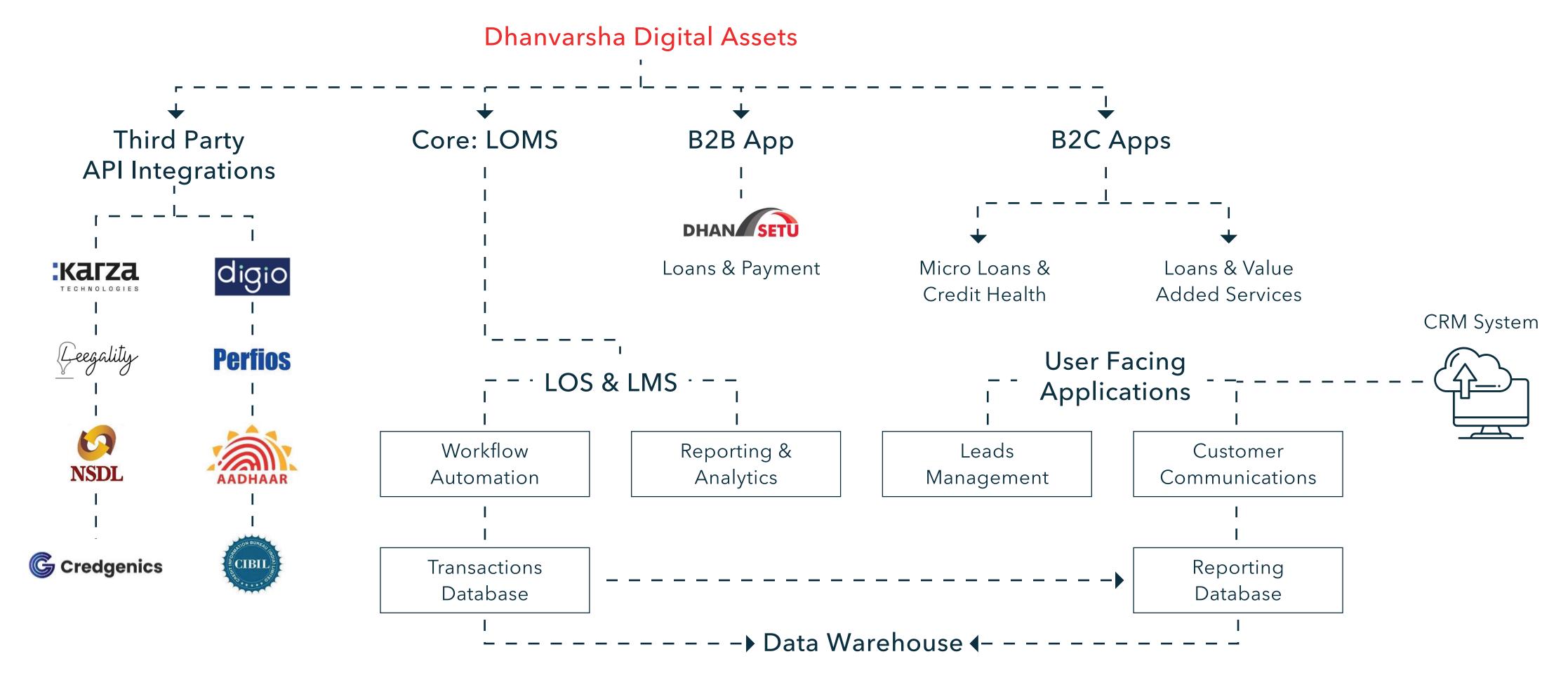
#### **Direct Selling Agents**

Partner agents to reach and acquire the last mile customer

Constant DSA engagements for efficient product deployment and ensure customer satisfaction



## Lending with Technology Enablement



A robust platform enabling seamless onboarding, underwriting, servicing, monitoring and on-time collections.

Salient Attributes

#### **Speed with Scale**

Seamless loan origination and management platform that enables faster onboarding and disbursement for multiple loan products

#### **Modular Architecture**

Customizable workflows allow changes with minimal turnaround time

#### **MicroServices Centric**

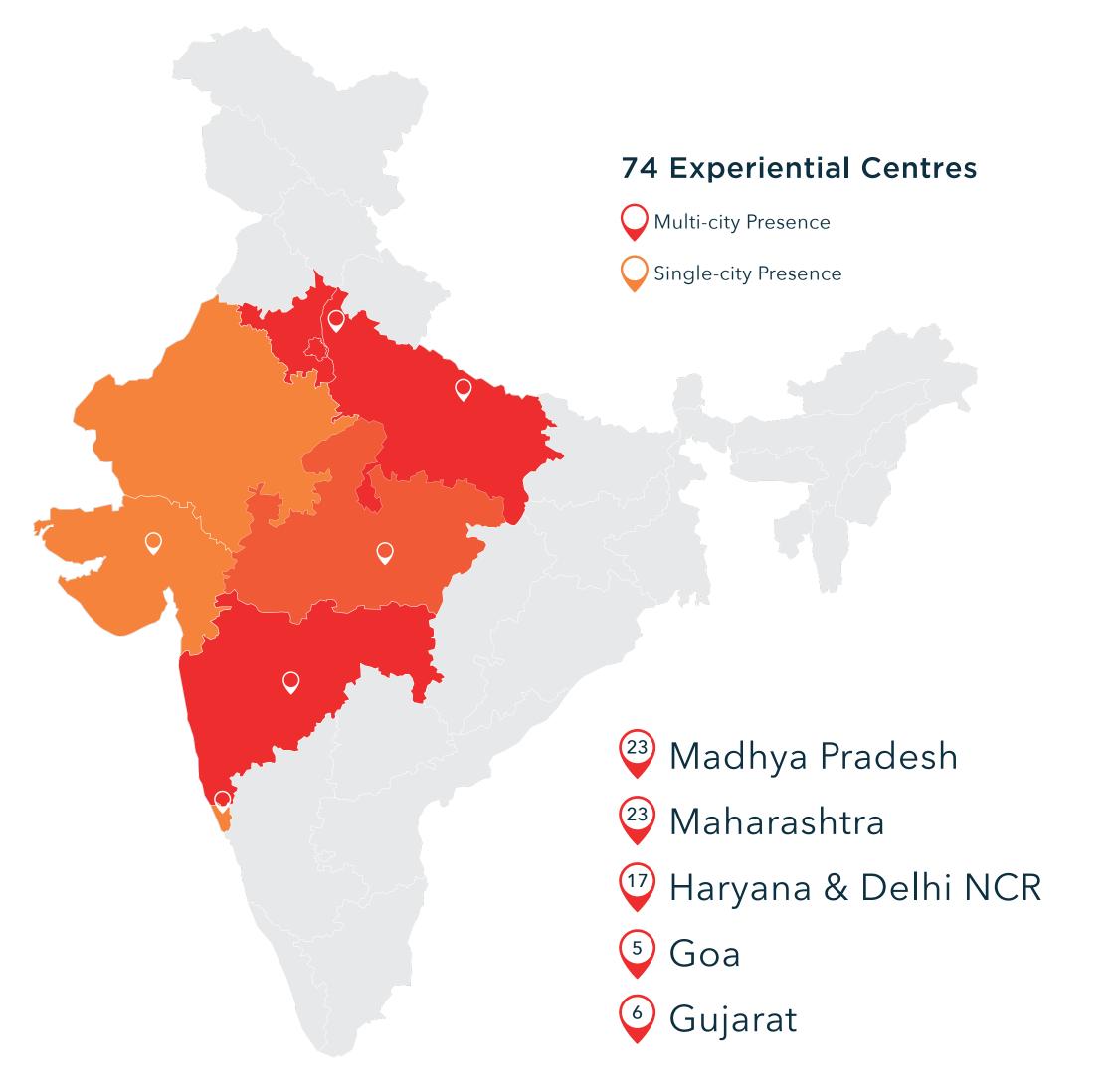
Open API architecture allowing seamless integration with 3<sup>rd</sup> parties

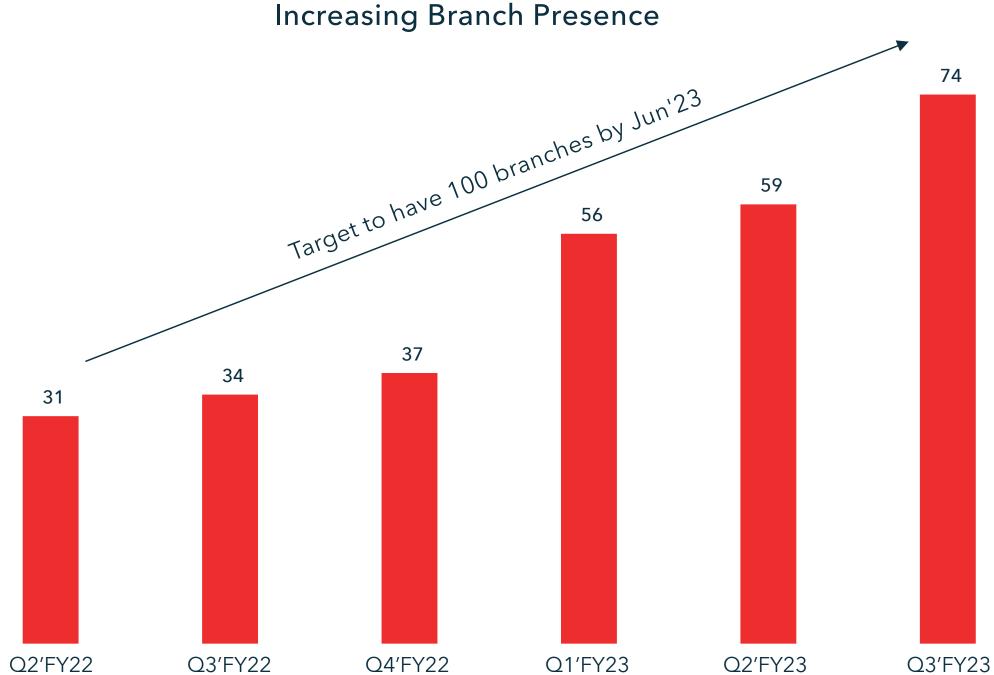
#### **Automation & Rules Driven**

Automated rules engine, credit underwriting and fulfilment resulting in lower risk, reduced TAT, enhanced scalability & better decision making



...And Expanding Experiential Centre Presence
Built over the last few years





Expanding network to cater to MSME customers for both Gold & Business Loans

The states of Maharashtra, Gujarat, Haryana and Delhi-NCR comprise 35% of MSME enterprises\*

66 Experiential Centres are located in these geographies which are the hub of micro and small enterprise units

TruCap entered the state of Gujarat with 5 branches



# **Expanding Geographic Presence & AUM -** TruCap Entered Gujarat in Q3FY23

#### **AUM distribution Over the Years**

State	FY19	FY20	FY21	FY22	H1FY23	9MFY23
Maharashtra	100%	100%	81.3%	52.8%	39.6%	37.4%
Madhya Pradesh			1.6%	8.9%	17.5%	19.0%
Delhi NCR			12.3%	22.5%	22.5%	22.2%
Goa			0.0%	3.2%	5.7%	6.1%
Rajasthan			2.5%	2.9%	2.5%	2.4%
Gujarat			1.7%	1.7%	2.2%	2.7%

Having commenced operations in Mumbai, over 5 years TruCap has spread its presence

MH which was 100% of asset market, has now dropped to below 40% of AUM

Our growth plans to broaden our L-a-a-S partnerships will ensure we are more broad based in our asset base

#### Increasing Branch Distribution with Focus on Tier II/III/IV

		FY20	FY21	FY22	1HFY23	Q3FY23	
	Maharashtra	0	2	4	1		
	Delhi NCR	0		5	3		
Tier l	Goa	0					16
	MP	0					, -
	Gujarat					1	
	Maharashtra	0	4	5		7	
	Delhi NCR	0	3	2	2	2	
Tier II/III/IV	Goa	0		2	3		58
117 1117 1 V	Madhya Pradesh	0		9	14		
	Gujarat					5	
		0	9	27	23	15	74

Target to reach Branch Network of 100 by Jun'23

Lending-as-a-Service - Accretive & Accelerating



## TruCap Finance Differentiated Approach in Lending

#### Capital efficiency & risk management at the fore

#### Own balance sheet lending

MSME Business loans and Gold loans

Small ticket (1-20 lakhs)

Short tenor, high yield products (12-36 months)

Conservative underwriting

Robust collection and recovery platform

MSME Loans Backed by Gold

MSME Business Loans

#### Lending-as-a-Service (L-a-a-S)

High IRR generating business with share of interest & fee

Ability to collaborate with large lenders to build substantial off-balance sheet AUM

Large sourcing platform that enables successful build up of profitable AUM

MSME Loans Backed by Gold

MSME Business Loans

#### Preferred Sourcing Partnership

Solid sourcing in new geographies with very low acquisition cost

Joint credit underwriting policy

Risk moved to partner with funded guarantee provided by them

High ROA with minimal asset quality risk

MSME Business Loans

#### Sourcing



74 branches



Cluster Focused Sourcing Strategy



Partner B2B App



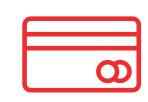
Tie up with large retail distribution channels



~200 partners



Cross source from co-lending platform

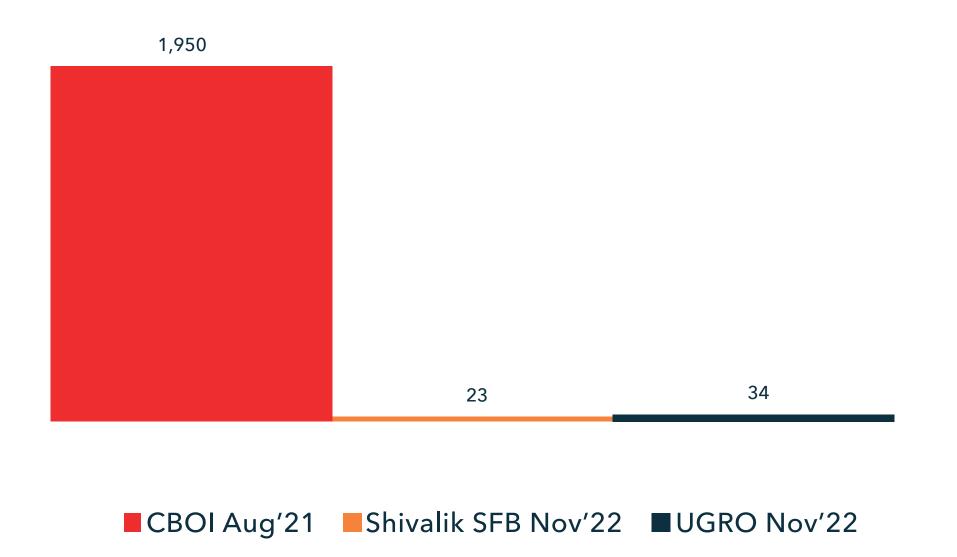


Tie up with Marquee Lenders

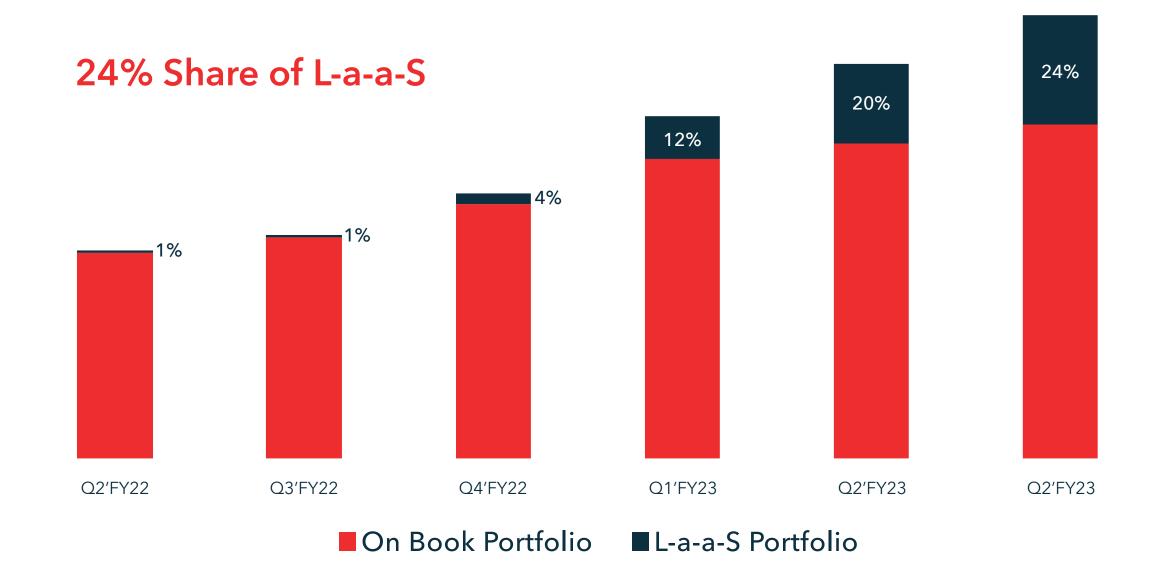


## Over INR 2.0 billion of L-a-a-S disbursements





Leading to 24% L-a-a-S AUM
Portfolio Mix



	Sep-21	Dec-21	Mar-22	Jun-22	Sep-22	Dec-22
L-a-a-S AUM (INR Mn)	24	32	122	490	894	1,217
L-a-a-S AUM%	1%	1%	4%	12%	20%	24%



# Increasing and Accelerating L-a-a-S Partnerships



#### What does it entail

#### Benefit for TruCap Finance

Sourcing partnership with large lenders to realize last mile affordable credit inclusion

TruCap Finance contributes between 5% to 20% while the remainder portion is funded by the financial institution

#### **Benefit for Partner Institutions**

Derive benefit from TruCap Finance's distribution, robust underwriting practices and collection processes

\_\_\_\_

Supported by a robust risk and technology framework



#### Commercial synergies

#### Benefit for TruCap Finance

Superior Growth with High IRR

TruCap Finance earns on 100% of the loan book

Enables cheaper funding in debt table

#### **Benefit for Partner Institutions**

No cost of opex, capex or marketing



#### Partnerships details across products

## TruCap Live Partnership with Central Bank of India

Co-Lending with CBOI now live across 38+ branches

\_\_\_\_

AUM in CBOI L-a-a-S partnership at INR 1.6 billion (as on date), under 80-20 Model

Signed Co-Lending for MSME Business Loans with large NBFC

2QFY23 Quarterly Results



## Key Highlights - H1FY23

INR Mn

Particulars	9MFY22	9MFY23	Y-o-Y Change
Disbursements	2,787	6,237	2.2x
AUM	2,581	5,104	2x
MSME Gold Loans	981	2,533	2.6x
MSME Business Loans	999	2,240	2.2x
LAP	294	214	(0.7x)
PL	307	117	(0.4x)
On Book Portfolio	2,548	3,887	1.5x
L-a-a-S Portfolio	32	1,217	39x
L-a-a-S Portfolio %	1.3%	24%	_
Interest Income	310	707	2.3x
Finance Cost	159	359	2.2x
Total Income	468	913	2x
Total Opex	204	496	2.2x
Profit After Tax	49	45	0.9x
NIM	6.1%	8.3%	1.4x
Experiential Centers (Count)	34	74	2.2x
Customers (Count)	23,952	64,596	2.7x
Women Customers (Count)	5,725	15,863	2.8x
Employees (Count)	284	428	1.5x
CRAR %	47%	37%	-

Significant scale up in L-a-a-S partnership reflecting in Off-book AUM.

Disbursement growth has outpaced branch growth, as vintage branches have matured.

Growth in interest income has stayed ahead of AUM indicating accretive asset creation.

Keeping with management's stated objective, LAP & PL portfolios have de-grown and are in run-off mode.

AUM share of MSME customers across Gold & Business Loans are at 94%.



### **Income Statement**

INR Mn

Income Statement (INR Mn)	Dec'20	Dec'21	Dec'22
Interest Income	29.9	132.6	240.5
Less: Finance Cost	5.4	72.5	137.4
Net Interest Income	24.6	60.1	103.1
Other Income	24.1	70.8	106.1
Operating Expenses	39.7	100.3	198.6
Profit Before Tax	8.9	30.6	10.5
Less: Tax	15.7	1.2	3.7
Profit for the period	-6.8	29.4	6.8

Substantial increase in interest income, ahead of AUM growth

Increase in operating expenses due to continued addition to experiential center and technology build out

Standalone results



## **Balance Sheet**

INR Mn

			IINK
Balance Sheet	Dec'20	Dec'21	Dec'22
Financials Assets	1,132	3,442	5,623
Cash and Investments	416	938	1,784
Gross Loans	763	2,549	3,839
Less: Impairment Loss Allowance	47	45	48
Net Loans	716	2,504	3,791
Non Financials Assets	132	303	453
Total Assets	1,264	3,745	6,076
Financial Liabilities	344	2,006	3,817
Trade payables & Other liabilities	27	57	52
Borrowings	317	1,949	3,764
Non-Financial Liabilities	13	45	67
Total Liabilities	357	2,051	3,883
Equity Share capital	153	156	232
Other Equity	754	1,539	1,961
Total Equity	907	1,694	2,193
Total Liabilities and Equity	1,264	3,745	6,076

\*Standalone results

Consistent build up of secured and more granular loan assets

Well capitalized and low gearing, ensures high growth in future

Debt provided by marquee financial institutions, testament to credibility and growth potential



## Well Capitalized for Growth

INR Mn

Equity (INR Mn)	
Current Equity (INR MN)	2,193
Capital infusion concluded in May'22, has a residual infusion towards warrants. This round was led by Aviator Emerging Market Fund (AEMF) backed by marquee investors such as Porter Collins and Vincent Daniel*	270
Net Worth (On Fully Diluted Basis)	2,463

<sup>~</sup> Debt to equity measured on fully diluted networtht

TruCap successfully raised another Round of Capital in May 2022

Renewed confidence from Renowned Global Investors

Combined with lending through L-a-a-S partnerships will ensure future growth with continued low leverage

INR Mn

Debt (INR Mn)	
Borrowings from Banks & Fls	3,712
NCD & other debentures	51
Total debt	3,763
Debt to Equity ratio	~1.5

<sup>\*</sup>Capital infusion included equity and warrants
\*\*Debt to equity on fully diluted equity base

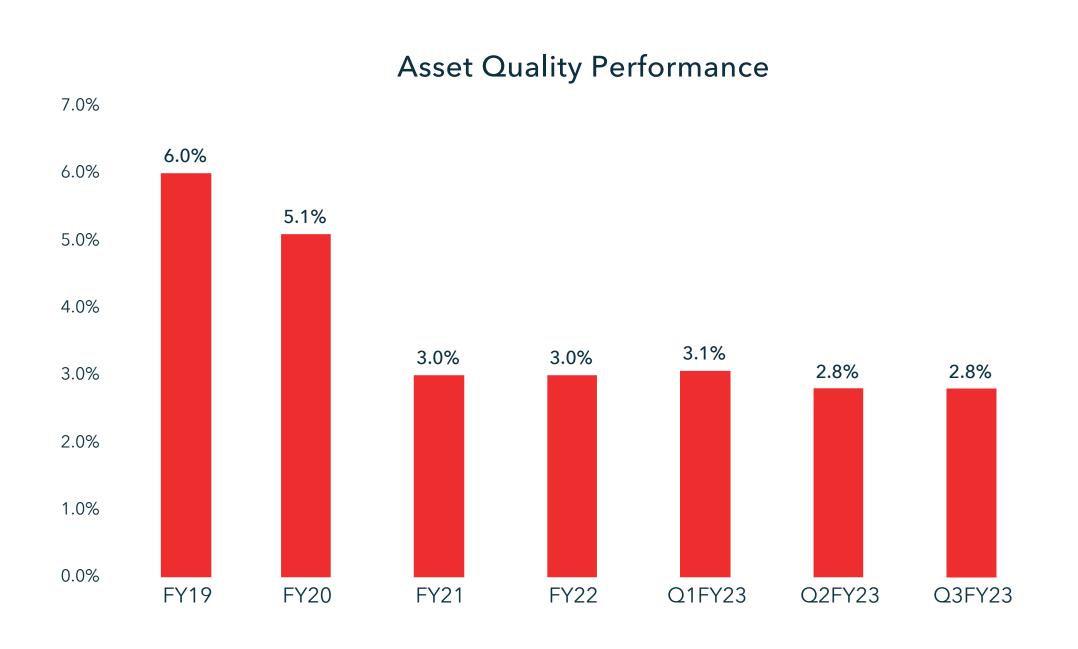
Risk & Governance

## Robust Collections and Asset quality

#### INR Mn

Months	Demand for the month	Collection done for the month	Collection efficiency for the month	Payment & foreclosures in the month	CE including prepyament /part payment
Apr-22	129	116	89.8%	358	366.5%
May-22	143	127	88.9%	291	293.1%
Jun-22	158	142	89.4%	253	249.1%
Jul-22	187	167	89.5%	268	232.9%
Aug-22	190	169	89.1%	323	258.9%
Sep-22	204	183	89.3%	347	258.9%
Oct-22	212	189	89.3%	291	226.7%
Nov-22	196	176	89.6%	371	278.7%
Dec-22	214	193	89.9%	544	343.8%





Excluding LAP and Personal loans which are in run-off mode, GNPA would be 1.32%

Collection efficiency exceeds 100% after considering pre-payments & foreclosures on the gold loan book.

It's important to note that pre-payments & foreclosures are a regular feature in the gold loan business and customers endeavor to repay ahead of time to release the asset.



# Comprehensive Risk Management Framework

Action Undertaken ∑∑	Aspects Covered	Objective Achieved / To Be Achieved
Risk Assessment Framework	Credit, liquidity, solvency, financial, and information security risks	Common standards for management of various risks at portfolio level
Independent unit for internal controls - Standard Assessment of Branch Performance through Branch Control Score Card	Gold loan branches, audit of partners, hind-sighting of traditional business	Branch control score card for objective assessment to aimed to achieve low risk rating
Rigorous review of infant/non-starter	Revised allocation of these cases to sales/credit to resolve	Majority of resolution to be concluded in Q3 & Q4 FY23 of infant/non-starter cases
All embracing LAP collection	Pre-SARFESI notice for 60+ day delinquent borrowers	Expected higher recoveries on legacy LAP loans
Comprehensive & exhaustive criteria on risk assessment for preferred sourcing partners	Partnership framework and SOP that ensures high quality customer selection & servicing	Zero NPA's from preferred sourcing partners (~17% of quarterly disbursements



# Standardised Branch Score Card Mitigate Risk and Maintain Quality Service

## Standard Branch Audit Score Card Mechanism

Standard scoring mechanism following weighted average mechanism based upon risk rating of 12 comprehensive processes and 130 checkpoints

RBI tenets, internal auditors and external auditors observations compliant



#### Objective

Standardised

**Evolving & aligned to Growth** 

**Centralized Monitoring** 

Branch Score Matrix				
Risk	Rating			
High	C			
Medium	В			
Low	A			

There are 12 risk parameters with 130 checkpoints

All checkpoints are assigned weighted scores to measure compliance

Branch Self Certification Process is additionally applicable to measure risk

## Performance Management of Branch to Mitigate Risk

Evaluate the branch process and internal controls

Prescriptive and corrective action driven

Audit is comprehensive, detail-oriented and full-scale for all loan accounts



### Focus on Governance

#### Independent and Eminent Board Comprising of Industry Stalwarts

#### Rakesh Sethi

Non-Executive Chairman

Past experience:

Over 38+ years of experience, ex-CMD of Allahabad Bank, ED of PNB

#### **Nirmal Momaya**

Independent Director

Past experience:
Entrepreneur with
26+ years of experience.
BoD at Camlin Life
Sciences

#### **Atwood Porter Collins**

Non-executive Director

Past experience:

Global Portfolio Manager. 22+ years of global investment experience. Co-founder Seawolf Capital.

Partner at FrontPoint - featured in the book & movie 'The Big Short' for accurately predicting 2008 global financial crisis

#### Rajiv Kapoor

Non-executive Director

Past experience:

Former Senior Executive at VISA Inc with 36+ years of experience in corporate advisory, consulting, sales and marketing

#### KP Raghuvanshi

Independent Director

Past experience:

Past Experience 1980 batch IPS Officer. Served as Commissioner of Police (Thane) from 2011-14. Currently Strategic Advisor.

#### Geetu Gidwani Verma

Independent Director

Past experience:

Global Business Leader having been associated with FMCG giants such as Unilver & P&G.

#### Abha Kapoor

Independent Director

Past experience:

Entrepreneur with 26+ years of experience. BoD at Quint Digital Media

#### Rushina Mehta

Non-executive Director

Past experience:

She is an entrepreneur and a Finance graduate with specialization in accounting & audit.

#### Rohan Juneja

Managing Director & CEO

Past experience:

An investment banker, hedge fund manager and Head of Strategy & Research for an HFC and NBFC with 17+ years of experience, in India and USA

#### **Statutory Auditor**

Bansal Bansal & Co.

#### **Concurrent Auditor**

Grant Thornton

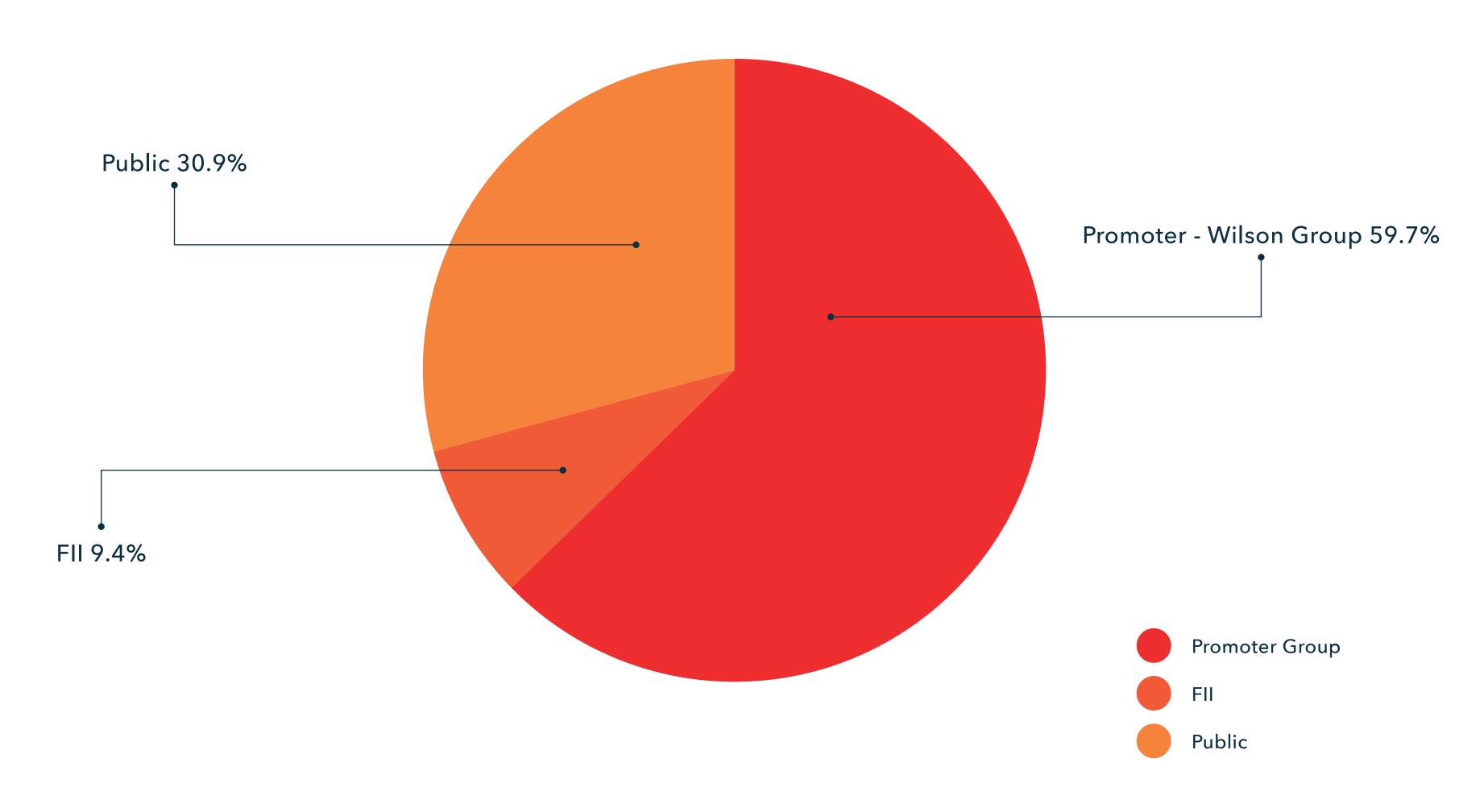
#### **Secretarial Auditor**

U. Hegde & Associates



# **Shareholding** Pattern

Substantial management ownership in the company



Thank You