AXIS/CO/CS/387/2023-24

October 25, 2023

Listing & Compliance Department National Stock Exchange of India Limited Exchange Plaza, 5th Floor Plot No. C/1, "G" Block Bandra-Kurla Complex Bandra (E), Mumbai – 400 051 Listing Department BSE Limited 1st Floor, P. J. Towers, Dalal Street Fort, Mumbai – 400 001

NSE Symbol: AXISBANK

BSE Scrip Code : 532215

Dear Sir(s),

## SUB: INVESTOR PRESENTATION AND PRESS RELEASE ON FINANCIAL RESULTS OF AXIS BANK LIMITED ("BANK")

Further to our letter number AXIS/CO/CS/386/2023-24 dated October 25, 2023, please find enclosed herewith a copy of investor presentation along with press release on the unaudited financial results of the Bank (Standalone and Consolidated) for the quarter and half year ended September 30, 2023.

This is for your information and records.

Thanking You.

Yours Sincerely, For Axis Bank Limited

Sandeep Poddar Company Secretary

Encl.: as above

Cc: London Stock Exchange Singapore Stock Exchange





## PRESS RELEASE AXIS BANK ANNOUNCES FINANCIAL RESULTS FOR THE QUARTER AND HALF YEAR ENDED 30<sup>th</sup> SEPTEMBER 2023

## H1FY24 PAT at ₹11,661 crores growing 23% YOY, H1 consolidated ROE at 19.04% up 179 bps YOY, driven by NIMs at 4.11%, 30%YOY H1 fee growth, 23% YOY loan growth, aided by 15% YOY RTD<sup>1</sup> growth

- Q2FY24 PAT at ₹5,864 crores with consolidated ROE of 18.67%
- o Q2 Consolidated ROA at 1.83%, with 7 bps contributed by subsidiaries
- Net Interest Income grew 19% YOY and 3% QOQ, Net Interest Margin at 4.11%, up 15 bps YOY and 1 bps QOQ
- Fee income grew **31%** YOY and **11%** QOQ, Retail fee grew **38%** YOY and **11%** QOQ, granular fees at **93%** of total fees
- Core Operating profit grew 12% YOY and 5% QOQ
- On a MEB<sup>2</sup>, retail term deposits grew 15% YOY & 4% QOQ, CASA ratio at 44%, total deposits grew 18% YOY & 1% QOQ
- o Domestic advances up 26% | 5%, Retail up 23% | 4%, SME up 27% | 9%, Corporate up 21% | 3% on YOY | QOQ basis
- Overall CAR stood at 17.84% with CET 1 ratio of 14.56%, net accretion to CET-1 of 54 bps in H1FY24, 18 bps in Q2 FY24
- o GNPA% at 1.73% declined by 77 bps YOY and 23 bps QOQ, NNPA% at 0.36% declined by 15 bps YOY and 5 bps QOQ
- **1.2 million** credit cards issued in Q2, CIF market share<sup>3</sup> of **14.1%** as of Sep'23, spends up **60%** YOY & **5%** QOQ
- o 2<sup>nd</sup> largest player in Merchant Acquiring with market share of 18.6%, incremental share of 23% in last one year<sup>3</sup>

The Board of Directors of Axis Bank Limited approved the financial results for the quarter and half year ended 30<sup>th</sup> September 2023 at its meeting held in Mumbai on Wednesday, 25<sup>th</sup> October 2023.

This quarter, Axis Bank etched a historical milestone with the opening of its 5,000<sup>th</sup> branch in Ahmedabad, inaugurated by the Hon. Chief Minister of Gujarat. This holds great significance, as the Bank's very first branch was opened in the same city 29 years ago. Hundred more branches were inaugurated on the same day in different parts of the country.

Axis Bank is constantly working to empower its customers, especially in the semi-urban and rural geographies. The Bank launched 'Sampann' premium banking services, offering several exclusive benefits such as discounts on agri inputs, personalized financial offerings, healthcare package, family banking, preferential rates for housing finance and dedicated relationship managers.

The Bank has won a slew of credible recognitions this quarter, including ABF Retail Banking Award 2023 for Domestic Retail Bank of the Year (India) & Digital Transformation of the Year (India), Business World India's Most Sustainable Companies 2023 for Banking and NBFC Sector, ASSOCHAM Issuer Investment Banker Award 2023 and Greenwich Share Leaders for Indian Large Corporate Banking and Middle Market Banking.

**Amitabh Chaudhry, MD&CEO, Axis Bank** said, "In spite of a highly volatile global geopolitical landscape, we believe the India story remains strong. With the upcoming festivities, we are already seeing a surge in demand, which augurs well for business. At Axis Bank, our GPS agenda is on track and we are looking at steady growth for all major business verticals of the Bank. We have been diligently working on both physical reach and digital prowess, extending our services not just to the metros and urban centres, but to the heart of Bharat which is home to the vast majority of India's population."

<sup>&</sup>lt;sup>1</sup> Retail Term Deposits; <sup>2</sup> Month End balances; <sup>3</sup> Based on RBI reported data as of Sep'23



## Performance at a Glance

#### Healthy operating performance

- Net Interest Income grew 19% YOY and 3% QOQ, Net Interest Margin at 4.11%, up by 15 bps YOY and 1 bps QOQ
- Core Operating revenues grew 22% YOY and 6% QOQ, Core Operating profit grew 12% YOY and 5% QOQ 0
- Consolidated ROE | ROA at 18.67% | 1.83%, subsidiaries contributed 37 bps | 7 bps respectively 0

## Strong loan growth delivered across all business segments

- Rural loans grew 24% YOY & 4% QOQ, Small Business Banking loans grew 42% YOY & 9% QOQ 0
- Mid-Corporate (MC) book grew 37% YOY, SME book grew 27% YOY & 9% QOQ 0
- SBB + SME + MC mix at ₹1,88,573 crores | 21% of loans, up over 680 bps in last 3 years 0

### Retail term deposits gaining traction, steady growth in granular deposits

- On a QAB<sup>1</sup> basis total deposits grew 16% | 1% and retail term deposits grew 13% | 4% on YOY | QOQ basis 0
- On QAB. SA grew 17% YOY & 1% QOQ. CA grew 11% YOY. CASA ratio stood at 43% 0
- Average LCR<sup>2</sup> during Q2FY24 was ~118%, outflow rates improved ~ 550 bps over last 2 years 0

### Well capitalized with self-sustaining capital structure; adequate liquidity buffers

- Overall capital adequacy ratio (CAR) including profit stood at 17.84% with CET 1 ratio of 14.56% 0
- Self-sustaining capital structure with net accretion to CET-1 of 54 bps in H1FY24, 18 bps in Q2 FY24 0
- COVID provisions of ₹5,012 crores, not in CAR calculation provides additional cushion of ~48 bps 0

#### Retaining strong position in Payments and Digital Banking .

- 0 Axis Mobile & Axis Pay have ~9.2 mn non-Axis Bank customers
- 100+ digital partnerships across platforms and ecosystems; ~16.5 mn customers on WhatsApp banking 0
- Axis Mobile remains the world's<sup>3</sup> highest rated MB app on Google Play store with rating of 4.8; ~13 mn MAU<sup>4</sup> 0
- Credit card CIF market share at 14.1%<sup>5</sup>, Retail Card spends grew 72% YOY and 4% QOQ 0

#### **Declining gross NPA's and slippages**

- Gross NPA at 1.73% declined by 77 bps YOY & 23 bps QoQ. Net NPA at 0.36% declined 15 bps YOY. 5 bps QoQ 0
- PCR healthy at 79%; On an aggregated basis<sup>6</sup>, coverage ratio at 150% 0
- Q2FY24 gross slippage ratio (annualized) at 1.49% declined 39 bps YOY, net slippage ratio (annualized) at 0.59% 0
- Q2FY24 net credit cost (annualized) at 0.42%, declined 8 bps QOQ 0
- Bank's domestic subsidiaries<sup>7</sup> continue to deliver steady performance .
  - H1FY24 profit at ₹689 crores up 18% YOY, with a return on investment in domestic subsidiaries of 53% 0
  - Axis Finance H1FY24 PAT grew 26% YOY to ₹265 crores; asset quality improved, CAR healthy at 17.9% 0
  - Axis AMC H1FY24 PAT stood at ₹189 crores, Axis Securities H1FY24 PAT grew 14% YOY to ₹113 crores 0
  - Axis Capital executed 48 investment banking deals in H1FY24 0

<sup>1</sup> QAB – Quarterly Average Balance, <sup>2</sup> Liquidity Coverage Ratio, <sup>3</sup> across 64 global banks, 82 fintechs and 9 neo banks with 2.2 mn+ reviews
 <sup>4</sup> Monthly active users, engaging in financial and non-financial transactions, <sup>5</sup> Based on RBI reported data as of Sep'23
 <sup>6</sup> (specific+ standard+ additional + COVID)
 <sup>7</sup> Figures of subsidiaries are as per Indian GAAP, as used for consolidated financial statements of the Group



## Profit & Loss Account: Period ended 30th September 2023

## **Operating Profit and Net Profit**

The Bank's operating profit for the quarter grew 12% YOY to ₹8,632 crores. Core Operating profit for Q2FY24 grew 12% YOY and 5% QOQ to ₹8,733 crores. Net profit at ₹5,864 crores in Q2FY24 grew by 10% YOY.

### Net Interest Income and Net Interest Margin

The Bank's Net Interest Income (NII) grew 19% YOY and 3% QOQ to ₹12,315 crores. Net interest margin (NIM) for Q2FY24 stood at 4.11%, up 15 bps YOY and 1 bps QOQ.

### **Other Income**

Fee income for Q2FY24 grew 31% YOY and 11% QOQ to ₹4,963 crores. Retail fees grew 38% YOY and 11% QOQ; and constituted 70% of the Bank's total fee income. Retail cards and payments fee grew 39% YOY and 4% QOQ. Retail Assets (excluding cards and payments) fee grew 38% YOY and 17% QOQ. The Corporate & Commercial banking fees together grew 17% YOY and 9% QOQ to ₹1,468 crores. The trading loss for the quarter stood at ₹101 crores; miscellaneous income in Q2FY24 stood at ₹172 crores. Overall, non-interest income (comprising of fee, trading and miscellaneous income) for Q2FY24 grew 31% YOY to ₹5,034 crores.

#### **Provisions and contingencies**

Provision and contingencies for Q2FY24 stood at ₹815 crores. Specific loan loss provisions for Q2FY24 stood at ₹1,010 crores. The Bank has not utilized Covid provisions during the quarter. The Bank holds cumulative provisions (standard + additional other than NPA) of ₹11,758 crores at the end of Q2FY24. It is pertinent to note that this is over and above the NPA provisioning included in our PCR calculations. These cumulative provisions translate to a standard asset coverage of 1.32% as on 30<sup>th</sup> September, 2023. On an aggregated basis, our provision coverage ratio (including specific + standard + additional + Covid provisions) stands at 150% of GNPA as on 30<sup>th</sup> September, 2023. Credit cost for the quarter ended 30<sup>th</sup> September, 2023 stood at 0.42%.

## H1FY24 Financial Performance:

Net Interest Income for H1FY24 grew 23% YOY to ₹24,273 crores from ₹19,744 crores. Fee income grew 30% YOY to ₹9,451 crores. Core operating profit for H1FY24 grew by 19% to ₹17,028 crores from ₹14,357 crores. Operating profit for H1FY24 grew by 28% to ₹17,446 crores from ₹13,603 crores. Total provisions for H1FY24 stood at ₹1,849 crores. Net Profit for H1FY24 grew 23% to ₹11,661 crores from ₹9,455 crores in H1FY23.

## Balance Sheet: As on 30th September 2023

The Bank's balance sheet grew 13% YOY and stood at ₹13,38,914 crores as on 30<sup>th</sup> September 2023. The total deposits grew 18% YOY and 1% QOQ on period end basis, within which savings account deposits grew 16% YOY, current account deposits grew 7% YOY; total term deposits grew 22% YOY and 4% QOQ of which retail term deposits grew 15% YOY and



4% QOQ. The share of CASA deposits in total deposits stood at 44%. On QAB basis, total deposits grew 16% YOY and 1% QOQ, within which savings account deposits grew 17% YOY and 1% QOQ, current account deposits grew 11% YOY; and total term deposits grew 17% YOY and 3% QOQ.

The Bank's advances grew 23% YOY and 5% QOQ to ₹8,97,347 crores as on 30<sup>th</sup> September 2023. Domestic net loans grew 26% YOY and 5% QOQ. Retail loans grew 23% YOY and 4% QOQ to ₹5,19,736 crores and accounted for 58% of the net advances of the Bank. The share of secured retail loans was ~ 76%, with home loans comprising 31% of the retail book. Home loans grew 9% YOY, Personal loans grew 25% YOY, Credit card advances grew 72% YOY, Small Business Banking (SBB) grew 42% YOY and 9% QOQ; and rural loan portfolio grew 24% YOY and 4% QOQ. SME book remains well diversified across geographies and sectors, grew 27% YOY and 9% QOQ to ₹95,954 crores. Corporate loan book grew 21% YOY and 3% QOQ to ₹2,81,657 crores of which domestic corporate book grew 33% YOY and 4% QOQ. Mid-corporate book grew 37% YOY and 9% QOQ. 89% of corporate book is now rated A- and above with 89% of incremental sanctions in H1FY24 being to corporates rated A- and above.

The book value of the Bank's Investments portfolio as on 30<sup>th</sup> September 2023, was ₹2,95,691 crores, of which ₹2,35,555 crores were in government securities, while ₹50,811 crores were invested in corporate bonds and ₹9,325 crores in other securities such as equities, mutual funds, etc. Out of these, 72% are in Held till Maturity (HTM) category, while 26% of investments are Available for Sale (AFS) and 2% are in Held for Trading (HFT) category.

#### Payments and Digital

The Bank issued 1.2 million new credit cards in Q2FY24. The Bank has been one of the highest credit card issuers in the country over last seven quarters and has gained incremental CIF market share of 15% in the last twelve months<sup>1</sup>. The Bank continues to remain among the top players in the Retail Digital banking space.

- 95% Share of digital transactions in the Bank's total financial transactions by individual customers in H1FY24
- 74% Individual Retail term deposits (by volume) opened digitally in H1FY24
- 71% SA accounts opened through tab banking in H1FY24
- 70% New mutual fund SIPs sourced (by volume) through digital channels in H1FY24
- 70% YOY growth in total UPI transaction value in Q2FY24
- 50% YOY growth in mobile banking transaction volumes in Q2FY24

The Bank's focus remains on reimagining end-to-end journeys and transforming the core and becoming a partner of choice for ecosystems. Axis Mobile is among the world's\* highest rated mobile banking app on Google Play store with rating of 4.8 and over 2.2 million reviews. The Bank's mobile app continues to see strong growth, with Monthly Active Users of ~13 million and nearly ~9.2 million non-Axis Bank customers using Axis Mobile and Axis Pay apps. The Bank has been among the first to go live on Account Aggregator (AA) network and has seen strong initial traction in AA based digital lending. The Bank now has over 100+ partnerships across platforms and ecosystems and has 400+ APIs hosted on its API Developer



Portal. On WhatsApp banking, the Bank now has over 16.5 million customers on board since its launch in 2021.

### Wealth Management Business - Burgundy

The Bank's wealth management business is among the largest in India with assets under management (AUM) of ₹4,53,096 crores as at end of 30<sup>th</sup> September 2023 that grew 69% YOY and 6% QOQ. Burgundy Private, the Bank's proposition for high and ultra-high net worth clients, covers 9,639 families. The AUM for Burgundy Private increased 76% YOY and 4% QOQ to ₹1,66,499 crores.

### **Capital Adequacy and Shareholders' Funds**

The shareholders' funds of the Bank grew 10% YOY and stood at ₹1,36,702 crores as on 30<sup>th</sup> September 2023. As on 30<sup>th</sup> September 2023, the Capital Adequacy Ratio (CAR) and CET1 ratio including profit for H1 was 17.84% and 14.56% respectively. Additionally, the Bank held ₹5,012 crores of COVID provisions, not considered for CAR calculation, providing cushion of ~48 bps over the reported CAR. The Bank now has a self-sustaining capital structure to fund growth, with net capital accretion through profits to CET-1 of 54 bps for the H1FY24 and 18 bps in Q2FY24. The Book value per equity share increased from ₹405 as of 30<sup>th</sup> September, 2022 to ₹444 as of 30<sup>th</sup> September, 2023.

#### **Asset Quality**

As on 30<sup>th</sup> September, 2023 the Bank's reported Gross NPA and Net NPA levels were 1.73% and 0.36% respectively as against 1.96% and 0.41% as on 30<sup>th</sup> June, 2023.

Recoveries from written off accounts for the quarter was ₹664 crores. Reported net slippages in the quarter adjusted for recoveries from written off pool was ₹605 crores, of which retail was ₹953 crores, CBG was ₹25 crores and Wholesale was negative ₹373 crores.

Gross slippages during the quarter were ₹3,254 crores, compared to ₹3,990 crores in Q1FY24 and ₹3,383 crores in Q2FY23. Recoveries and upgrades from NPAs during the quarter were ₹1,985 crores. The Bank in the quarter wrote off NPAs aggregating ₹2,671 crores.

As on 30<sup>th</sup> September, 2023, the Bank's provision coverage, as a proportion of Gross NPAs stood at 79%, as compared to 80% as at 30<sup>th</sup> September, 2022.

The fund based outstanding of standard restructured loans implemented under resolution framework for COVID-19 related stress (Covid 1.0 and Covid 2.0) declined during the quarter and as at 30<sup>th</sup> September, 2023 stood at ₹1,756 crores that translates to 0.19% of the gross customer assets. The Bank carries a provision of ~ 21% on restructured loans, which is in excess of regulatory limits.

#### Network

During the quarter, the Bank added 207 branches taking its overall distribution network to 5,152 domestic branches and extension counters situated across 2,864 centres compared to 4,760 domestic branches and extension counters situated



across 2,676 centres as at 30<sup>th</sup> September, 2022. As on 30<sup>th</sup> September, 2023, the Bank had 15,806 ATMs and cash recyclers spread across the country. The Bank's Axis Virtual Centre is present across six centres with over 1,500 Virtual Relationship Managers as on 30<sup>th</sup> September 2023.

## Key Subsidiaries' Performance

The Bank's domestic subsidiaries delivered steady performance with H1FY24 PAT of ₹689 crores, up 18% YOY.

- Axis Finance: Axis Finance has been investing in building a strong customer focused franchise. Its overall Assets Under Finance grew 31% YOY. Retail book grew 49% YOY and constituted 44% of total loans, up from 8% three years ago. The focus in its wholesale business continues to be on well rated companies and cash flow backed transactions. Axis Finance remains well capitalized with total Capital Adequacy Ratio of 17.9%. The book quality remains strong with net NPA at 0.31%. Axis Finance H1FY24 PAT was ₹265 crores, up 26% YOY from ₹210 crores in H1FY23.
- Axis AMC: Axis AMC's quarterly average AUM grew 5% YOY to ₹2,59,795 crores. Its H1FY24 PAT stood at ₹189 crores.
- Axis Capital: Axis Capital completed 48 investment banking transactions in H1FY24.
- Axis Securities: Axis Securities' broking revenues for H1FY24 grew 36% YOY to ₹457 crores. Its H1FY24 PAT grew 14% YOY and stood at ₹113 crores.



₹ crore

Financial Performance	Q2FY24	Q2FY23	% Growth
Net Interest Income	12,315	10,360	19%
Other Income	5,034	3,855	31%
- Fee Income	4,963	3,776	31%
- Trading Income	(101)	(86)	-
- Miscellaneous Income	172	165	5%
Operating Revenue	17,349	14,216	22%
Core Operating Revenue <sup>#</sup>	17,450	14,302	22%
Operating Expenses	8,717	6,499	34%
Operating Profit	8,632	7,716	12%
Core Operating Profit <sup>#</sup>	8,733	7,802	12%
Net Profit	5,864	5,330	10%
EPS Diluted (₹) annualized	75.28	68.36	
Return on Average Assets (annualized)	1.76%	1.80%	
Return on Equity (annualized)	18.30%	18.49%	

		₹ crore		
	As on	As on		
Balance Sheet	30 <sup>th</sup> September'23	30 <sup>th</sup> September'22		
CAPITAL AND LIABILITIES				
Capital	616	614		
Reserves & Surplus	1,36,086	1,23,950		
Employee Stock Options Outstanding	648	298		
Deposits	9,55,556	8,11,015		
Borrowings	1,85,243	1,81,400		
Other Liabilities and Provisions	60,765	68,204		
Total	13,38,914	11,85,481		
ASSETS				
Cash and Balances with RBI and Banks and Money at Call and Short Notice	68,592	71,209		
Investments	2,95,691	2,87,621		
Advances	8,97,347	7,31,083		
Fixed Assets	5,238	4,731		
Other Assets	72,046	90,837		
Total	13,38,914	11,85,481		

Note - Prior period numbers have been regrouped as applicable for comparison.



₹ crore

Business Performance	As on	As on	% Growth
	30 <sup>th</sup> September'23	30 <sup>th</sup> September'22	
Total Deposits (i)+(ii)	9,55,556	8,11,015	18%
(i) CASA Deposits	4,23,866	3,74,846	13%
<ul> <li>Savings Bank Deposits</li> </ul>	2,92,313	2,52,244	16%
- Current Account Deposits	Savings Bank Deposits       2,92,313       2,52,244         Current Account Deposits       1,31,553       1,22,602         A Deposits as % of Total Deposits       44%       46%         arm Deposits       5,31,690       4,36,169         Retail Term Deposits       3,32,025       2,88,076         Non Retail Term Deposits       1,99,665       1,48,093         A Deposits on a Quarterly Daily Average Basis       3,94,569       3,42,055         A Deposits as % of Total Deposits (QAB)       43%       44%         A Deposits as % of Total Deposits (QAB)       43%       44%         advances (a) +(b) + (c)       8,97,347       7,31,083         Corporate       2,81,657       2,31,853         SME       95,954       75,786         Retail       5,19,736       4,23,444         Image: Substant State       2,95,691       2,87,621		7%
CASA Deposits as % of Total Deposits	44%	46%	
(ii) Term Deposits	5,31,690	4,36,169	22%
- Retail Term Deposits	3,32,025	2,88,076	15%
- Non Retail Term Deposits	1,99,665	1,48,093	35%
CASA Deposits on a Quarterly Daily Average Basis (QAB)	3,94,569	3,42,055	15%
CASA Deposits as % of Total Deposits (QAB)	43%	44%	
Net Advances (a) +(b) + (c)	8,97,347	7,31,083	23%
	2,81,657	2,31,853	21%
	95,954	75,786	27%
(c) Retail	5,19,736	4,23,444	23%
Investments	2,95,691	2,87,621	3%
Balance Sheet Size	13,38,914	11,85,481	13%
Gross NPA as % of Gross Customer Assets	1.73%	2.50%	
Net NPA as % of Net Customer Assets	0.36%	0.51%	
Equity Capital	616	614	0.31%
Shareholders' Funds	1,36,702	1,24,564	10%
Capital Adequacy Ratio (Basel III)	16.56%	16.52%	T
- Tier I	13.80%	14.55%	İ.
- Tier II	2.77%	1.97%	T
Capital Adequacy Ratio (Basel III) (incl. profit)	17.84%	17.72%	Ì
- Tier I	15.08%	15.75%	ľ
- Tier II	2.77%	1.97%	

Note - Prior period numbers have been regrouped as applicable for comparison.



A presentation for investors is being separately placed on the Bank's website: <u>www.axisbank.com</u>.

For press queries, please contact Ms Piyali Reddy at 91-22-24252021 or email: Piyali.Reddy@axisbank.com

## Safe Harbor

Except for the historical information contained herein, statements in this release which contain words or phrases such as "will", "aim", "will likely result", "would", "believe", "may", "expect", "will continue", "anticipate", "estimate", "intend", "plan", "contemplate", "seek to", "future", "objective", "goal", "strategy", "philosophy", "project", "should", "will pursue" and similar expressions or variations of such expressions may constitute "forward-looking statements". These forward-looking statements involve a number of risks, uncertainties and other factors that could cause actual results to differ materially from those suggested by the forward-looking statements. These risks and uncertainties include, but are not limited to our ability to successfully implement our strategy, future levels of non-performing loans, our growth and expansion, the adequacy of our allowance for credit losses, our provisioning policies, technological changes, investment income, cash flow projections, our exposure to market risks as well as other risks. Axis Bank Limited undertakes no obligation to update forward-looking statements to reflect events or circumstances after the date thereof.







## **Investor Presentation** *Quarterly Results Q2FY24*

We are dil se open









Asian Banking and Finance (ABF) Retail Banking Awards 2023 for: Domestic Retail Bank of the Year - India Digital Transformation of the Year - India

NSE: AXISBANK

BSE: 532215

LSE (GDR): AXB

Axis Bank at a glance



Axis Bank	K	<b>3rd</b> largest Private Bank in India	46 mn+ Customers	<b>99,350+</b> <i>Employees</i>	<b>5,152</b> Branches*	
Market Share	<b>P</b>	<b>5.3%</b> Assets <sup>1</sup>	<b>4.8%</b> Deposits <sup>1</sup>	<b>6.0%</b> Advances <sup>1</sup>	<b>14.1%</b> Credit Cards <sup>2</sup>	
Profitability		<b>4.11%</b> Net Interest Margin <sup>3</sup>		<b>.41%</b> to Assets <sup>3</sup>	<b>2.60%</b> Operating Profit Margin <sup>3</sup>	
Balance Sheet		<b>17.84%   14.56%</b> *** CAR CET 1**	Cumulati	<b>Sn   1.32%</b> ive provisions dditional non-NPA)	<b>79%   0.36%</b> PCR Net NPA	
Key Subsidiaries	$\times$	<b>26%</b> Growth in Axis Finance PAT (H1FY24)	<b>8%</b> Growth in Axis AMC Revenue (H1FY24)	<b>2<sup>nd</sup></b> Axis Capital's position in ECM <sup>4</sup>	<b>36%</b> Growth in Axis Securities Broking Revenue(H1FY24)	



## **Executive Summary**

Financial Highlights

Capital and Liquidity Position

Business Segment Performance

Asset Quality

Sustainability

Subsidiaries' Performance

Other Important Information

## **Major highlights**

# H1FY24 PAT at ₹11,661 crores growing 23% YOY, H1 consolidated ROE at 19.04% up 179 bps YOY, driven by NIMs at 4.11%, 30% YOY fee growth, 23% YOY loan growth, aided by 15% YOY retail term deposit growth



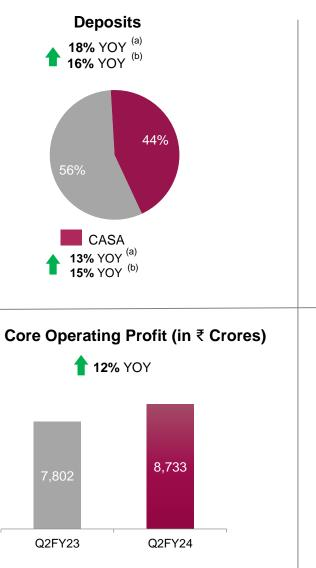
Healthy operating performance	<ul> <li>Q2FY24 PAT at ₹5,864 crores with consolidated ROE of 18.67%</li> <li>Net Interest Income grew 19% YOY and 3% QOQ, Net Interest Margin at 4.11%, up by 15 bps YOY</li> <li>Fee income grew 31% YOY and 11% QOQ, granular fee constituted 93% of overall fees, Retail fee grew 38% YOY and 11% QOQ</li> <li>Core operating revenue up 22% YOY and 6% QOQ, Core operating profit grew 12% YOY &amp; 5% QOQ,</li> <li>Consolidated ROA (annualized) at 1.83%, with subsidiaries contributing 7 bps</li> </ul>				
Strong loan growth delivered across all business segments	<ul> <li>Advances grew 23% YOY and 5% QOQ; Domestic loan book grew 26% YOY and 5% QOQ</li> <li>Retail loans grew 23% YOY and 4% QOQ of which Rural loans grew 24% YOY and 4% QOQ, SBB¹ book grew 42% YOY and 9% QOQ</li> <li>Corporate loans grew 21% YOY and 3% QOQ, Mid-Corporate (MC) up 37% YOY and 9% QOQ, SME loans grew 27% YOY and 9% QOQ</li> <li>SBB+SME+MC mix at ₹1,886 bn   21% of total loans, up over ~680 bps in last 3 years</li> </ul>				
Retail term deposits gaining traction, steady growth in granular deposits	<ul> <li>On MEB basis, retail TD grew 15% YOY &amp; 4% QOQ SA grew 16% YOY, CA grew 7% YOY with CASA ratio at 44%, total deposits up 18% YOY &amp; 1% QOQ;</li> <li>On QAB basis, term deposits (TD) grew by 17% YOY &amp; 3% QOQ with retail TD up 13% YOY and 4% QOQ</li> <li>On QAB basis, total deposits grew by 16% YOY &amp; 1% QOQ, SA grew by 17% YOY &amp; 1% QOQ, CA grew 11% YOY, CASA ratio stood at 43%</li> <li>Average LCR during Q2FY24 was ~118%, Average LCR Outflow rates improved by ~550 bps in last 2 years</li> </ul>				
Well capitalized with self-sustaining capital structure; adequate liquidity buffers	<ul> <li>Self sustaining capital structure with net accretion to CET-1 of 54 bps in H1FY24, 18 bps in Q2 FY24</li> <li>Overall capital adequacy ratio (CAR) stood at 17.84% with CET 1 ratio of 14.56%</li> <li>₹5,012 crores of COVID provisions not considered for CAR calculation, provides cushion of 48 bps over the reported CAR</li> <li>Excess SLR of ₹ 56,966 crores</li> </ul>				
Continue to maintain strong position in Payments and Digital space	<ul> <li>1.21 million credit cards acquired in Q2FY24, incremental CIF market share of ~15% in last one year <sup>2</sup></li> <li>2<sup>nd</sup> largest player in Merchant Acquiring with terminal market share of 18.6%, incremental share of 23% in last one year <sup>2</sup></li> <li>Axis Mobile app is the world's highest <sup>3</sup> rated mobile banking app on Google Play store with ratings of 4.8 and ~13 million MAU</li> <li>400+ APIs hosted on Bank's API Developer Portal with 285+ Retail APIs</li> </ul>				
Declining NPAs and slippages, moderate credit costs	<ul> <li>GNPA at 1.73% declined by 77 bps YOY and 23 bps QoQ, NNPA at 0.36% declined 15 bps YOY and 5 bps QoQ, PCR healthy at 79%</li> <li>Coverage <sup>4</sup> ratio at 150%, Standard Covid-19 restructuring implemented loans at 0.19% of GCA and declined 19 bps YOY</li> <li>Gross slippage ratio (annualized) at 1.49% declined 39 bps YOY and 38 bps QoQ, Net slippage ratio (annualized) at 0.59%</li> <li>Annualized credit cost at 0.42%, declined 8 bps QoQ</li> </ul>				
Key subsidiaries continue to deliver steady performance	<ul> <li>Total H1FY24 PAT of domestic subsidiaries at ₹689 crs, up 18% YOY; Return on investments in domestic subsidiaries at 53%</li> <li>Axis Finance H1FY24 PAT up 26% YOY, ROE at 15.9%, total CAR healthy at 17.9%, asset quality metrics improve with net NPA declining 11 bps YOY to 0.31%</li> <li>Axis AMC's H1FY24 PAT at ₹189 crores</li> <li>Axis Securities H1FY24 PAT up 14% YOY, Axis Capital executed 48 investment banking deals in H1FY24</li> </ul>				

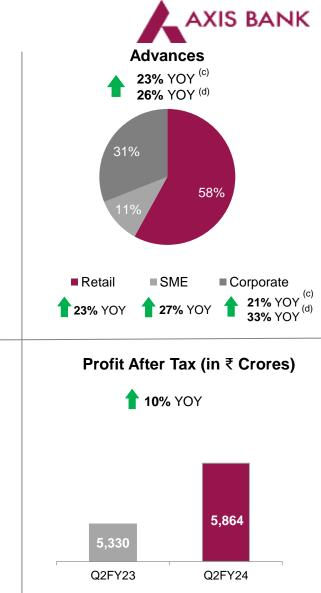
QAB: Quarterly Average Balance MAU: Monthly Active Users engaging in financial and non-financial transactions <sup>1</sup> SBB : Small Business Banking; <sup>2</sup> Based on RBI data as of Sep'23 <sup>4</sup> Coverage Ratio = Aggregate provisions (specific + standard + additional + Covid) / IRAC GNPA <sup>3</sup> across 64 global banks, 82 fintechs and 9 neo banks with 2.2 mn+ reviews

## Key metrics for Q2FY24

## Snapshot (As on 30<sup>th</sup> September 2023)

		Absolute (₹ Cr) QOQ		YOY Growth				
		Q2FY24	Q1FY24	H1FY24	Q2FY24	Q2FY24	H1FY24	
Profit & Loss	Net Interest Income	12,315	11,959	24,273	3%	19%	23%	
	Fee Income	4,963	4,488	9,451	11%	31%	30%	
	Operating Expenses	8,717	8,232	16,948	6%	34%	31%	
Ч –	Operating Profit	8,632	8,814	17,446	(2%)	12%	28%	
	Core Operating Profit	8,733	8,295	17,028	5%	12%	19%	
	Profit after Tax	5,864	5,797	11,661	1%	10%	23%	
			Q2FY24		1	YOY Growth		
ы В	Total Assets		13,38,914			13%		
Balance Sheet	Net Advances		8,97,347			23%		
å v	Total Deposits	9,55,556			18%			
	Shareholders' Funds	1,36,702				10%		
		Q2FY24 / H1FY24		Q2FY23	/ H1FY23			
	Diluted EPS (Annualised in ₹) (Q2/H1)	7	75.28 / 75.2	8		68.36 / 61.27		
os	8 Book Value per share (in ₹)		444			405		
Key Ratios	Standalone ROA (Annualised %) (Q2/H1)	1.76 / 1.78			1.80	/ 1.62		
Key	Standalone ROE (Annualised %) (Q2/H1)	18.30 / 18.72			18.49 / 16.80			
	Cons ROA (Annualised %)	1.83 / 1.81			1.83 / 1.81 1.87 / 1.6		/ 1.66	
	Cons ROE (Annualised %)	18.67 / 19.04			18.90 / 17.25			
	Gross NPA Ratio	1.73%		2.50%				
	Net NPA Ratio	1 1 1 1	0.36%			0.5	1%	
	Basel III Tier I CAR <sup>(e)</sup>	1 1 1 1	15.08%			15.7	75%	
	Basel III Total CAR <sup>(e)</sup>	1 1 1 1	17.84%			17.72%		



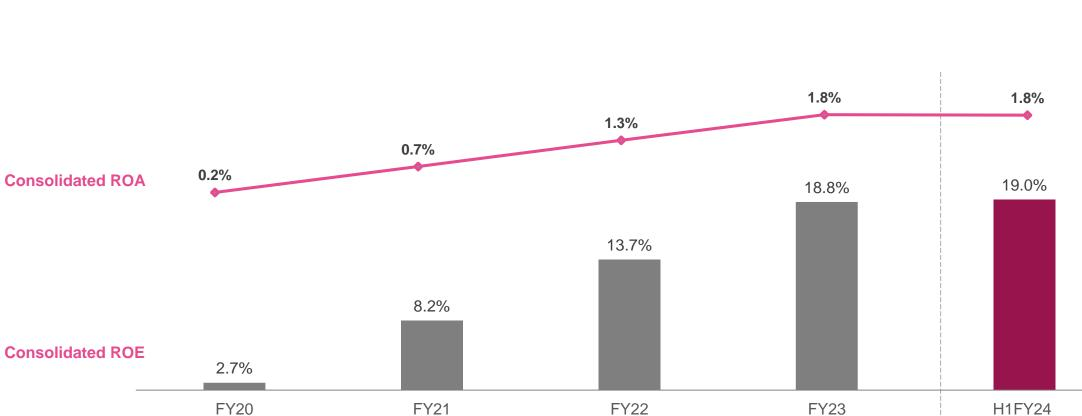


Quarterly Results Q2FY24

(a) Period end balances (b) Quarterly average balance (c) Overall (d) Domestic book (e) including profit after tax for H1

# We have delivered consistent and robust improvement in shareholder return metrics





Trend in Consolidated ROA and ROE

Quarterly Results Q2FY24



## **Executive Summary**

## Financial Highlights

Capital and Liquidity Position

Business Segment Performance

Asset Quality

Sustainability

Subsidiaries' Performance

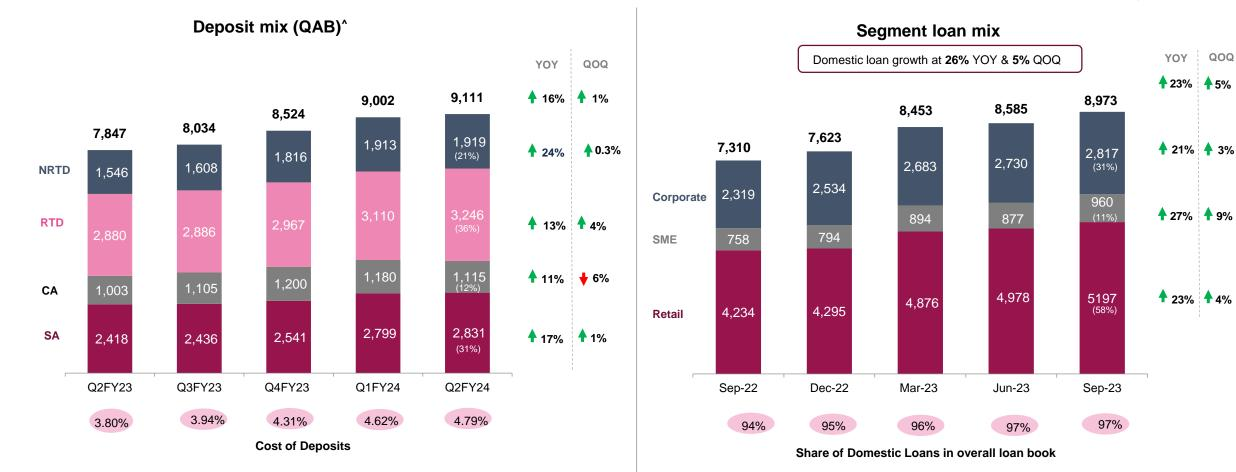
Other Important Information

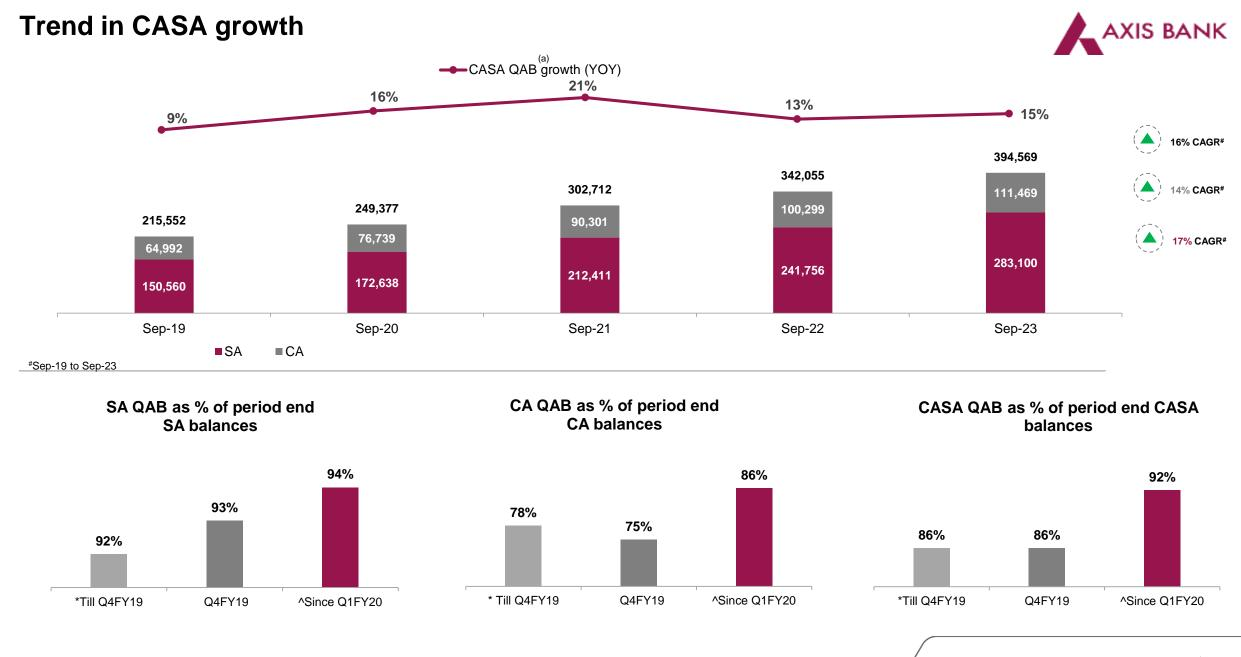
## **Deposit and Loan growth performance**



All figures in ₹ Billion

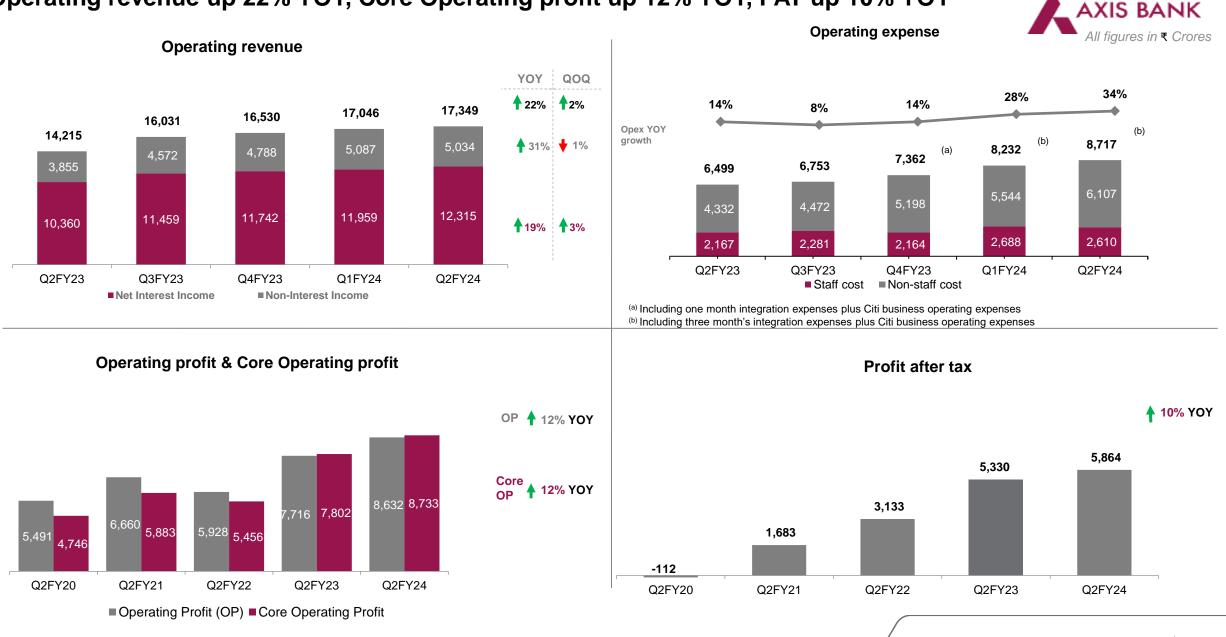
QOQ





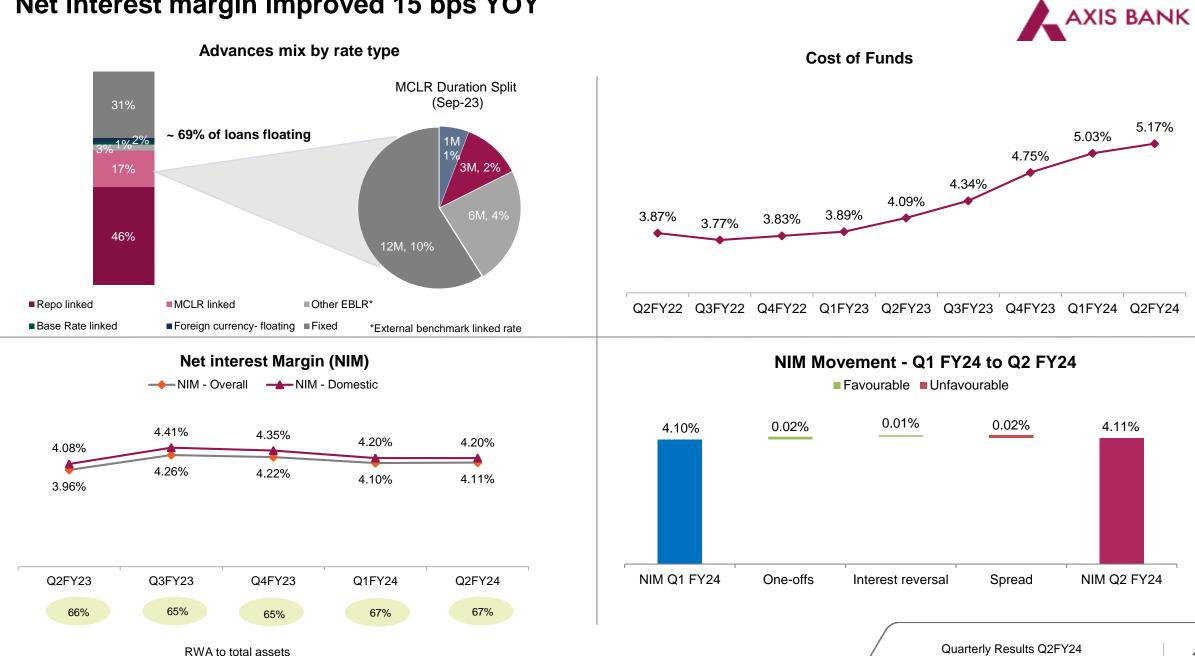
Quarterly Results Q2FY24

## Operating revenue up 22% YOY, Core Operating profit up 12% YOY, PAT up 10% YOY



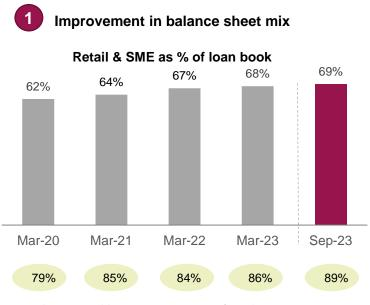
Quarterly Results Q2FY24

## Net interest margin improved 15 bps YOY

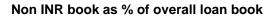


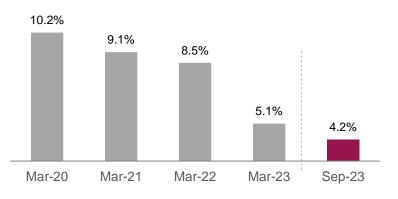
## NIM improvement led by structural drivers across the businesses

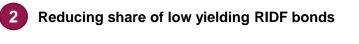


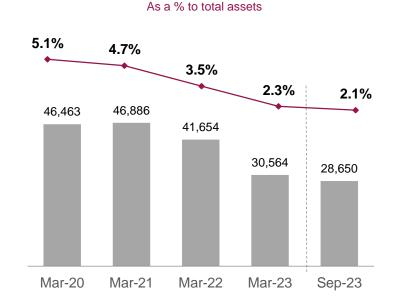


Loans and investments as % of total assets



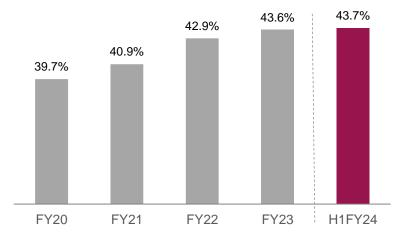






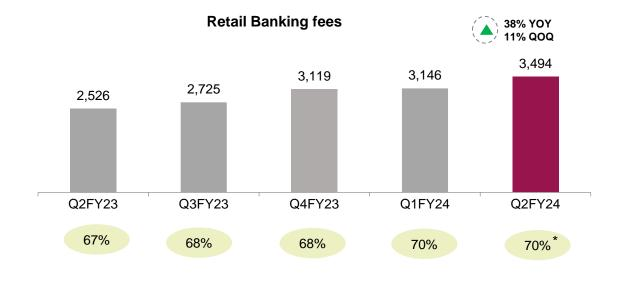
Improvement in composition reflected through improvement in average CASA%

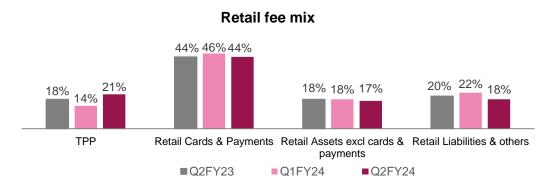
3



## Strong growth in fees; granularity built across our business segments



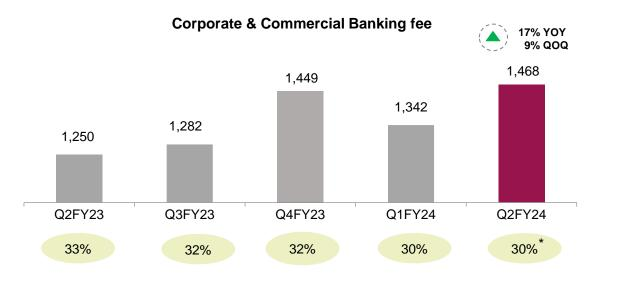




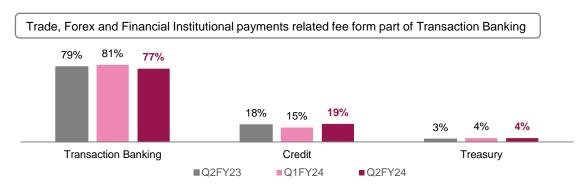
• 39% YOY & 4% QOQ growth in Retail Cards & payments fees;

• 38% YOY & 17% QOQ growth in Retail Assets fees (excl cards & payments)

• 62% YOY & 72% QOQ growth in Third Party products (TPP) related fees



## Corporate & Commercial Banking fee mix

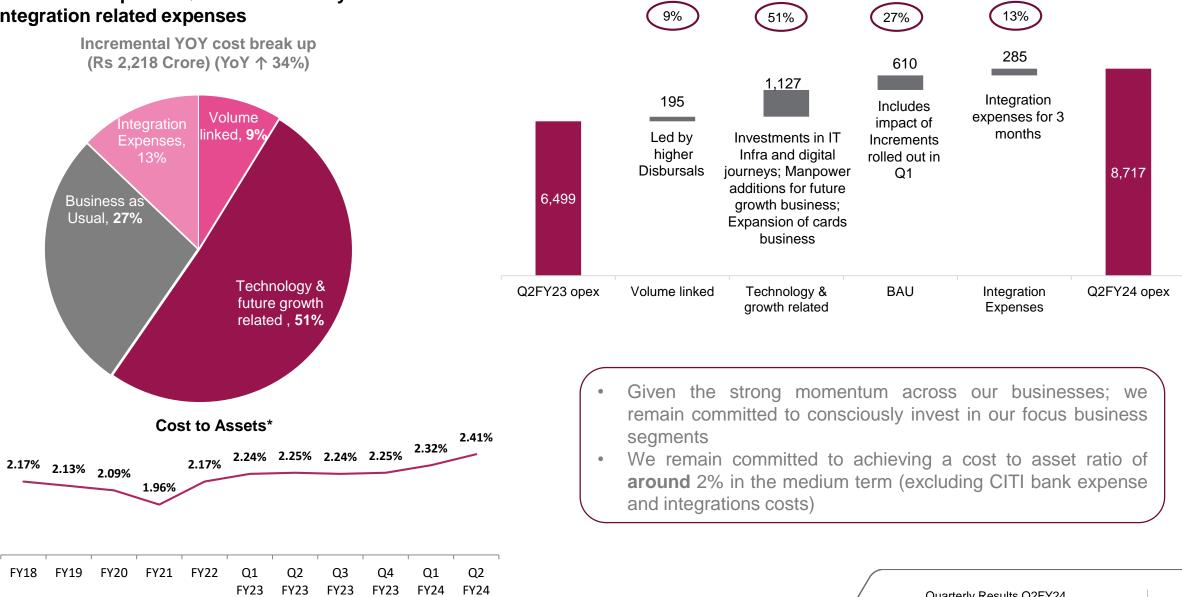


• 13% YOY & 7% QOQ growth in traditional Transactional Banking fees excluding forex & trade

• 25% YOY & 4% QOQ growth in forex income, 26% YOY & 39% QOQ growth in credit related fees

## Cost growth at 34% YoY; integration expenses contribute 4% to YoY growth; continue to invest in technology and growth related businesses;

YoY Incremental Opex in Q2FY24 was led by Growth Business and Integration related expenses



\* Computed as summation of operating expenses for last 4 guarters divided by average assets for last 4 guarters

AXIS BANK





## Financial Highlights

## Capital and Liquidity Position

Business Segment Performance

Asset Quality

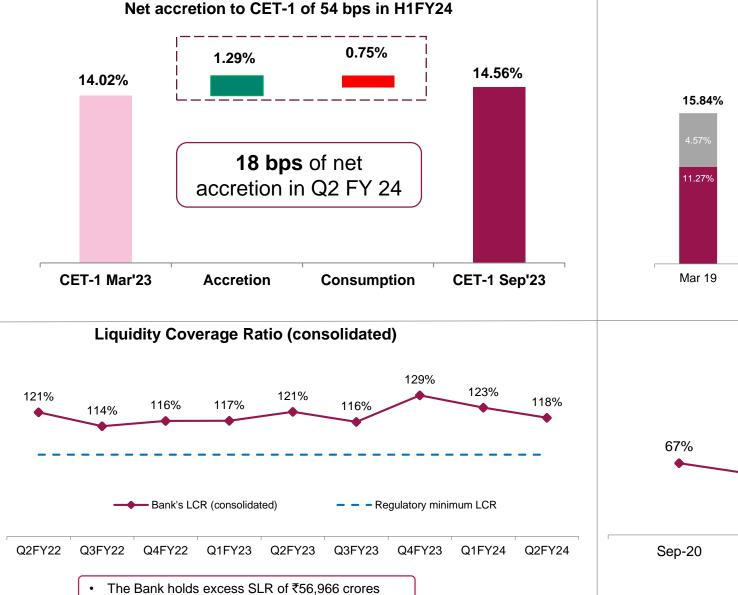
Sustainability

Subsidiaries' Performance

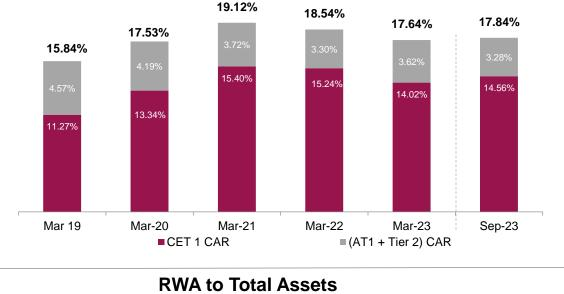
Other Important Information

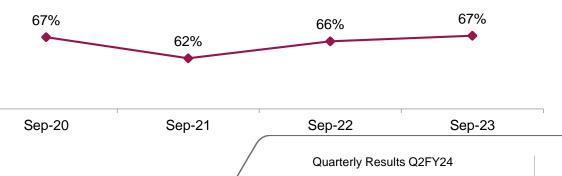
# Strong capital position with adequate liquidity





Bank's Capital Adequacy Ratio







**Executive Summary** 

Financial Highlights

Capital and Liquidity Position


Business Segment Performance

Asset Quality

Sustainability

Subsidiaries' Performance

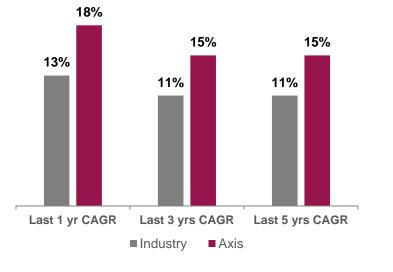
Other Important Information



# Deposit franchise continues to grow faster than the industry with improvement in quality and composition...



We have grown faster than industry consistently...

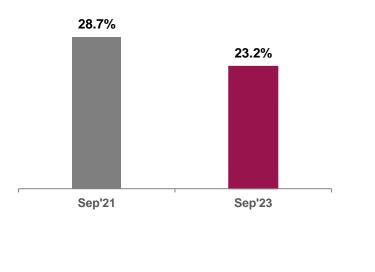


Gained incremental market share of **6.2%** in last 3 years as against closing market share of 4.8% as of Sep'23

Source: RBI, Axis Bank reported data

...with improvement in the quality of deposits...

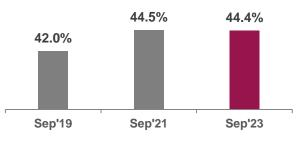
~550 bps reduction in outflow rates in last 2 years



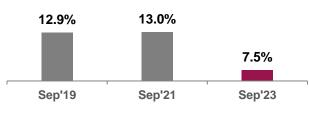
Outflow rates are now among the best in the industry

# ...while delivering healthy CASA levels and reducing borrowings

CASA ratio\* (in %)



Borrowing (excl refinance) as % of (Deposits + Borrowings)



\* On MEB

Quarterly Results Q2FY24

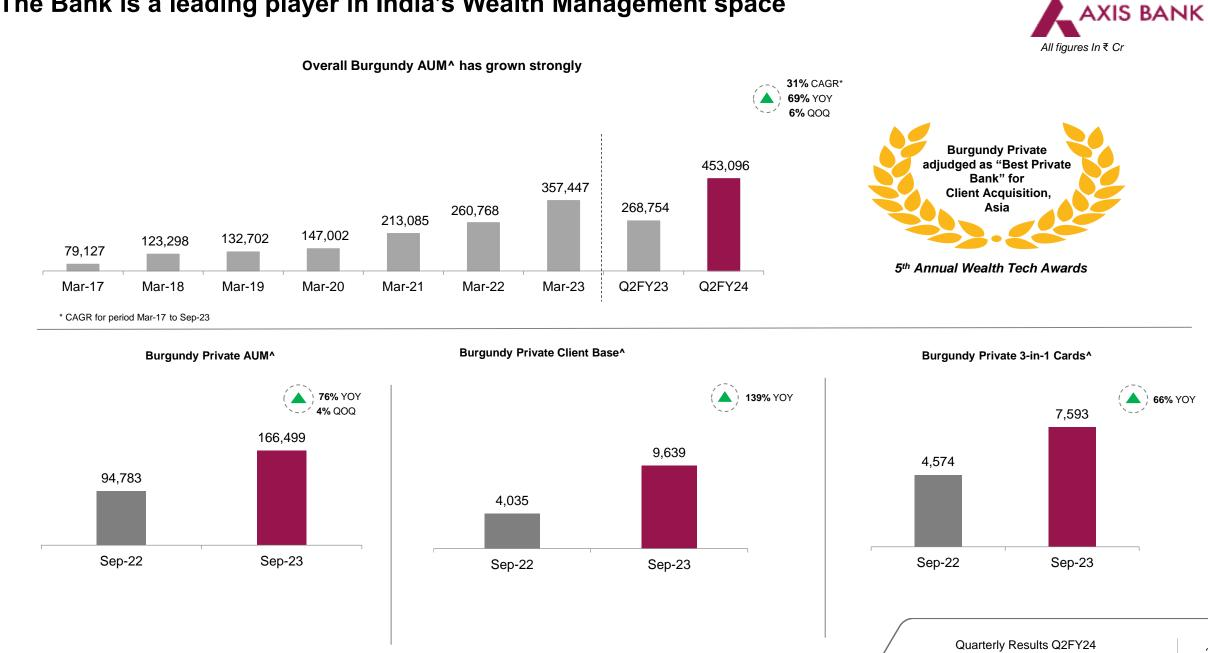


## ...led by multiple initiatives across the Bank

Focus on Productivity & Micro market strategy	Promitimization		Exclusively curated product propositions	Digital, transformation Partnerships	
<b>52%</b> increase in # of districts with total deposits market share of over 5% in last 3 years <sup>1</sup>	<b>31%</b> CAGR in <b>Burgundy</b> wealth management AUM since Mar'17	<b>16%</b> YOY growth in new salary labels acquired in Q2FY24	<b>63K+</b> extensive distribution network of Common Service Centers (CSC) VLEs <sup>2</sup>	<b>Project NEO</b> aiding higher contribution from transaction-oriented flow businesses	
<b>67%</b> of customer requests serviced digitally as part of <b>Branch of the Future</b>	<b>Project Triumph</b> and <b>"Right fit" strategy</b> to accelerate Premiumization'	<b>ULTIMA Salary</b> remains amongst the best offerings available in the market today	New SA proposition <b>"Sampann"</b> launched for RUSU locations	<b>63%</b> YOY growth in individual RTD by value sourced digitally	
<b>Calibrated</b> branch expansion strategy; added <b>850+</b> branches in last 4 yrs	<b>'Burgundy Promise' &amp;</b> <b>'Burgundy Circle of</b> <b>Trust</b> ' launched industry first servicing proposition	New ' <b>PRIORITY</b> ' and ' <b>Silver</b> <b>Linings'</b> launched in FY23 gaining traction	eKYC BioM based <b>CASA</b> <b>platform</b> , enabling deepen- ing of liabilities products through partnership ecosystem	<b>Siddhi</b> empowering Axis bank colleagues to engage with customers seamlessly	

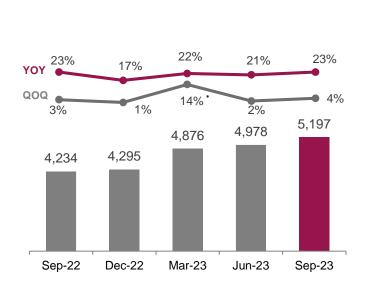


## The Bank is a leading player in India's Wealth Management space



## **₹5** trillion Retail loan book remains well diversified





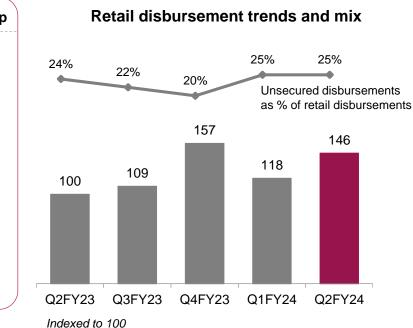
Retail book

(in ₹ Billion)

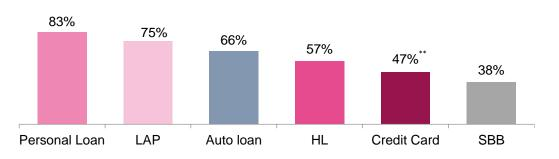
#### in Rs Crores Sep-23 QOQ YOY % Prop 2% 9% 31% Home Loans 1,59,173 Rural loans 74.663 4% 24% 14% Personal loans 61,168 8% 25% 12% 4% 22% Auto loans 55,577 11% LAP 53.850 6% 23% 10% SBB 50,292 9% 42% 10% **Credit Cards** 35,848 3% 72% 7% **Comm Equipment** 50% 2% 11,169 2% Others 17,996 9% 22% 3% Total Retail 5,19,736 4% 23% 100%

~ 76% of our retail book is secured

(1) Others comprise of supply chain finance loans, education loans, gold loans etc.



ETB<sup>^</sup> mix in retail portfolio





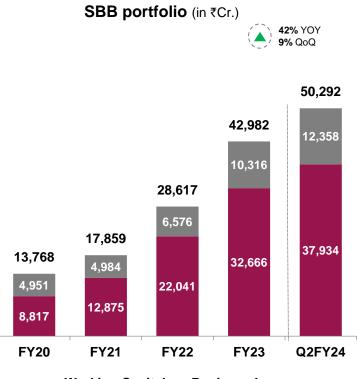
100% of PL and 75% of Credit Cards portfolio is to salaried segment

### Average LTVs: 53% in overall home loan portfolio 37% in LAP portfolio

#### ^ Existing to Bank \*Aided by Citi Bank India consumer business portfolio \*\* 34% of CC acquired in H1FY24 were through Known to Bank (KTB) channel

# Small Business Banking segment is well diversified and continues to grow strongly...





Working Capital Business Loans

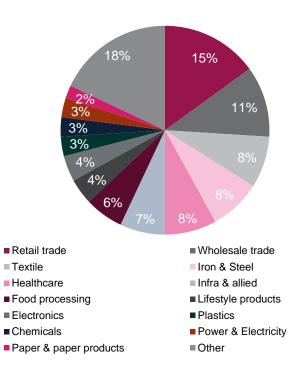
- **₹50,292** crores overall book with Business Loan book of ₹12,358 crores
- **75%** value contribution from Secured products (working capital, overdraft, term loans, etc.)
- 110 lakh+ average ticket size of working capital secured loans
- 90%+ of SBB working capital portfolio is PSL compliant
- EWS portfolio monitoring indicates risks well under control
- Digital Quick OD launched
- **85%** Branch contribution to total business



## 24x7 Business loans :

End to End digital lending contributes **57%+** to overall unsecured BL disbursements

## Well diversified customer base



## ...led by our innovative product offerings and transformation initiatives





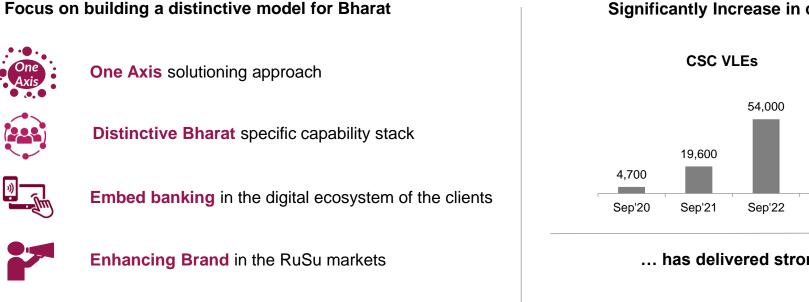
## **One Axis approach**

- Platinum & Bharat Bank franchise driving branch growth
- Synergies with Merchant Acquiring
- Leveraging AVC Channel for better lead conversion

**'SBB Sankalp'** project to further improve efficiencies and deliver superior TATs by re-imagining and digitizing underwriting systems and loan disbursals

## 'Bharat Banking' strategy delivering early results

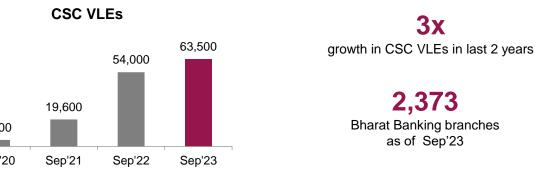
- Drive higher business growth and increase market share in Rural and Semi Urban (RuSu) markets through asset led liability strategy
- Lending opportunities in RuSu markets to complement the Bank's overall PSL strategy meaningfully





Use of alternate ecosystems to leverage data & UW customers better

## Significantly Increase in coverage in RuSu markets



... has delivered strong growth across key metrics

24% YOY growth in Rural advances **37%** YOY growth in

disbursements

**13%** YOY growth

in deposits

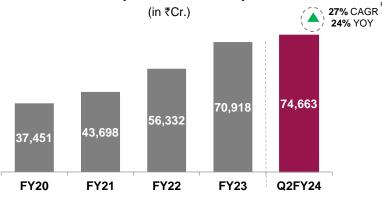
**XIS BANK** 

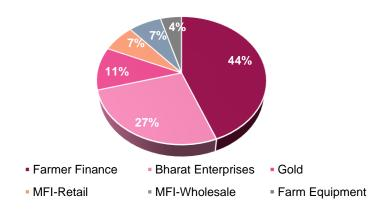
# Rural portfolio is well diversified, offering holistic and integrated financial solutions by leveraging technology and partnerships



Well diversified rural lending portfolio with presence across 660+ districts across India

## **Rural loans portfolio & composition**





## The book is well diversified across regions

## ... and leveraging technology and partnerships

#### **Farmer Funding**

- Scaling up business by enhancing crop coverage, adding partnerships & better customer retention
- · Building a digital KCC along with RBI Innovation hub

#### **Bharat Enterprises**

- Widen the product suite to cover multiple financing needs in the agri value chain such as FPO, AIF etc. and a new line of business for lower ticket micro enterprises
- Increasing revenue per customer through fee based products such as Forex

#### **Farm Mechanization Loans**

- Enhanced proposition for existing customers through standalone farm equipment, and used tractors
- A revamped customer journey will go live in Q3

#### **Gold loans**

- Enhancing distribution by increasing branch coverage and scaling up volumes from partnerships
- Live with the digital gold loan journey (Phase-1)

#### **Microfinance - Retail**

Accelerating growth through new propositions for graduating graduating JLG customers, and cross-sell retail products

#### **One Axis Platform**

 Deepen the partnership with various parts of the bank to build Bharat specific propositions for liabilities, assets and other feebased products

# ... focused on capitalizing opportunities in each segment...

- Live with eKYC based CASA opening at a partner location, and extending the same journey for FD and other liability products
- Digital end to end **co-lending journey** is scaling up well and live with 8+ partners
- Launched an **FPO financing with ITC MAARS** and extending credit to the farmers on their application
- Redesigning end to end customer journeys to reduce TAT and improve customer experience in all high growth products
- Building a dedicated distribution architecture to capture financials flows
  from the Mandi network
- Multi product distribution architecture scaling up well, driving cross-sell to increase product coverage
- Leverage the tech stack of Agritech and Fintech companies to serve the Bharat customer
- Better **data farming** for underwriting and cross sell opportunities esp. using alternate data
- Launching more sales enablement tools to enable sales team to self
   source multiple products

# **Strong growth in Credit Card issuances**



#### Increase in Cards in force (CIF) market share with increasing card issuances aided by KTB<sup>^</sup> partnerships

#### Axis Bank Magnus Credit Card

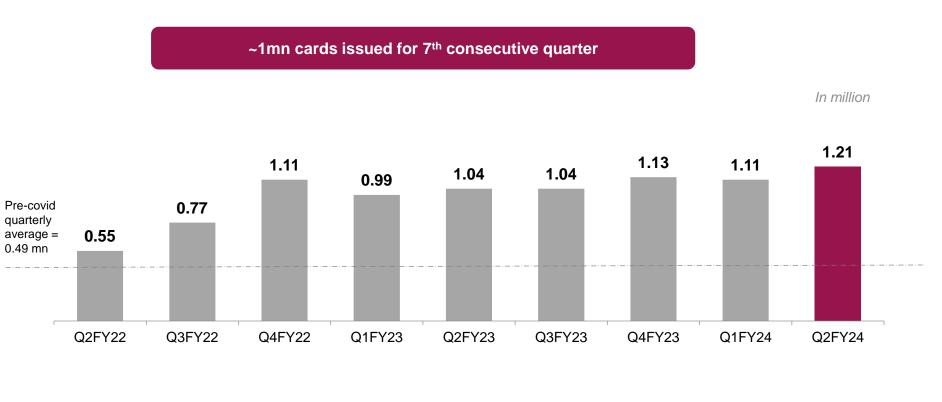


#### Airtel Axis Bank Credit Card



Indian Oil Axis Bank Credit Card





34%

share of KTB<sup>1</sup> sourcing to total card issuances in H1FY24

> <sup>1</sup> Known to Bank RBI data as on Sep`23

15%

incremental CIF market

share in last 12 months

14.1%

period end market share for credit cards in force as of Sep'23 11.5%

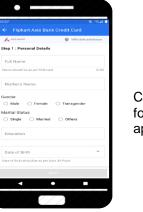
spends market share in Q2FY24

## End to End Digital KTB acquisition journey with best in class early activation and spend metrics for Flipkart Axis Bank Credit Card

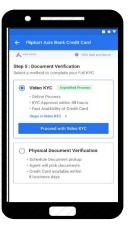





Customer clicks on Flipkart Axis Bank Credit card banner and can view details



Customer fills up the form and submits the application



Approved customers complete KYC and income verification via digital or physical channels



## 3.89 mn<sup>\$</sup> CIF for Flipkart Axis Bank Credit Card,

making it one of the fastest growing co-brand portfolio since its launch in July 2019

**71%** monthly activity rate\* - Best in class engagement in Retail segment

<sup>\$</sup> CIF as of 30<sup>th</sup>Sep'2023 \*Based on the average data for Apr'23 to Aug'23 for cards acquired via Flipkart Platform

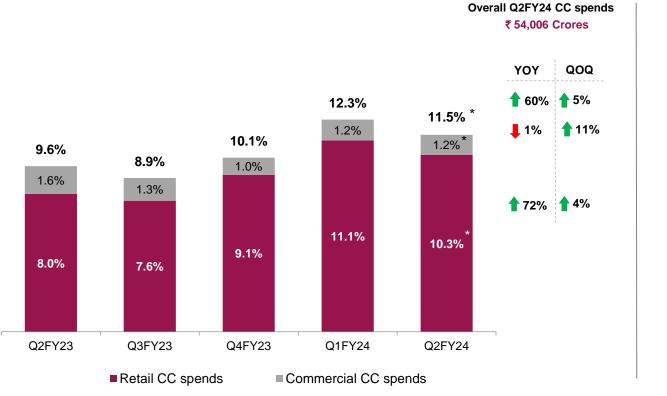
# Retail spends up 72% YOY, and related market share up ~236 bps YOY

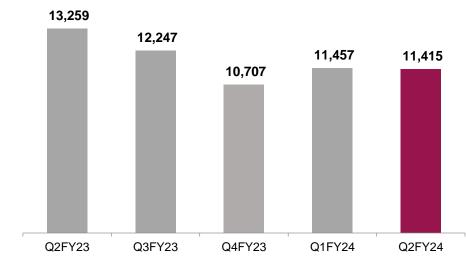


All figures In ₹ Cr



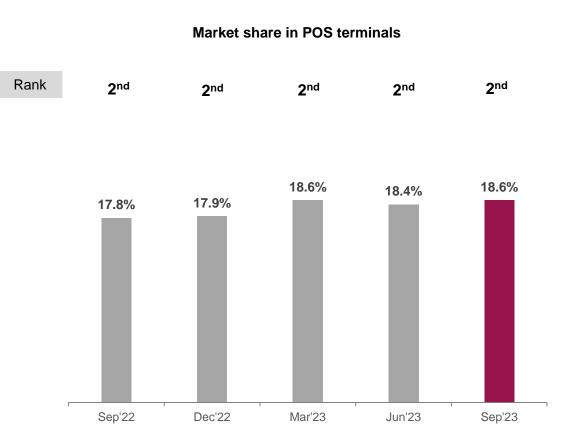
#### Trend in Debit Card spends





# We are the 2<sup>nd</sup> largest Merchant Acquiring Bank led by 'One Axis' focus, improved product capabilities and partnerships





Source: RBI data, available till Sep'23

**23%** Axis incremental market share in last 1 year (POS Terminals)



Ab kam MDR zyada munafa

CPS23

AXIS BANK

bina extra fee ke

For details, please contact the Meximum Acquiring Team

Only with Axis Bank Swipe Machine • Exclusive for Axis bank Current Account field • Only on Credit Card transaction 1.1

1 [] [



**Curated solution offerings** : Payment solutions, Deposits, Business loans, Credit Cards and Insurance

Co-origination & conversion drives reflecting in healthy CASA balance growth

#### Capabilities and products

**Powerful terminals:** State-of-the-art, feature rich terminals; Android Smart POS, Pocket Android POS, Micro Pay launched- 50-60% new installations

All in One offering : Features like Tap & PIN, Bharat QR, Digital Khata with VAS offerings like Card less EMI, Pay Later, Merchant Rewards

**In-house Payment Gateway :** Customized Axis Payment Gateway with differentiated features; success rate of 87%; 99.9% uptime

**Sound Box :** Sound notification for BQR txn, launched with support for 10 different languages

Market partnerships

Marquee partnerships: Extension of digital payments ecosystem to fintech aggregators

Unique sector specific VAS: supported by deep integrations with merchant value chain players to provide holistic business oriented solutions

**Digital Dukaan:** An Ecosystem Solution to digitize the store, Integrated with payments at an affordable price. Serving to segments like grocery. Clothing, Bakeries, Services, Pharmacy etc.

Quarterly Results Q2FY24

# **Empowering merchants through Integrated Ecosystem solutions**

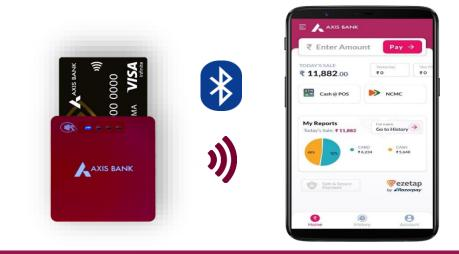




#### Android POS with advanced solution

- Powered by latest Android version I 5-inch touch screen display. In-built camera with LED flashlight
- Accepts contactless payments Pin & Without pin I Supports VAS such as EMI, BQR, Sodexo, BNPL, Khata etc.
- Application to digitize the store with Multiple payment modes, Inventory management, Customer management, Digital Itemized billing, Reports & Analytics, Online store setup etc.

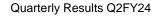
# **MicroPay POS Solution**



### Features

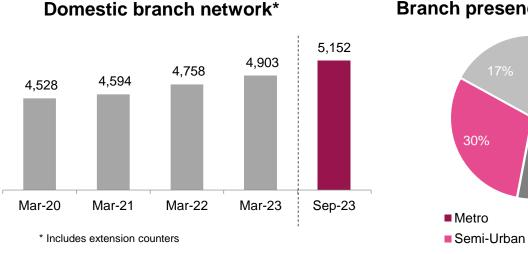
- Accepts Visa, MasterCard, RuPay Cards and Bharat QR(including UPI)
- Accepts Contactless without Pin (Amount below Rs 5,000) & Contact (Dip) mode of payment
- Compliant with latest Card transaction security features
- Enabled with VAS Khaata Book, BQR, merchant portal & My Rewards
- Audio confirmation for transaction completion

Strong and deep-rooted alliance with multiple partners across India with over 3.6 lakh MIDs and a yearly throughput of 25k+ crores



## We have a very well distributed branch network; added 207 branches in Q2





Branch presence across categories

30%

23%

■Urban

Rural

Customer connect ^ 6 Centers 1500+ Virtual RMs

**Axis Virtual Centre** 

- Connected with ~3.3 mn customers through this channel in Q2FY24.
- AVC manages relationship with our existing customers under affluent and other programs
- AVC is present across West, South, North and East with six centres

^ for Q2FY24

Quarterly Results Q2FY24

- Calibrated approach towards new branch additions across focused regions
- Aligned to our Bharat Banking strategy, specific RuSu branches follow an asset-led liability model
- Dedicated Asset Desk Managers for fulfilment of all loan leads at select branches
- Select Platinum branches to cater to SBB customer base

# **Corporate & Commercial Banking**

**33%** YOY growth in Domestic corporate loans **27%** YOY growth in SME loan book

**17%** YOY growth in Corporate & CBG fees

**89%** Share of corporate advances to clients rated A-and above

**89%** Incremental sanctions to A-and above\*\*

37%

YOY growth in

Mid Corporate book

**11%** YOY growth in CA deposits on QAB basis<sup>#</sup> **8%** RTGS Market Share H1FY24 (by value)

**27%** NEFT Market Share H1FY24 (by volume)







Market Penetration - Local Banks Indian Large Corporate Banking

> 55% Market penetration \*

\*Market Penetration is the proportion of companies interviewed that consider each bank an important provider of corporate banking services



Market Penetration - Local Banks Indian Middle Market Banking

> 47% Market penetration \*

\*Market Penetration is the proportion of companies interviewed that consider each bank an important provider of corporate banking services



#### 2023 Greenwich Excellence Awards for Indian Middle Market Banking

Ð Effective Senior Management Support  $\Phi$ Frequency of Contact Q

**Timely Follow-up** 

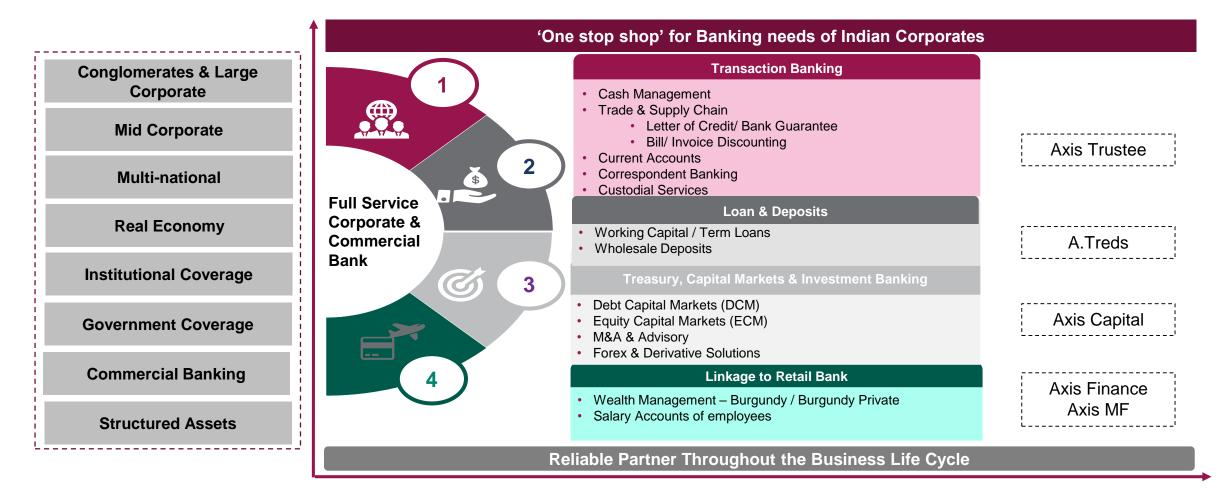
Among more than 70 banks evaluated, Axis Bank was voted for its distinctive quality w.r.t. 3 out of 11 metrics where the respondents expressed their preference

## Strong relationship led franchise driving synergies across One Axis entities...

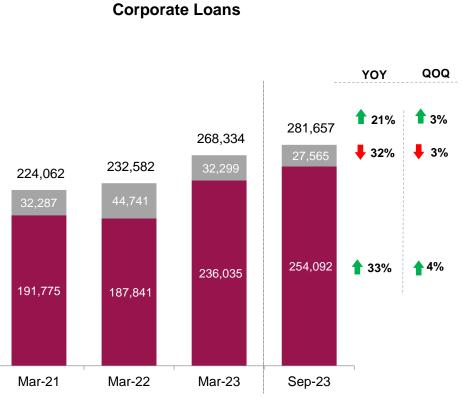


We have re-oriented the organisation structure in Corporate & Commercial Banking for delivering execution excellence

- · Segregated the responsibilities of coverage and product groups to ensure sharper focus
- Corporate & Commercial Bank coverage reorganized into 8 coverage groups, each with a stated objective

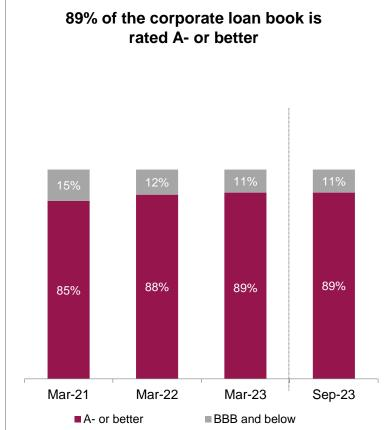






Overseas

Domestic



66% of book as on 30.09.2023 is rated AA- & above

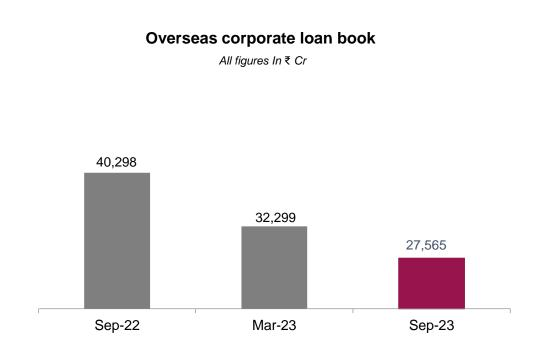
#### Incremental sanctions to corporates rated A- & above



## **Overseas Corporate loan book is 97% India linked**



- The Bank's International strategy is to focus on Indian corporates that have global operations
- We have consolidated our overseas business through branches in Dubai, Singapore and Gift City, India

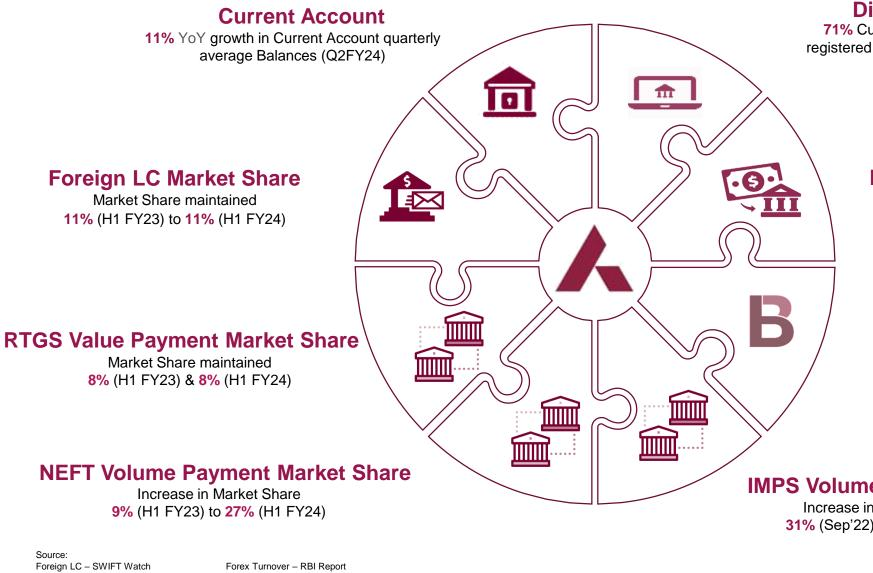


Funding is primarily for Indian conglomerates and PSU entities

- 97% is India linked based on standard book
- **91%** is rated A- and above based on standard book
- **76%** of standard outstanding constituted by top 10 conglomerates

# We have strengthened our proposition as a Transaction Bank





#### **Digital Adoption**

71% Current Account customers registered for internet/mobile banking

### **Forex Turnover Market Share**

Increase in Market Share 4.1% (Aug'22) to 6.2% (Aug'23)

#### **BBPS Market Share**

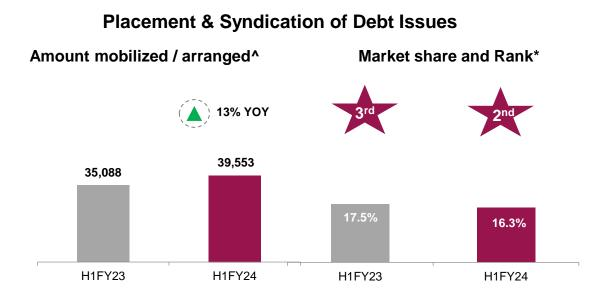
Increase in Market Share 18% (Sep'22) to 21% (Sep'23)

#### **IMPS Volume Market Share**

Increase in Market Share 31% (Sep'22) to 33% (Sep'23)

## We remain well placed to benefit from a vibrant Corporate Bond market



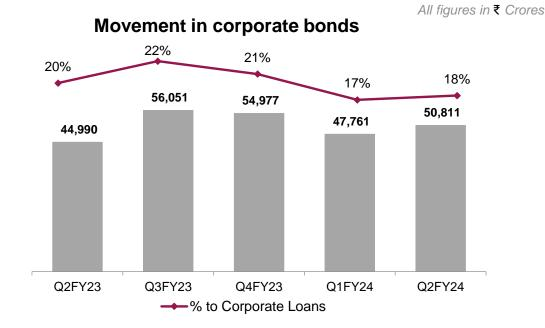




# **16<sup>th</sup>** straight year

Ranked No. 1 arranger for rupee denominated bonds as per Bloomberg league table since 2007

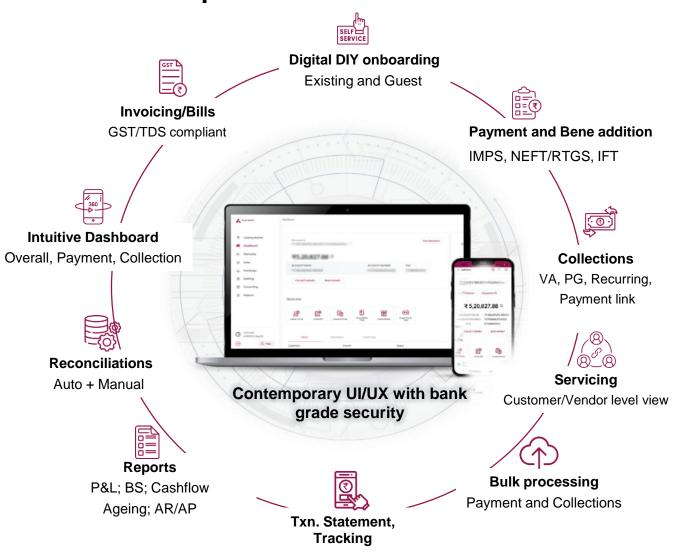
Issuer Investment Banker (Merchant Banker of the Year) Award at the ASSOCHAM National Summit on Corporate Bond Market



- Leveraging our leadership position in Debt capital markets, we had mobilized ~ ₹18,000 crores through active participation in the TLTRO auctions
- We have invested funds in marquee names (non FI, non PSU) thereby helping to build some new client relationships in wholesale segment .
- We have limited our investments under this book to AAA/AA rated corporate issuers

# **Neo** for Business, Axis' mobile first preposition for MSMEs, is enabling us to become the operational bank of choice







~5000 business on-boarded per month since commercial launch



Higher Activation: 35% rise in active user login <sup>1</sup>



Full liability stack LIVE focused at becoming the operational bank of choice: 100+ digital journeys



CA based offering instead of Virtual Account/Wallet



Access for non-Axis customers: Guest user for complete proposition experience



**Complete customer lifecycle:** Linked Video KYC

Available on (neo.axisbank.com

Download on the App Store



1 compared to traditional internet banking platform

Quarterly Results Q2FY24

# **Industry-wise Distribution (Top 10)**



Rank	Outstanding <sup>1</sup> as on 30 <sup>th</sup> Sep'23		Investments	Nonfundbood	Total		
	Sectors	Advances		Non-fund based	Value	(in % terms)	
1.	Financial Companies <sup>2</sup>	71,681	30,974	21,712	1,24,367	11.21%	
2.	Engineering & Electronics	18,640	1,285	36,778	56,703	5.11%	
3.	Infrastructure Construction <sup>3</sup>	24,318	4,742	16,083	45,143	4.07%	
4.	Trade	33,315	1,200	7,903	42,418	3.82%	
5.	Real Estate⁴	30,444	2,975	828	34,247	3.09%	
6.	Iron & Steel	19,493	83	11,890	31,466	2.84%	
7.	Power Generation & Distribution	20,427	1,897	7,641	29,965	2.70%	
8.	Petroleum & Petroleum Products	12,468	2,550	11,630	26,648	2.40%	
9.	Food Processing	22,930	20	3,506	26,456	2.38%	
10.	Agri	26,020	-	1	26,021	2.35%	

<sup>1</sup> Figures stated represent only standard outstanding (advances, investments and non fund based) across all segments


<sup>2</sup> Includes Banks (34% in Q2FY24 vs 19% in Q1FY24), Non Banking Financial Companies (41% in Q2FY24 vs 39% in Q1FY24), Housing Finance Companies (9% in Q2FY24 vs 25% in Q1FY24), MFIs (4% in Q2FY24 vs 5% in Q1FY24) and others (12% in Q2FY24 vs 12% in Q1FY24)

<sup>3</sup> Financing of projects (roads, ports, airports, etc.)

<sup>4</sup> Lease Rental Discounting (LRD) outstanding stood at ₹21,120 crores

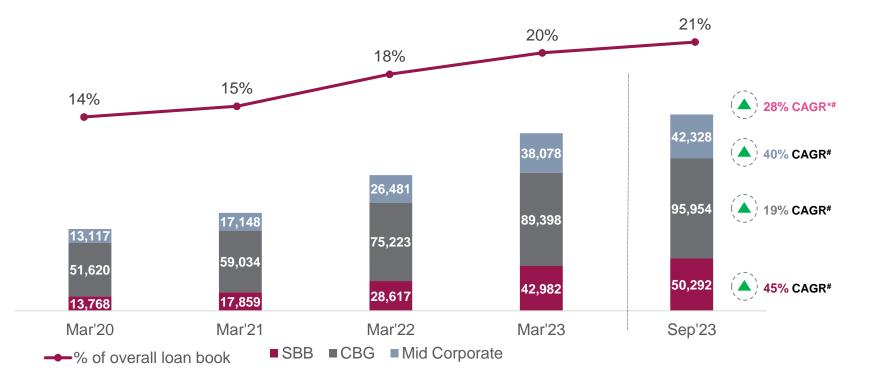
# **Business Performance**

**Commercial Banking** 



# Strong growth in SBB+SME+MC book despite tightening our risk standards





SBB+SME+MC book has grown at ~2x the overall book growth, with over 680 bps improvement in contribution mix from 14.2% to 21.0% over last 3 years



CAGR<sup>#</sup> in combined MSME, MC and SBB segment since Mar'20

# 15.6%

Axis Bank's Incremental MSME market share in last 3 years

# 8.8%

Axis Bank's market share as % of overall Industry MSME credit

\* Considering our SME+SBB+MC book as numerator # period for CAGR Mar'20 – Sep'23

## Commercial Banking business benefitting from technology led transformation



Ô æ

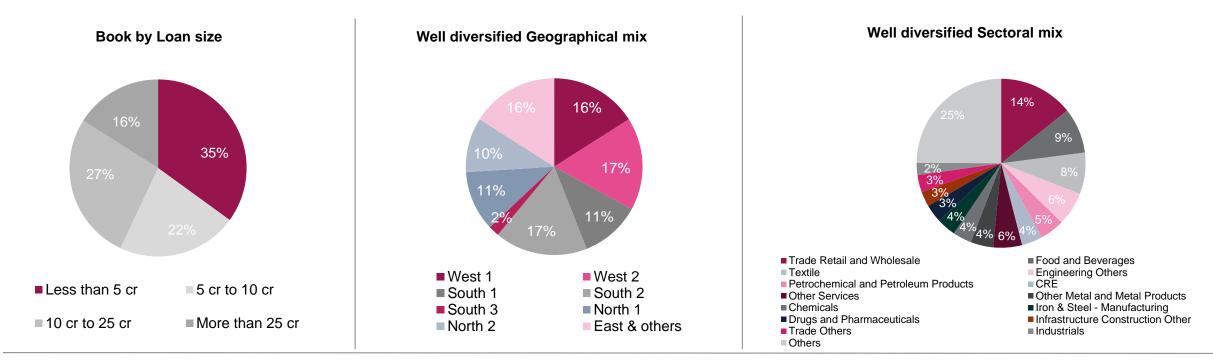
One of the most profitable segments of the Bank with high PSL coverage

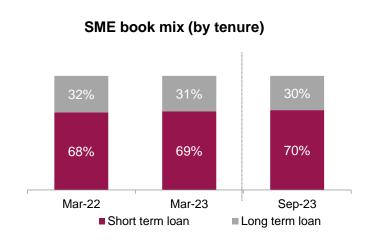
Data driven credit decisions, minimal documentation, simplified products and digitized operations aiding higher business growth

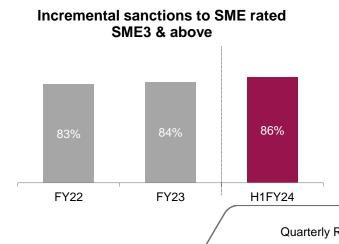


## SME lending book is well diversified









Quarterly Results Q2FY24

# **Digital Banking**

D2C produc	<b>95%</b> Digital transactions <sup>1</sup>	<b>85%</b> Credit cards issued <sup>2</sup> (H1FY24)	<b>74%</b> Individual RTDs volume (H1FY24)	<b>71%</b> New SA acquisition <sup>3</sup>	70% New MF SIP volume (H1FY24)	56% PL disbursed (end-to-end digital) (in H1FY24)		NICO GLIAN
Transformatio	250+ Services on digital channels	<b>300+</b> Employee tool Journeys	<b>4.8</b> @ Mobile App ratings	~13 Mn Mobile Banking MAU#(Sep-23)	<b>121400+</b> Devices on Bring your own device~	~3325 Robotic automated processes		RAL MOMMAN
Capabilities	<b>2,300+</b> People dedicated to technology agenda	<b>750+</b> In-house digital banking team*	80%+ New hires* from non-banking backgrounds	Agile Enabled teams with CI/CD, micro- services architecture	<b>40%+</b> Lift of bank credit model GINI scores over bureau	75+ Apps on cloud	シン	PUND TRANSPORT
	~9.2 M Non Axis Bank custom Mobile & Axis Pay apps	ers using Axis		<b>34%</b> ution of KTB channe ircing of Cards (in H				7

. .

HEALTH PROFILANCE

ι÷.

BALANCE ENQUER

CHILDE CALLS

+

.....

Karn same

<sup>1</sup>Based on all financial transactions by individual customers in Q2FY24 <sup>2</sup> through digital and phygital mode <sup>3</sup> Digital tablet based account opening process for H1FY24

# Our digital strategy: open by Axis Bank



#### Setup *open* by Axis Bank – A Fully Digital Bank within the Bank

- Distinctive In-house Digital Capability across People, Tech & Processes

#### Acquire New Customers at Scale

- 74% of retail individual TDs acquired digitally\*

#### **Become a Digital Consumer Lending Powerhouse**

- **56%** of PL disbursed digitally

#### Become a Benchmark Digital Bank Globally

- 'Axis Mobile' is top rated Mobile Banking App

#### **Become the Leader in New Platform Businesses**

- Early leadership in Account Aggregator, ONDC, CBDC, OCEN





# **Proprietary, distinctive, digital native capabilities**





2300 +People dedicated to digital agenda

~300

~350 Product

Engineering team

Design team

~50

## 80%+

new hires from non-banking background

team

Fintech | E-commerce | IT | Consulting | others

#### .. across roles forming full-service teams

Product | Engineering | Design | Partnership Governance | Channels | Digital Marketing





**SUBZERO** Axis Bank's DESIGN SYSTEM



**Axis Bank's ILLUSTRATION SYSTEM** 

#### **Impact Metrics**



**One Design** Language

**Reduced** Development Effort



.....

Design effort down by 30%

**Engineering and technology** 3 Agile product development lifecycle **Continuous deployment** Modular micro-services based architecture

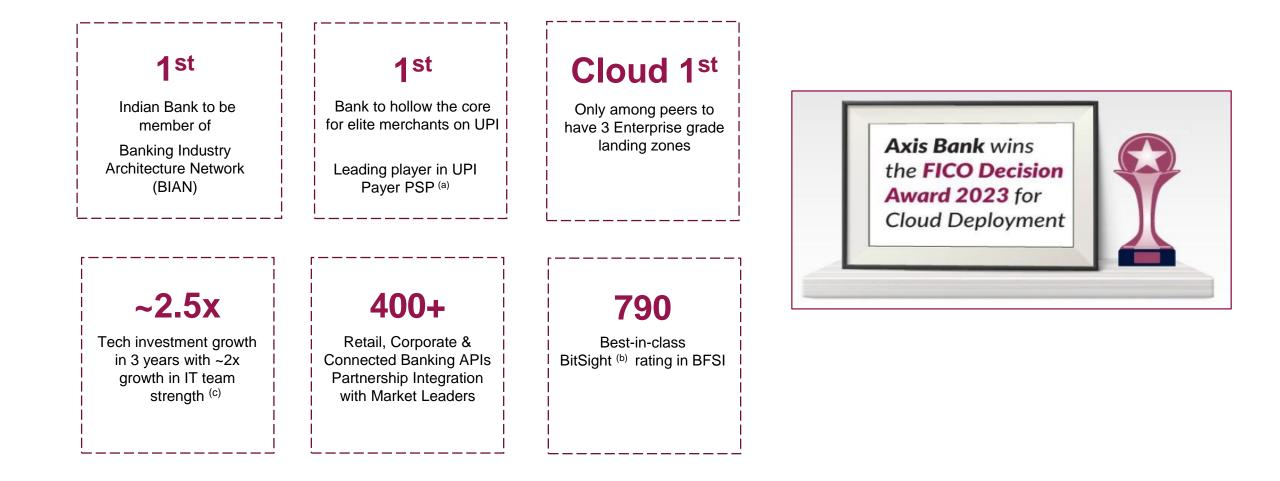
AXIS BANK



All new customer facing applications are cloud native

# A Leadership in technology with several industry firsts...





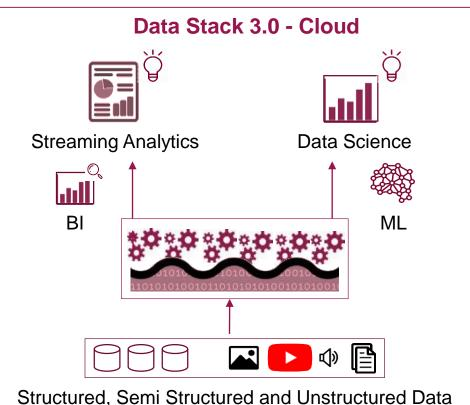
(a) National Payments Corporation of India (b) BitSight Security Ratings as of Sep'2023 – higher the rating, the more effective the company is in implementing good security practices (c) As of Mar'23

Quarterly Results Q2FY24

# A Built best-in-class personalization capability and are leveraging alternate data to scale up our customer centric franchise



Building data stack 3.0 for next level of analytics and have created service data lake for enhanced customer experience



## On the fly elasticity Separation of compute from storage



Personalization – 15k+ nudge variants live to become best customer experience app in the world



**100+ Alternate Data** features powering **50+** distinctive models



Data Stack 3.0 is the modern and scalable architecture that helps deploy 1000+ use cases



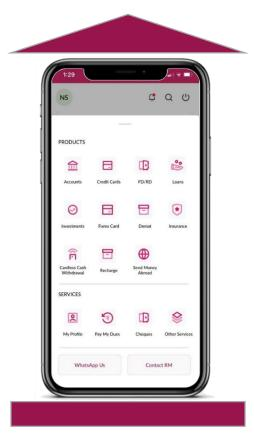
**16%** contribution to TD business via data backed personalization framework



**2x** Fraud prevention in FY24 TD Vs FY22 via robust alerts framework

Distinctive customer experience : World's highest rated Mobile Banking App, doubling up as our largest branch





B



#### Bank on-the-go with Axis Mobile App

#### Hyper personalized | Intuitive | Seamless

Highest rating of **4.8** on Google Play Store with **2.2 mn+ reviews** across 64 global banks, 82 fintechs and 9 neo banks

67% of Branch service request volumes covered

~ **9.2 mn** Non-Axis Bank customers using Axis Mobile & Axis Pay apps as of Sep-23 250+ DIY Services on mobile channel

~₹5.0 tn MB spends in Q2FY24, up 36% YOY ~ 26 mn

Registered customers on Axis Mobile Banking

~ **1.5 bn** MB volumes in Q2FY24, up 50% YOY ~ 13 mn

Monthly active users on Axis Mobile Banking \*

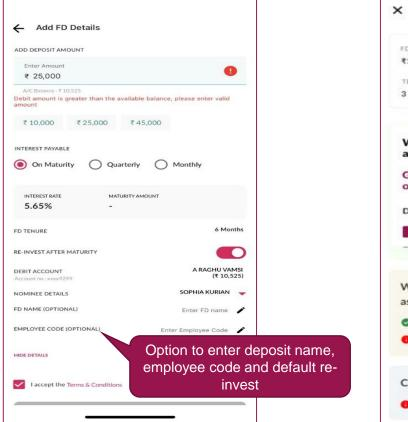
64% MB customers banking only on mobile app

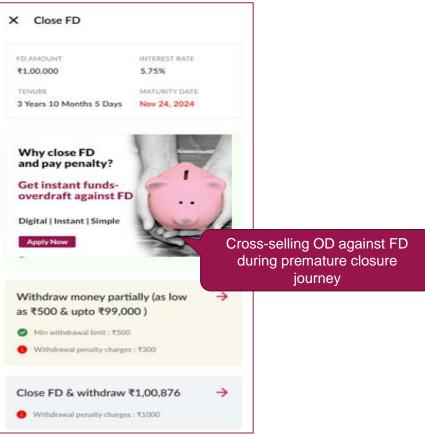
\* Monthly Active Users engaging in financial and non-financial transactions

# **B** Distinctive customer experience: redesigned FD journey



#### Best in class 3 click FD journey





AXIS BANK

# **B** Distinctive customer experience: Hyper personalised nudges



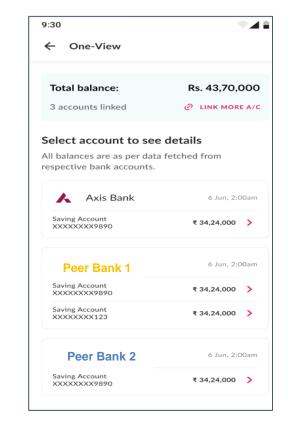
#### **Regulatory and Servicing** Cross sell and upsell **Payment and investment** Your KYC Is Due for Confirmation Falling Short of Funds? Put Your Money to Better Use **(7**) Your Mobile Bill is Due B YY Y P Update your KYC details Apply for instant 24x7 Personal Loans A/c no. xxxxx1234 Airtel Postpaid Avail your pre-qualified offer of INR 10,00,000, Your KYC is not up to date as per our records. Please Your account is credited with a large amount. Invest kahin bhi kabhi bhi. It's digital, instant and simple. Your bill of INR 900 is due on 16 Aug 2021. update at the earliest for uninterrupted service. the money in a FD and get higher interest on your savings. UPDATE NOW APPLY NOW PAY NOW **INVEST NOW** Get Axis Bank Credit Card Pay your Credit Card Bill Order a Cheque Book Get Instant Access to Money ╻╴ Enjoy a host of benefits on your Þ Card Number xxxx-xxxx-1234 You are running out of cheque leaves pre-approved Axis Bank Credit Card Without breaking your FD Order a cheque book now and get it delivered at Your bill of INR 10.000.00 has been generated. Apply 24x7 Overdraft Against Fixed Deposit and Earn attractive rewards while you treat yourself to your doorstep. Pay before 31 Aug 2021 to avoid any charges. keep growing your investment. T&C apply. the next shopping spree. Ignore if already paid or scheduled. **ORDER NOW** PAY NOW APPLY NOW **APPLY NOW** Explore benefits with You have an upcoming SIP $\mathbb{D}$ eDGE REWARDS Is Your Heart Set on a New Car? Increase Your Buying Power Axis Bluechip Fund- Regular Growth Þ Ø Get e-vouchers, products and exclusive deals Don't miss this great 24x7 Car Loans deal With credit limit increase SIP of INR15,000 is scheduled on 16 Aug 2021. Your have 8000 eDGE REWARDS points in your A/c. Avail your offer of INR 8,00,000 and get up to 100% Please maintain sufficient balance in your A/c for You can now increase the limit on your Axis Redeem now to enjoy a range of benefits. on-road funding. the same. Bank Neo Credit Card from INR 2,50,000 to INR 3,50,000. **REDEEM NOW VIEW MORE** APPLY NOW **APPLY NOW Check Your Risk Profile** SIP Is Ending Soon Upgrade Your Credit Card Now Fulfil Your Dream of a New Home Be a smart investor <u>[₹]</u> Axis Bluechip Fund- Regular Growth Your Flipkart Axis Bank Credit Card is Enjoy host of benefits on your offer Assess your risk profile and explore funds suited to eligible for an upgrade Your last SIP of INR 10,000 is on 16 Aug 2021. you. 5 lakh customers have checked their risk profile We are glad to offer you a pre-gualified Home Loan Start a new SIP now and continue to create wealth and have begun their wealth creation journey. Avail now to get exciting deals and offers on your up to INR 40.00.000. upgraded card. **INVEST NOW** INVEST NOW APPLY NOW **UPGRADE NOW**

# We continue to scale up Account Aggregator based use cases



### Recently launched 'One View' on Axis Mobile

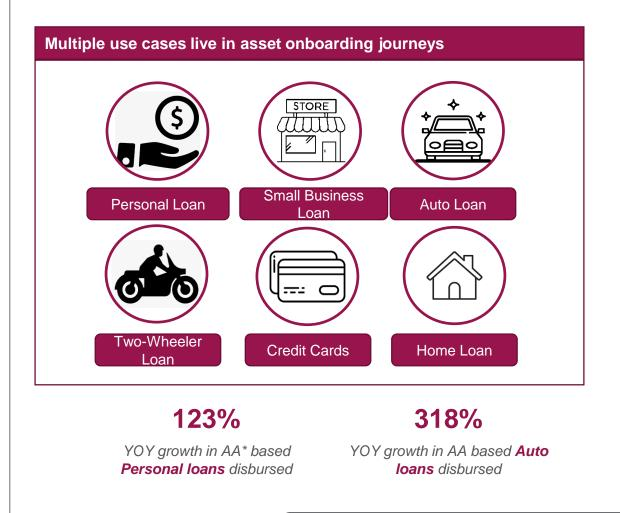




Consolidated balances from different banks
 Track all transactions at one place
 Download and Email statement

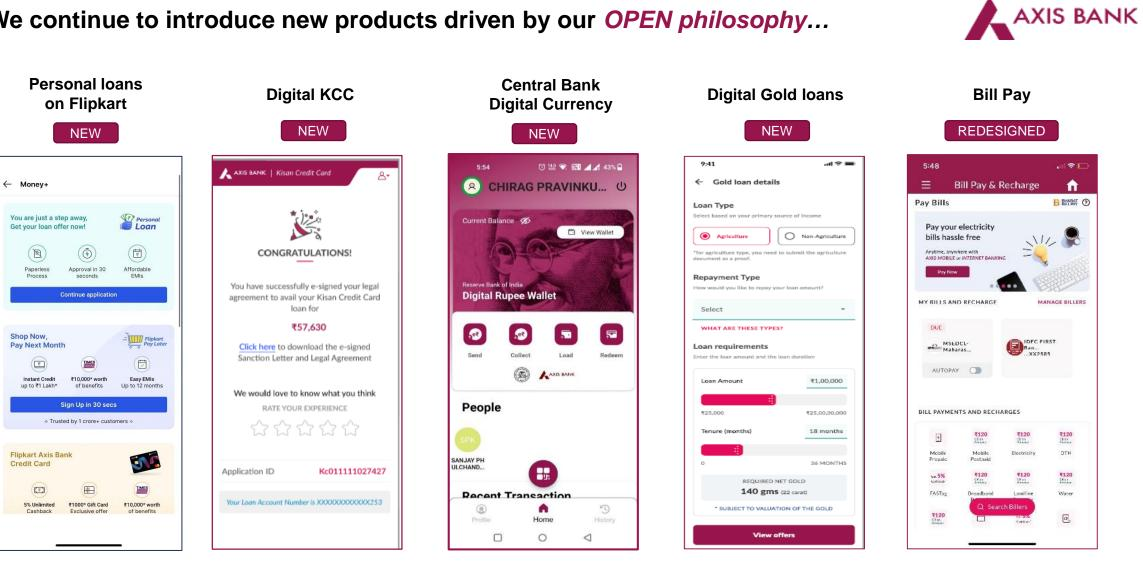
## ~ 0.46 mn +

Registrations in last 5 months since launch



\* Accounts Aggregator

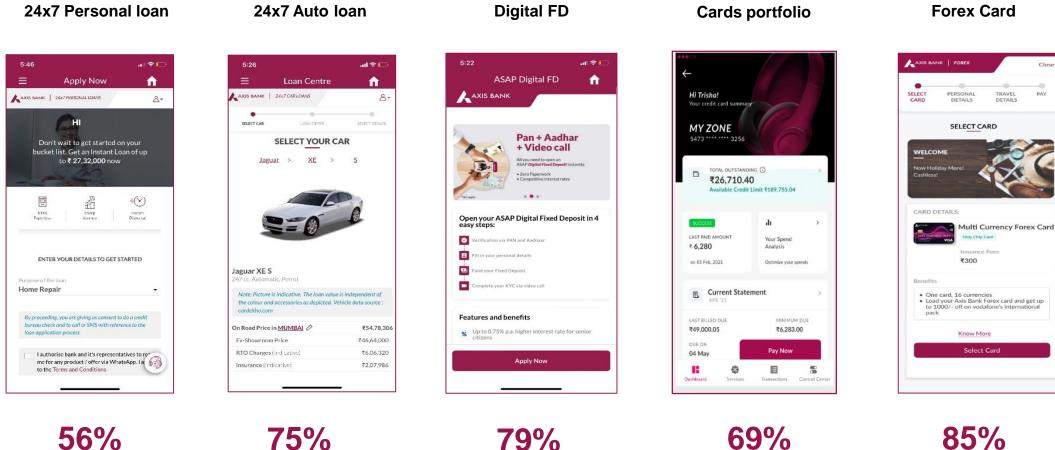
## We continue to introduce new products driven by our **OPEN philosophy...**





# **C** ...while significantly scaling up existing products





Share of PL disbursed digitally\* (end to end) by value YOY increase in Auto loans disbursed digitally\* (by value)

YOY increase in retail individual FDs sourced digitally\* (by value)

Cross sell / Up sell digitally

**85%** Share of Forex Cards issued digitally

## UPI has scaled up tremendously to become a key channel for customer transactions

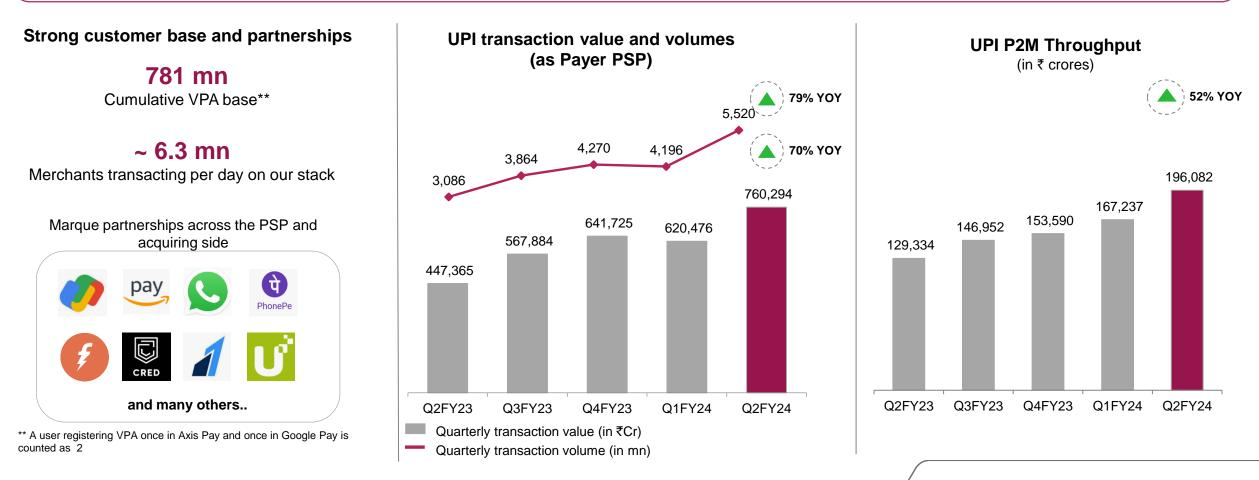


**(** 

We have developed best-in-class UPI stack that enables us to offer cutting edge customized solutions across SDK, Intent, Collect and Pay offerings apart from new use cases like UPI AutoPay

۲

Dedicated IT cloud infrastructure to exclusively handle high volume UPI transactions has resulted in Axis Bank achieving one of the lowest decline rates as a remitter when compared to peer banks



## Partnerships as a channel has significant potential to expand our customer base We have 100+ Partnerships across Platforms and Ecosystems



#### **Product Specific (API banking)**

- Channel to acquire & service customers, complete customer ownership with Bank
- Co- branded products; revenue sharing (Offering FDs, PL and Credit Cards)
- Transaction banking (White-labelled banking)
- Banking as a Service
- · Deep integration with the partner







Financial Highlights

Capital and Liquidity Position

Business Segment Performance

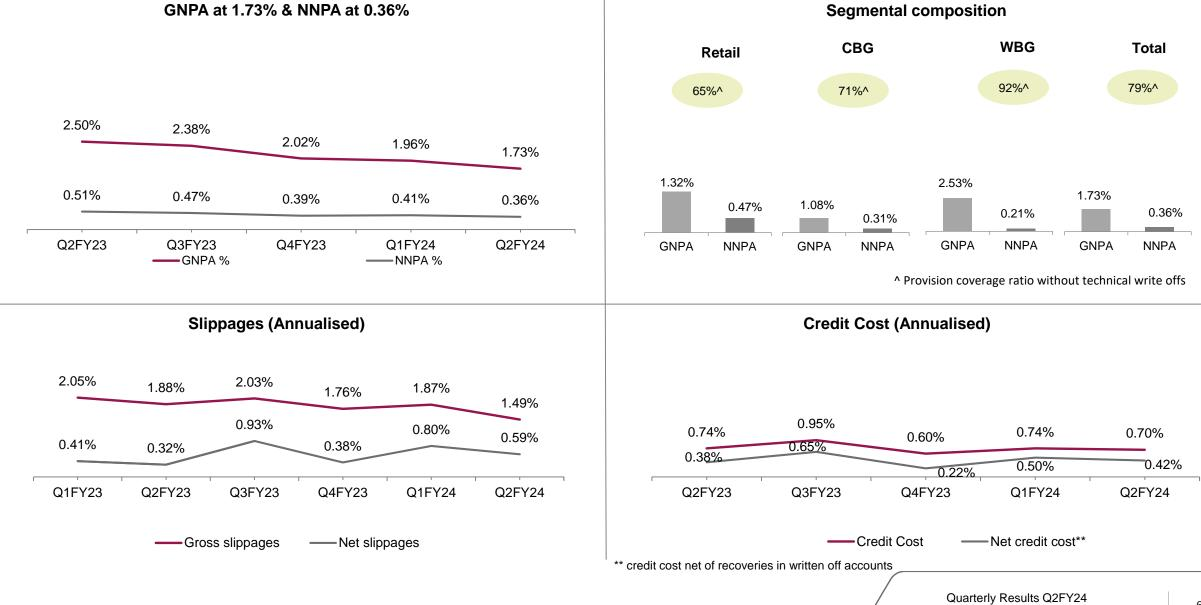
Asset Quality

Sustainability

Subsidiaries' Performance

Other Important Information

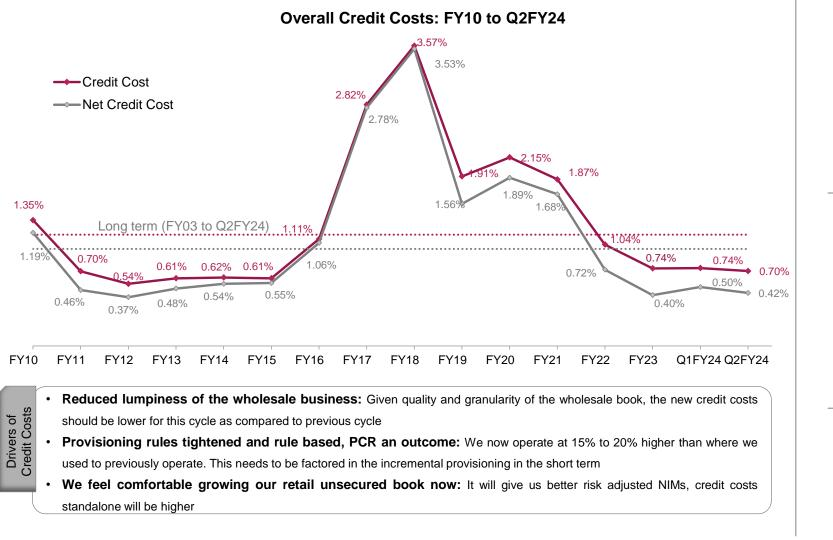
# Stable asset quality visible across all segments

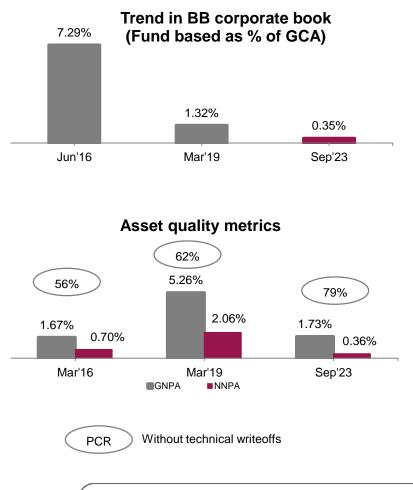


<sup>60</sup> 

## Legacy asset quality issues adequately addressed







Quarterly Results Q2FY24

# **Detailed walk of NPAs over recent quarters**



-						
		Q2FY23	Q3FY23	Q4FY23	Q1FY24	Q2FY24
Gross NPAs - Opening balance	A	21,037	19,894	19,961	18,604	18,158
Gross NPAs acquired from Citi	В	-	-	396	-	-
Fresh slippages	С	3,383	3,807	3,375\$	3,990	3,254
Upgradations & Recoveries	D	2,826	2,088	2,699	2,305	1,985
Write offs	E	1,700	1,652	2,429	2,131	2,671
Gross NPAs - closing balance	F = A+B+C-D-E	19,894	19,961	18,604	18,158	16,757
Provisions incl. interest capitalisation	G	15,898	16,131	15,045	14,455	13,315
Net NPA	H = F-G	3,996	3,830	3,559	3,704	3,441
Provision Coverage Ratio (PCR)		80%	81%	81%	80%	79%
Accumulated Prudential write offs	I	36,865	37,366	38,015	38,332	39,404
PCR (with technical write-off)	(G+I)/(F+I)	93%	93%	94%	93%	94%

#### **Provisions & Contingencies charged to Profit & Loss Account**

	Q2FY23	Q3FY23	Q4FY23	Q1FY24	Q2FY24
Loan Loss Provisions	751	1,341	270	1,146	1,010
Other Provisions	(201)	97	36	(111)	(195)
For Standard assets*	161	106	204	77	111
Others**	(362)	(9)	(168)	(188)	(306)
Total Provisions & Contingencies (other than tax)	550	1,438#	306	1,035	815

\$ includes non-recurring impact of day 1 cross NPA slippages from acquisition of Citi India Consumer Business

\* including provision for unhedged foreign currency exposures

\*\* includes provision for restructuring pool and other non-NPA provisions

# includes ₹340 crs on account of non recurring, one-time / prudent items, representing 24% of provisions for the guarter





Financial Highlights

Capital and Liquidity Position

Business Segment Performance

Asset Quality

Sustainability

Subsidiaries' Performance

Other Important Information

### **Our ESG Progress**



Our Purpose Statement: Banking that leads to a more inclusive and equitable economy, thriving community and a healthier planet



~12,152 tCO<sub>2</sub>e\* GHG emissions avoided annually

~ ₹18,140 Cr Green lending portfolio as of March 2023

7.05 MW In-house solar power capacity



1.3 Mn Households reached under Sustainable Livelihoods

2.2 Mn Women borrowers under **Retail Microfinance** 

25.7% Female representation in workforce

\* Estimated savings from key internal initiatives annually based on Assured data for FY 2023



Among the top 10 Constituents of Nifty100 ESG Sector Leaders Index



constituents of S&P **BSE 100 ESG Index** 



Indian Bank to constitute an ESG Committee of the Board

**69%** Proportion of Independent, Non-Executive directors

15% Proportion of women directors on the Board

MSCI 🌑

Among Top 10

Constituents of MSCI India

ESG Leaders Index



1 st

**Steady Performance on Global ESG Benchmarks** 

Dow Jones Sustainability Indexes

Above 80th percentile among global banks on DJSI in 2022

9th Consecutive year



on FTSE4Good Index in 2023

MSCI ESG RATINGS CCC B BB BBB A AA AAA

MSCI ESG Ratings at A in 2022

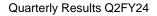




CDP Score at C in 2022



5<sup>th</sup> amongst 601 companies on CRISIL ESG Ratings 2022



### **Committed to Positive Climate Action and Achieving the SDGs**



In September 2021, the Bank announced commitments aimed at supporting India's low-carbon and equitable economic transition towards achieving the SDGs and India's commitments under the Paris Agreement

Our Commitment	Unit	Progress As of March 2022		Progress as of March 2023
Incremental financing of <b>Rs. 30,000 Crores under Wholesale Banking</b> to sectors with positive social and environmental outcomes, <b>by FY 2026</b>	Cumulative Exposure	<b>₹10,414 Cr</b> (from Aug 2021)		~₹20,400 Cr
Making 5% of its retail Two-Wheeler loan portfolio as electric by FY 2024	EV % as share of TW loan portfolio	0.82%		2.52%
Incremental disbursement of <b>Rs. 10,000 crores by FY 2024 under Asha</b> <b>Home Loans</b> for affordable housing; increasing share of women borrowers from 13.9% to 16.9%	<ul> <li>Incremental disbursement</li> <li>Share of women borrowers</li> </ul>	₹3,359 Cr 5.86%	$\rightarrow$	₹6,602 Cr 15.69%
Scaling down exposure to carbon-intensive sectors, including Coal and Thermal Power	Progress on Glide Path	Glide path till 2030 created		Exposure below FY 2023 Target
Reaching 30% female representation in its workforce by FY 2027	Overall diversity	24.6%		25.7%
Planting 2 million trees by FY 2027 across India towards contributing to creating a carbon sink	Saplings planted	Site preparation completed at 5 locations		~0.83 million saplings planted



### **Striving for Operational Excellence**



#### Committed to reducing our operational carbon footprint

The Bank's 3 largest offices, in Mumbai and Bangalore are running on **100%** renewable power

**7.05 MW** functional captive solar power capacity at close to 250 locations\*, helping avoid approximately **3,066 tCO<sub>2</sub>e** annually

Centralized Energy Management System (CEMS) at 600 branches, saving ~3,242 tonnes of CO<sub>2</sub> emissions

On-grid inverter solutions at 200+ rural branches to move away from DG sets

Providing **EV Charging** infrastructure at Head offices in Mumbai and at Noida

~ 12,152 Metric tons of GHG emissions avoided from diverse energy saving initiatives

'Branch of the Future' initiative by Digital Banking helping each branch save estimated
 2 million sheets of paper annually





\* All data for FY 2023

## Sparsh, our Customer Obsession program, is running with focus on impact, sustenance & employee engagement



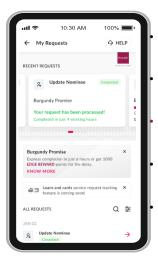
Sparsh now embedded across all customer touchpoints, processes & metrics

1. Getting *more customers as promoters* 

NPS (Net Promotor Score) movement over indexed baseline

	Baseline <sup>1</sup>	Sep '23	Movement
Retail Bank	100	148	+48
Wholesale Bank	100	*133	+33

### 2. Delivering <u>Axis Promise</u> to customers: Industry First "My Request" page LIVE on Mobile App/Net Banking



LIVE: Burgundy customers' 6-hour promise on select requests on MB

LIVE: Status of Retail Liabilities & Credit Card requests for all customers

Commitment on turnaround time & LIVE current status

Omnichannel – Requests raised from any channel in single view

Scenario based personalized messages

#### Building a culture of Customer Obsession: Sparsh Week

A pan-bank event with a series of engaging customer-centric activities to amplify and build on the organizational spirit and promise of Customer Obsession

#### ~20 high decibel events conducted under 3 themes



### Key Highlights

- Staggering 50,000+ employees engaged with over 22 hours of LIVE event content
- MasterClasses by industry experts from Swiggy, MullenLowe, OneCard & more
- Listen & Learn sessions with customers, focused on fraud awareness, were held across branches
- In-branch instant feedback via QR codes went live in all strategic branches
- 3000+ Customer Success Stories captured during the Sparsh Week



### **Executive Summary**

### Financial Highlights

Capital and Liquidity Position

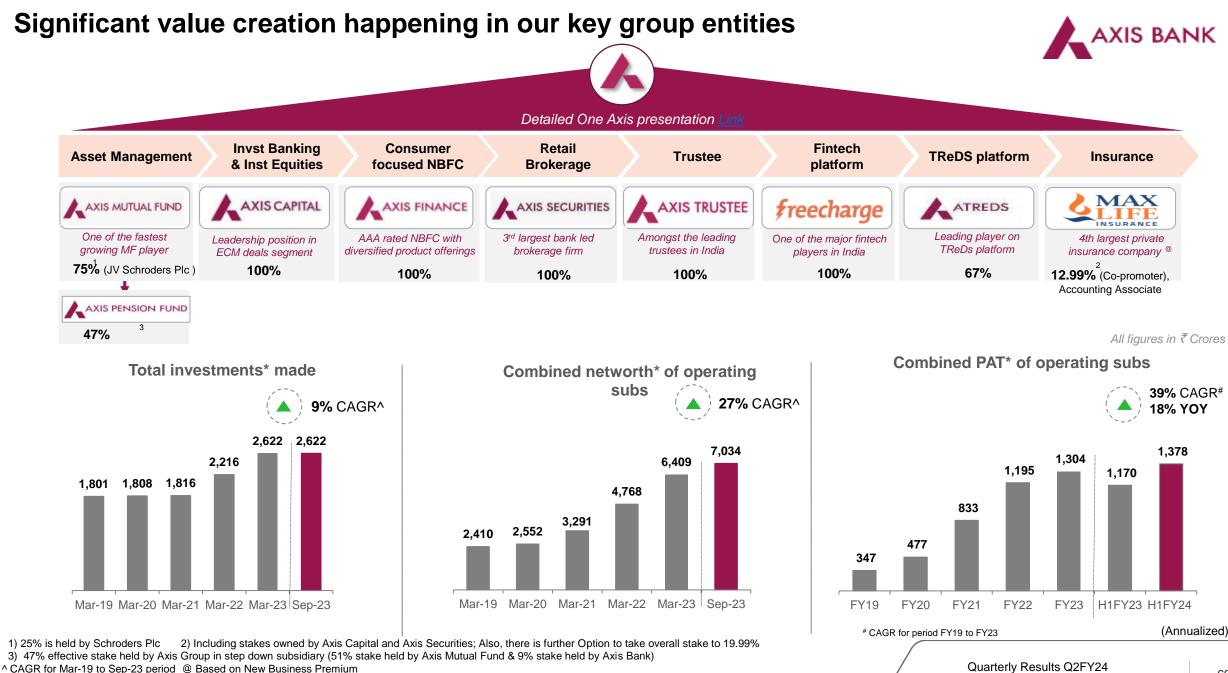
Business Segment Performance

Asset Quality

Sustainability

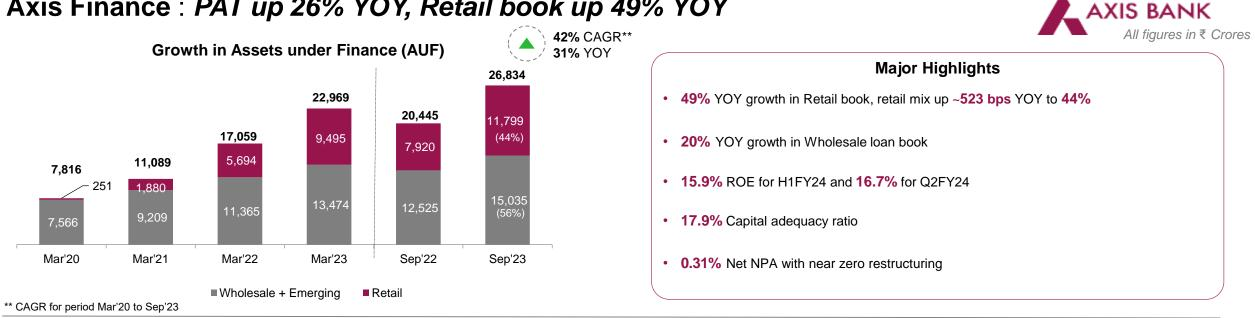
Subsidiaries' Performance

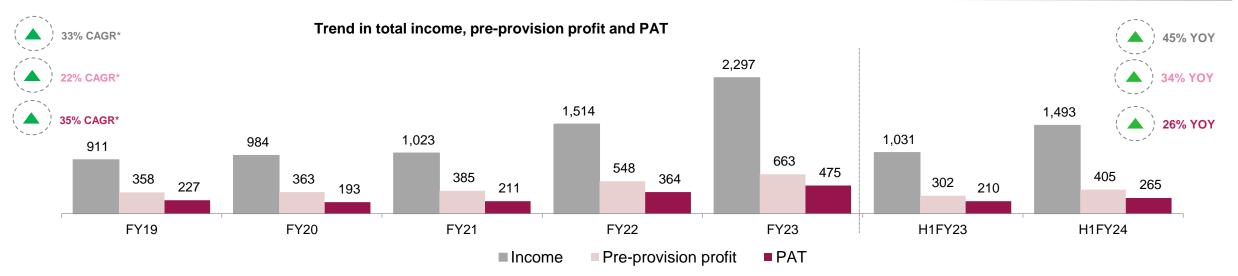
Other Important Information



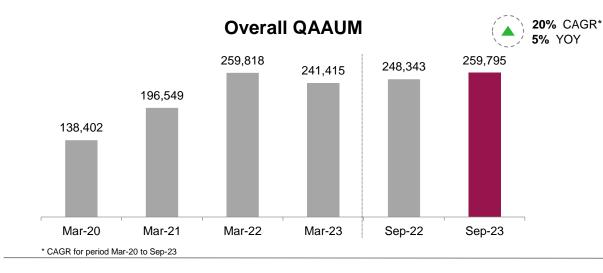
\* The figures represented above are for the Bank's domestic group entities as per Indian GAAP, as used for consolidated financial statements of the Group

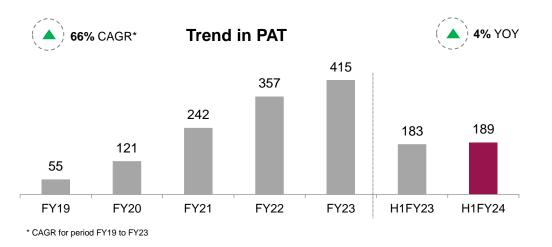
### Axis Finance : PAT up 26% YOY, Retail book up 49% YOY



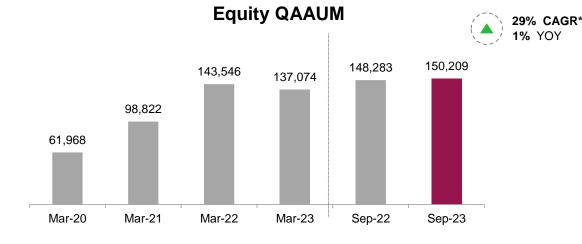








Scheme AUM/AAUM (Amt in cr) Rs.247787.92 / Rs.259794.59 Asset Classwise AUM / AAUM: Liquid/Money Market: 29721.77/35735.94, Gilt: 212.74/214.95, Income/Debt: 49280.54/53835.11 Equity including ELSS: 148375.83/149547.35, Hybrid: 8792.24/9173.11, Solution: 1833.24/1832.71, Index: 2601.92/2251.71, ETF: 5059.64/5102.71, FOF: 1910.00/2101.01. AUM by geography (%) [Cities]: Top 5: 54.48% Next 10: 14.60% Next 20: 6.21% Next 75: 7.55% Others: 17.16%



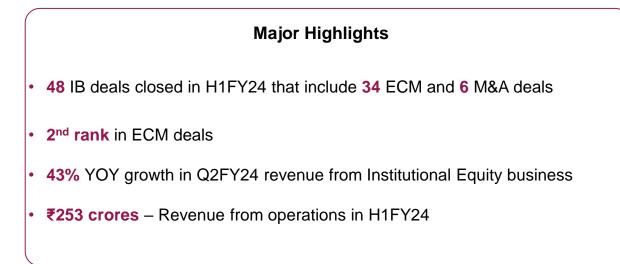
	Major Highlights
•	6% AUM market share as of Sep'23
•	H1FY24 revenue stood at <b>514 crores</b> up by <b>8%</b>
•	63% of overall AUM consists of Equity & Hybrid funds
•	Highest rated customer app (AppStore 4.6 & PlayStore 4.5) in AMCs
•	12.5 mn client folios as at of Sep'23

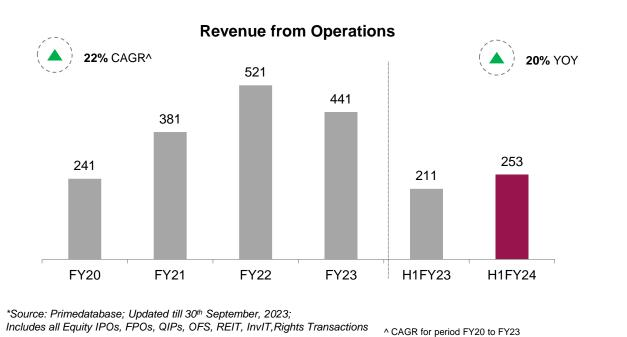
### **Axis Capital** : Strong positioning in Equity Capital Markets

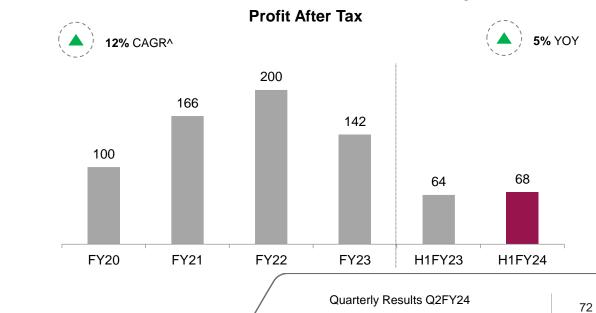


Rank	Banker	No of Deals*
1	Peer 1	19
2	Axis Capital	17
3	Peer 2	17
3	Peer 3	14
3	Peer 4	12

#### H1FY24 Ranking\* (includes IPO, FPO, QIP, REIT, OFS & Rights)



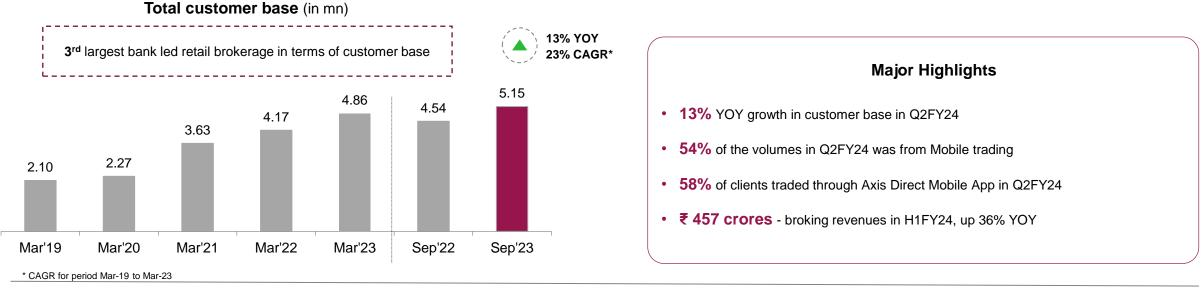




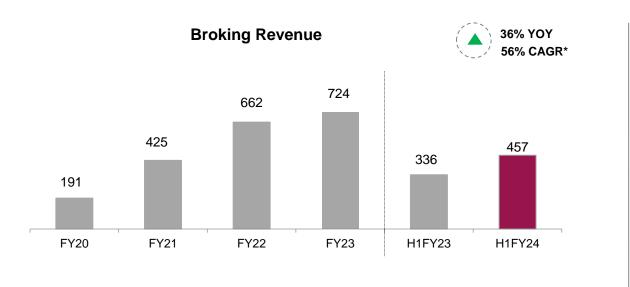
All figures in ₹ Crores

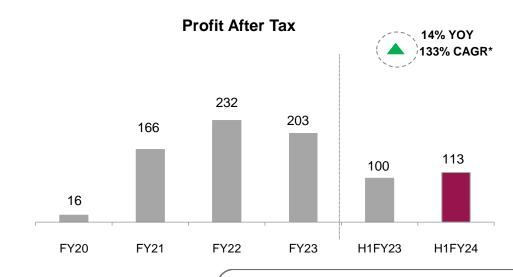
### Axis Securities : PAT up 14% YOY





All figures in ₹ Crores





\* CAGR for period FY20 to FY23

### A.TREDS: Invoicemart setting a new benchmark in TReDS





- A.TREDS is the largest TReDS entity which operates on a perpetual license, allowed by RBI to set up the Trade Receivables Discounting System (TReDS), an electronic platform for facilitating cash flows for MSMEs
- >> The TReDS platform connects MSME sellers and their corporate buyers to multiple financiers. It enables discounting of invoices of the MSME sellers raised on large buyers, through a transparent bidding mechanism that ensures financing of receivables at competitive market rates.
- >>> Our digital invoice discounting platform 'Invoicemart' has set a new benchmark by facilitating financing of MSME invoices of more than ₹ 75,600 crs+. Crossed a monthly figure of ₹ 4,000+ crs in September 2023.
- Invoicemart has helped in price discovery for MSMEs across 870+ locations in India who are now able to get their bills discounted from 60 financiers (banks, NBFC factors and NBFCs)





**Freecharge: Building capabilities in four key areas –** Consumer Lending, Merchant Business, Payments for Lending, and Payment Aggregation



#### **Merchant Business**

- 20% growth in number of merchant acquisitions in Q2 FY24 from Q1 FY24
- **10%** growth in merchant GMV from Q1 FY24 to Q2 FY24 and **crossed 1 lac MAU** on Merchant app in Q2 FY24
- Dynamic QR launched on merchant app, allows merchant to set order value on each QR & always receive the exact order amount, without any customer intervention. No device investment needed as feature available on merchant's phone
- Gold Loans pilot launched in select cities, to be scaled up in Q3
- Revamped merchant onboarding journey launched via Mitra app (fleet management app) with multiproduct capabilities



#### **Payment Aggregation**

- GMV & performance maintained despite PA embargo from February 2023 on new merchant onboarding. Scale up planned post RBI approval.
- New features rolled out
  - 3DS 2.0: Upgraded to latest version of 3DS for further security enhancement on card transactions.
  - New website launched, showcasing Payment Gateway capabilities
  - Superior offering for Financial services merchant integration with Third Party verification services to allow payments from verified accounts and initiate instant refunds
  - EMI on credit card



#### **Consumer Payments & Lending**

- Average order value per user increased by ~9% in Q2 FY24 vs Q1 FY24
- Axis Rupay Credit Cards launched on Freecharge app. Customers can now apply for Rupay credit cards and link to UPI for seamless transaction experience. Currently live for existing Axis Bank customers, to be rolled out for New to Axis Bank customers in next phase
- Rolled out Rupay credit card linking to Freecharge UPI, allowing users to transact seamlessly on Freecharge UPI via Rupay credit cards
- UPI central mapper launched allows users to pay anyone with just the mobile number without requiring their VPA
- Bill box feature launched allows customers to manage all bills payments from single window





### **Executive Summary**

### Financial Highlights

Capital and Liquidity Position

Business Segment Performance

Asset Quality

Sustainability

Subsidiaries' Performance

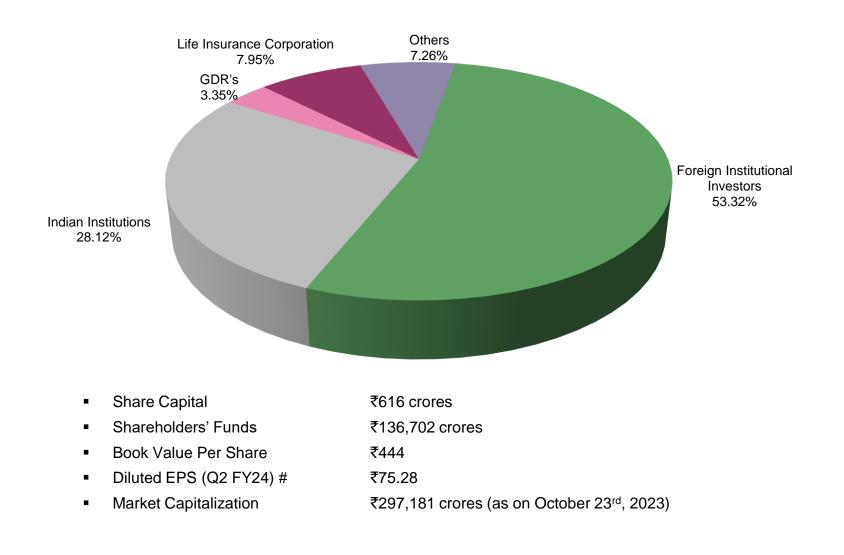
Other Important Information

### Our winning mindset is reflected in multiple awards and recognitions...



### Shareholding Pattern (as on September 30, 2023)





# annualized

### **Financial Performance**



Financial Performance (₹ crores)		Q2FY24	Q2FY23	% Growth	H1FY24	H1FY23	% Growth
Interest Income	А	26,626	20,239	32%	52,183	38,968	34%
Other Income	B = C+D+E	5,034	3,855	31%	10,121	6,784	49%
- Fee Income	С	4,963	3,776	31%	9,451	7,282	30%
- Trading Income	D	(101)	(86)	-	418	(753)	-
- Miscellaneous Income	E	173	165	5%	252	255	(1%)
Total Income	F = A+B	31,660	24,094	31%	62,304	45,751	36%
Interest Expended	G	14,312	9,879	45%	27,910	19,223	45%
Net Interest Income	H = A-G	12,315	10,360	19%	24,273	19,744	23%
Operating Revenue	I = B+H	17,349	14,216	22%	34,395	26,528	30%
Core Operating Revenue*	J	17,450	14,302	22%	33,976	27,282	25%
Operating Expenses	K	8,717	6,499	34%	16,948	12,925	31%
-Staff Expense	L	2,610	2,167	20%	5,298	4,353	22%
-Non Staff Expense	М	6,107	4,332	41%	11,650	8,572	36%
Operating Profit	N = I-K	8,632	7,716	12%	17,446	13,603	28%
Core Operating Profit*	0	8,733	7,802	12%	17,028	14,357	19%
Provisions other than taxes	Р	815	550	48%	1,849	909	103%
Profit Before Tax	Q = N-P	7,817	7,166	9%	15,597	12,694	23%
Tax Expenses	R	1,954	1,837	6%	3,936	3,239	22%
Net Profit	S = Q-R	5,864	5,330	10%	11,661	9,455	23%
EPS Diluted (in `) (annualized)		75.28	68.36		75.28	61.27	
Return on Average Assets (annualized)		1.76%	1.80%		1.78%	1.62%	
Return on Equity (annualized)		18.30%	18.49%		18.72%	16.80%	
Capital Adequacy Ratio (Basel III) (incl. profit)		17.84%	17.72%		17.84%	17.72%	

\* excluding trading profit

### **Financial Performance**



Financial Performance (\$ mn)		Q2FY24	Q2FY23	% Growth	H1FY24	H1FY23	% Growth
Interest Income	А	3,206	2,437	32%	6,284	4,692	34%
Other Income	B = C+D+E	606	464	31%	1,219	817	49%
- Fee Income	С	598	455	31%	1,138	877	30%
- Trading Income	D	(12)	(10)	-	50	(91)	-
- Miscellaneous Income	E	21	20	5%	30	31	(1%)
Total Income	F = A+B	3,812	2,901	31%	7,502	5,509	36%
Interest Expended	G	1,723	1,190	45%	3,361	2,315	45%
Net Interest Income	H = A-G	1,483	1,248	19%	2,923	2,378	23%
Operating Revenue	I = B+H	2,089	1,712	22%	4,142	3,194	30%
Core Operating Revenue*	J	2,101	1,722	22%	4,091	3,285	25%
Operating Expenses	К	1,050	783	34%	2,041	1,556	31%
-Staff Expense	L	314	261	20%	638	524	22%
-Non Staff Expense	М	735	522	41%	1,403	1,032	36%
Operating Profit	N = I-K	1,039	929	12%	2,101	1,638	28%
Core Operating Profit*	0	1,052	940	12%	2,050	1,729	19%
Provisions other than taxes	Р	98	66	48%	223	109	103%
Profit Before Tax	Q = N-P	941	863	9%	1,878	1,529	23%
Tax Expenses	R	235	221	6%	474	390	22%
Net Profit	S = Q-R	706	642	10%	1,404	1,139	23%
EPS Diluted (in `) (annualized)		75.28	68.36		75.28	61.27	
Return on Average Assets (annualized)		1.76%	1.80%		1.78%	1.62%	
Return on Equity (annualized)		18.30%	18.49%		18.72%	16.80%	
Capital Adequacy Ratio (Basel III) (incl. profit)		17.84%	17.72%		17.84%	17.72%	

\$ figures converted using exchange rate of 1\$ = ₹83.045

\* excluding trading profit

### **Balance Sheet**



Balance Sheet	As on 30 <sup>th</sup> Sep'23	As on 30 <sup>th</sup> Sep'22	As on 30 <sup>th</sup> Sep'23	As on 30 <sup>th</sup> Sep'22	% Growth
CAPITAL AND LIABILITIES	In `Crores	In `Crores	in \$ Mn	in \$ Mn	
Capital	616	614	74	74	0.3%
Reserves & Surplus	1,36,086	1,23,950	16,387	14,926	10%
ESOP Outstanding	648	298	78	36	117%
Deposits	9,55,556	8,11,015	1,15,065	97,660	18%
Borrowings	1,85,243	1,81,400	22,306	21,843	2%
Other Liabilities and Provisions	60,765	68,204	7,317	8,213	(11%)
Total	13,38,914	11,85,481	1,61,227	1,42,752	13%
ASSETS					
Cash and Balances with RBI / Banks and Call money	68,592	71,209	8,259	8,575	(4%)
Investments	2,95,691	2,87,621	35,606	34,634	3%
Advances	8,97,347	7,31,083	1,08,056	88,035	23%
Fixed Assets	5,238	4,731	631	570	11%
Other Assets	72,046	90,837	8,675	10,938	(21%)
Total	13,38,914	11,85,481	1,61,227	1,42,752	13%

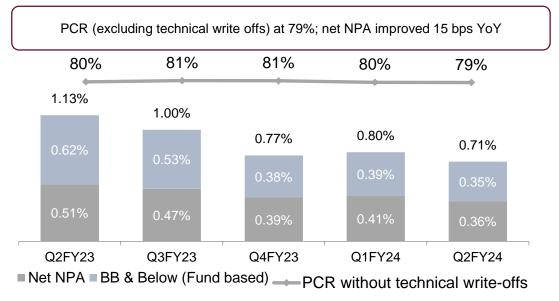
\$ figures converted using exchange rate of 1\$ = ₹83.045

Quarterly Results Q2FY24

# Limited restructuring, largely secured and well provided; Declining BB & Below Book



#### Bank's Net NPA\* and Fund based BB and Below\* portfolio



#### BB & below book

BB & Below Outstanding	Q1 FY24	Q2 FY24
Fund based (FB)	3,645	3,434
Non fund based	1,385	1,326
Investments	787	656

The outstanding amount in 'BB and Below' portfolio incorporates cumulative impact of rating Upgrades / Downgrades and Slippages from the pool

Update on restructured book

Outstanding Covid (1+2) restructuring as on 30.09.2023	Implemented		
Bank	1,756		
Retail	1,536		
Wholesale	219		
CBG	-		
Bank as a % of GCA	0.19%		
Retail as a % of segment GCA	0.29%		
Wholesale as a % of segment GCA	0.08%		
CBG as a % of segment GCA	-		

- Provision on restructured book Rs. 510 crs, coverage ~ 21%
- ~97% of Retail Covid (1+2) is secured, unsecured 100% provided
- Linked but not restructured NFB Rs.895 crores
- MSME (1+2) restructured book Rs. 336 crs, 0.04% of GCA, provision held Rs. 98 crs
- Linked non-restructured book Rs. 117 crores, provision held Rs. 40 crs

#### Key comments on BB and Below book

- Rs. 130 crs downgraded to BB & below during the quarter, down 42% YOY
- Rs. 96 crs slippages (FB + Investments) to NPA
- Average ticket size ~ Rs. 35 crs
- ~ 17% of BB & Below book rated better by at least one rating agency
- Top 4 sectors comprising Power Generation & Distribution, Infra Construction. Hotels, and Real Estate account for 66% of FB book

\*As % of customer assets, as applicable

### Safe Harbor



Except for the historical information contained herein, statements in this release which contain words or phrases such as "will", "aim", "will likely result", "would", "believe", "may", "expect", "will continue", "anticipate", "estimate", "intend", "plan", "contemplate", "seek to", "future", "objective", "goal", "strategy", "philosophy", "project", "should", "will pursue" and similar expressions or variations of such expressions may constitute "forward-looking statements". These forward-looking statements involve a number of risks, uncertainties and other factors that could cause actual results to differ materially from those suggested by the forward-looking statements. These risks and uncertainties include, but are not limited to our ability to successfully implement our strategy, future levels of non-performing loans, our growth and expansion, the adequacy of our allowance for credit losses, our provisioning policies, technological changes, investment income, cash flow projections, our exposure to market risks as well as other risks. Axis Bank Limited undertakes no obligation to update forward-looking statements to reflect events or circumstances after the date thereof.



## **Thank You**

Quarterly Results Q2FY24