

Dated: July 31, 2023

Manager

Listing Department

BSE Limited

Phiroze Jeejeebhoy Towers, Dalal Street,

Mumbai- 400001

Scrip Code: 533344

Manager

Listing Department

National Stock Exchange of India Limited

Exchange Plaza, C-1, Block G,

Bandra- Kurla Complex, Bandra (East),

Mumbai- 400051

Scrip Symbol : PFS

Sir/ Madam,

Sub: Investor Presentation for Q1FY24, pursuant to Regulation 30 of SEBI (LODR) Regulations, 2015

With reference to our letter dated July 25, 2023 regarding conference call scheduled on Tuesday, August 01, 2023 at 4:00 PM (IST), please find enclosed the Investor Presentation for PTC India Financial Services Limited in that regard.

This is also being uploaded on the website of the Company at www.ptcfinancial.com.

This is for your information and records.

Yours faithfully,

For PTC India Financial Services Limited

Shweta Agrawal Company Secretary

Enclosed: as above





We Bring Lifeline To

Clean, Sustainable Infrastructure

Q1FY24 INVESTOR PRESENTATION



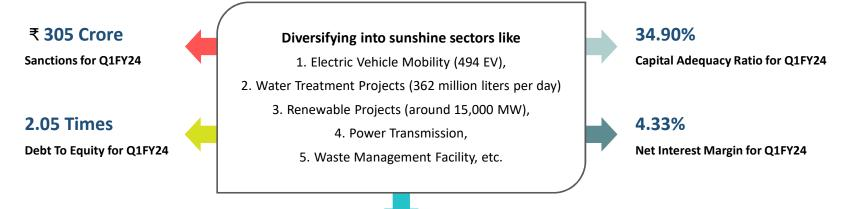


TABLE OF CONTENT

*	PFS at a Glance	3
*	Our Purpose	7
*	Products and Services	. 8
*	Business Model	10
*	Navigating the Next Strategy	11
*	Risk Management System	12
*	Our Clientele	15
*	Financials	16
*	Operational Performance	21
*	Corporate Social Responsibility	28
*	Shareholder Information	30

PFS at a glance





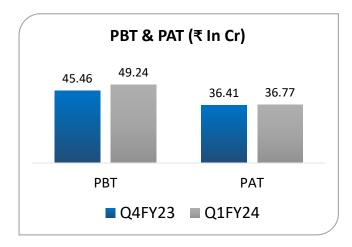
Facilities	CRISIL	ICRA
NCD / Bonds	CRISIL A+ / Negative	ICRA A+ /Negative
Long Term Loan	CRISIL A+ / Negative	ICRA A+ /Negative
Short Term Loan	CRISIL A1	ICRA A1
Commercial Paper	CRISIL A1	ICRA A1

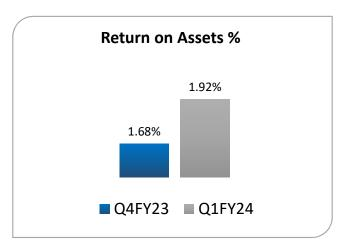
₹ 332 Crore

Disbursements for Q1FY24

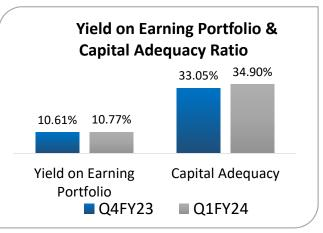
Quarterly Snapshot

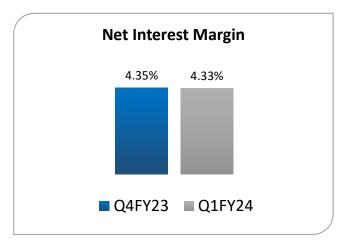






for renewable projects of around 14,858 MW with carbon abatement of 25 million tons per annum - a total of 375 million tons of CO2 considering average project life of 15 years and further in 362 million liter water preservation per day.. We envisage yourself as major contributor to protect and preserve our environment with pollution reduction.





About PFS



PTC India Financial Services Limited (PFS) is an infrastructure finance company which provides a vast array of services to the entities in energy value chain. The Company invests in equity and/or extending debt to power projects in generation, transmission, distribution, and fuel sources, fuel related infrastructure, equipment manufacturers and engineering, procurement and construction (EPC) contractors, renewables, transmission, road HAM, annuity projects, emobility projects, other sustainable infrastructure projects and other economic strategy sectors.

PFS also offers long-term and short-term loans, in addition to providing both fund and non-fund-based financial assistance as debt or structured debts. The Company believes in building a sustainable future and provides fund based/non-fund based financial services to green and brown field projects to help them grow and gain foothold in the industry.



"To be the most preferred financial partner in sustainable infrastructure value chain."



MISSION

"To partner and forge strong relationships with credible stakeholders to provide complete financial solutions-equity, debt and other financial services for all links in sustainable infrastructure value chain and other related infrastructure sectors."



Incorporated in 2006



Listed on BSE & NSE



Professionals ~45

(Backed by team of advisors / consultants having rich industry experience)



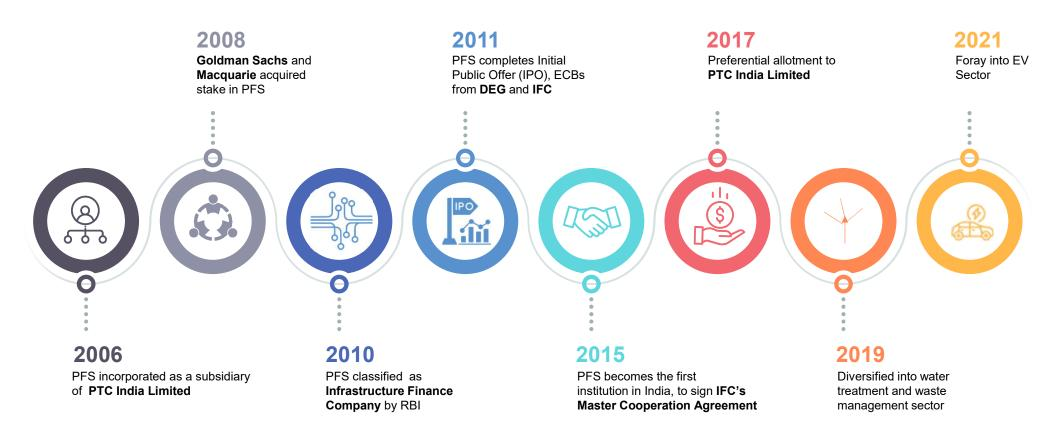
PAT (As of Q1FY24) ₹ 36.77 Crore



Market Cap ₹ 1390 Crore


Milestones Over The Years





Our Purpose





We extend our support to

FINANCE ENVIRONMENT-FRIENDLY PROJECTS

which contribute towards







Products & Services



PFS offers various investment and financing products/solutions to infrastructure and power projects, the details are illustrated in the graphic below:



PFS provides debt finance in the form of Long Term Loan, Short Term Loan as well as Bridge Financing to the projects in the entire energy value chain i.e. from power generation projects to transmission and distribution projects, fuel sources and to the related infrastructure. In addition, it also provides **mezzanine finance**, **last mile finance**, **equity financing**, **structured loans**, **gap financing etc**. There are various factors considered for the debt assistance to any particular project/ borrowing company viz. market conditions, regulatory requirements, risk and reward from the projects etc.

PFS team assists companies in structuring and raising debt and mezzanine capital tailored to their needs. Leveraging on its long term relationships with Banks and Financial Institutions and its experience in executing structured and vanilla debt transactions, PFS handholds companies in structuring and raising capital, which is optimal in terms of cost and structure. With an in-house core team of professionals with sectoral as well cross-functional knowledge, PFS helps its clients to become competitive, effective and successful.

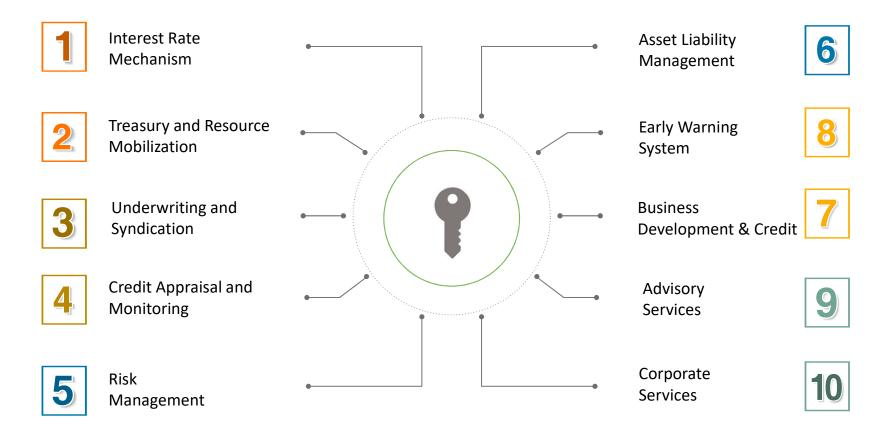




PFS provides advisory services to the various infrastructure, renewable energy, energy efficiency projects and other projects for helping in efficient installation of these projects. The advisory services are focused in the areas of finance and in the areas which lie at the intersection of finance and the energy sector.

Key Functions of the Company

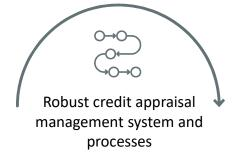




Senior Management Team is being strengthened. Company appointed Director (Finance), ED (Credit), Head Internal Audit and Head Human Resource and in process of appointing / joining of MD & CEO, Director (Operation), ED (Monitoring), Chief Compliance Officer, VP (Legal) and other Senior Management

Business Model











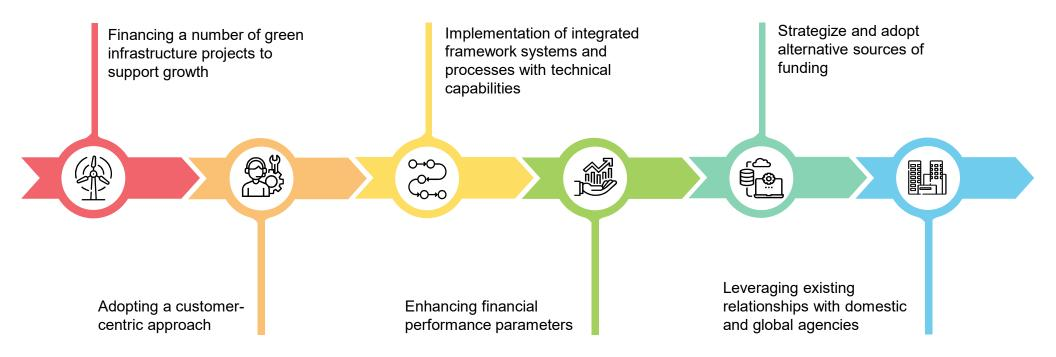
System for effective monitoring of compliance of loan conditions



Enhanced focus on Early
Warning Signal and
Stress Resolution

Navigating the next strategy





Risk Management System





Credit Risk Management

Implementation of Internal Credit Grading mechanism which captures sector specific risk related parameters during the entire loan-life cycle (i.e. pre-construction and post construction).

Implementation of Early Warning System which has been integrated with internal credit grading mechanism to identify and closely monitor early warning signals to prevent slippages of performing loan accounts into NPA.

Formulation of Corrective Action Plan for Loan accounts identified under EWS framework, and subsequently reviewing/ monitoring on quarterly basis.

Annual review of the entire portfolio through internal credit grading mechanism, wherein review of the security package, compliance of financial covenants is ascertained and assessed.

Market Risk Management

Implemented the mechanism of Risk Based Pricing which has been integrated with internal credit grading mechanism.

Management Outlook



PFS is focused on its stance of progressive growth and stability through the enhancement of its products and quality of the portfolio.

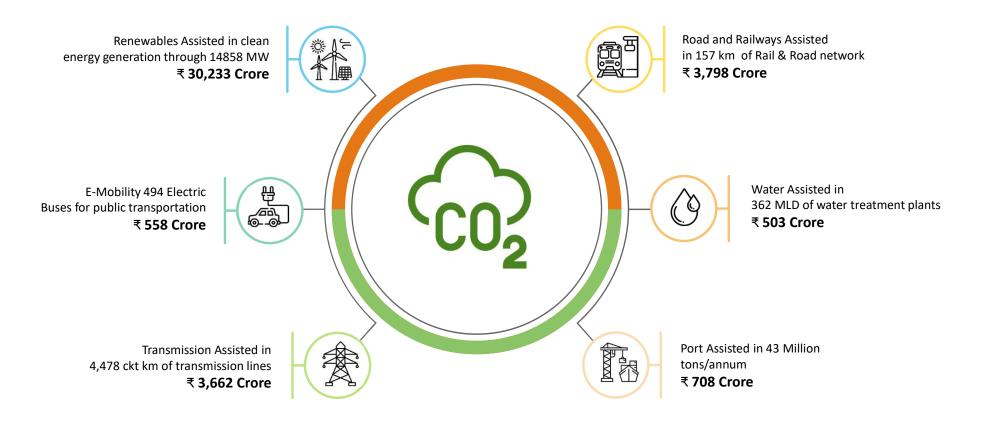


We are focused to sustainable green infrastructure finance, sunshine sectors and retail green financing. This reiterates our resolve of achieving sustainable growth and contribute towards a better environment. The Company has rendered financial assistance to renewable projects of around 15,000 MW with carbon abatement of 25 million tones per annum.

Our operational performance have improved significantly as we are in a very comfortable position to gear up our growth and expansion plans.

Carbon Neutral; Marching Towards Sustainability





CARBON abatement of over 25 million tons of CO₂ per annum

Our Marquee Clients

PC India fred trade of fred trade of tr

Partnering with leading players in green infrastructure development



























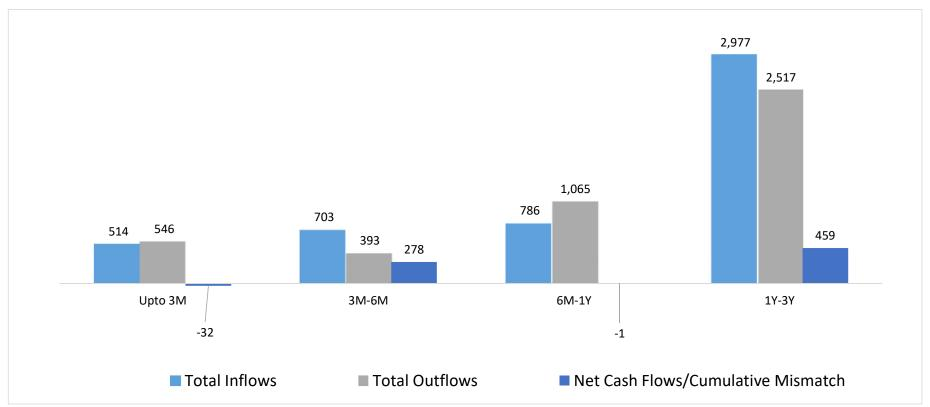


Comfortable Cash Flows



As on 1st July 2023 Company is having liquid funds of ₹ 453 crore including HQLA amount





Key Balance Sheet Indicators



Quarter ended 30th June, 2023	Quarter ended 31st March, 2023	Quarter ended 30th June, 2022	Particulars	FY 23	FY 22
305	1,563	-	Loan Sanctioned (₹ Crs)	3,854	4,150
332	583	20	Loan Disbursed (₹ Crs)	2,253	3,888
7,453	7,339	7,165	Outstanding Credit (₹ Crs)	7,339	8,686
=	-	-	Non fund based (₹ Crs)	-	36
34.90	33.05	32.32	Capital Adequacy Ratio (%)	33.05	26.71

Key Operational Indicators

	١I	
Ι.	JΤ	
$\boldsymbol{\vdash}$	1	
٠.		- 7
Enverie	C India	Limited

Quarter ended 30th June, 2023	Quarter ended 31st March, 2023	Quarter ended 30th June, 2022	Particulars	FY 23	FY 22
80.04	81.59	86.02	Net Interest Income (₹ Crs)	334.66	344.92
10.77	10.61	10.50	Yield on Earning Loan (%)	10.51	10.60
8.35	8.11	7.52	Cost of borrowed funds (%)	7.68	7.60
2.42	2.50	2.98	Interest Spread (%)	2.83	3.00
4.33	4.35	4.23	Net Interest Margin (%)	4.23	4.19
0.57	0.57	0.79	Earnings Per Share (₹)	2.74	2.02
12.76	11.50	14.00	Cost to Income Ratio (%)	13.62	12.00
2.05	2.09	2.49	Debt Equity Ratio (Times)	2.09	3.14
5.98	6.19	8.83	Return on Net worth (%)	7.47	5.93
1.92	1.68	2.29	Return on Assets (%)	2.05	1.24

Results Overview

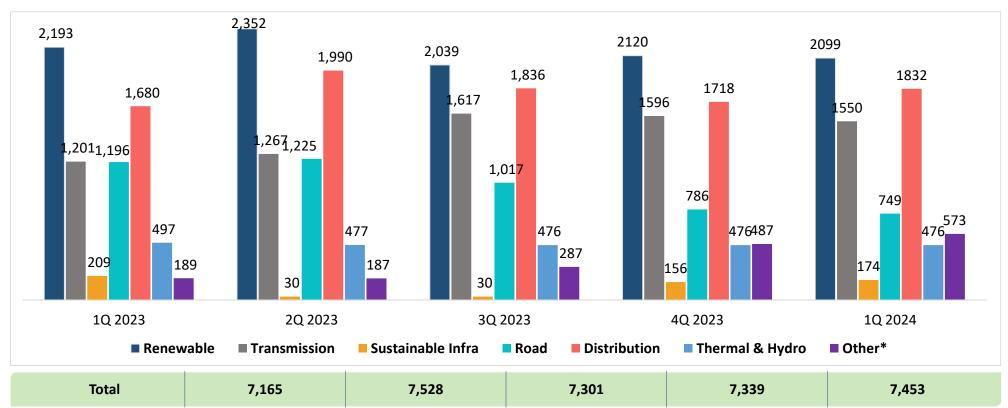
Quarter ended 30th June, 2023	Quarter ended 31st March, 2023	Quarter ended 30th June, 2022	Particulars	FY 23	FY 22
188.51	186.27	198.75	Interest Income (₹ Crs)	766.57	924.69
193.23	199.70	207.20	Total Income (₹ Crs)	797.08	968.74
108.61	105.14	112.74	Interest and financial charges (₹ Crs)	432.83	581.47
23.78	38.48	12.19	Provision and contingencies (₹ Crs)	80.69	167.86
11.87	10.63	9.87	Other operating expenses (₹ Crs)	51.19	45.50
143.99	154.25	139.53	Total expenses (₹ Crs)	564.71	794.84
49.24	45.45	67.67	Profit before tax (₹ Crs)	232.37	173.91
12.47	9.04	17.11	Tax expense (₹ Crs) (including deferred tax)	56.56	43.93
36.77	36.41	50.56	Profit after tax (₹ Crs)	175.81	129.98



Operational Performance – Sector Wise Outstanding



₹ in Crore

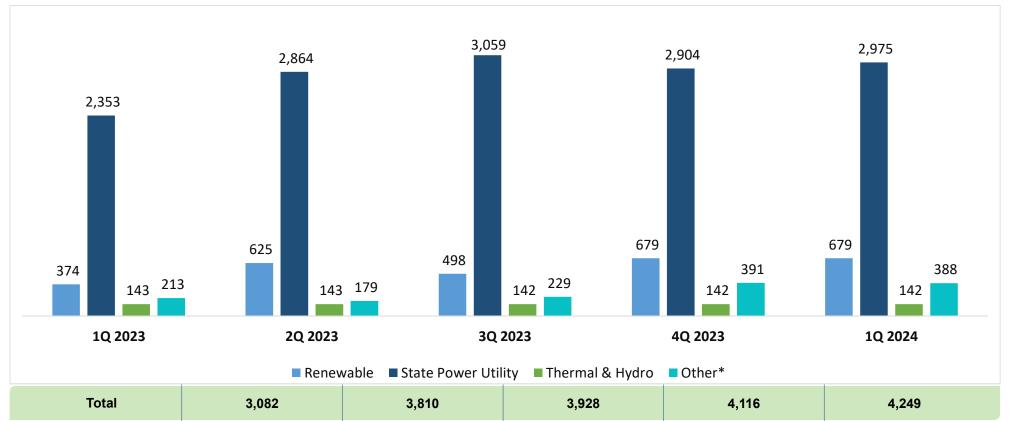


^{*} Other Sector - port, manufacturing, mining, sustainable infra include - Water treatment, E- Mobility

Operational Performance – Corporate Loan under respective sector



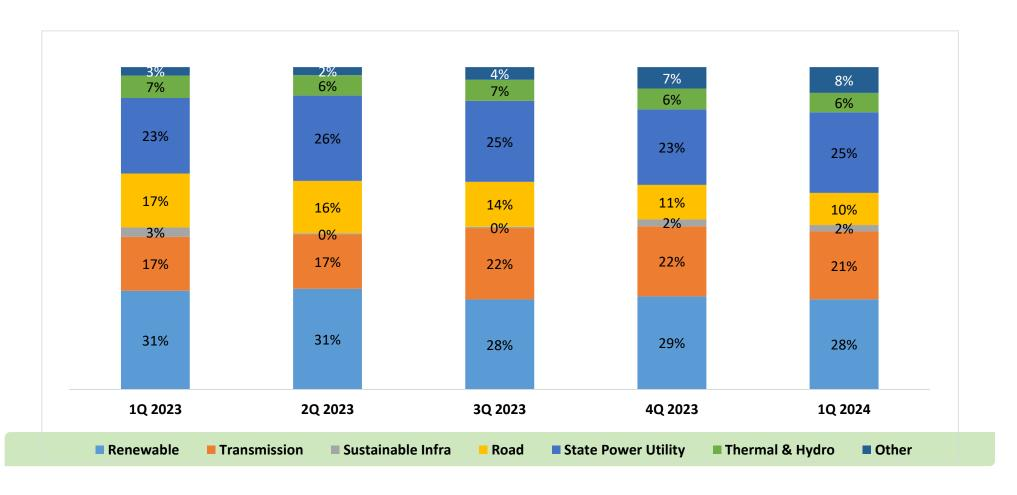




^{*} Other Sector - port, manufacturing, mining, sustainable infra include – Water treatment, E- Mobility

Portfolio Shift - Sector Wise Credit Portfolio %

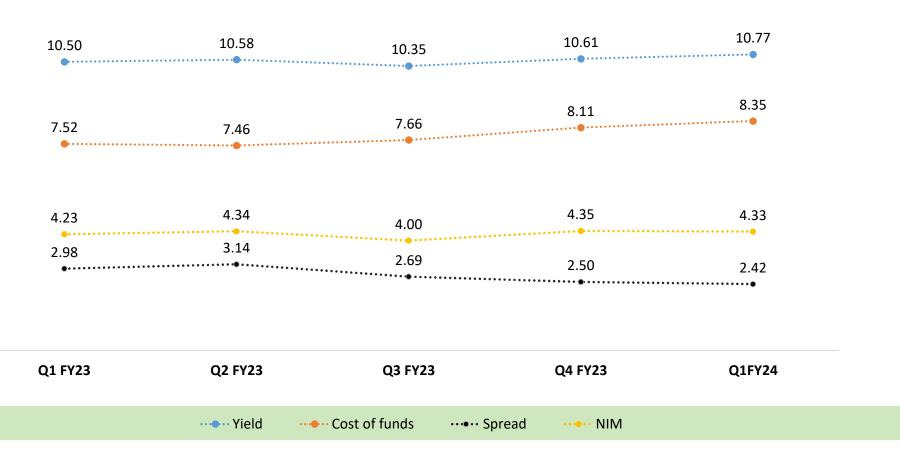




Key Ratio Movement



In %



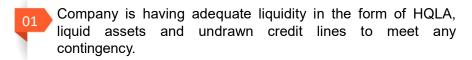
Stage 3 as on June 2023

	1		1
)T	7	
Н	1	۸	
Towns in	C India	0	7

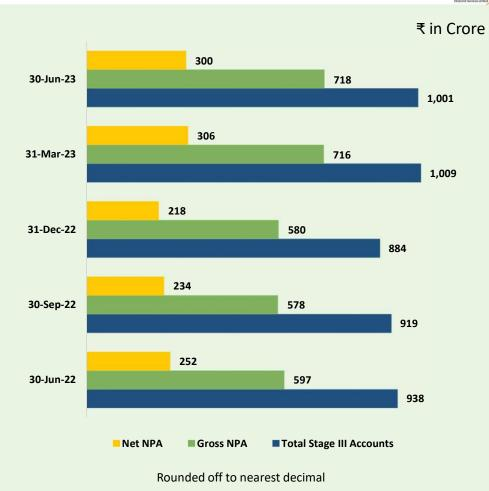
Loan Account	Gross Loan (in ₹ Cr)	Provision (in ₹ Cr)	Net Exposure (in ₹ Cr)	Impairment Reserve (in ₹ Cr)
Danu Wind Park Private Limited	282.05	43.61	238.44	49.59
IL&FS Tamil Nadu Power Company Limited	241.60	94.10	147.50	147.50
Meenakshi Energy Private Limited	150.00	97.21	52.79	25.65
Vento Power Infra Private Limited	134.43	51.46	82.97	-
NSL Nagapatnam Power & Infratech Private Limited	125.00	125.00	-	-
KSK Mineral Resources Private Limited	41.11	41.11	_	_
Konaseema Gas Power Limited	16.71	0.68	16.03	16.03
Varam Bio-energy Pvt Ltd	4.29	4.29	-	-
Asian Hotels West Limited	3.13	3.13	-	-
ICOMM Tele Ltd	1.45	0.84	0.61	0.30
Athena Chhattisgarh Power Limited	0.76	0.76	-	-
Total	1,000.53	462.19	538.34	239.07

Credit Standing Snapshot





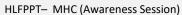
- Relationship enhanced with existing bankers and establishing with new lenders, domestic as well as international.
- Capital Adequacy at comfortable level with majority in form of Tier I capital.
- Improvement in leverage position with simultaneously improvement in portfolio quality.
- Majority of projects has been commissioned and hence nominal construction risk for projects.
- Of Stress / NPA accounts are on resolution trend and focus is on improving operational performance.
- Company has shifted its pricing methodology from Reference Rate to Base Rate for higher yields in its business model.



Corporate Social Responsibility









HLFPPT- MHC (OPD)



MOU with IIT Roorkee for supporting their drinking water quality Lab



MOU with Sankalp Cancer Care Foundation for PFS support for Mammography machine



Check Dams Gratitude Certificate

Waste management



CIIF-Community waste Management (Community meetings)



CIIF-Community waste Management (Wall Paintings)

Functional Board of Directors





MR. MAHENDRA LODHA Director Finance & CFO / MD & CEO (Additional Charge)

Nominee Directors



DR. RAJIB KUMAR MISHRA Non Executive Chairman



MR. PANKAJ GOEL Nominee Director

Independent Directors



MS. SEEMA BAHUGUNA **Independent Director**



MR. NAVEEN BHUSHAN GUPTA **Independent Director**



MS. PV BHARATHI **Independent Director**

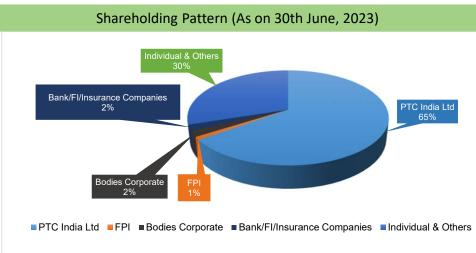
Pursuant to RBI direction, Dr. Pawan Singh is on leave till his superannuation on 2nd October 2023

Shareholder Information

	Stock Information (As on 28th July, 2023)									
Š	Market Cap (₹ In Crore)	1,390								
1	Stock Price (₹)	21.63								
↑ ↓	52 Week (High/Low) (₹)	23.23/12.14								
4	NSE/BSE Symbol	PFS/533344								
y	No of shares outstanding	64.22 Cr								
Ø	Average Daily Volume (3 months)	24,69,261								

	Stock Chart (As on 30th June, 2023)																		
19.60	9.00	16.18	15.60	16.80	5.65	13.65	15.05	15.10	14.30	13.85		16.10	16.80	16.25	12.65	14.45	16.00	20.00	21.65
Dec-21	Jan-22	Feb-22	Mar-22	Apr-22	May-22	Jun-22	Jul-22	Aug-22	Sep-22	Oct-22	Nov-22	Dec-22	Jan-23	Feb-23	Mar-23	Apr-23	May-23	Jun-23	Jul-23





Rounded off to nearest decimal



Thank You

Abhinav Goyal - *Vice President*

Email: abhinav.goyal@ptcfinancial.com Tel: +91 11 2673 7300 / 2673 7400

PTC India Financial Services Ltd

7th Floor Telephone Exchange Building, 8 Bhikaji Cama Place, New Delhi - 110 066 INDIA Fax: +91 11 26737373 / 26737374 Email: info@ptcfinancial.com



S-ANCIAL

Jaymeen Thakkar / Abhilash Agrawal

Email: jaymeen@s-ancial.com / abhilash@s-ancial.com

Tel. No.: 9967697743 / 7000923013

S-Ancial Technologies Pvt. Ltd (Investor Relations)

215, Shivshakati Industrial Estate, JR Boricha Marg, Lower Parel (E) - Mumbai - 400 011