www.rajratan.co.in





RGWL/23-24/

20th January, 2024

То	То
BSE Limited	National Stock Exchange of India Limited
Phiroze Jeejeebhoy Towers	'Exchange Plaza', C-1, Block G,
Dalal Street	Bandra Kurla Complex,
Mumbai 400001	Bandra (E), Mumbai – 400 051
Scrip Code – 517522	Symbol - RAJRATAN

Sub: Investor Presentation

Dear Sir,

With reference to above subject, please find attached herewith Investor Presentation.

You are requested to kindly update the same on your website.

Thanking you, Yours faithfully, For **Rajratan Global Wire Limited**

Shubham Jain Company Secretary & Compliance Officer

Chalenoes Staying



Investor Presentation





9M FY 2023-24



Safe Harbour

The presentation has been prepared by Rajratan Global Wire Limited ("Rajratan" or the "Company") solely for information purposes and does not constitute an offer to sell or recommendation or solicitation of an offer to subscribe for or purchase any securities and nothing contained herein shall form the basis of any contract or commitment whatsoever. By accessing this presentation, you are agreeing to be bound by the trading restrictions. The information contained in this presentation should be considered in the context of the circumstances prevailing at the time and has not been, and will not be, updated to reflect material developments which may occur after the date of the presentation. The information set out herein may be subject to updating, completion, revision, verification and amendment and such information may change materially. This presentation is based on the economic, regulatory, market and other conditions as in effect on the date hereof. It should be understood that subsequent developments may affect the information contained in this presentation, which neither the Company nor its affiliates, advisors or representatives are under an obligation to update, revise or affirm.

Certain statements contained in this presentation may be statements of the Company's beliefs, plans and expectations about the future and other forward-looking statements. The forward-looking statements are based on management's current expectations or beliefs as well as a number of assumptions about the Company's operations and factors beyond the Company's control or third-party sources and involve known and unknown risks and uncertainties that could cause actual results to differ materially from those contemplated by the relevant forward-looking statements. Forward-looking statements contained in this presentation regarding past trends or activities should not be taken as a representation that such trends or activities will continue in the future. There is no obligation to update or revise any forward-looking statements, whether as a result of new information, future events or otherwise. You should not place undue reliance on forward-looking statements, which speak only as of the date of this presentation.

The Company, as such, makes no representation or warranty, express or implied, as to and does not accept any responsibility or liability with respect to, the fairness, accuracy, completeness or correctness of any information or opinions contained herein. You acknowledge and agree that the Company and/or its affiliated companies and/or their respective employees and/or agents have no responsibility or liability (express or implied) whatsoever and howsoever arising (including, without limitation for any claim, proceedings, action, suits, losses, expenses, damages or costs) which may be brought against or suffered by any person as a result of acting in reliance upon the whole or any part of the contents of this presentation and neither the Company, its affiliated companies nor their respective employees or agents accepts any liability for any error, omission or misstatement, negligent or otherwise, in this presentation and any liability in respect of the presentation or any inaccuracy therein or omission therefrom which might otherwise arise is hereby expressly disclaimed.











Agenda

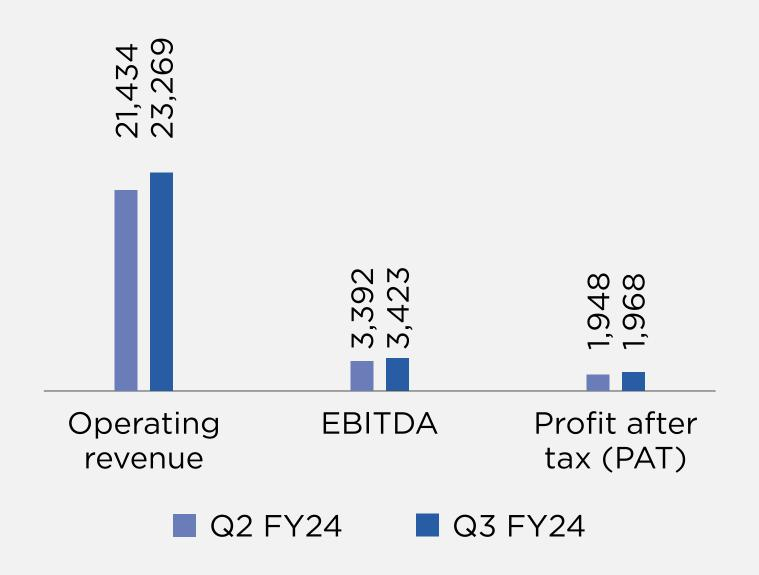
04	Executive Summary
05	Management's Perception
06	Business Highlights
07	Rajratan - Updates on Chennai Plant
08	4-pronged Growth Strategy
09	Sustainability at Rajratan
10	Consolidated Financial
11	About Rajratan
12	Our Clientele



Executive Summary

Consolidated Financial Highlights (Q3 FY24)

Revenue and Profitability

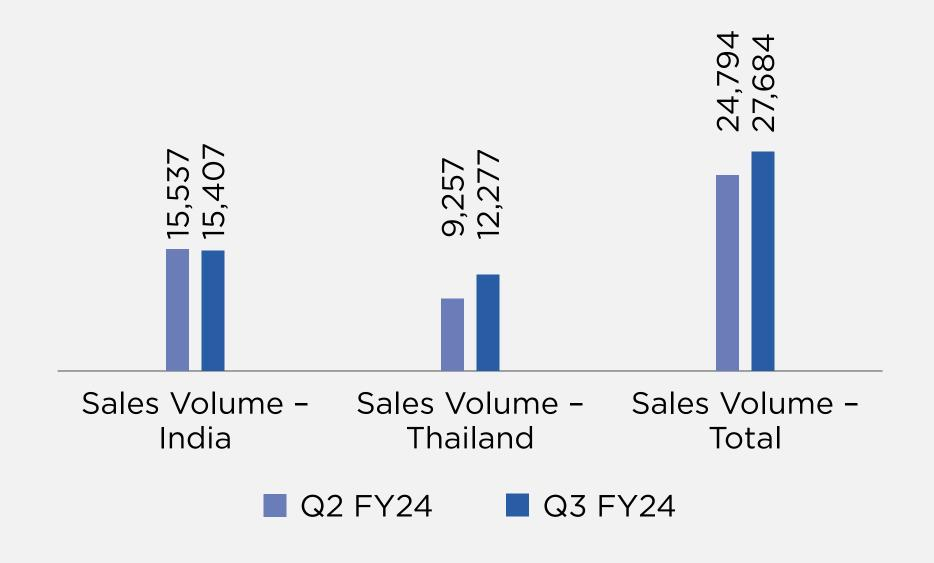




Operational Highlights (Q3 FY24)

Sale Volume

(in MT)







Management's Perception





The previous quarter had shown initial offshoots of improvement in Thailand, while in Q3 we have achieved 80% capacity utilisation in Thailand, leading to 73.5% volume growth YoY. We have witnessed stiff competition, causing pricing pressure leading to lower operating margins. However on a blended basis we were in touching distance of 15% EBITDA Margin led by higher volume growth in Thailand. We are incorporating a subsidiary (sales, marketing & warehousing) in USA and sales and marketing offices in Europe to focus on our export business. Chennai expansion is on stream and will start trial shortly and commercial operations in Q1 FY25. While the last 12 to 15 months have been challenging due to various global factors, we have always excelled in coming out bigger, better and stronger from these challenges to Outperform. We continue to do so to make Rajratan a leading and large player globally in the business of bead wire.






Business Highlights



India

- During Q3 FY24, our production volumes were flattish quarter on quarter.
- Margin for the same period is lower than previous quarters due to competitive challenges. We have put in place a prudent strategy to gain market share aggressively and strengthen margin.
- We focused on growing volumes and are looking to capitalise on export opportunities.





Thailand

- We enhanced overall output in Thailand that helped in achieving substantial volume growth. This significantly contributed to increased profitability.
- We successfully completed the expansion of our capacities to position us for future growth.
- To reinforce our market presence we are ramping up our operational efficiency.



Rajratan - Updates on Chennai Plant

- Machine commissioning and safety checks are complete.
- The trial production at the Chennai plant is scheduled in Q4 FY24.
- Commercial production is likely to commence in Q1 FY25.

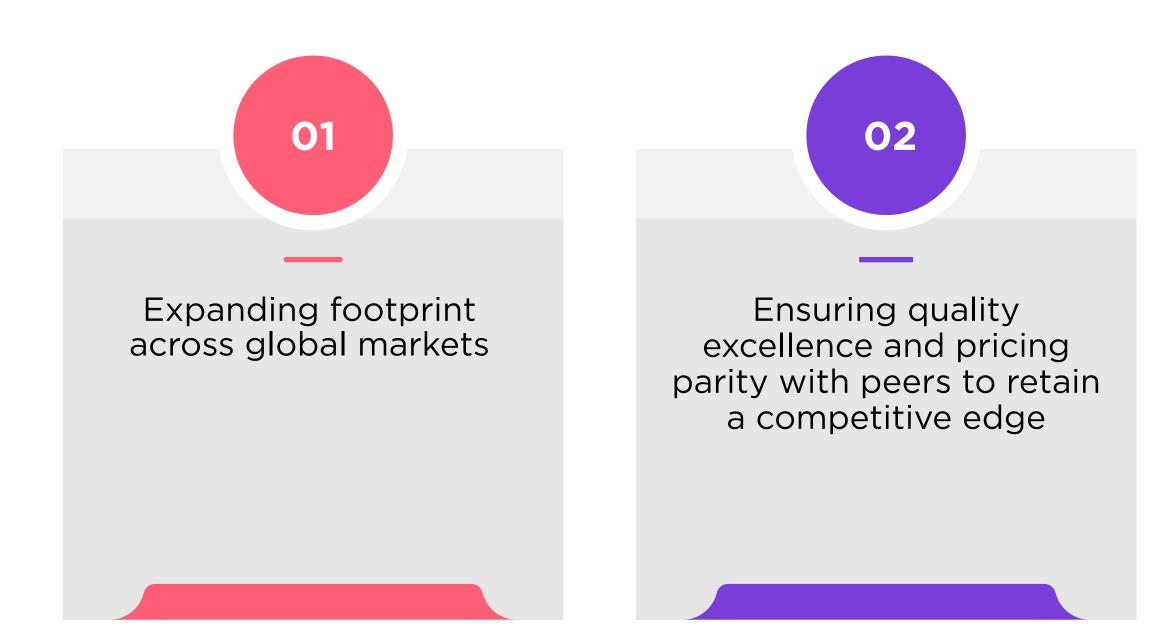
Key fact about this plant

• Our Chennai facility complies with the IGBC Green Factory Building Platinum Certification.





4-pronged Growth Strategy













Sustainability at Rajratan



Rigorous Sustainability Initiatives


To minimise environmental impact, we are implementing robust sustainability practices across all facets of operations & ensuring responsible resource utilisation.



Net Zero Targets

With a strategic focus on attaining net-zero emissions, we are setting achievable carbon footprint reduction goals in line with industry-leading standards.





Certification for Recycled Steel Bead Wire

We are in the process of obtaining certification for the recycled steel bead wire. This product is in line with circular economy principles & helps in reducing our carbon footprint.







Consolidated Financial

							Rs. In Lakhs
Parameters	Q3 FY24	Q2 FY24	Q3 FY23	YoY%	9M FY24	9M FY23	YoY%
Sales Volume - India (in MT)	15407	15537	13732	12.20%	45526	43088	5.66%
Sales Volume - Thailand (in MT)	12277	9257	7078	73.45%	29018	23179	25.19%
Sales Volume - Total (in MT)	27684	24794	20810	33.03%	74544	66267	12.49%
Revenue	23269	21,434	19995	16.37%	65,088	67,594	-3.71%
EBITDA	3423	3392	3776	-9.35%	9,327	12,815	-27.22%
Other Income	(-8)	118	(-92)	-91.30%	240	247	-2.83%
Depreciation	464	436	464	0.00%	1,317	1,323	-0.45%
Interest	503	480	445	13.03%	1,512	1,284	17.76%
Profit before tax	2448	2594	2775	-11.78%	6,738	10,455	-35.55%
Profit after tax	1968	1948	2200	-10.55%	5,159	7,985	-35.39%
Equity capital (Rs. 2 face value)	1,015	1,015	1,015		1,015	1,015	
Earnings per share (Rs.)	3.88	3.84	4.33		10.16	15.73	
EBITDA margin (%)	14.71%	15.83%	18.88%	-417 bps	14.33%	18.96%	-463 bps
PBT margin (%)	10.52%	12.10%	13.88%	-336 bps	10.35%	15.47%	-512 bps
PAT margin (%)	8.46%	9.09%	11.00%	-254 bps	7.93%	11.81%	-388 bps





RAJRATAN



About Rajratan

One of the world's leading and most trusted bead wire manufacturers, Rajratan Global Wire Ltd., supplies bead wire to marquee and discerning customers across geographies.

The Company has a capacity of 72,000 TPA (60,000 TPA) for bead wire) in India and 60,000 TPA in Thailand. We have also set up a greenfield unit in Chennai with a capacity of 60,000 TPA.

- Largest bead wire manufacturing line in the world at the Pithampur plant.
- Only manufacturer of bead wire in Thailand.
- Growing market share of the bead wire industry in Thailand and India.
- **59%** revenue share from India operations in Q3 FY24.
- 41% revenue share from Thailand operations in Q3 FY24.
- The market capitalisation stood at Rs. 3,950* crores on December 31, 2023.

*Source: BSE







Thank Your



For more details please contact: **RajratanGlobal Wire Ltd Shubham Jain** Company Socretary

Company Secretary investor.cell@rajratan.co.in www.rajratan.co.in KAPTIFY® Consulting Strategy & Investor Relations Consulting contact@kaptify.in Tel:+91-8452886099 www.kaptify.in

