izmo

Phone : +91 80 67125400 Fax : +91 80 67125408 Email : info@izmoltd.com

February 19, 2024

The Manager Corporate Relationship Department BSE Limited Floor 25, Phiroze Jeejeebhoy Tower Dalal Street, Mumbai-400001	The Manager – Listing Department National Stock Exchange of India Limited Exchange Plaza, 5 th Floor Plot No. C/1, G Block, Bandra Kurla Complex, Bandra(E), Mumbai-400051
BSE Scrip Code: 532341	NSE Symbol: IZMO

Dear Sir/Madam,

Subject: Investors Presentation.

In terms of Regulation 30 of the SEBI (Listing Obligations and Disclosure Requirements) Regulations, 2015 (as amended), we submit herewith a copy of Investors Presentation with respect to Business Overview of Izmo Limited ("the Company").

Further a copy of the same is also available on the website of the Company, viz., *www.izmoltd.com.*

Kindly take the same on record.

Thanking You

Yours faithfully, *for* **IZMO Limited**

Sonal Jaju Company Secretary and Compliance Officer

Enc: As Above

izmo Ltd. 177/2C, Bilekahalli Industrial Area, Bannerghatta Road, Bangalore-560 076, India

www.izmoltd.com CIN: L72200KA1995PLC018734

TIMES	INDIA'S GROWTH CHAMPIONS
2022	2022

FINANCIAL TIMES	HIGH-GROWTH COMPANIES Asig-Pacific
	2022
	Ranked 465

IZMO Limited

Result Update Presentation Q3 & 9M FY24



This presentation has been prepared by IZMO Limited (the "Companies") solely for information purposes and does not constitute any offer, recommendation or invitation to purchase or subscribe for any securities, and shall not form the basis or be relied on in connection with any contract or binding commitment what so ever. No offering of securities of the companies will be made except by means of a statutory offering document containing detailed information about the Companies.

This Presentation has been prepared by the Companies based on information and data which the Companies considers reliable, but the Companies makes no representation or warranty, express or implied, whatsoever, and no reliance shall be placed on, the truth, accuracy, completeness, fairness and reasonableness of the contents of this Presentation. This Presentation may not be all inclusive and may not contain all of the information that you may consider material. Any liability in respect of the contents of, or any omission from, this Presentation is expressly excluded.

Certain matters discussed in this Presentation may contain statements regarding the companies market opportunity and business prospects that are individually and collectively forward-looking statements. Such forward-looking statements are not guarantees of future performance and are subject to known and unknown risks, uncertainties and assumptions that are difficult to predict. These risks and uncertainties include, but are not limited to, the performance of the Indian economy and of the economies of various international markets, the performance of the industry in India and world-wide, competition, the companies ability to successfully implement its strategy, the companies future levels of growth and expansion, technological implementation, changes and advancements, changes in revenue, income or cash flows, the companies market preferences and its exposure to market risks, as well as other risks. The companies actual results, levels of activity, performance or achievements could differ materially and adversely from results expressed in or implied by this Presentation. The companies assumes no obligation to update any forward-looking information contained in this Presentation. Any forward-looking statements and projections made by third parties included in this Presentation are not adopted by the companies and the companies is not responsible for such third party statements and projections.

Table of Contents



Financial Highlights



Company Overview



Business Overview







01 Consolidated Financial Highlights





Commenting on the results, Mr. Sanjay Soni, Managing Director, IZMO Ltd said : "I am glad to share that your Company has performed well, continuing an upward growth trend during the third quarter. As macro-economic headwinds reduced, demand for our products continued to rise in new and existing regions.

We are seeing robust client accretion in FrogData, based on which we have been investing in sales and fulfilment teams across geographies.

In the quarter ended 31st December 2023, we reported a 26.35% year-on-year growth in revenue at Rs. 50.21 crores. EBITDA excluding other income grew 11.13% year-on-year to Rs. 10.52 crores while PAT grew 5.37% year-on-year to Rs. 6.88 crores. The rise in top line came from several new clients additions across the US & Europe, along with a strategic increase in sales prices, reflecting successful market expansion and pricing optimization efforts. In this quarter, we added 108 clients in the US, majority of them for Frog Data. In Europe we added 44 clients.

Innovation and R&D has always been in the DNA of Izmo. During this period, we established a subsidiary in the US, named Izmo Microsystem Pvt. Ltd., that will engage in the development of technologies for electric vehicles. This would mark our foray into the EV space where there is tremendous scope for solutions such as battery management.

With our focus on penetrating new markets with existing and new products, we aim to strengthen our position as the go-to solutions providers for auto dealerships and OEMs. I would like to thank the Izmo team and all our stakeholders for their support, which pushes the Company to new heights."

izmoltd

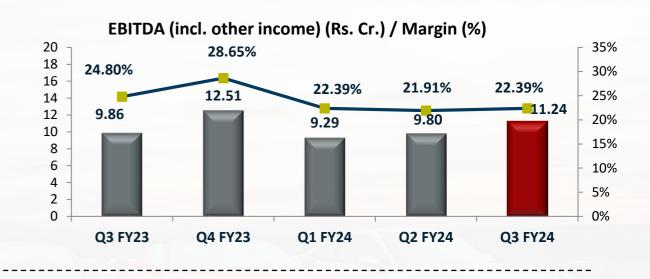
Consolidated Quarterly Financial Highlights

izmoltd.



EBITDA (excl. other income) (Rs. Cr.) / Margin (%)









Consolidated Quarterly Financial Highlights


izmoltd.

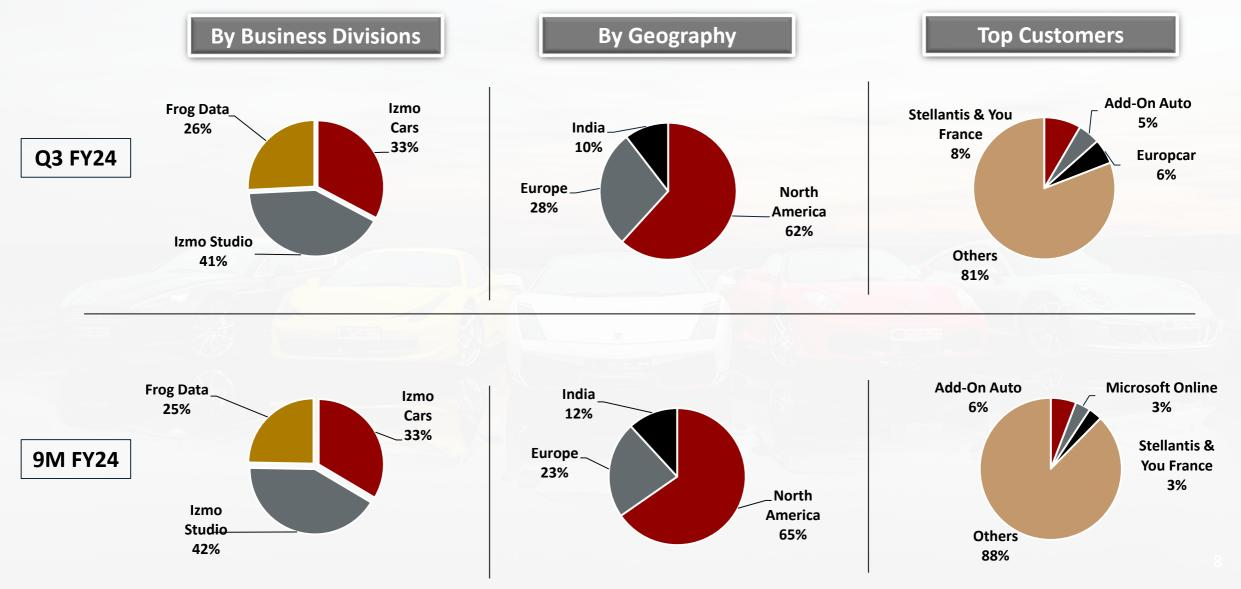
Rs. Crs	Q3 FY24	Q3 FY23	YoY%	Q2 FY24
Income from Operations	50.21	39.74		44.76
Other Operating Income	0.00	0.00		0.00
Total Income from Operations	50.21	39.74	26.35%	44.76
Raw Material Expenses	1.28	0.13		1.37
Employee Cost	22.27	17.87		20.06
Other Costs	16.14	12.27		14.27
Total Expenditure	39.69	30.28		35.71
EBITDA (excluding other income)	10.52	9.47	11.13%	9.05
EBITDA Margin %	20.95%	23.82%	(287 bps)	20.22%
Other Income	0.72	0.39	•	0.75
Depreciation	4.13	3.27	12. 27. 97 L	4.08
Interest	0.23	0.06		0.26
Profit Before Tax	6.88	6.53		5.46
Тах	0.00	0.00		0.34
Profit After Tax	6.88	6.53	5.37%	5.12
PAT Margin %	13.71%	16.44%	(273 bps)	11.44%
EPS in Rs.	5.12	4.88	4.92%	3.81

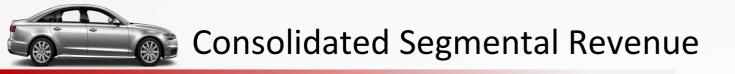
 Several new client additions in key markets of US & Europe supported revenue growth

 Investment in talent pool and one-time other expenses had a bearing on margins

• New products gaining traction in existing & new markets









Consolidated Nine Months Financial Highlights

ATR -

izmoltd.

Rs. Crs	9M FY24	9M FY23	YoY %
Income from Operations	136.46	110.17	
Other Operating Income	0.00	0.00	
Total Income from Operations	136.46	110.17	23.87%
Raw Material Expenses	2.82	0.50	
Employee Cost	61.82	51.51	
Other Costs	43.98	41.17	
Total Expenditure	108.61	93.18	
EBITDA (excluding other income)	27.85	16.99	63.95%
EBITDA Margin %	20.41%	15.42%	499 bps
Other Income	2.49	3.18	
Depreciation	12.23	8.10	
Interest	0.74	0.17	
Profit Before Tax	17.36	11.89	
Tax	0.34	0.17	
Profit After Tax	17.01	11.72	45.12%
PAT Margin %	12.47%	10.64%	183 bps
EPS in Rs.	12.67	8.78	44.31%

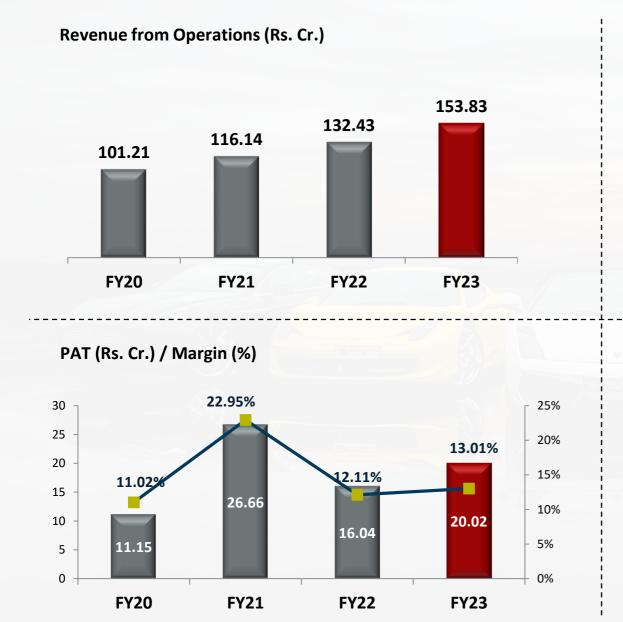
• Growth in top line on the back of rising demand from new & existing customers

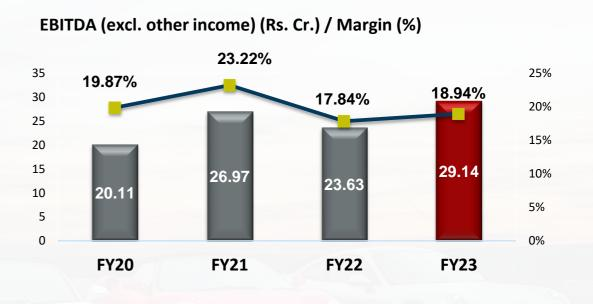
 Cost control measures helped offset employee expenses, benefiting margins

• FrogData continues to gain momentum

Consolidated Annual Financial Highlights

izmoltd.









11



Consolidated Balance Sheet Highlights

izmoltd.

Rs. Cr.	31 st March 2023	30 th Sept 2023
Shareholders Funds	272.91	283.69
Share Capital	13.39	13.42
Other Equity	259.52	270.27
Non Current Liabilities	8.72	7.92
Financial Liabilities		
LT Borrowings	5.95	4.98
LT Provisions	2.78	2.95
Current Liabilities	41.47	42.83
Trade Payables	2.12	5.09
Other Financial Liabilities	5.62	4.33
ST Provisions	0.55	0.58
Other Current Liabilities	32.75	32.47
Current Tax Liabilities (Net)	0.43	0.35
Total Equity & Liabilities	323.10	334.44

Rs. Cr.	31 st March 2023	30 th Sept 2023
Non Current Assets	252.13	258.57
Property Plant & Equipment	3.24	3.03
Capital work in progress	0.00	0.00
Investment Property	1.62	1.57
Other Intangible Assets	242.29	248.93
Deferred Tax Assets	0.39	0.42
Other Non-Current Assets	4.59	4.62
Current Assets	70.97	75.87
Inventories	0.05	0.05
Trade receivables	29.13	36.22
Cash & Cash equivalents	11.64	12.13
Other Financial Assets	30.16	27.47
Total Assets	323.10	334.44





World leader in Automotive Interactive Marketing Solutions

- Founded in 1995
- Global footprint with operations in 7 countries across Americas, Europe and Asia; clients spread worldwide
- Product Specialists in e-marketing solutions for automotive sector
- Go-to provider of bespoke SaaS solutions for auto dealers targeted to boost productivity and sales
- Comprehensive repository of auto images, interactive media content and VR products
- izmo.ai platform for AI solutions for Automotive

Business Mix

- Automotive Solutions Enterprise Platform for Digital Retail, CRM for After Sales Automotive, Performance Consulting for Automotive Retail excellent
- Interactive Media Solutions Offers world's largest library of automotive images and animation, 3D Virtual Showroom, Virtual Reality & Video Platform.
- AI Platform (New) . izmo.ai platform for Nexgen customer engagement & intelligent marketing.

Rich Management Experience

- Experienced Management backed by diverse and skilled team with a right mix of operational & technical expertise combined with dedicated and skilled employee base
- Dynamic & rich experience across business verticals

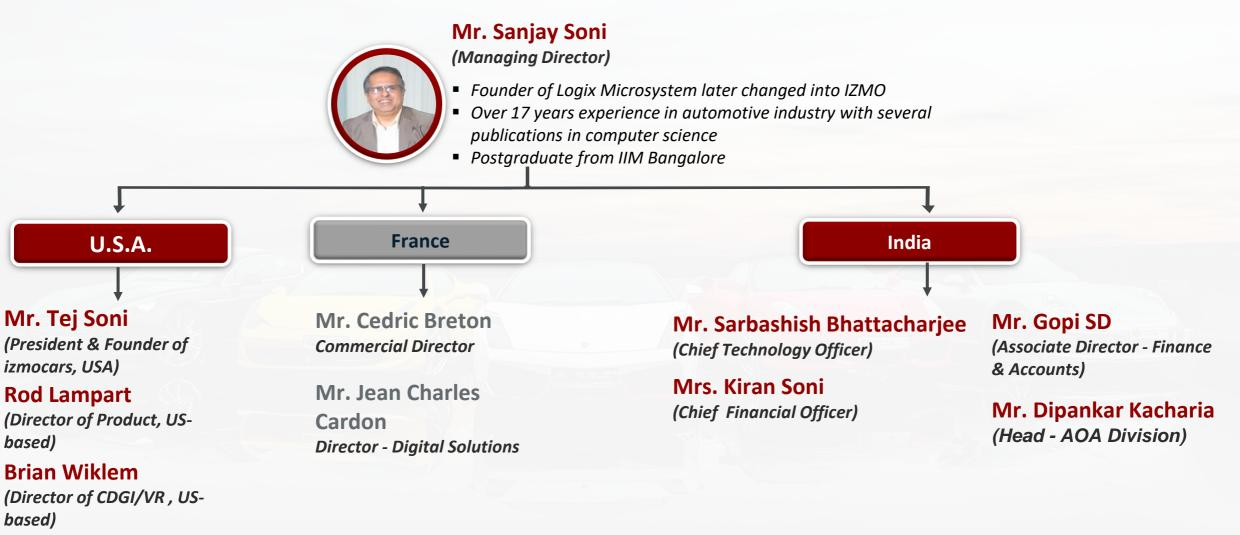
Marquee Clients

- Automotive Stellantis France, Emil Frey, Microsoft, Hertz, Europcar, Renault, SONY, Ford.
- Information Technology Microsoft, Infosys, Wipro, Dataone, Rambus and IBM
- Telecommunication Airtel and Idea



Core & Experienced Management

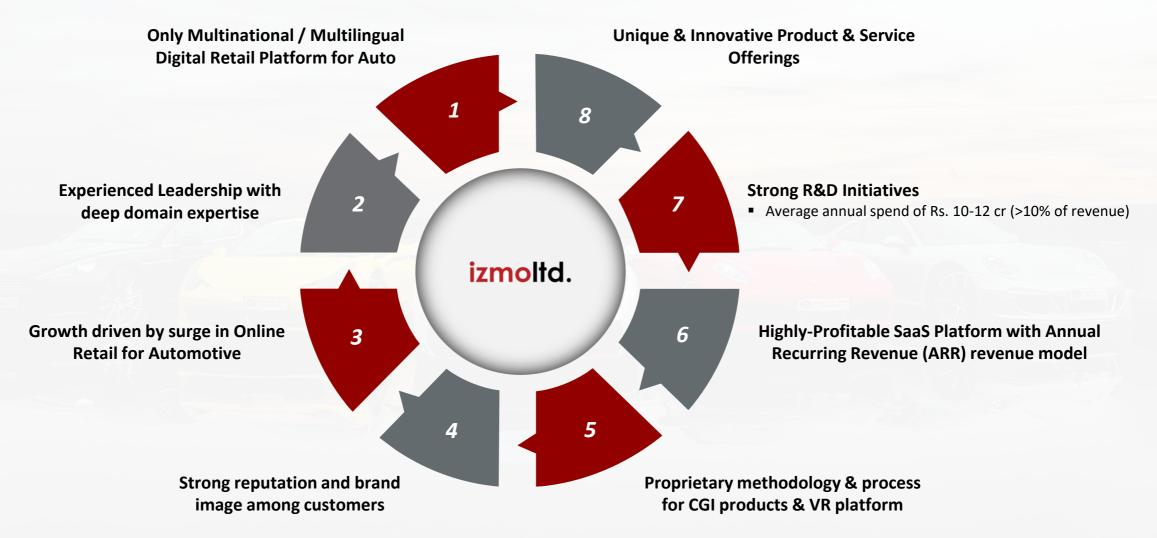
izmoltd.




Chris Daniels

(Director of Interactive Media, US-based)





03 Business Overview





Frogdata AI Platform for Automotive Decision Intelligence Platform



izmo Cars

Digital Retail Platform for Auto Specialized e-marketing SaaS solution for automotive traders

- Multinational presence with multilingual platform
- Recognized brand and domain experts since 2002
- Solid customer base with low churn

- Most advanced platform for Automotive Decision Analytics
- Integration with major platforms in the Industry
- Al Solutions for Automotive Retail Operations





izmo Studio

Interactive Media Products Exhaustive library of automotive images, videos and animations

- Global Leader in Interactive Automotive Content
- Photography, CGI, Video, VR Studios
- Low-cost production center in India





izmoauto

Digital Retail Platform

- Multi-lingual Web Platform for Automotive
- Proprietary Automotive Web Platform for Tier I & II clients
- Largest provider in France
- More than 2,000 dealers worldwide use izmo solutions
- Clients include OEM Networks, Large & Small Dealer Groups



izmo.ai (New)

- AI based marketing platform
- Data aggregation, pricing tools, intelligent customer targeting
- Analytics driven Media Marketing



PartsVelocity CRM

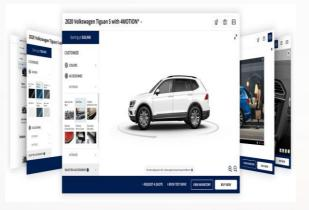
- SaaS based Parts Distribution Sales & Marketing CRM
- Integration with major DMS systems
- PSA Alliance (Peugeot) Standard for Distributors
- Comprehensive platform for Parts Distribution Management
- Integration with major DMS systems in Europe





izmo Stock

- Global Automotive Image Library
- #1 in Automotive Stock Images
- Tier 1 Client List
- 2% Client Churn



izmo FX

- CGI Development Services
- 3D Virtual Showroom with

Accessories

Kinetic CGI - Interactive Product

Experience Platform



izmo VR

- Automotive VR Platform
- izmoVR Lead Generation Kiosk
- Virtual Reality Experience Apps





FrogAl Plus Decision Analytics Platform

- Integrated with major DMS System
- Many Systems, One Dashboard (DMS, CRM, Google, Service)
- Data Analytics Platform for Auto Retail



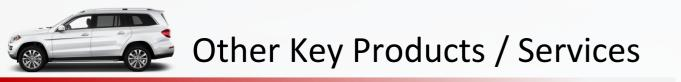
FrogData Lake Data Repository for AI

- Seamless Integration with any system
- Managed pipelines for data migration
- Single normalized repository for all data



FrogAl Factory

- AutoGPT for next generation apps and automation for dealers
- WarrantyBoost+ AI based warranty rate analysis
- WarrantyMind AI based warranty claims processing
- Autominds Al driven used car pricing engine



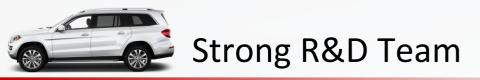
izmoEmporio 3D CGI Virtual Showroom

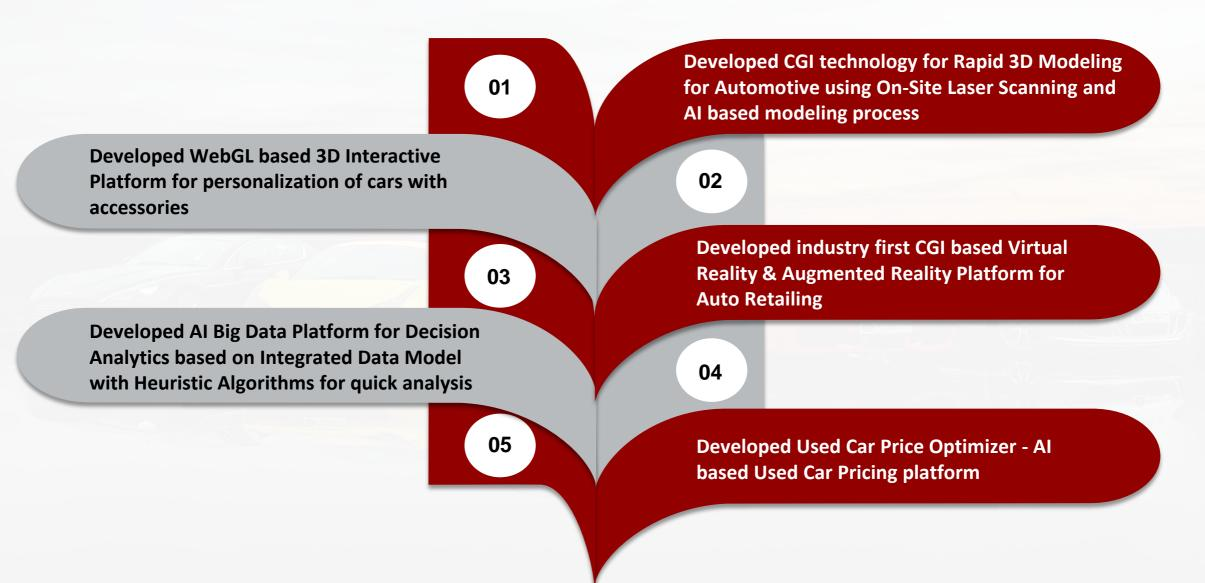
- High user engagement & conversion rate >90%
- Increased Online Sales
- Content available for all countries
- Unique product with no competition
- One line integration with any dealer website
- Low cost, high-volume production capacity




izmoVR Virtual Car Test Drive

- New concept in Auto Retailing Virtual Test Drives
- Innovative & Immersive User
 Experience
- One of the largest content library in the world, being repurposed for VR
- Build Content, Distribute, Monetize
- Easy to scale in any country
- Potential to launch in App Store for private viewing
- Facilitates better Lead generation for sales

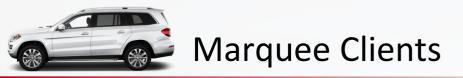




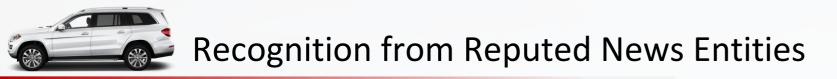




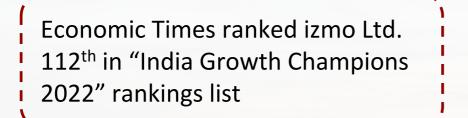












Financial Times ranked izmo Ltd. 465th in "High Growth Companies – Asia Pacific, 2022"



04 Industry Overview



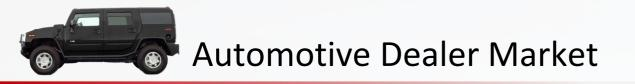
Business Software Market

- Global business software & services market valued at \$389.86 billion in 2020 and forecasted to grow at CAGR of 11.3% during 2021-28
- Growing automation of business processes and increase in enterprise data are driving growth in this industry
- COVID-19 pandemic further expedited this growth as demand for SaaS based services and products increase across sectors

E-Marketing Industry

- Global digital marketing vertical valued at approximately \$300 billion in 2019, and reached \$330-340 billion in 2020, growing at CAGR of 12.8%
- Rising investments in online video and mobile advertising have fueled overall digital marketing expenditure in North America and Western Europe
- Mobile ad expenditure contributes to approximately 39-42% of digital spend in Western European markets such as the UK, Germany, and Spain and expected to have reach 55-60%

Sources: <u>https://www.grandviewresearch.com/industry-analysis/business-software-services-market</u> <u>https://www.beroeinc.com/category-intelligence/digital-marketing-services-market/</u>



Market Opportunity

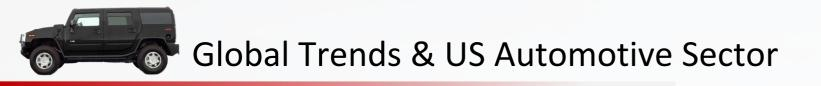
- Base Platform Billing Per Dealer: \$1,500
 \$2,000/month
- Add Consulting: \$500/month
- Add Derivative Products: \$1,000/month
- Total: \$3,500/month
- Market Size: \$840 million



Auto Dealer Industry Size

- Auto sales in 2018: 20 Million
- Sales Revenue > \$ 1 Trillion
- No. of Car Dealers: 20,000
- Avg. Dealership:
 - \$60M Sales/ Year
 - Employs 100 people
 - Monthly Marketing Spend: \$600/car =

\$60,000/month



- Strong growth in online Auto retail
- Interactive Media content fast gaining popularity
- Online spend by Auto dealers on rise
- Consumers demanding better content before buying decision
- Very few players offering interactive media content for automotive



- US Auto Sector
- Total Dealerships: 16,682
- Total Advertising Spend: \$9.2 billion
- Advertising Budget / Vehicle: \$640
- Sales: 17.1 million / \$1.02 Trillion
- Online Spend: 56% of total
- Average Annual Internet Spend/

Dealer: \$310,127



05 Way Ahead



Focus on New Products in Existing Geographies

- izmoEmporio 3D Virtual Showroom for dealers US/ EU
- izmoVR VR Lead Generation Platform for Automotive
- izmo.ai AI Solutions for customer targeting
- EV S/W Software for electric vehicles & mobility solutions. Dedicated R&D efforts to be supported by strong sales & service network

Expanding Data Repository and Auto Dealers Subscriptions

 Focus on updating repository of data with latest and state-of-the-art imagery and information

Focus on Existing Products in New Geographies

- izmoauto to be re-introduced in USA
- Full Suite Digital Solutions in Germany, Spain & Switzerland

Focus on Growing Existing Products in Existing

Geographies

- izmoStudio Driven by growth in online auto sales
- izmocars French market continues to grow
- FrogData AI & Data Analytics boom fuels growth

Thank You

Investor Relations Advisors :

Adfactors PR Pvt. Ltd.

Ms. Savli Mangle savli.mangle@adfactorspr.com

Mr. Rahul Trivedi rahul.trivedi@adfactorspr.com

www.adfactorspr.com