

GPT Infraprojects Limited

Regd. Office: GPT Centre, JC-25, Sector-III, Salt Lake, Kolkata - 700 106, India CIN: L20103WB1980PLC032872 Tel: +91-33-4050-7000 Fax: +91-33-4050-7999 Email: info@gptgroup.co.in Visit us: www.gptinfra.in

GPTINFRA/CS/SE/2023-24

January 30, 2024

The Department of Corporate Services, BSE Limited, Phiroze Jeejeebhoy Towers, Dalal Street, Mumbai - 400001 National Stock Exchange of India Ltd., Exchange Plaza, Plot no. C/1, G Block, Bandra-Kurla Complex, Bandra (E), Mumbai - 400 051

Dear Sir/Madam,

Sub.: Investor Presentation for the quarter and nine months ended December 31, 2023

Ref.: Scrip Code - 533761, Scrip ID - GPTINFRA

In compliance with Regulation 30 read with Part A of Schedule III of the SEBI (Listing Obligations and Disclosure Requirements) Regulations, 2015, please find attached herewith a copy of Investor Presentation for dissemination to general public and Investors.

Kindly take the aforesaid information on record and oblige.

Thanking you,

Yours sincerely,

For GPT Infraprojects Limited,

Mohit Arora Company Secretary

Encl. As above



Safe Harbour



This presentation and the accompanying slides (the "Presentation"), which have been prepared by **GPT Infraprojects Limited (the "Company"),** have been prepared solely for information purposes and do not constitute any offer, recommendation or invitation to purchase or subscribe for any securities, and shall not form the basis or be relied on in connection with any contractor binding commitment whatsoever. No offering of securities of the Company will be made except by means of a statutory offering document containing detailed information about the Company

This Presentation has been prepared by the Company based on information and data which the Company considers reliable, but the Company makes no representation or warranty, express or implied, whatsoever, and no reliance shall be placed on, the truth, accuracy, completeness, fairness and reasonableness of the contents of this Presentation. This Presentation may not be all inclusive and may not contain all of the information that you may consider material. Any liability in respect of the contents of, or any omission from, this Presentation is expressly excluded

Certain matters discussed in this Presentation may contain statements regarding the Company's market opportunity and business prospects that are individually and collectively forward-looking statements. Such forward-looking statements are not guaranteeing of future performance and are subject to known and unknown risks, uncertainties and assumptions that are difficult to predict. These risks and uncertainties include, but are not limited to, the performance of the Indian economy and of the economies of various international markets, the performance of the industry in India and world-wide, competition, the company's ability to successfully implement its strategy, the Company's future levels of growth and expansion, technological implementation, changes and advancements, changes in revenue, income or cash flows, the Company's market preferences and its exposure to market risks, as well as other risks. The Company's actual results, levels of activity, performance or achievements could differ materially and adversely from results expressed in or implied by this Presentation. The Company assumes no obligation to update any forward-looking information contained in this Presentation. Any forward-looking statements and projections made by third parties included in this Presentation are not adopted by the Company and the Company is not responsible for such third-party statements and projections.

Q3FY24 Key Updates



Q3 & 9MFY24 – Result Snapshot



Revenue

EBITDA

PAT

Order Book

Q3FY24

Rs. 254.4 Cr

△ 25.9%YoY

Rs. 30.2 Cr

△ 31.5% YoY

Rs. 14.9 Cr

△ 96.2% YoY

Rs. 2,991 Cr

~3.67x FY23 Revenue



Rs. 728.6 Cr

△ 34% YoY



Rs. 92.1 Cr

39.6% YoY



Rs. 41.7 Cr

98.4% YoY

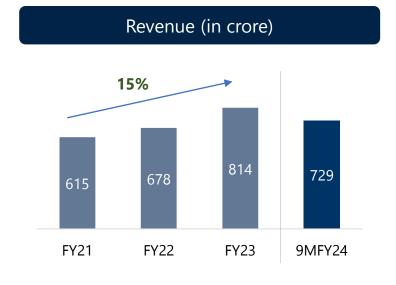
Order Inflow YTD

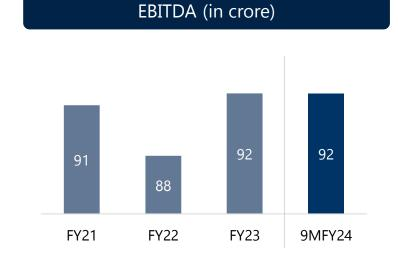
Rs. 1,439 Cr

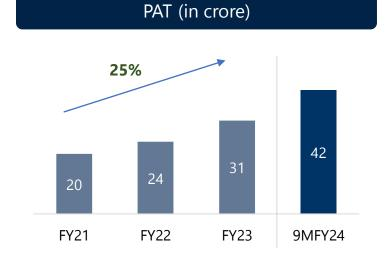
- Highest ever order Inflow

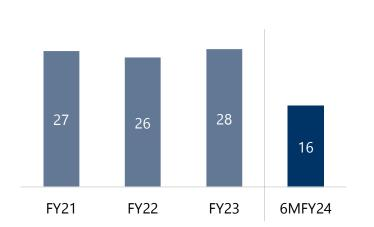
Key Financials Consolidated



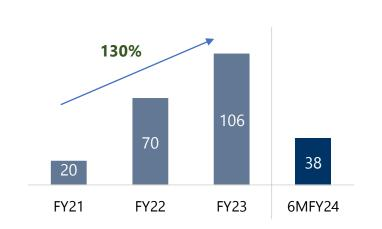




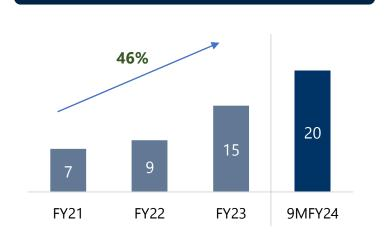




Return on Capital Employed (%)



Cash Flow from Operations (in crore)



Dividend Payout (in crore)

Profit & Loss – Standalone



Particulars (Rs Cr)	Q3FY24	Q3FY23	YoY %	Q2FY24	QoQ %	9MFY24	9MFY23	YoY %
Revenue	246.1	192.6	27.8%	221.7	11.0%	702.0	529.9	32.5%
Other income	3.1	2.5	24.4%	2.8	9.9%	11.2	4.6	142.5%
Net Sales	249.2	195.1	27.7%	224.5	11.0%	713.2	534.5	33.4%
Operating expenses	217.5	171.1	27.1%	197.3	10.2%	621.8	466.4	33.3%
EBITDA	31.7	24.0	32.2%	27.2	16.7%	91.5	68.1	34.3%
EBITDA Margin	12.9%	12.5%	3.2%	12.3%	5.2%	13.0%	12.8%	1.8%
Depreciation	3.5	3.1	12.5%	4.0	-12.0%	10.7	10.0	7.4%
Interest	7.7	9.3	-17.1%	8.0	-3.6%	24.2	27.2	-11.0%
РВТ	20.5	11.6	77.1%	15.2	34.9%	56.5	30.8	83.4%
Tax Expenses	5.5	2.6	112.0%	3.8	43.5%	14.5	7.6	90.8%
PAT	15.0	9.0	66.1%	11.4	31.9%	42.0	23.2	81.0%
PAT Margin	6.1%	4.7%	29.9%	5.1%	18.8%	6.0%	4.4%	36.0%

Profit & Loss – Consolidated



Particulars (Rs Cr)	Q3FY24	Q3FY23	YoY %	Q2FY24	QoQ %	9MFY24	9MFY23	YoY %
Revenue	253.8	200.4	26.6%	233.6	8.6%	723.3	541.0	33.7%
Other income	0.7	1.7	-62.1%	0.9	-26.8%	5.3	2.9	84.0%
Net Sales	254.4	202.2	25.8%	234.5	8.5%	728.6	543.9	34.0%
Operating expenses	224.2	179.1	25.2%	202.2	10.9%	636.5	477.9	33.2%
EBITDA	30.2	23.1	30.9%	32.3	-6.4%	92.1	66.0	39.6%
EBITDA Margin	11.9%	11.5%	3.6%	13.8%	-13.6%	12.7%	12.2%	4.4%
Depreciation	3.9	4.6	-14.7%	4.4	-10.8%	12.0	14.3	-15.9%
Interest	7.9	9.5	-17.0%	8.2	-3.8%	24.7	27.7	-10.7%
PBT	18.4	9.0	105.2%	19.8	-6.9%	55.3	24.0	130.6%
Tax Expenses	3.5	2.2	57.0%	5.8	-40.4%	13.9	6.3	120.6%
Share of JCE & Minority	0.0	0.9	-96.2%	0.5	-93.2%	0.3	3.3	-90.9%
PAT	14.9	7.6	97.1%	13.5	10.5%	41.7	21.0	98.4%
PAT Margin	5.9%	3.8%	54.7%	5.8%	1.3%	5.8%	3.9%	47.7%

Arbitration Awards Settlement Update



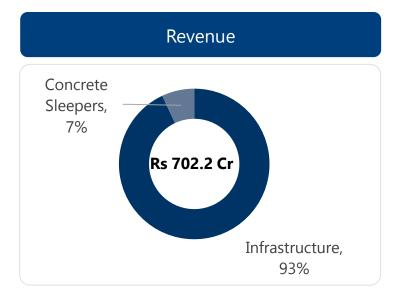
Project	Customer	Amount settled under the Vivad Se Vishwas II	Subsidiary / Joint Venture	Remark
1. Rehabilitation and Upgrading of Existing Intermediate Lane Roads to 2 Lane with Paved Shoulders of Forbesganj - Jogbani (Km. 0.000 to Km. 9.258) on NH-57A in the State of Bihar Under NHDP Phase-III on DBFOT Annuity Basis	NHAI	Rs. 59.33 Cr	Jogbani Highway Pvt. Ltd (GPT's share - 74%)	Amount Received
2. Ganga Bridge Fabrication Contract vide agreement no IRCON/2044/Ganga Bridge/05 dated January 22, 2009	IRCON International Ltd	Rs. 7.23 Cr	GPT Rahee JV (GPT's share - 57%)	Amount Received
3. Ganga Bridge Erection Contract vide agreement no. IRCON/2044/Ganga Bridge/07 dated March 27, 2009	IRCON International Ltd	Rs. 4.42 Cr	GPT Rahee JV (GPT's share - 57%)	Amount Received
Total		Rs. 70.98 Cr		

Business Segment Update- Standalone – 9MFY24



Infrastructure,

92%



Infrastructure: Rs 656.5 Cr

Led by higher execution of large contracts

Concrete Sleepers: Rs 45.7 Cr

Indian Operations performing well with strong growth. Ghana expected to start booking revenues shortly

Concrete Sleepers, 13% Rs 84 Cr

Infrastructure,

87%

Infrastructure: Rs 75.8 Cr

Led by uptick in revenues due to higher execution in key contracts

Concrete Sleepers: Rs 8.2 Cr

Revenue from South Africa and domestic operations contributing to EBIT



Infrastructure: Rs 2,761.8 Cr

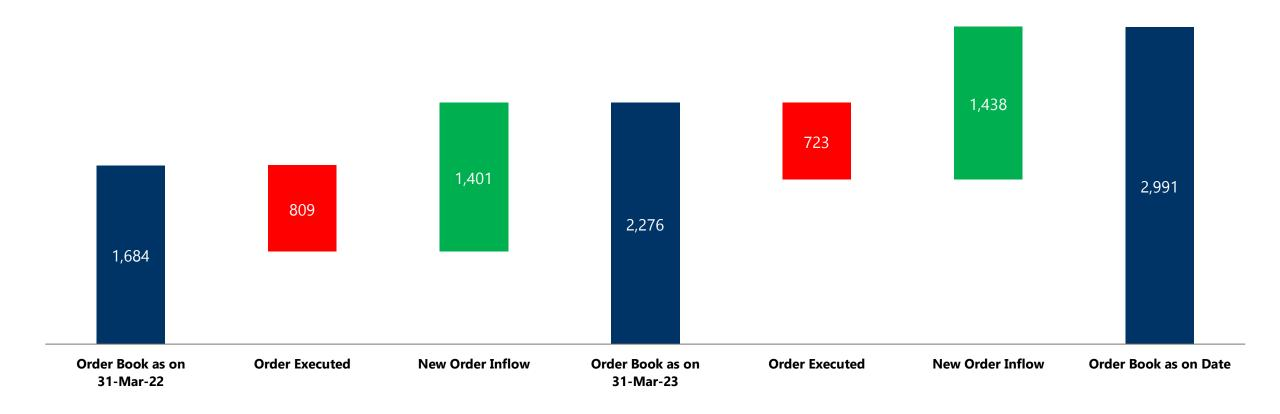
Execution in all contracts going on well with an average monthly run rate of approx Rs 85 Cr

Concrete Sleepers: Rs 229Cr

New Order inflow in Africa and Indian operations as well. New orders expected in Namibia associate shortly

Highest Ever Order Book of Rs 2,990.8 Cr





Robust Order Book of Rs 2,990.8Cr, forming ~3.67 times FY23 Revenue, provides growth visibility

Key Major Projects Contributing to Revenue



Segment	Scope of Work	Client	City/State	Value (Rs Cr)
	Construction of new 4 lane Prayagraj Southern Bypass	NHAI	Prayagraj, UP	739
	Construction of Bridges for Mathura – Jhansi 3 rd Line	RVNL	Rajasthan & UP	714
	Construction of Viaduct, Major Bridges for New BG Line Mau – Tarighat near Gazipur	RVNL	Ghazipur, UP	662
Infrastructure	Construction of Rail Flyover between Prayagraj – Bamhrauli under North Central Railway	NCR	Prayagraj, UP	272
	Construction of 4 Iane Raniganj Bypass	MORTH	Paschim Bardhaman, West Bengal	267
	Construction of Cable Stay Bridge over Byculla Railway Station	MRIDCL	Mumbai, Maharashtra	216
	Construction of New Bridge between Monigram – Nimtita of Eastern Railway	Eastern Railway	West Bengal	182
	Manufacture of PY Sleepers in Ghana	RMS Concrete Ltd	Ghana	123
Concrete	Manufacture and Supply of Wider PSC Sleepers	Eastern Railway	India	64
Sleeper	Manufacture and Supply of PY Sleepers in South Africa	Transnet Freight Rail	South Africa	24
	Manufacture and Supply of 1 in 12 Turnout Sleepers	Eastern Railway	India	13

Company Overview



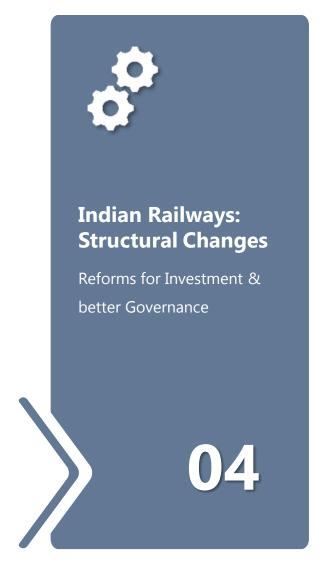
Key Strengths











Executive Summary





The largest single order in GPT's history, valued at **Rs. 739 Cr** from the NHAI for construction of new 4 lane Prayagraj Southern Bypass in Uttar Pradesh under EPC mode.



The company has declared a second Interim Dividend @ **Re 1 per share**. The Record Date for the same has been fixed on 9th February, 2024. The total dividend declared for the year till date is Rs 2 per share.

Order execution continued its strong momentum during Q3FY24, from key contracts, leading to significantly higher revenues growth.



One of the only concrete sleeper manufacturer from India present internationally and have presence in India, South Africa, Namibia and Ghana.



A Railway Focused Infrastructure Company...



Premier Infrastructure Company

Engaged in Civil Construction and Concrete Sleeper manufacturing for Railways

Execution Capabilities

With ~40 years of experience, GPT has developed Strong Project Execution Proficiency across the Value Chain

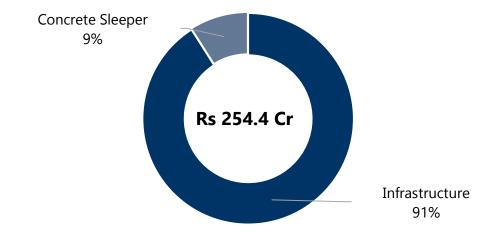
Healthy Financials (Q3FY24)

Consolidated Revenue – Rs 254.4 Cr; EBITDA margin –11.9%; PAT - Rs 14.9 Cr; Order Book ~Rs 2,990.8 Cr

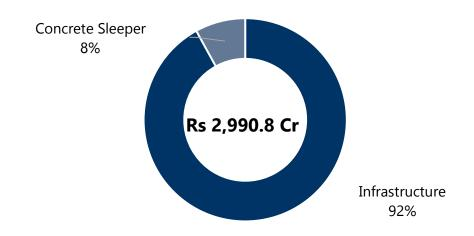
Marquee Clientele

Indian Railways, MORTH, Ircon, NHAI, Rail Vikas Nigam Limited, Rites, MRIDCL, Transnet

Revenue Mix: Q3FY24



Order Book Mix: 9MFY24



...Having Presence in two Business Segments:



Infrastructure



Commenced in the year 2004

Bridge construction and Industrial Infrastructure

Order-book of **Rs 2,761.8 Cr** (9MFY24)

Concrete Sleepers



Commenced in the year 1982

Monoblock and Pre-Stressed Concrete Sleepers

Order-book of **Rs 229 Cr** (9MFY24)

Infrastructure





Roads, bridges & Highways

Construction of bridges elevated metro structures and concrete pavement for airports.

Steel Bridges

Building of mega bridges with super steel structures across various terrains.



Railway Tracks

Gauge Conversion of railway tracks including earthwork, blanketing, and track lining.

Industrial

Construction of railway sidings, merry-go-round railways, roads, industrial parks, factories, etc.

Concrete Sleepers



Among the Pioneers...

...For manufacturing Concrete Sleepers for mainlines, curves, bridges, level crossings, and points & crossings.

...Well Experience

Manufactured more than 15 Million concrete sleepers for Indian Railways, IRCON, RITES, SAIL, NTPC, Tata Steel, DVC, etc.





Capacity

Manufacturing capacity of 2 Mn units across India & Africa

Testing

Ghana factory sleepers sent to University of Munich for testing.

Global Presence

Addressing orders from Bangladesh, Sri Lanka, Myanmar and actively involved in exporting to Ghana and South Africa.



Board Of Directors





Dwarika Prasad Tantia Chairman





More than 50 years of infrastructure sector experience; leads the Company's growth and Group CSR initiatives; sets the mission and vision for the Group as the Group and family head; Honorary Consul of Ghana in Kolkata.



Kashi Prasad Khandelwal Independent Director





More than four decades of experience as a Chartered Accountant & expertise in Audit, Accounting, Direct and Indirect Tax, Corporate law matters. Chairman of Audit Committee and a member of Nomination & Remuneration Committee: holds a Certificate of Practice from Institute of Chartered Accountants of India



Shree Gopal Tantia Managing Director





More than 40 years of experience in the infrastructure sector; heads the Group's EPC business with strong client relationships and project execution capabilities; oversees customer relationships.



Shankar Jyoti Deb Independent Director







Expertise comprises design, engineering and the implementation of civil projects; member of the Audit Committee, Nomination & Remuneration Committee and Stakeholder's Relationship Committee; holds a B.Sc. & B.E. degree in Civil Engineering; attended a financial management programme at IIM - Calcutta.



Atul Tantia Executive Director & CFO



Received the degree in BS Economics with major in Finance from Wharton School and B.S. Engineering with major in Systems Engineering from University of Pennsylvania; navigates the Company's manufacturing, finance and accounting functions while managing relationships with lenders, investors and international customers.



Mamta Binani Independent Director





Possesses more than two decades of experience in the realms of corporate consultation and advisory; served as the President of the Institute of Company Secretaries of India in 2016; fellow member of the Institute of Company Secretaries of India and an Insolvency Professional; member of Audit & CSR Committee of the Board.



Vaibhay Tantia Director & COO



More than 50 years of infrastructure sector experience; leads the Company's growth and Group CSR initiatives; sets the mission and vision for the Group as the Group and family head; Honorary Consul of Ghana in Kolkata.



Sunil Patwari Independent Director



Chairman of the Nomination & Remuneration Committee; holds a PGDM degree from IIM Ahmedabad and an associate member of the Institute of Chartered Accountants of India; areas of expertise include business management, finance, taxation and accounts.





Chairman

Stakeholders Relationship Committee



Corporate Social Responsibility Committee



Nomination and Remuneration Committee



Executive Committee

Our Clientele



















































Annexure



Key Project Photographs





Ghazipur





Delhi

Majerhat



Ghana



South Africa

Profit & Loss – Standalone



Particulars (Rs Cr)	FY22	FY23	9MFY24
Revenue	669.0	790.0	702.0
Other income	5.6	7.2	11.2
Net Sales	674.6	797.2	713.2
Operating expenses	586.1	700.8	621.8
EBITDA	88.5	96.4	91.5
EBITDA Margin	13.1%	12.1%	13.0%
Depreciation	14.5	13.1	10.7
Interest	38.3	36.8	24.2
РВТ	35.7	46.5	56.5
Tax Expenses	11.5	11.9	14.5
PAT	24.3	34.6	42.0
PAT Margin	3.6%	4.3%	6.0%

Profit & Loss – Consolidated



Particulars (Rs Cr)	FY22	FY23	9MFY24
Revenue	674.5	809.1	723.3
Other income	3.8	4.6	5.3
Net Sales	678.4	813.7	728.6
Operating expenses	590.4	721.7	636.5
EBITDA	87.9	92.1	92.1
EBITDA Margin	13.0%	11.3%	12.7%
Depreciation	20.3	18.7	12.0
Interest	39.0	37.4	24.7
PBT	28.6	36.0	55.3
Tax Expenses	9.3	7.4	13.9
Share of JCE & Minority	5.0	2.9	0.3
PAT	24.3	31.4	41.7
PAT Margin	3.6%	3.9%	5.8%

Balance Sheet



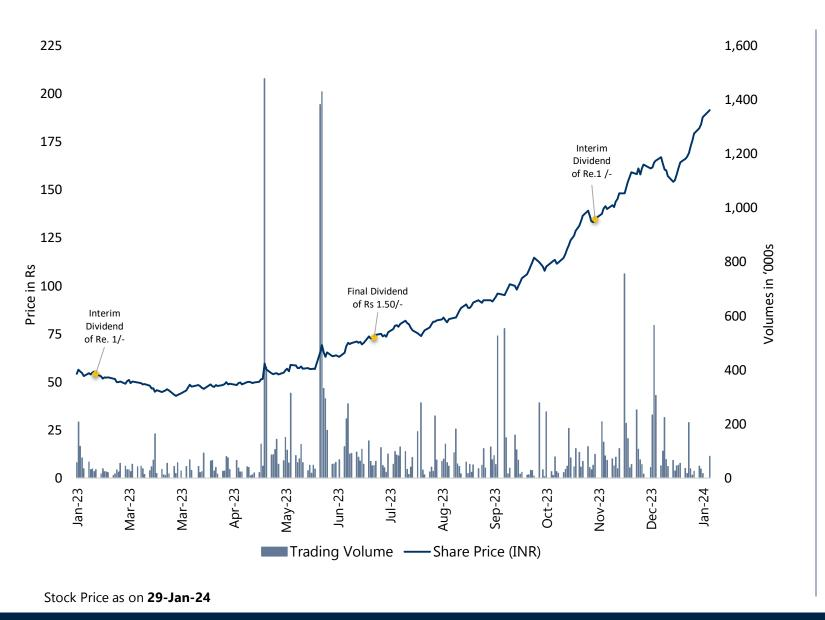
Death law	Stan	dalone	Conso	lidated
Particulars	Mar-23	Sep-23	Mar-23	Sep-23
Share Capital	58.2	58.2	58.2	58.2
Reserves	191.5	209.7	218.9	234.9
Shareholders' Funds	249.7	267.9	277.1	294.6
Minority Interest	-	-	0.1	1.6
Secured Loans	36.7	35.0	36.7	35.0
Trade payables	6.8	8.4	6.8	8.4
Long Term Provisions	5.2	5.2	5.2	5.2
Other liabilities	31.9	25.3	31.8	25.3
Total Non-Current Liabilities	80.6	74.0	80.6	74.0
Trade Payables	167.6	150.0	180.6	169.6
Other Current Liabilities	34.3	38.0	35.9	40.4
Short Term Borrowings	201.2	200.2	207.6	206.4
Total Current Liabilities	403.1	388.3	424.2	416.4
Total Equity & Liabilities	733.4	730.1	782.0	784.8

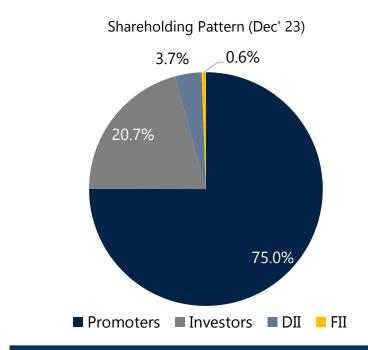
Particulars	Stand	dalone	Conso	lidated
raiticulais	Mar-23	Sep-23	Mar-23	Sep-23
Fixed Assets incl. CWIP	80.4	76.7	126.8	138.4
Investment	47.3	49.9	24.8	23.8
Other Non Current Assets	90.6	64.6	80.7	51.8
Total Non-Current Assets	210.8	191.2	232.3	214.0
Inventories	94.3	111.4	117.6	136.3
Trade Receivables	33.7	32.7	39.1	97.7
Cash and Bank	25.0	28.0	25.5	28.8
Short term Loans and Advances	1.7	2.3	1.7	1.4
Other Current Assets	367.8	364.5	365.7	306.5
Total Current Assets	522.6	539.0	549.7	570.8
Total Assets	733.4	730.1	782.0	784.8

^{*}Reduction in Working Capital Days and Trade Receivables and healthy Current Ratio

Stock Information







Stock Data (as on January 29, 2024)				
Ticker	533761 / GPTINFRA			
Market Cap	1,113 Cr			
Stock Price	191.4			
52 Week (High / Low)	191.4 / 42.6			
Share Outstanding	5,81,72,000			
Average Daily Volume (3M)	95,896			

Thank You



GPT Infraprojects Limited

CIN: L20103WB1980PLC032872

Mr. Atul Tantia, Executive Director & CFO atul@gptgroup.co.in

Ms. Mansi Mohta, EA to CFO mansi.m@gptgroup.co.in



Stellar IR Advisors Pvt. Ltd.

Ms. Pooja Sharma pooja.sharma@stellar-ir.com

Mr. Vishal Mehta vishal@stellar-ir.com