

Dixon Technologies (India) Limited

31st January, 2024

То	То
Secretary	Secretary
Listing Department	Listing Department
BSE Limited	National Stock Exchange of India Limited
Department of Corporate Services	Exchange Plaza, Bandra Kurla Complex
Phiroze Jeejeebhoy Towers,	Mumbai – 400 051
Dalal Street, Mumbai – 400 001	
Scrip Code – 540699	Scrip Code - DIXON
ISIN: INE935N01020	ISIN: INE935N01020

Dear Sir/Madam,

Sub: Outcome of Board Meeting

In furtherance to our intimation dated 23rd January, 2024, we hereby inform you that the Board at its Meeting held today i.e. Wednesday, 31st January, 2024, inter-alia considered and approved, the Un-Audited Financial Results (Standalone and Consolidated) of the Company for the Quarter and Nine Months ended 31st December, 2023.

Following are the key highlights on consolidated basis:

Particulars	Quarter ende	Quarter ended 31.12.2023		Nine Months ended 31.12.2023	
	Amount (In Rs. Lakhs)	Up/ Down (↑/↓)	Amount (In Rs. Lakhs)	Up/Down (个/↓)	to the period of r
Revenue from Operations	. ,	100 % 个	13,03,293	43 % 个	ared ing s yea
EBIDTA	18,671	64 % 🛧	52,106	45 % 个	
PBT	12,574	80 % 🛧	36,432	56 % 个	comp espone previo
PAT	9,707	87 % 个	27,762	60 % 个	As corr the

The detailed format of the Un-Audited Financial Results (Standalone and Consolidated) together with the Limited Review Report is enclosed for your records. A copy of the same is also being uploaded on the Company's Website at www.dixoninfo.com.

Further, an extract of the aforestated Financial Results shall be published in newspaper in the manner as prescribed under SEBI (Listing Obligations and Disclosure Requirements) Regulations, 2015.

Time of Commencement of Board Meeting: 02:30 PM (IST) Time of Conclusion of Board Meeting: 03:50 PM (IST)

You are kindly requested to take the aforesaid on your records.

Thanking You,

For DIXON TECHNOLOGIES (INDIA) LIMITED

Ashish Kumar Chief Legal Counsel & Group Company Secretary

2nd floor, 51-52, Sector 18, Phase IV, Udyog Vihar, Gurugram, Haryana 122016, India

Tel: +91 124 481 4444

LIMITED REVIEW REPORT ON UNAUDITED STANDALONE FINANCIAL RESULTS FOR THE QUARTER AND NINE MONTHS ENDED 31 DECEMBER, 2023

To the Board of Directors of DIXON TECHNOLOGIES (INDIA) LIMITED

- 1. We have reviewed the accompanying statement of unaudited standalone financial results of DIXON TECHNOLOGIES (INDIA) LIMITED ("the Company") for the quarter ended 31 December, 2023 and year to date results for the period 1 April, 2023 to 31 December, 2023 ("the Statement"), being submitted by the Company pursuant to the requirements of Regulation 33 of the Securities and Exchange Board of India ("the SEBI") (Listing Obligations and Disclosure Requirements) Regulations, 2015, as amended. This Statement which is the responsibility of the Company's Management and approved by the Board of Directors, has been prepared in accordance with the recognition and measurement principles laid down in Indian Accounting Standard 34 'Interim Financial Reporting' ('Ind AS 34'), prescribed under Section 133 of the Companies Act, 2013 ("the Act") read with relevant Rules issued thereunder; and other accounting principles generally accepted in India. Our responsibility is to express a conclusion on the Statement based on our review.
- 2. We conducted our review of the Statement in accordance with the Standard on Review Engagements (SRE) 2410, 'Review of Interim Financial Information Performed by the Independent Auditor of the Entity', issued by the Institute of Chartered Accountants of India. A review of interim financial information consists of making inquiries, primarily of persons responsible for financial and accounting matters, and applying analytical and other review procedures. A review is substantially less in scope than an audit conducted in accordance with Standards on Auditing and consequently does not enable us to obtain assurance that we would become aware of all significant matters that might be identified in an audit. Accordingly, we do not express an audit opinion.
- 3. Based on our review conducted as above, nothing has come to our attention that causes us to believe that the accompanying Statement, prepared in accordance with the recognition and measurement principles laid down in the aforesaid Ind AS and other accounting principles generally accepted in India, has not disclosed the information required to be disclosed in terms of Regulation 33 of the SEBI (Listing Obligations and Disclosure Requirements) Regulations, 2015, as amended, including the manner in which it is to be disclosed, or that it contains any material misstatement.

For **S.N. Dhawan & Co LLP** Chartered Accountants Firm Registration No.: 000050N/N500045

Vinesh Jain Partner Membership No.: 087701 UDIN No.: 24087701BKDANF3597

Place: Noida Date: 31 January, 2024



DIXON TECHNOLOGIES (INDIA) LIMITED REGISTERED OFFICE B14 & 15,PHASE II, NOIDA UTTAR PRADESH-201305

CIN: L32101UP1993PLC066581, Website: www.dixoninfo.com STATEMENT OF UNAUDITED STANDALONE FINANCIAL RESULTS FOR THE QUARTER AND NINE MONTHS ENDED 31 DECEMBER, 2023

S.No.	Particulars		Quarter Ended		Nine Mont	ths Ended	Year Ended	
		31-Dec-23	30-Sep-23	31-Dec-22	31-Dec-23	31-Dec-22	31-Mar-23	
		Unaudited	Unaudited	Unaudited	Unaudited	Unaudited	Audited	
1	Revenue from operations	1,44,147	2,07,258	1,53,281	5,02,300	5,33,009	6,99,740	
2	Other income	945	847	969	2,549	1,435	1,847	
3	Total income (1+2)	1,45,092	2,08,105	1,54,250	5,04,849	5,34,444	7,01,587	
4	Expenses							
	a) Cost of materials consumed	1,15,195	1,92,930	1,28,961	4,44,416	4,73,019	6,15,095	
	 b) Changes in inventories of finished goods, work-in-progress and stock-in-trade 	11,735	(7,526)	5,337	(8)	498	2,830	
	c) Employees benefits expense	4,789	5,441	4,741	14,760	13,936	18,382	
	d) Finance costs	1,242	908	920	3,177	2,547	3,622	
	e) Depreciation and amortisation expense	1,627	1,527	1,373	4,730	4,024	5,761	
	f) Other expenses	5,812	7,032	6,350	18,812	20,909	27,372	
	Total expenses	1,40,400	2,00,312	1,47,682	4,85,887	5,14,933	6,73,062	
5	Profit before exceptional items and tax (3-4)	4,692	7,793	6,568	18,962	19,511	28,525	
	Exceptional items	-	-	-	-	-		
6	Profit before tax	4,692	7,793	6,568	18,962	19,511	28,525	
7	Tax expenses (Net)							
	a) Current tax	1,084	2,010	1,566	4,814	4,829	7,036	
	b) Deferred tax	(247)	58	124	(227)	(2)	369	
	c) Income tax related to earlier years	153	-	-	153	-	5	
	Total tax expenses	990	2,068	1,690	4,740	4,827	7,410	
8	Net Profit for the period/year (6-7)	3,702	5,725	4,878	14,222	14,684	21,115	
9	Other Comprehensive Income ('OCI')							
	a) Items that will not be reclassified to Profit or Loss	(17)	(16)	(4)	(50)	(11)	(66)	
	b) Income tax relating to items that will not be reclassified to profit	4	5	1	13	3	16	
	or loss							
	Total Other Comprehensive Income	(13)	(11)	(3)	(37)	(8)	(50)	
10	Total Comprehensive Income (8+9)	3,689	5,714	4,875	14,185	14,676	21,065	
11	Paid-up equity share capital (Face value per share Rs. 2 /-)	1,196	1,191	1,191	1,196	1,191	1,191	
12	Other equity excluding revaluation reserve						1,15,449	
13	Earning per share (EPS)							
	(Nominal value of Rs. 2/- each) (not annualised)							
	(a) Basic (Rs.)	6.21	9.61	8.22	23.86	24.73	35.53	
	(b) Diluted (Rs.)	6.18	9.58	8.15	23.75	24.55	35.27	

Notes:

1 These standalone financial results have been prepared in accordance with Indian Accounting Standards (Ind-AS) as prescribed under section 133 of Companies Act, 2013 read with Rule 3 of the companies (Indian Accounting Standards) Rules 2015 and relevant amendment thereafter.

2 The above standalone financial results have been reviewed by the Audit Committee and approved by the Board of Directors in their respective meetings held on 31 January, 2024.

3 During the period, Dixon Infotech Private Limited and Dixtel Infocom Private Limited has been incorporated, as wholly owned subsidiary of new papara.

4 The Chief Operating Decision Maker ('CODM') comprises of the Board of Directors, Vice chairman cum Managing Director and Chief Financial Officer which examines the Company's performance on the basis of single operating segment Electronics Goods; accordingly segment disclosure has not been made.

Place : Noida Date : 31.01.2024



DIXON Atul.B.Lall

Fo

Vice Chairman & Managing Pirector Director Identification Number : 00781436

S.N. Dhawan & CO LLP

Chartered Accountants

LIMITED REVIEW REPORT ON UNAUDITED CONSOLIDATED FINANCIAL RESULTS FOR THE QUARTER AND NINE MONTHS ENDED 31 DECEMBER, 2023

To the Board of Directors of DIXON TECHNOLOGIES (INDIA) LIMITED

- 1. We have reviewed the accompanying Statement of unaudited consolidated financial results of **DIXON TECHNOLOGIES (INDIA) LIMITED** ("the Parent") and its subsidiaries (the Parent and its subsidiaries together referred to as "the Group"), and its share of the net profit after tax and total comprehensive income of its jointly controlled entity for the quarter ended 31 December, 2023 and for the period from 01 April, 2023 to 31 December, 2023 ("the Statement"), being submitted by the Parent pursuant to the requirement of Regulation 33 of the Securities and Exchange Board of India ("the SEBI") (Listing Obligations and Disclosure Requirements) Regulations, 2015, as amended.
- 2. This Statement, which is the responsibility of the Parent's Management and approved by the Parent's Board of Directors, has been prepared in accordance with the recognition and measurement principles laid down in Indian Accounting Standard 34 'Interim Financial Reporting' ("Ind AS 34"), prescribed under Section 133 of the Companies Act, 2013, read with relevant rules issued thereunder, and other accounting principles generally accepted in India. Our responsibility is to express a conclusion on the Statement based on our review.
- 3. We conducted our review of the Statement in accordance with the Standard on Review Engagements (SRE) 2410, 'Review of Interim Financial Information Performed by the Independent Auditor of the Entity', issued by the Institute of Chartered Accountants of India. A review of interim financial information consists of making inquiries, primarily of persons responsible for financial and accounting matters, and applying analytical and other review procedures. A review is substantially less in scope than an audit conducted in accordance with Standards on Auditing and consequently does not enable us to obtain assurance that we would become aware of all significant matters that might be identified in an audit. Accordingly, we do not express an audit opinion.

We also performed procedures in accordance with the circular issued by the SEBI under Regulation 33 (8) of the SEBI (Listing Obligations and Disclosure Requirements) Regulations, 2015, as amended, to the extent applicable.

me of the Company	Relation	Percentage of ownership interest
Padget Electronics Private Limited	Subsidiary	100%
Dixon Global Private Limited	Subsidiary	100%
Dixon Electro Manufacturing Private Limited	Subsidiary	100%
Dixon Technologies Solutions Private Limited	Subsidiary	100%
Dixtel Communications Private Limited	Subsidiary	100%
Dixtel Infocom Private Limited	Subsidiary	100%
Dixon Infotech Private Limited	Subsidiary	100%
Califonix Tech and Manufacturing Private Limited	Subsidiary	50%
Dixon Electro Appliances Private Limited	Subsidiary	51%
Rexxam Dixon Electronics Private Limited	Joint venture	40%
AIL Dixon Technologies Private Limited	Joint venture	50%

4. The Statement includes the results of the following entities:



- 5. Based on our review conducted and procedures performed as stated in paragraph 3 above and based on the consideration of the review reports of the other auditors referred to in paragraph 6 below nothing has come to our attention that causes us to believe that the accompanying Statement, prepared in accordance with the recognition and measurement principles laid down in the aforesaid Ind AS and other accounting principles generally accepted in India, has not disclosed the information required to be disclosed in terms of Regulation 33 of the SEBI (Listing Obligations and Disclosure Requirements) Regulations, 2015, as amended, including the manner in which it is to be disclosed, or that it contains any material misstatement.
- 6. We did not review the interim financial results of two subsidiaries included in the Statement, whose interim financial results reflect total revenues of Rs. 2,96,476 lakhs and Rs. 6,91,759 lakhs, total net profit after tax of Rs. 4,890 lakhs and Rs. 9,738 lakhs and total comprehensive income of Rs. 4,890 lakhs and Rs. 9,738 lakhs, for the quarter ended 31 December, 2023 and for the period from 01 April 2023 to 31 December, 2023 respectively, as considered in the Statement. These interim financial results have been reviewed by other auditors whose reports have been furnished to us by the Management and our conclusion on the Statement, in so far as it relates to the amounts and disclosures included in respect of these subsidiaries, is based solely on the reports of the other auditors and the procedures performed by us as stated in paragraph 3 above.

Our conclusion on the Statement is not modified in respect of the above matter.

For **S.N. Dhawan & Co LLP** Chartered Accountants Firm Registration No.: 000050N/N500045

Vinesh Jain Partner Membership No.: 087701 UDIN No.: 24087701BKDANG6478

Place: Noida Date: 31 January, 2024



DIXON TECHNOLOGIES (INDIA) LIMITED REGISTERED OFFICE B14 & 15,PHASE II, NOIDA UTTAR PRADESH-201305 CIN: L32101UP1993PLC066581, Website: www.dixoninfo.com STATEMENT OF UNAUDITED CONSOLIDATED FINANCIAL RESULTS FOR THE QUARTER AND NINE MONTHS ENDED 31 DECEMBER, 2023

S No	Particulars		Quarter Ended		(Rupees in L Nine Mon	akhs unless oth	erwise stated) Year Ended	
3.110.	Facturals	31-Dec-23		31-Dec-22	31-Dec-23	31-Dec-22	31-Mar-23	
		Unaudited	30-Sep-23 Unaudited	Unaudited	Unaudited	Unaudited	Audited	
1	Revenue from operations	4,81,825	4,94,318	2,40,472	13,03,293	9,12,656	12,19,201	
2	Other income	232	72	282	589	379	561	
3	Total income (1+2)	4,82,057	4,94,390	2,40,754	13,03,882	9,13,035	12,19,762	
4	Expenses							
	a) Cost of materials consumed	4,34,533	4,57,965	2,00,907	11,92,740	8,28,250	11,01,517	
	b) Changes in inventories of finished goods, work-in-progress and stock-in-trade	4,642	(11,054)	13,000	(11,079)	(1,362)	557	
	c) Employees benefits expense	8,671	9,525	6,369	25,045	18,866	25,167	
	d) Finance costs	2,220	1,712	1,517	5,332	4,543	6,057	
	 e) Depreciation and amortisation expense 	4,070	3,644	2,901	11,085	8,218	11,463	
_	f) Other expenses	15,540	17,991	9,081	45,070	31,258	40,685	
	Total expenses	4,69,676	4,79,783	2,33,775	12,68,193	8,89,773	11,85,446	
5	Profit before share of profit/(loss) of Joint Venture, exceptional items and tax (3-4)	12,381	14,607	6,979	35,689	23,262	34,316	
6	Share of Profit/(Loss) of Joint Venture	193	247	69	743	3	162	
7	Profit before exceptional items and tax (5+6)	12,574	14,854	7,048	36,432	23,265	34,478	
	Exceptional items	-	-	-	-	-	-	
8	Profit before tax	12,574	14,854	7,048	36,432	23,265	34,478	
9	Tax expenses (Net)							
	a) Current tax	2,946	3,560	1,809	8,861	6,026	8,766	
	b) Deferred tax	(246)	(42)	82	(358)	(173)	269	
_	c) Income tax related to earlier years	167	-	(32)	167	(32)	(65)	
	Total tax expenses	2,867	3,518	1,859	8,670	5,821	8,970	
10	Net Profit for the period/year (8-9)	9,707	11,336	5,189	27,762	17,444	25,508	
11	Other Comprehensive Income ('OCI')							
	 a) Items that will not be reclassified to Profit or Loss b) Income tax relating to items that will not be reclassified to profit or loss 	(17) 4	(16) 5	(4) 1	(50) 13	(11) 3	(144) 16	
	c) Share of OCI in Joint Ventures (net)	-				-	-	
_	Total Other Comprehensive Income	(13)	(11)	(3)	(37)	(8)	(128)	
12	Total comprehensive income (10+11)	9,694	11,325	5,186	27,725	17,436	25,380	
13	Profit for the year attributable to							
	a) Owners of the Company	9,644	10,732	5,191	27,258	17,486	25,552	
	b) Non-controlling interests	63	604	(2)	504	(42)	(44)	
		9,707	11,336	5,189	27,762	17,444	25,508	
14	Other comprehensive income attributable to							
	a) Owners of the Company	(13)	(11)	(3)	(37)	(8)	(89)	
	b) Non-controlling interests	-	-	-	-	-	(39)	
		(13)	(11)	(3)	(37)	(8)	(128)	
15	Total comprehensive income attributable to	0.674	10 704	F 100	27.224	17.170	25.462	
	a) Owners of the Company b) Non-controlling interests	9,631 63	10,721 604	5,188 (2)	27,221 504	17,478 (42)	25,463	
	b) Non-concroning interests	9,694	11,325	5,186	27,725	17,436	(83)	
16	Paid-up equity share capital (Face value per share Rs.2/-)	1,196	1,191	1,191	1,196	1,191	1,191	
1000		1,196	1,191	1,191	1,190	1,191		
	Other equity excluding revaluation reserve		-	•			1,27,300	
18	Earning per share (EPS)							
	(Nominal value of Rs. 2/- each) (not annualised)	16.29	19.04	0 74	46 50	20.20	42.92	
	(a) Basic (Rs.)			8.74	46.58	29.38		
	(b) Diluted (Rs.)	16.21	18.96	8.67	46.37	29.16	42.62	

Notes:

These consolidated financial results have been prepared in accordance with Indian Accounting Standards (Ind-AS) as prescribed under section 133 of Companies Act, 2013 read with Rule 3 of the companies (Indian Accounting Standards) Rules 2015 and relevant amendment thereafter. 1

2 The above consolidated financial results have been reviewed by the Audit Committee and approved by the Board of Directors in their respective meetings held on 31 January, 2024.

3 During the period, Dixon Infotech Private Limited and Dixtel Infocom Private Limited has been incorporated, as wholly owned subsidiary of the holding Company.

4 The Chief Operating Decision Maker ('CODM') comprises of the Board of Directors, Vice chairman cum Managing Director ind Chief Financial Officer which examines the Group's performance on the basis of single operating segment Electronics Goods; accordingly segment disclosure has not been mad

Place : Noida Date : 31.01.2024

AWAN & C JGRAM GU ERED ACCOU

TECHNOLOGIES (INDIA) LIMITED r D ON n M ,

Atul.B.Lall Vice Chairman & Managing Director Director Identification Number : 00781436



Dixon® The brand behind brands

EARNINGS PRESENTATION Q3 & 9M, FY 23-24

Table of contents

Key highlights of Q3 & 9M, FY 23-24	3-4
Consolidated Results Summary	5
Segment Wise Analysis	6-10
Expenditure Analysis	11
Balance Sheet & Cash Flow	12-13
Key Financial Ratios	14





Key highlights – 9M, FY 23-24

Revenue *		EBITDA*	and s	EBITDA Margin	1	РВТ	
₹ 13 <i>,</i> 039	crs	₹ 521	crs	4.0%		₹ 364 cr	S
43% YoY		45% \	YoY	10 bps		56% YoY	
₹ 9,131 crs in 9I	. crs in 9M,FY23 ₹ 360 crs in 9M,FY23 3.9% in 9M,F		3.9% in 9M,FY23		₹ 233 crs in 9N	/ <i>I</i> ,FY23	
PBT Margin		PAT	and see	PAT Margin	A)	Free Cash Flow	Jan Star
2.8% 20 bps		₹278 60% `		2.1% 20 bps		₹ (145) c ₹114 crs in 9N	
2.6% in 9M,F	Y23	₹ 174 crs in	9M,FY23	1.9% in 9M,F	Y23		
Net Debt	R	ROCE%	Ĩ	ROE%	\$%	Net WC Days	Ø.
₹ 80 crs		35.6	5%	25.6%		(7) Days	5
₹ (77) crs in FY23		220 k	ops	320 bps		(5) days	
		33.4% in FY23		22.4% in FY23		(2) days in FY23	

Consolidated Results Summary

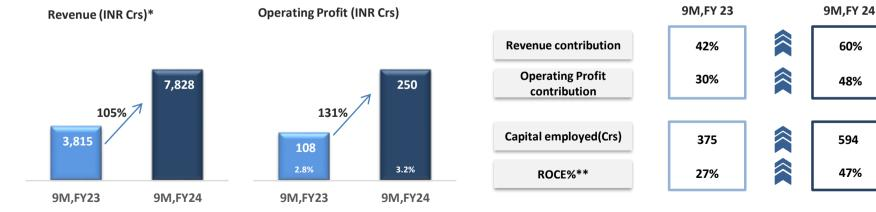
Particulars (INR Crs)	Q3, FY 23-24	Q3, FY 22-23	% Change	9M, FY 23-24	9M ,FY 22-23	% Change
Income	4,819	2,405	100%	13,033	9,127	43%
Expenses	4,634	2,294	102%	12,518	8,771	43%
Operating Profit	185	111	67%	515	356	45%
Operating Profit Margin	3.8%	4.6%	-0.8%	4.0%	3.9%	0.1%
Other Income	2	3	-33%	6	4	50%
EBITDA	187	114	64%	521	360	45%
EBITDA Margin	3.9%	4.7%	-0.8%	4.0%	3.9%	0.1%
Depreciation	41	30	37%	112	82	37%
EBIT	146	84	74%	409	278	47%
Finance Cost	22	15	47%	53	45	18%
PBT Before JV share	124	69	80%	356	233	53%
Share of Profit/(loss) of JV	2	1	100%	8	-	-
PBT After JV share	126	70	80%	364	233	56%
PBT Margin	2.6%	2.9%	-0.3%	2.8%	2.6%	0.2%
Тах	29	18	61%	86	59	46%
PAT before Controlling interest	97	52	87%	278	174	60%
PAT Margin	2.0%	2.2%	-0.2%	2.1%	1.9%	0.2%
Non-controlling interest	1	-	-	5	-	-
PAT after non Controlling interest	96	52	85%	273	174	57%
PAT Margin	2.0%	2.2%	-0.2%	2.1%	1.9%	0.2%

Mobile & EMS Division

Revenue (INR Crs)* **Operating Profit (INR Crs)** 251% 215% 14% 13% 104 3,214 2,819 93 915 3.3% 3.2% **O3.FY23** Q2,FY24 Q3,FY24 Q3,FY23 Q2,FY24 Q3,FY24 EMS Division revenue (Q3,FY24)



*Q3 FY24 Revenue includes :- Hearables & Wearables : INR 101 crs, Telecom : INR 182 crs, IT hardware : INR 1 crs

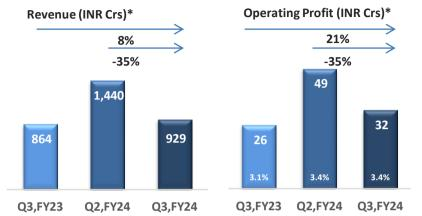



EMS Division revenue (9M,FY24)

*9M FY24 Revenue includes :- Hearables & Wearables : INR 675 crs, Telecom : INR 457 crs & IT Hardware : INR 139 crs

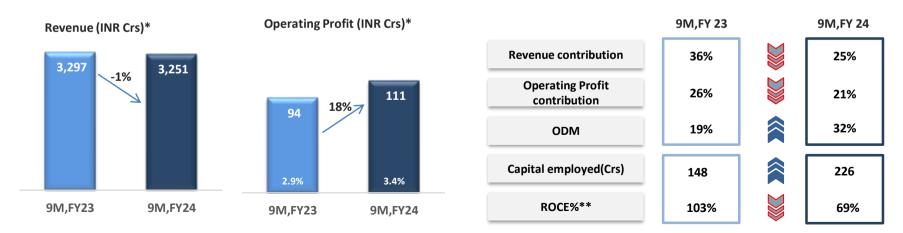
Consumer Electronics

Dixon





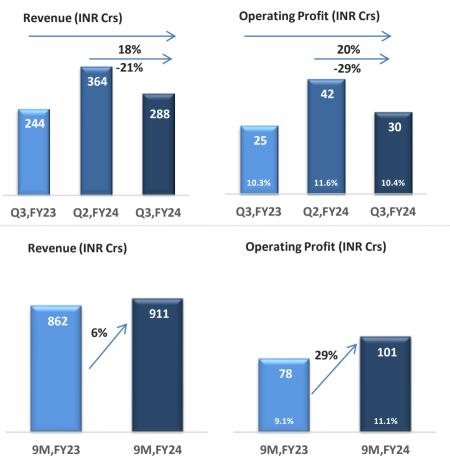
*Revenue & Operating Profit for Q3, FY 23 excluding AC PCBA is INR 795 crs & INR 25 crs respectively, adjusting this revenue growth is 17% & operating profit growth is 28%




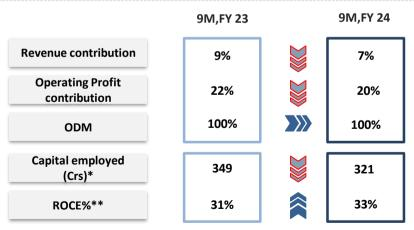
*Revenue & Operating Profit for 9M, FY 23 excluding AC PCBA is INR 3,078 crs & INR 89 crs respectively, adjusting this revenue growth is 6% & operating profit growth is 25% **ROCE = Trailing 12 Month EBIT/Average Capital Employed as on 31st Dec 23 & 31st Dec 22

7

Home appliances





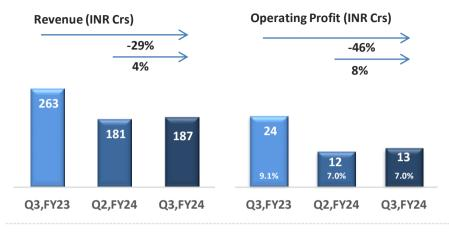


*Capital Employed in Fully Automatic Washing Machine is INR 145 Crs, excluding that ROCE for Semi Automatic Category is 56%

**ROCE = Trailing 12 Month EBIT/Average Capital Employed as on 31st Dec 23 & 31st Dec 22


Lighting Products

Revenue (INR Crs)

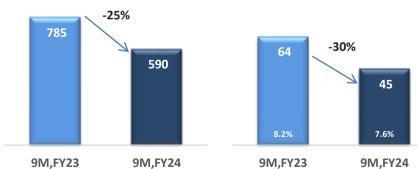


Operating Profit (INR Crs)

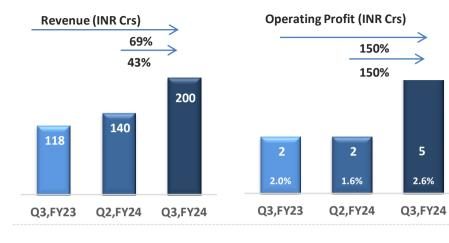
Q3,FY 23Q3,FY 24Revenue contribution11%4%Operating Profit
contribution22%7%ODM89%\$94%

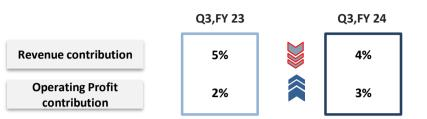


*ROCE = Trailing 12 Month EBIT/Average Capital Employed as on 31st Dec 23 & 31st Dec 22

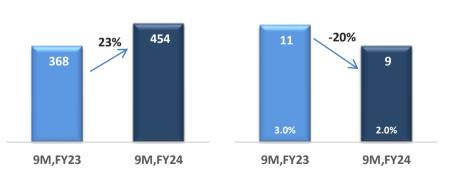


Security Systems (Dixon 50% share)

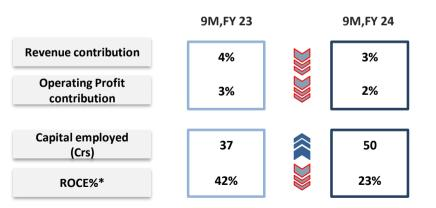




Revenue (INR Crs)



Operating Profit (INR Crs)



*ROCE = Trailing 12 Month EBIT/Average Capital Employed as on 31st Dec 23 & 31st Dec 22

Expenditure Analysis : Q3,FY 23-24 vs Q3,FY 22-23

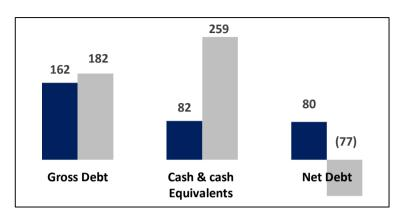
Particulars (As a % of operating revenues)	Q3, FY 23-24	Q3, FY 22-23	% Change
Cost of Material Consumed	91.1%	89.0%	2.1%
Employee benefit expenses	1.8%	2.6%	-0.8%
Finance Cost	0.5%	0.6%	-0.1%
Depreciation and Amortization Expense	0.8%	1.2%	-0.4%
Other expenses	3.2%	3.8%	-0.6%

Expenditure Analysis : 9M,FY 23-24 vs 9M,FY 22-23

Particulars (As a % of operating revenues)	9M, FY 23-24	9M, FY 22-23	% Change
Cost of Material Consumed	90.7%	90.6%	0.1%
Employee benefit expenses	1.9%	2.1%	-0.2%
Finance Cost	0.4%	0.5%	-0.1%
Depreciation and Amortization Expense	0.9%	0.9%	-
Other expenses	3.5%	3.4%	0.1%

Balance sheet

Particulars (INR crs)		31 st Dec '23	31 st Mar'23
Net Fixed Assets	(A)	1,643	1,115
Right-of-use asset	(B)	314	248
Other Non Current Assets	(C)	91	177
Current Assets			
Cash, Bank & ST Investments		82	259
Trade Receivables		2,006	1,715
Inventories		1,687	958
Other Current Assets		551	208
Total Current Assets		4,326	3,140
Less: Current Liabilities & Provisions		4,219	2,904
Net Current Assets	(D)	107	236
Total Assets (A+B+C+D)		2,155	1,776
Total Shareholder funds	(A)	1,593	1,285
Equity share capital		12	12
Other equity		1,581	1,273
Non Controlling Interest	(B)	27	(0.3)
Total Debt	(C)	162	182
Short Term Borrowings		115	145
Long Term Borrowings		47	37
Other Non Current Liabilities	(D)	373	309
Total Liabilities (A+B+C+D)		2,155	1,776



■ 31st Dec 2023 ■ 31st Mar 2023

Particulars	31 st Dec '23	31 st Mar '23
Gross Debt/Equity	0.10 x	0.14 x
Net Debt/Equity	0.05 x	(0.06) x

Cash Flow

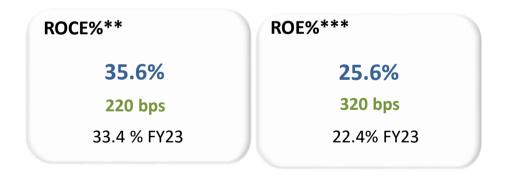
Particulars (INR crs)	9M, FY 23-24
Profit before tax	357
Depreciation & Amortization	111
Others (Net interest expenses, ESOP expenses etc.)	62
Working capital change	(152)
Taxes Paid	(82)
Cash Flow from Operating Activities (A)	296
Capital expenditure	(441)
Other (Sales/Purchase of Investment & Other bank balance etc.)	40
Cash Flow from Investing Activities (B)	(401)
Interest Paid	(65)
Contribution received from Non-controlling Interest	22
Proceeds from issue of shares	45
Repayment of Non current borrowings	(18)
Repayment of current borrowings	(3)
Dividend paid	(18)
Cash Flow from Financing Activities (C)	(37)
Net Change in Cash & Cash Equivalents D = (A+B+C)	(142)
Opening Cash & Cash Equivalents (E)	217
Closing Cash & Cash Equivalents (D+E)	75

Key Financial Ratios

Dixon

Inventory Days	Debtors Days	Creditors Days	Net WC Days*
29	37	73	(7)
2 days	(11) days	(4) days	(5) days
27 in FY23	48 in FY23	77 in FY23	(2) in FY23

* Working capital days calculated on the quarterly basis



****ROCE =** EBIT/ Average Capital employed based on the Capital employed as on 31st Dec, 23 & 31st Dec, 22 *****ROE =** PAT / Average Shareholder Funds based on the Shareholder Funds as on 31st Dec, 23 & 31st Dec, 22



