

WLL/SEC/2024 April 25, 2024

BSE Limited	National Stock Exchange of India Limited					
Department of Corporate Services,	Listing Compliance Department					
SP. J. Towers, Dalal Street,	Exchange Plaza, Bandra-Kurla Complex,					
Mumbai – 400 001	Bandra (E), Mumbai – 400 051					
(Scrip Code-514162)	(Symbol: WELSPUNLIV)					

Dear Sirs/ Madam,

Subject: Disclosure of information pursuant to Regulation 30 read with Part A of Schedule III of the SEBI (Listing Obligations and Disclosure Requirements) Regulations, 2015.

In compliance with Regulation 30 read with Part A of Schedule III of the SEBI (Listing Obligations and Disclosure Requirements) Regulations, 2015 and the Company's Code of Practices and Procedure for Fair Disclosure of Unpublished Price Sensitive Information, kindly find attached Earnings Presentation, inter alia, on audited financial results of the Company for the quarter and year ended March 31, 2024. Please take the same on record.

Thank you,

For Welspun Living Limited

(Formerly known as Welspun India Limited)

Shashikant Thorat Company Secretary ICSI Membership No.: FCS-6505

Enclosed: Earnings Presentation as mentioned above

Welspun Living Limited (Formerly known as Welspun India Limited)

Welspun House, 6th Floor, Kamala City, Senapati Bapat Marg, Lower Parel (W), Mumbai 400013. India T: +91 22 6613 6000 / 2490 8000 | F: +91 22 2490 8020 E-mail: companysecretary_wil@welspun.com | Website: www.welspunliving.com

Registered Address: Welspun City, Village Versamedi, Taluka Anjar, District Kutch, Gujarat 370 110. India T: +91 28 3666 1111 | F: +91 28 3627 9010

Works: Survey No. 76, Village Morai, Vapi, District Valsad, Gujarat 396 191. India T: +91 26 0243 7437 | F: +91 26 0224 37088

Corporate Identity Number: L17110GJ1985PLC033271



Earnings Presentation Welspun Living Limited

Home Textile | Advance Textile | Flooring

Q4 FY24 April 2024

NSE/BSE: WELSPUNLIV Bloomberg: WLSI:IN Reuters: WLSP.NS





Inside this Presentation

Executive Summary	03
Management Commentary	04
Awards & Recognition	05
Global Presence	06
Key Highlights	07
Quarterly summary	08
FY24 summary	09
Operational Highlights	13
Quarterly Segment Results	17
Profit & Loss Summary	19
Financial Statements Summary	20
ESG at Welspun	22
Share Holding Summary	25
Annexures	28

WELSPUN LIVING - GLOBAL HOME TEXTILES LEADER













fast-growing market





esc Focused organization with well-defined principles, roadmap and targets









Diversified Brand & License Portfolio



Strong Emerging Businesses:

- Flooring Solutions disrupting the world of flooring
- Advanced Textiles dealing with innovative product applications







Thought leader

Tamper-proof Blockchain platform for state-of-theart transparency for All Fibers & All Product Categories



A certified woman owned business

with >25% women in a 24,000+ strong workforce

Welspun LIVING

Welspun Living Ltd (WLL), part of \$3.6 bn Welspun Group, is a global leader in the Home Textiles landscape. With a strong global distribution network and world-class vertically-integrated manufacturing facilities located in India, Welspun is strategic partners with top global retailers.

WLL is differentiated by its strategy based on Branding, Innovation and Sustainability.

MANAGEMENT COMMENTARY

99

"It is with great pride that we share that the company has achieved its highest ever quarterly and yearly revenues in Q4 and FY24, with a massive growth of 19% in the quarter & 20% yearly with sustainable EBITDA of 15.4% for FY24, growing by 73% over last year. Our ROCE has improved to 14.6% from 5.7% LY. Our strive to achieve excellence in every sphere of our activities has seen Welspun Living being recognised and certified as a 'Great place to work' by GPTW Certification agency, with the company being rated amongst the top 100 companies in India in all parameters.

We are delighted to see our Flooring Business flourishing further with highest yearly revenues of ₹927 cr, growing by 31%. All our Emerging business, which are pillars of our future growth, are continuing to excel and grew 16% in FY 24.

Our Domestic Retail business has shown resilience in the face of subdued retail market sentiments during the year. Brand 'Welspun' strengthened its leadership position in the country with presence in 600+ towns and 20,000+ stores and achieving highest ever revenues in FY24.

We are happy to inform that Dow Jones Sustainability Index (DJSI) ESG rating done for 2023-24, WLL has secured a score of 66, which puts us among the top 3 percentile of the Home Textile Companies globally, reiterating our leadership in sustainable practices and corporate governance."



AWARDS & RECOGNITION





Welspun Living Limited has been certified as a Great Place to Work!



Won "Supplier of the year" award 2023 from JYSK



Best Managed Company by Deloitte – won in 2 years in a row



Won GOLD Vision Awards in LACP's AR Competition for FY23



Honored with Federation of Indian Export Org. (FIEO) Export Excellence Award



Platinum Award by Apex India Foundation Award'23 for Excellence in Corporate Ethics in textile sector



Brand Welspun wins Prestigious Brand of Asia award (textile) out of 50 brands selected from various domains



WLL as the 'Most Preferred Workplace of 2023-24' by Team Marksmen Network



Highest Exports 2010- 2021

Platinum award for Highest global exports. Winning for 11 years in a row

Feathrs in our cap



Ms. Dipali Goenka featured among the list of 2024 CNBC's Changemakers: Women transforming business



Ms. Dipali Goenka featured amongst the most influential women 2024 by Business World under Industry Captains Category

Setting Industry Benchmarks: Welspun Living Limited Tops ESG Score Among Indian Textile Companies





Welspun Living Limited now moves into the top 3% of the companies globally in the sector.

and many more...

STRONG GLOBAL PRESENCE





KEY CUSTOMER PARTNERSHIP

North America Walmart COSTCO WHOLESALE MOCO'S KOHES amazon TIMOX JCPenne







WYNDHAM

HOTEL GROUP





















Dunelm









India









































KEY HIGHLIGHTS









Click the Icons to know more

- > Total Income
- Q4 → ₹ 26,167mn grew 19.2% YoY (Highest ever quarterly revenue)
- FY24 → ₹ 98,251 mn grew 19.6% YoY (Highest ever yearly revenue)
- Domestic Consumer Business in Q4 FY 24 grew by 12.2% YoY and stood at ₹ 1,382 mn and for FY 24 stood at ₹ 5,707 mn grew by 3.7% YoY
- Innovation Business grew by 75% YoY in Q4 FY 24 and grew by 65% in FY 24 YoY

- > EBITDA
- Q4 → ₹ 4,001 mn @ 15.3% grew 25.0% YoY
- FY24 → ₹ 15,147 mn @ 15.4% grew 73.3% YoY
- > Flooring Business
- Q4 → ₹ 2,129 mn @ EBITDA 8.6%
- FY24 → ₹ 9,269 mn @ EBITDA 8.3% (Highest ever yearly revenue grew by 31.4% YoY)
- Net Debt stood at ₹ 13,542 mn as on 31st March 2024, ₹ 1,801 Mn lower than ₹ 15,343 mn as on 31st March 2023



QUARTERLY HIGHLIGHTS



(₹ Million)

	Revenue 26,167	EBITDA 4,001	_{РВТ} 2,521	PAT 1,460	Cash Profit 4,296
Growth (YoY)	19.2%↑	25.0%↑	45.5% [↑]	16.4%↑	73.2%↑
Growth (QoQ)	6.6%	4.8%↑	5.2%↑	(17.4%)↓	56.5%↑
Margin (%)		15.3%	9.6%	5.6%	
Margin Expansion (Y-o-Y)		71 bps	174 bps	(13 bps)	
Margin Expansion (Q-o-Q)		(27 bps)	(13 bps)	(162 bps)	
EPS/CEPS				1.52	4.42

FY 24 HIGHLIGHTS



(₹ Million)


	Revenue	EBITDA	PBT	PAT	Cash Profit
	98,251	15,147	9,668	6,811	12,398
Growth (YoY)	19.6%↑	73.3%↑	220.3%↑	242.6% ↑	83.4%↑
Margin (%)		15.4%	9.8%	6.9%	
Margin Expansion (Y-o-Y)		478 bps	617 bps	451 bps	
EPS/CEPS				7.06	12.76

QUARTERLY HIGHLIGHTS



(₹ Million)

Particulars	31-Mar-24	31-Mar-23	31-Dec-23
Net Worth	45,158	40,878	43,795
Short Term Loans	15,665	12,342	15,187
Long Term Loans	9,540	11,162	9,852
Gross Debt	25,205	23,504	25,038
Cash & Cash Equiv.	11,663	8,161	9,622
Net Debt	13,542	15,343	15,416
Total Assets	95,500	86,501	94,229



SALES HIGHLIGHTS - CHANNEL WISE



(₹ Million)

Revenue		B2B		Branded [#]					
	Glob	pal*	Domestic	Glo	bal*	Domestic			
	Innovation	Innovation Others		Online	Offline	Online	Offline		
Q4 FY24 Sales Contribution (%)	6,902	9,100	1,309	495	3,918	10	1,255		
	<i>30%</i>	<i>40%</i>	<i>6%</i>	<i>2%</i>	<i>17%</i>	<i>0%</i>	<i>5%</i>		
Q3 FY24 Sales Contribution (%)	4,002	12,351	1,293	580	1,729	40	1,575		
	<i>19%</i>	<i>57%</i>	<i>6%</i>	<i>3%</i>	<i>8%</i>	<i>0%</i>	<i>7%</i>		
Q4 FY23 Sales Contribution (%)	3,934	9,222	1,394	1,088	2,353	17	1,111		
	<i>21%</i>	<i>48%</i>	<i>7%</i>	<i>6%</i>	<i>12%</i>	<i>0%</i>	<i>6%</i>		
Growth YoY (%)	75%	(1%)	(6%)	(55%)	<i>67%</i>	(42%)	13%		
FY24 Sales Contribution (%)	21,873	41,891	5,593	2,536	9,029	114	5,173		
	25%	<i>49%</i>	<i>6%</i>	<i>3%</i>	<i>10%</i>	<i>0%</i>	<i>6%</i>		
FY23 Sales Contribution (%)	13,235	37,420	4,970	3,841	6,942	109	4,945		
	<i>19%</i>	<i>52</i> %	7%	<i>5</i> %	10%	<i>0%</i>	7%		
Growth YoY (%)	65%	12%	13%	(34%)	<i>30%</i>	<i>5</i> %	<i>5</i> %		

Note:

*Non-Domestic

*Includes Innovation

Revenue excludes Other Operating Income welspunliving.com

65% YoY **Growth in innovation Business**

23% YoY **Growth in Global business**

SALES HIGHLIGHTS – BUSINESS WISE



(₹ Million)

Revenue		Home Texti	Flooring Business			
	HT - B2B	HT – Branded HT - E-Com Advanced Textiles			Flooring – B2B	Flooring – Branded
Q4 FY24 Sales Contribution (%)	14,660	4,728	505	1,215	1,440	445
	<i>64%</i>	<i>21%</i>	2%	<i>5%</i>	<i>6%</i>	<i>2%</i>
Q3 FY24 Sales Contribution (%)	14,729	2,909	620	1,234	1,685	395
	<i>68%</i>	<i>13%</i>	<i>3</i> %	<i>6%</i>	<i>8%</i>	<i>2%</i>
Q4 FY23 Sales Contribution (%)	12,502	3,138	1,105	838	1,211	326
	<i>65%</i>	<i>16%</i>	<i>6%</i>	<i>4%</i>	<i>6%</i>	<i>2</i> %
Growth YoY (%)	17%	<i>51%</i>	(54%)	<i>45%</i>	<i>19%</i>	<i>37</i> %
FY24 Sales Contribution (%)	58,111	12,800	2,650	4,492	6,770	1,388
	<i>67%</i>	<i>15%</i>	3%	5%	<i>8%</i>	<i>2%</i>
FY23 Sales Contribution (%)	47,310	10,643	3,950	3,472	4,844	1,244
	66%	<i>15%</i>	<i>6%</i>	5%	7%	<i>2</i> %
Growth YoY (%)	23%	<i>20%</i>	(33%)	<i>29%</i>	<i>40%</i>	<i>12%</i>

Note:

HT - Home Textile

HT-Branded includes sales from licensed brands Revenue excludes Other Operating Income1 34% YoY

Growth in Flooring Business

29% YoY

Growth in Advance Textiles

OPERATIONAL HIGHLIGHTS



Manufacturing Capacity & Utilization

	Particulars	UON	//	nual acity	Q4FY2	4	zation %)	Q3F	Y24	Utilization (%)	Q4FY23	Utilization (%)
	Bath Linen	MT	90,	000	19,87	7 8	8%	18,9	33	84%	14,948	66%
	Bed Linen	Mn m	trs 1(08	21.3	7	9%	16.	.0	59%	14.7	54%
Home Textile	Rugs & Car	pets Mn sq r	ntrs 12	2.0	2.3	7	6%	2.	6	87%	2.1	70%
lextile												
	Spunlace	MT	27,	729	4,018	3 5	8%	4,5	05	65%	2,811	41%
	Needle Pun	ch <i>MT</i>	3,0)26	401.0) 5	3%	370	0.0	49%	264	35%
	Wet Wipes	Mn Pa	cks 1(00	5.8	2.	3%	3.	8	15%	4.7	19%
Flooring	Particulars	UOM -	Annual Installed	Capacity Effect		Q4FY24	Utilisa (%		Q3FY24	Utilisation (%)	Q4FY23	Utilisation (%)
	Flooring	Mn sq mtrs	27	18	3	2.3	52	%	2.7	60%	1.5	34%

OPERATIONAL HIGHLIGHTS



Manufacturing Capacity & Utilization

	Particulars	UOI	И	Ann Capa		FYZ	24		zation %)	F۱	/23		ization (%)
	Bath Linen	MT	-	90,0	000	78,0	003	87	7%	56,	397	6	3%
	Bed Linen	Mn m	itrs	10	8	74	.5	69	9%	5	5.2	5	51%
Home Textile	Rugs & Car	pets Mn sq i	mtrs	12	.0	10.	.5	88	3%	7	2	6	0%
Textile													
	Spunlace	M7	MT		729	16,4	83	59	9%	10,	199	3	7%
	Needle Pun	ch <i>M</i> 7	MT		26	1,4	65	48	3%	1,1	109	3	7%
	Wet Wipes	Mn Pa	cks	100		2	1	2	1%	27	2.0	2	2%
	Particulars	UOM	<i>F</i>	Annual Capacit		ty		24	Utilisa		FY23	U	tilisation
Flooring	Tarticalars		Inst	talled	Effec	tive			' (%				(%)
	Flooring	Mn sq mtrs	2	27	18	3	10).1	56	%	5.7		34%

ENHANCING CAPACITY; TAPPING OPPORTUNITY



JACQUARD TOWEL FACILITY							
BROWNFIELD							
Location	Anjar						
Additional Capacity	6400 MTPA						
Additional Revenue Potential – FY 26	₹ 400 cr						
Operational	1 st November 2024						



- Increased Market penetration in Beach & Fashion Category
- Category Expansion in Kitchen and Bath robes to offer one stop solution
- Beach & Fashion Towels US Market \$3 bn

PILLOW	
GREENFIELD	
Location	Ohio (USA)
New Capacity	6.7 Mn Pillows
Revenue Potential – FY 27	US \$ 50 Mn
Operational	30 th September 2024



- 2nd most sold category after bath towels under Home Textile
- o 250 Mn units sold in 2022 est.
- US Market Sales roughly \$2.8 Bn in 2022
- o Projected growth to \$ 3.6 Bn by 2026
- Tapping nearshoring opportunities





(₹ Million)

Particulars	Q4FY24	Q4 FY23	YoY Change	Q3FY24	QoQ Change
Total Income	26,167	21,955	19.2%	24,539	6.6%
EBITDA	4,001	3,201	25.0%	3,819	4.8%
EBITDA Margin (%)	15.3%	14.6%	71 bps	15.6%	(27 bps)
Finance Cost	518	333	55.7%	419	23.6%
Depreciation	962	1,135	(15.2%)	1,004	(4.1%)
PBT	2,521	1,733	45.5%	2,396	5.2%
PAT (After Minority Interest)	1,460	1,254	16.4%	1,768	(17.4%)
PAT Margin	5.6%	5.7%	(13 bps)	7.2%	(162 bps)
Cash Profit^	4,296	2,481	73.2%	2,746	56.5%
EPS (₹) (Not Annualised)	1.52	1.28	18.8%	1.84	(17.4%)

Note

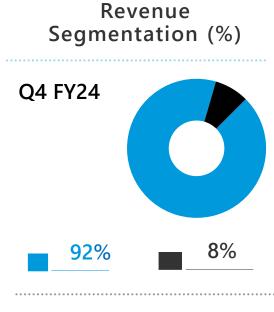
^{1. ^}Cash Profit = PBDT less Current Tax

QUARTERLY SEGMENT RESULTS

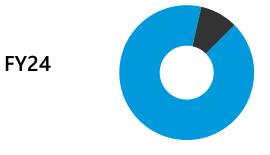


(₹ Million)

Particulars	Q4 FY24	Q4 FY23	YoY Change	Q3 FY24	QoQ Change	FY24	FY23	YoY Change
Home Textile								
Revenue	24,217	20,171	20.1%	22,514	7.6%	90,630	76,381	18.7%
EBITDA	3,640	2,930	24.2%	3,470	4.9%	13,827	7,984	73.2%
EBITDA Margin (%)	15.0%	14.5%	51 bps	15.4%	(38 bps)	15.3%	10.5%	480 bps







91%

Home Textile



9%





Summary of Financial Statements





(₹ Million)

Particulars	FY20	FY21	FY22	FY 23	FY 24
Total Income	68,362	74,080	93,773	82,151	98,251
Growth YoY* %	3.4%	8.4%	26.6%	(11.4%)	19.6%
EBITDA	13,098	14,198	14,246	8,739	15,147
EBITDA Margin	19.2%	19.2%	15.2%	10.6%	15.4%
Depreciation	4,811	4,536	4,205	4,421	3,945
Finance cost	1,777	1,975	1,313	1,299	1,534
PBT	6,944	7,686	8,728	3,019	9,668
PAT (After Minority Interest)	5,074	5,397	6,012	1,988	6,811
Cash Profit^	9,702	10,197	10,703	6,760	12,398
EPS (₹) (Not Annualised)	5.05	5.37	6.06	2.02	7.06

^{*} FY 22 numbers adjusted for ROSCTL of Q4 FY 21 of Rs.1050 Mn
^ Cash Profit = PBDT less Current Tax





(₹ Million)

Particulars	31-Mar-20	31-Mar-21	31-Mar-22	31-Mar-23	31-Mar-24
Net Worth	29,721	36,447	39,717	40,878	45,158
Short Term Loans	17,717	17,452	19,742	12,342	15,665
Long Term Loans	16,704	10,962	12,142	11,162	9,540
Gross Debt	34,421	28,414	31,884	23,504	25,205
Cash & Cash Equiv.	4,803	5,087	9,595	8,161	11,663
Net Debt	29,618	23,327	22,289	15,343	13,542
Capital Employed*	68,825	71,305	79,053	72,389	80,767
Net Fixed Assets (incl CWIP)^	38,105	38,042	39,881	37,777	36,737
Net Current Assets	21,828	24,536	24,839	23,135	27,450
Total Assets	83,103	86,778	94,368	86,501	95,500

Net Debt reduced by 54% in last 4 Years (FY20 to FY24)

Note

^{*}Capital Employed = Net worth + Gross Debt + Other long term liabilities | ^Net current assets does not include Cash & cash equivalents





		FY20	FY21	FY22	FY23	FY24
	Net Debt/Equity	1.00	0.64	0.56	0.38	0.30
Solvency	Net Debt/EBITDA	2.26	1.64	1.56	1.76	0.90
ratios	EBIT/Interest	4.66	4.89	7.65	3.32	7.30
Operational ratios	Current ratio	1.19	1.33	1.37	1.66	1.72
	Fixed asset turnover	1.77	1.93	2.33	2.14	2.63
	Total asset turnover	0.81	0.85	0.99	0.94	1.01
	Inventory days	83	88	78	89	78
	Debtor days	59	59	39	43	47
	Payable days	49	54	36	39	34
	Cash conversion cycle	93	93	80	93	91
Determent	ROE	16.1%	16.3%	15.8%	4.9%	15.8%
Return ratios	ROCE (Pre-tax) (TTM)	12.3%	13.8%	13.4%	5.7%	14.6%

Improving Key Ratios, Continuous Reduction in Net Debt

Note:

- ROCE = EBIT / Average Capital Employed & ROE = Net Profit / Average Net worth
- Total asset turnover = Sales/ (Fixed assets + Gross current assets)

WELSPUN ESG WAY: ENCOMPASSING ALL STAKEHOLDERS





Welspun is going through a major transformation where we are embedding <u>sustainability</u> and <u>circularity</u> in every realm of our value chain.

We are striving to be the absolute benchmark and global leader in the use of ESG framework and compliance to sustainable practices. Our social and philanthropic initiatives are run through Welspun Foundation and are centered around 3E's – Environment & Health, Education, Empowerment.

We have built a roadmap on Sustainability for WLL that enlists our goals under Sustainability till 2030.



Transparent Reporting of Welspun Living's performance across 170+ ESG (Environmental, Social & Governance) parameters



Click here for more details



Environmental

- Implemented ISO 14001
 Environmental Management
 Systems at both manufacturing sites
- Flagship facility is fresh water positive: 30 MLD sewage treatment plant enables use of treated sewage
- Utilizing biomass (Agri-Pellets) for steam generation
- Renewable power from CleanMax has started at Vapi from June'23.
- 30 MW solar power plant at Anjar commissioned
- 95% of critical Suppliers onboarded on Sedex for a transparent supply chain
- Acquired membership of UN Global Compact (UNGC)



Social

- Engaged with Cotton Farmers to grow sustainable Cotton (Better Cotton Initiative and Organic Cotton) in an initiative spread over 350 villages, impacting 26,000 farmers.
- Also initiated special program for ELS (Extra long staple) cotton with over 4000 framers enrolled.
- Focus on inclusion and gender diversity – large segment of women workers in Cut-&-Sew operations
- "SPUN" initiative: empowering women in rural communities earn livelihood by making handicraft goods from Factory textile scrap
- In FY 24, reached over 8 lacs community members.



Governance

- Board Committee on ESG
- Executive remuneration linked to ESG goals
- Initiated a broad Enterprise Risk Management framework
- ACCESS module in SAP to enable access of relevant data to authorized users
- Upgrading from ESG compass to a new AI enabled ESG monitoring & reporting tool 'Credibl'
- Robust Ethics framework in place
- Compliance management tool in place
- Innovation & intellectual property oriented culture reflected in 36 patents filled globally





 Welspun Living's Sustainability case study is now a part of a curriculum across universities in US, Canada, France, Europe and Taiwan."



- Welspun Living achieves highest score in DJSI CSA 2023 in Textile category in India and it stands amongst the top 3%tile textile companies globally. Score improved from 59 to 66
- Welspun Living's endeavour to keep ESG at the core of all operations has improved its sustainability rating to 11.3. The rating elevated WLL into TOP 10 of the 202 participating companies worldwide in the Sustainalytics rating.

Sustainalytics	DJSI ratings	Crisil ratings
SUSTAINALYTICS	Dow Jones Sustainability Indices In Collaboration with RobecoSAM	CRISIL An S&P Global Company
Score improved from 14.4 to 11.3 (June '23)	Score improved from 59 to 66 (Mar'24)	Score 64 – Strong (Jan'24)

FY24 – Environmental Impact



2,51,913+ acres



3,959 million

used in process

Liters of recycled water



Saved through energy conservation



Of cotton used from sustainable sources



5.155 tons

Recycled cotton reused in process

Social Impact –FY 24

cotton farming



Students reached ~188 K

Landbank of sustainable



 Livelihood Impact beneficiaries ~ 70 K



 Health Impact beneficiaries ~ 318 K



- 17 athletes supported
- Medals: 74

23

SUSTAINABILITY - PROGRESS AGAINST TARGETS



Aspects	FY 24	Goal 2025	Goal 2030
Carbon Neutral (measured as % RE)	10.4%	20% RE	100% RE
100% Sustainable Cotton	81%	50%	100%
Fresh Water Positive in Production operations	11.2KL/MT	5KL/MT	0KL/MT
Zero hazardous waste to Landfill (ETP chemical sludge)	62.8 MT	0 MT	0 MT
Impacting 1 million lives in CSV (YTD)	8,43,960	5,00,000	10,00,000
Farmers in Welspun sustainable farming project (YTD)	26,723	20,000	50,000



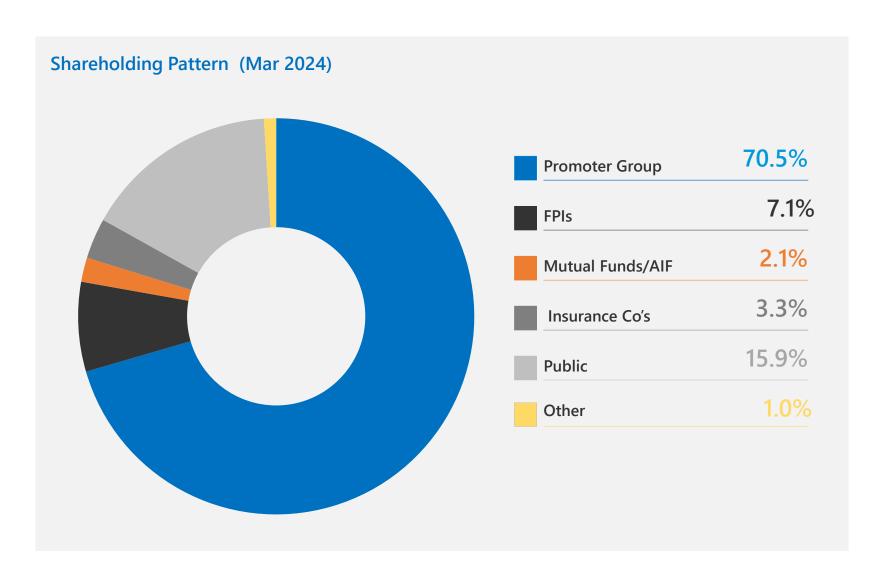






SHARE HOLDING SUMMARY





Top Institutional Shareholders
LIC of India
HSBC Mutual Fund
Aditya Birla Sunlife MF
Nippon Mutual Fund
Bank of India Mutual Fund

25

DISCLAIMER



The information contained in this presentation is provided by Welspun Living Limited (the "Company"), although care has been taken to ensure that the information in this presentation is accurate, and that the opinions expressed are fair and reasonable, the information is subject to change without notice, its accuracy, fairness or completeness is not guaranteed and has not been independently verified and no express or implied warranty is made thereto. You must make your own assessment of the relevance, accuracy and adequacy of the information contained in this presentation and must make such independent investigation as you may consider necessary or appropriate for such purpose. Neither the Company nor any of its directors assume any responsibility or liability for, the accuracy or completeness of, or any errors or omissions in, any information or opinions contained herein. Neither the Company nor any of its directors, officers, employees or affiliates nor any other person accepts any liability (in negligence, or otherwise) whatsoever for any loss howsoever arising from any use of this presentation or its contents or otherwise arising in connection therewith.

The statements contained in this document speak only as at the date as of which they are made, and the Company expressly disclaims any obligation or undertaking to supplement, amend or disseminate any updates or revisions to any statements contained herein to reflect any change in events, conditions or circumstances on which any such statements are based. By preparing this presentation, none of the Company, its management, and their respective advisers undertakes any obligation to provide the recipient with access to any additional information or to update this presentation or any additional information or to correct any inaccuracies in any such information which may become apparent. This document is for informational purposes and does not constitute or form part of a prospectus, a statement in lieu of a prospectus, an offering circular, offering memorandum, an advertisement, and should not be construed as an offer to sell or issue or the solicitation of an offer or an offer document to buy or acquire or sell securities of the Company or any of its subsidiaries or affiliates under the Companies Act, 2013, the Securities and Exchange Board of India (Issue of Capital and Disclosure Requirements) Regulations, 2009, both as amended, or any applicable law in India or as an inducement to enter into investment activity. No part of this document should be considered as a recommendation that any investor should subscribe to or purchase securities of the Company or any of its subsidiaries or affiliates and should not form the basis of, or be relied on in connection with, any contract or commitment or investment decision whatsoever. This document is not financial, legal, tax, investment or other product advice.

This presentation contains statements of future expectations and other forward-looking statements which involve risks and uncertainties. These statements include descriptions regarding the intent, belief or current expectations of the Company or its officers with respect to the consolidated results of operations and financial condition, and future events and plans of the Company. These statements can be recognized by the use of words such as "expects," "plans," "will," "estimates," or words of similar meaning. Such forward-looking statements are not guarantees of future performance and actual results, performances or events may differ from those in the forward-looking statements as a result of various factors and assumptions. You are cautioned not to place undue reliance on these forward looking statements, which are based on the current view of the management of the Company on future events. No assurance can be given that future events will occur, or that assumptions are correct. The Company does not assume any responsibility to amend, modify or revise any forward-looking statements, on the basis of any subsequent developments, information or events, or otherwise.

Any reference herein to "the Company" shall mean Welspun Living Limited, together with its consolidated subsidiaries.

Let's connect

For further details please contact

Mr. Sanjay Gupta President (Finance) & CFO **Welspun Living Limited** sanjay_gupta1@welspun.com

Mr. Salil Bawa **Group Head – Investor Relations** Salil_bawa@welspun.com

Connect with us:









Annexure:

Diversified Product Portfolio

Bedsheets

Dohars

Comforters

Pillow covers

OWNED BRANDS – DOMESTIC









Brand Positioning

- Premium
- Thoughtfulness

Mass



Presence

- 2.400+ outlets
- 380 towns
- 240 Shop in Shop locations
- 20,282+ outlets (9,112+ in 24)
- 600+ towns





BED LINEN

Door mats Yoga mats Bed side runner Grass mats

BATH LINEN



Towels Bath mats Bath robes

RUGS



FLOORING SOLUTIONS



Click & Lock tiles Carpet Tiles W2W carpets Greens



Early Success

- Leading brand on Myntra in home category
- Improved brand awareness
- Foray in mattress category with Yours'n'mine range
- #1 distributed Brand of HT in Home Linen in the country*
- Significant improvement in brand awareness

CURTAINS & UPHOLSTERY



Cushion cover Curtains Blinds Wall paper

MATTRESSES



Note: * As per 3rd party research

RETAIL JOURNEY



√ Campaign with Akshay Kumar



DOMESTIC CONSUMER BUSINESS BUILDUP



◆ Nielsen

Highest Distributed Brand in HT Share of shelf: >=15% MBO: >= 40% Large format



75% Districts Presence in ~500/640



Innovation:

- •2-in-1 Sheet
- Quik Dry Towel
- Wonderful sheet



Presence: 20k+ Outlets FY27 (e): 50,000 outlets



Most Visible Brand of Home Textile Branding in ~7k stores.



Make in India:

Highest Scale up in commercial & hospitality segment





Welspun's Quik Dry Towel ad wins Kantar's Global **Creative Effectiveness** Awards for its Messaging & relevance



Brand Welspun wins Prestigious Brand of Asia award (textile) out of 50 brands selected from various domains

Last mile technology implementation: SFA & DMS

High pitch campaigns with celebrities





Spontaneous awareness



30%





INNOVATION – OUR STRONG SUITE



37 Patented Technologies
Filed globally

WINNER 2nd time in a row

CLARIVATE SOUTH AND SOUTH EAST ASIA INNOVATION AWARD 2021



Welspun Living

has been recently recognized as the most 'Influential Innovators' at the Clarivate South and South East Asia Innovation Award 2021

Global Collaborations

with Top Universities, Technology Partners and Industry Associations

Key Innovations



HYGROCOTTON

Patented spinning technology makes towel softer loftier and sheet temperature regulating



Softer



Fluffier after wash



Temperature regulating



Thought leader

Collaboration With Tamper-proof
Blockchain platform for state-of-the-art
transparency for All Fibers & All Product
Categories



Building Trust



Digital Verification



Enhancing Transparency

Other Innovations



ORGANIC

 Wrinkle resist properties



NANOCORE

- Prevent Allergy& Asthma
- Chemical-free



DRYLON

- Ultra soft
- Dries super fast



CHARCOAL

- Odor-control
- Hygienic & Detoxifying



- Better Moisture Management
- Wrinkle-resistant

32