

#### Ref: VTTL/SEC/SE/2024-25

The General Manager – Listing, National Stock Exchange of India Ltd Plot No. C/1, G Block, Bandra – Kurla Complex, Bandra (E), MUMBAI – 400 051 PH: 022-26598235 May 09, 2024

The Manager Listing, BSE Ltd., Floor 25, P.J. Towers, Dalal Street, MUMBAI – 400 001 PH: 022-22721234

Dear Sir/Madam,

Sub: Regulation 30 of the Securities and Exchange Board of India (Listing Obligations and Disclosure Requirements) Regulation, 2015 – Presentation to be made to the Investors.

In pursuance of Regulation 30 of the Securities and Exchange Board of India (Listing Obligations and Disclosures Requirements) Regulations, 2015, please find attached, the Presentation on the Financial Results.

This is for your information and records.

Thank you, Yours truly, for V.S.T. Tillers Tractors Ltd,

Chinmaya Khatua Company Secretary M N0: 21759









# Investor Presentation 9th May 2024

Grow with us



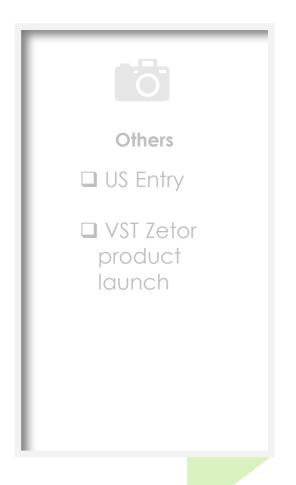
## **Safe Harbor**

Certain statements in this release concerning our future growth prospects, or our future financial or operating performance, are forward-looking statements intended to qualify for the 'safe harbor' under the Private Securities Litigation Reform Act of 1995, which involve a number of risks and uncertainties that could cause actual results or outcomes to differ materially from those in such forward-looking statements.

#### **Contents**







#### **KEY HIGHLIGHTS FOR FY 24**



# Net profit of Rs 121.51 Cr

Highest ever Net profit

EPS (basic) Rs 140.64 per share

Highest ever for any year

## Cash flow from operations Rs 48.61 Cr

Beter cash flow compared to previous year

## **Export of 1680 tractors**

Growth of 16% over last year

#### Sales Volume for SFM & Tractor – Q4



Product	Q4 FY 24	Q4 FY23	Growth %
Power Tiller	11,566	12,813	-10%
Tractor	960	1,349	-29%
Power Weeder	1,385	1,078	28%
Reaper	115	329	-65%

#### Profit & Loss Statement – Q4

(Rs. Cr)



Particular	Q4 FY24	Q4 FY23
Revenue from Operations	273.44	322.61
Total Expenses	233.61	268.06
EBITDA	50.22	59.78
EBITDA %	17.69%	18.23%
Operational EBITDA	39.83	54.55
Operational EBITDA %	14.57%	16.91%
PBT	43.03	52.58
PBT %	15.16%	16.04%
PAT	35.12	40.15
PAT %	12.37%	12.25%

#### Sales Volume for SFM & Tractor - FY 24



Product	FY 24	FY23	Growth %
Power Tiller	36,480	38,249	-5%
Tractor	5,388	6,874	-22%
Power Weeder	4,567	3,392	35%
Reaper	1,964	1,434	37%

#### Profit & Loss Statement - FY24

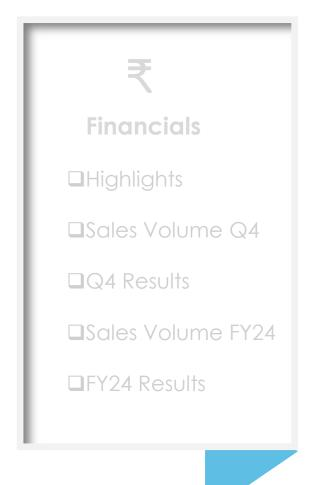
(Rs. Cr)

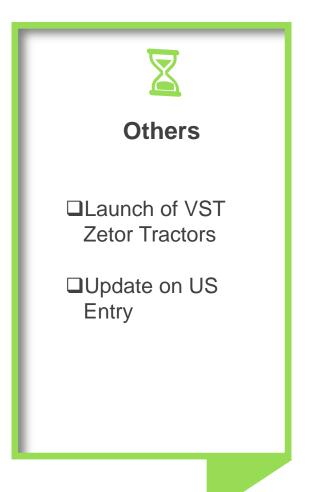


Particular	FY24	FY23
Revenue from Operations	968.05	1006.43
Total Expenses	843.86	879.22
EBITDA	184.77	152.16
EBITDA %	17.96%	14.75%
Operational EBITDA	124.19	127.21
Operational EBITDA %	12.83%	12.64%
PBT	155.61	123.95
PBT %	15.13%	12.02%
PAT	121.51	92.37
PAT %	11.81%	8.96%

#### **Contents**















Launched 3 models: VST ZETOR 5011, 4511, 4211

in the 41-50 HP segment

### **US Entry**



- 1. The Company has on April 25, 2024 incorporated a Wholly Owned Subsidiary in the name of VST Americas Inc in the United States, to inter-alia assist the Company in augmenting the growth opportunities by catering to the needs of the US market in tractor and farm machineries segment.
- 2. Further, VST Americas INC, a Wholly Owned Subsidiary of the Company has on April 25, 2024 incorporated a Limited Liability Company ("LLC") in the name of VST FIELDTRAC LLC in the United States.



## **Thank You**



#### **VST TILLERS TRACTORS LTD.**

CIN- L34101KA1967PLC001706

Plot No- 1, Dyavasandra Indl. Layout,

Whitefield Road, Mahadevapura Post,

Bengaluru-560048, Karnataka

Phone: +91 - 80 - 67141111

Toll Free No: 18004190136

Website : <u>www.vsttractors.com</u>

Mr. Nitin Agrawal

Chief Financial Officer nitin.agrawal@vsttractors.com

Mr. Chinmaya Khatua

Company Secratary chinmaya@vsttractors.com