

EW/Sec/2023-24/273

February 12, 2024

BSE Limited	National Stock Exchange of India Limited
P J Towers,	Exchange Plaza,
Dalal Street, Fort,	Bandra Kurla Complex, Bandra (E),
Mumbai - 400 001.	Mumbai – 400 051.
Scrip Code: 532922	Symbol: EDELWEISS

Dear Sir/Madam,

#### Sub: Update on Edelweiss Alternatives Business

Please find enclosed an update (in US Dollar) on Edelweiss Alternatives Business.

Kindly take the same on record.

Thanking you,

Yours faithfully, For Edelweiss Financial Services Limited


Tarun Khurana Company Secretary

Encl.: as above



# **Edelweiss Alternatives**

Business Update (Q3 FY24)





Asset Management Business

Edelweiss Alternatives - A Strong Presence in Indian Private Market Alternatives

### A Differentiated Platform Poised to Seize the India Opportunity

Financial Performance

Vision & Way Forward



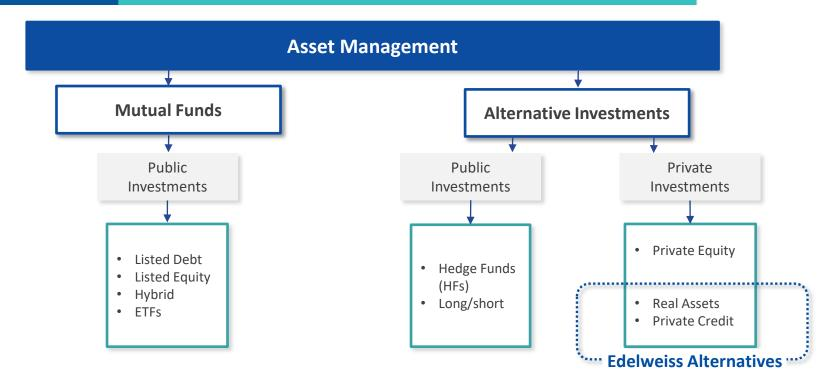
## **Asset Management Business**

- Asset Management Industry
- Alternatives: Mainstream in India Aided by Strong Appetite for Yielding Products
- Private Credit and Real Assets in India: Offering a Large Scalable Opportunity, USD 225bn by 2035



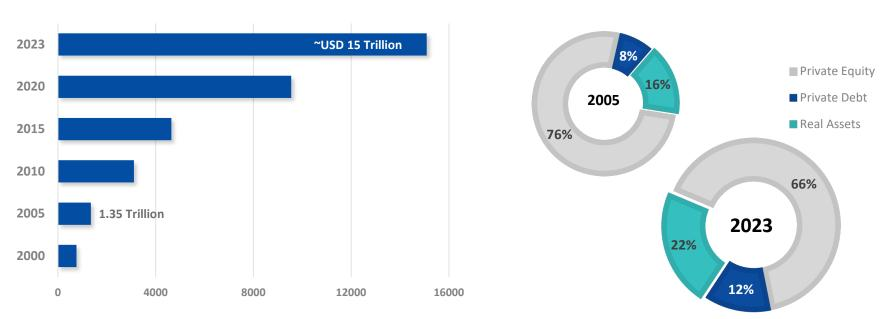
## **Asset Management Industry**





Edelweiss Alternatives provides solutions within the realm of Private Markets





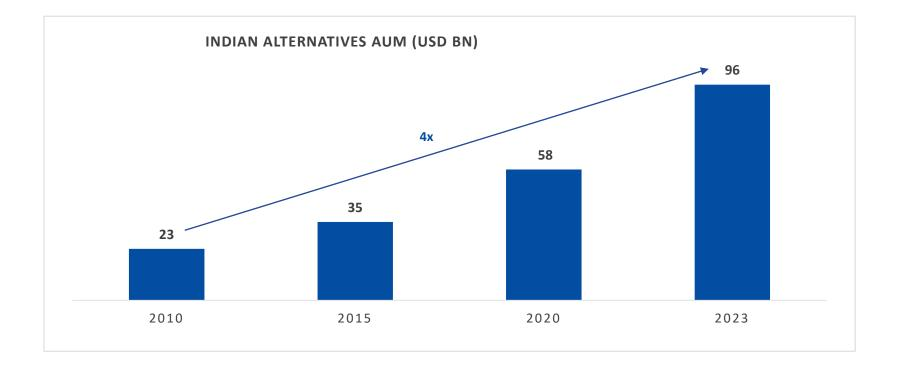
Global Alternatives AUM (USD bn)

**Breakup of Global Alternatives AUM** 

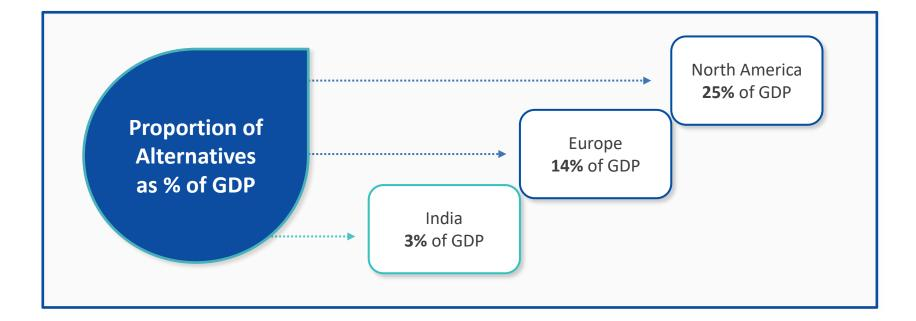
Private Credit & Real Assets AUM have grown 16x to ~USD 5 tn since 2005 against 9x growth of Private Equity

## Alternatives are Mainstream in India...





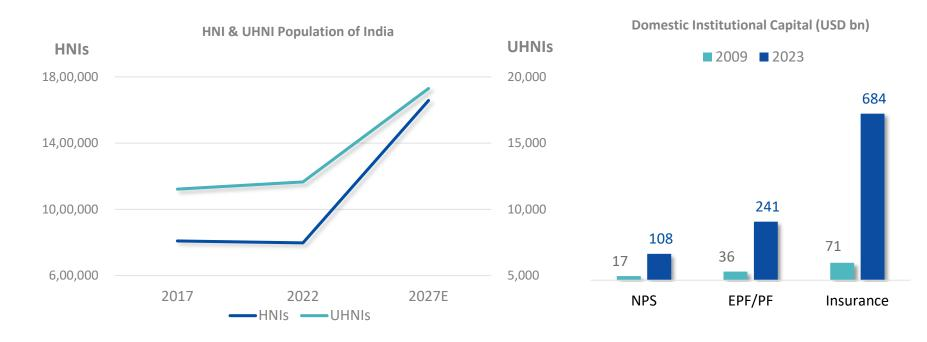




As India's GDP scales up to USD 10 tn over next 10-11 years, Alternative Asset Management AUMs estimated to grow exponentially to USD 600 bn

## ...And a Rising Appetite for Alternative Assets

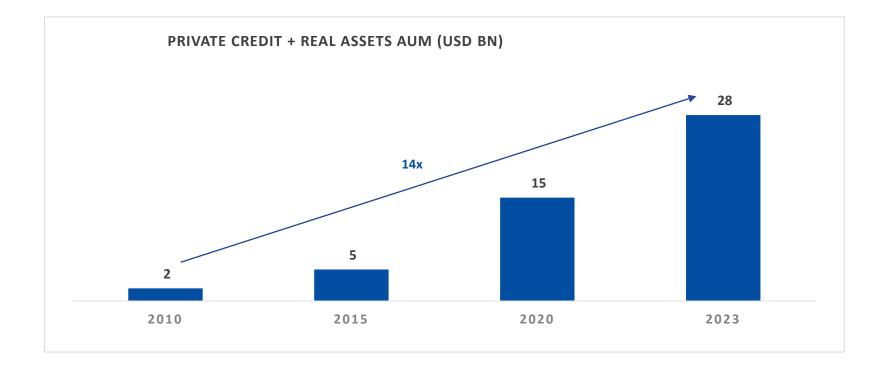




By 2027, number of HNIs & UHNIs set to double, leading to higher disposable income

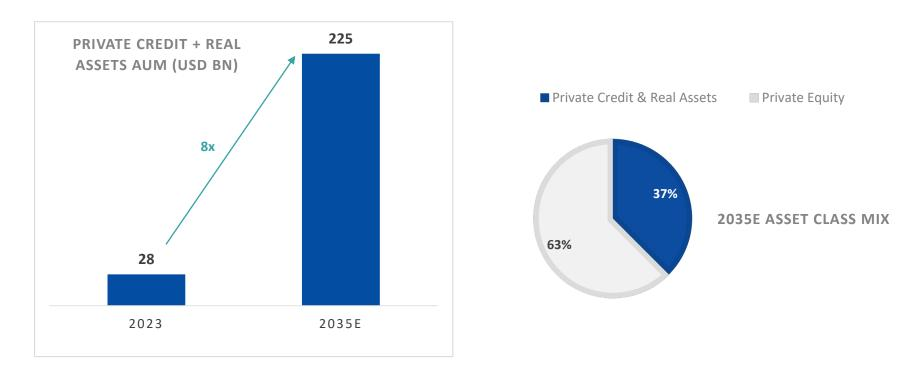
Increasing corpus of Pension funds and Insurance companies to provide a large pool of capital





## ...With AUMs Expected to Grow to \$225bn by 2035...

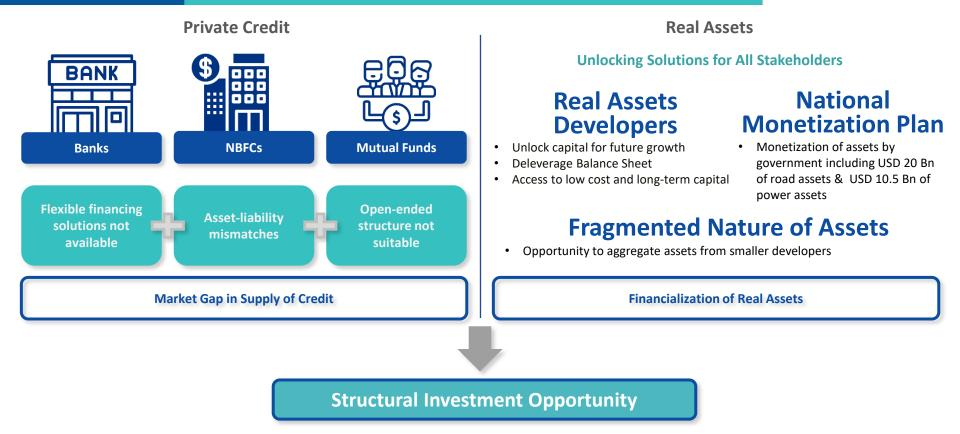




Private Credit & Real Assets' share expected to reach 37% of Indian Alternatives by 2035E

## ...Driven by a Large Structural Opportunity







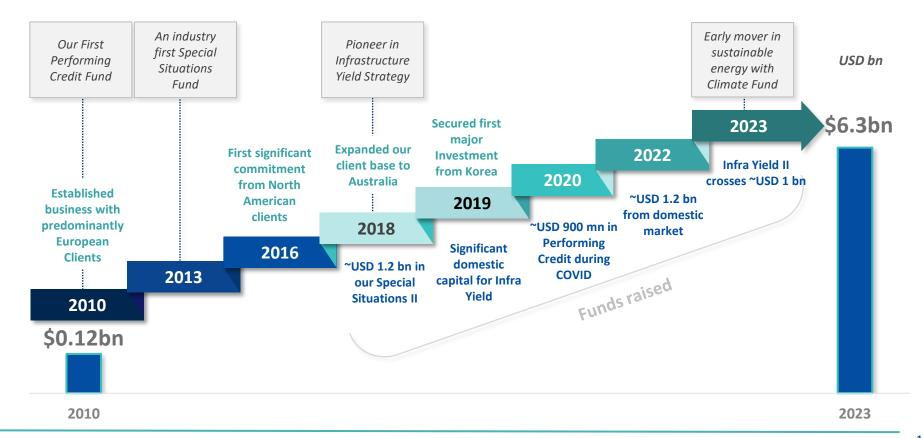
## Edelweiss Alternatives – A Strong Presence in Indian Private Market Alternatives

- A Pioneer Across Private Credit & Real Assets with a Diversified Array of Investment Solutions for Clients
- Diversified Client Base in India and Overseas
- Proven Track Record: Most Strategies in their 2<sup>nd</sup> or 3<sup>rd</sup> Series



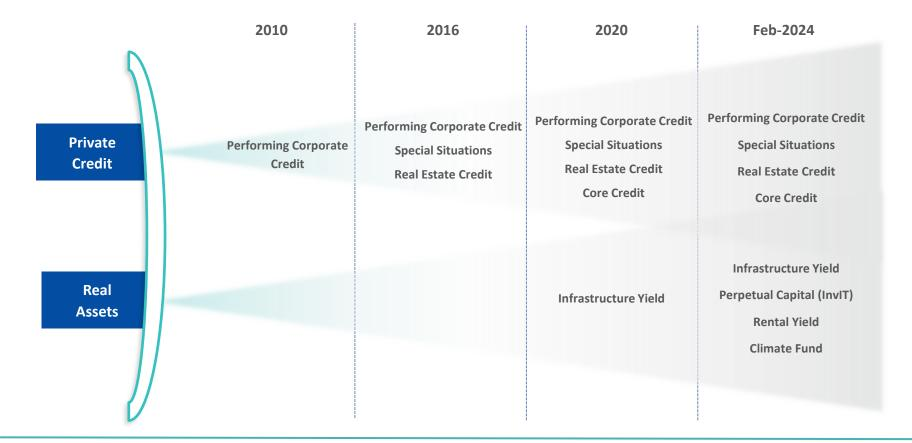
## Our Pioneering Journey Spanning Over A Decade...





## ...With a Growing Array of Investment Solutions...





## ...Diversified Client Base...







Delivering superior risk-adjusted returns while focusing on capital preservation across market cycles



Most strategies are now in 2<sup>nd</sup> and 3<sup>rd</sup> series





## ...With Accolades Across Credible Platforms



### **Top Fund Raisers**

Private Debt Investor (PDI) – 2023, 2022, 2021

### **Indian Alternatives Investment Thought Leaders Awards**

Equalifi — 2024

### Safety

#### British Safety Council, 2023/ 2022

International Safety Awards – Merit (DMTCL) International Safety Awards – Distinction (Dhola Infra, DMTCL & SSEPL) International Safety Awards – Merit (Dibang Infra) International Safety Awards – Best in Region - East (DMTCL) International Safety Awards – Sector award (Dibang Infra)

#### **OHSSAI Annual HSE Excellence & ESG Global Awards 2023**

Safety Award – Gold (DMTCL) Road Safety Award – Gold (Dhola Infra)

#### National Highways Excellence Awards, 2022

Excellence in Highway Safety – Plain – Gold Award (Dhola Infra) Green Highways – Silver Award (Dhola Infra)

#### NSCI Safety Awards 2022

"Prashansa Patra" in Service Sector Category

#### Excellence

#### Uttar Pradesh Annual Solar Awards – EQ Suryacon 2023 Solar Project Monitoring Technology Company of the

Year (ESPL)


#### National Highways Excellence Awards, 2022

Excellence in Operations and Maintenance – Gold Award (Dhola Infra)



## **Edelweiss Alternatives - A Differentiated Platform Poised to Seize** the India Opportunity

- Technology Driven Asset Management Platform
- Robust Governance and Risk Management Frameworks
- Well-rounded Client Centric Platform
- Tenured and Experienced Team







## **Technology-Driven Asset Management**





Centralized control room for proactive asset management





Application-based inspection tool for proactive approach to maintenance

#### **Processes & Certification**



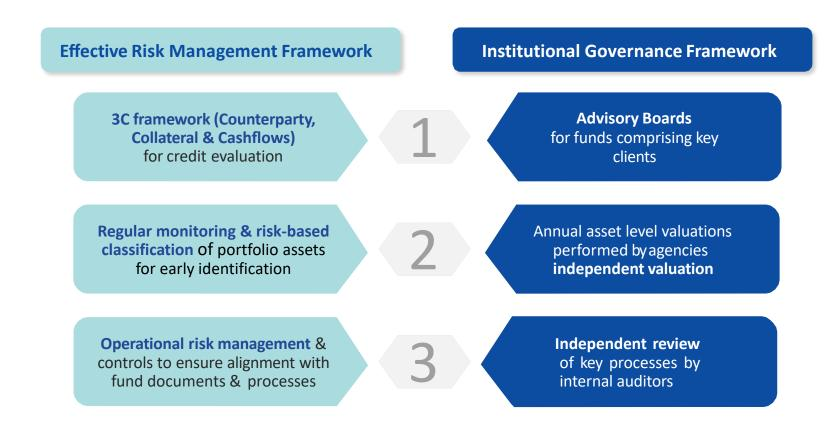


Street Sec.						Date of the
Statement of State			at beautings			
3	sekun					
The second se			or B I many Assessed Taxable			of the second log Trade of
		a shar been be placed of	a set measured had affect one per let strapping to be	Associate Neurol		
						00
					Rentals 1	
Blongs - C		Actor factory lotter	And the second s	when they		teoring biochegone
1100		Actor Satisfy System	Services, which have a framework of the service of			Monthing, Monthing Local
-		Anton Supersylamore	And Address of the Parity of States	Selections Select	A 44.000	Intering bioting com
-		100 hours (100		Asso Low Top	2-1-10	Musting Musting 1994
and the second se		Actor Survey Later	States of Lands in States	And Low Traff	7-10	Musten Musten inte
They Paper						
	_					

Technology-enabled Safety Health Environment initiatives

Certifica	ate of Approval	
They in the estily that the I	Management System of	
Sekura R	Roads Private Limited	t t
Like Harr, 1994 & Like Weisher,	OTEL Mar. Grov. Refere (Mar), Media Maradita - 608	
has been approved by UTGA n		
ISO/IEC 27001:201		
American Instantic (SCAPE)	Market Britschel	
	execution with the perificate act-enderbooking the spine number of which it	
The surge of this segment is	n spjielije te: men in af fast bei ligning samt. The anti-transfer (and werd App men in 1 fast 12 formalie: 71	iabily
The surge of this segment is		i aning
The surge of this segment is	an (δια με δια τη	wiy
The scape of this popt of its popt of its house and a scalar is not popt of the scalar is the scalar is the scalar is the scalar is the scalar is the scalar is the scalar is scalar is the scalar is scalar is the scalar is scalar is sc	an (δια με δια τη	
ter ber	and all and the second s	
Ini beh	ning of the second s	100









#### **Coverage Team**

10+ member global coverage team Broad Domestic Reach



### **Holistic Solutions**

Platform with presence in Mumbai, Singapore and GIFT City that can cater to -

- Onshore and Offshore clients
- Institutional and UNHI / Family Offices



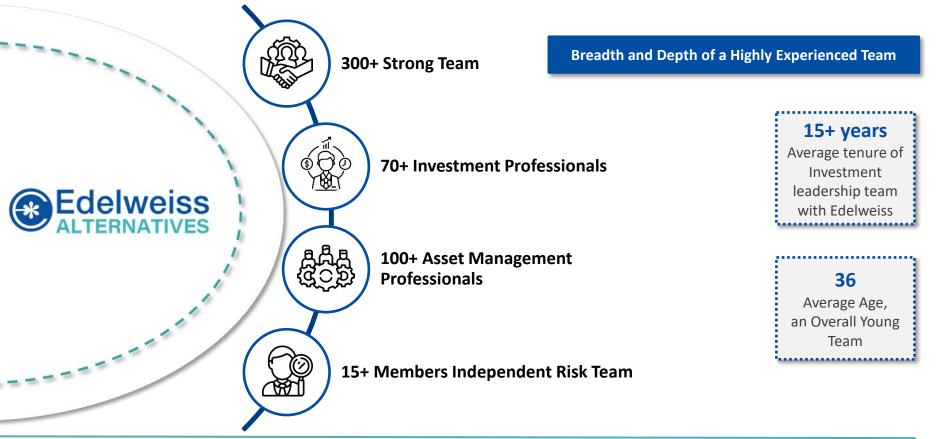
#### **End to End Platform Capabilities**

Experienced legal, compliance and product team for structuring unique investment solutions for our clients



## A Tenured and Experienced Team








## **Financial Performance**

- Robust Financial Profile
- Demonstrated History of Performance with Operating Leverage







Annuity Business driven by Management Fee



Long Duration Capital



Healthy Financial Standing Highlighted by A 0.6 D/E Ratio.



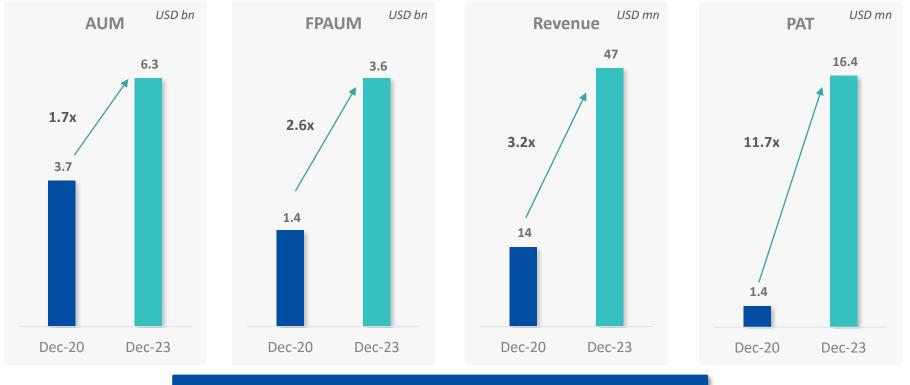
Operating Leverage



Upside through Carry

## ...And a Demonstrated History of Performance with Operating Leverage





Management Fees constitutes 70% of the Revenue



## **Vision & Way Forward**

- Guided by a Clear Vision
- Proven Business Model with a well-defined growth plan
- Target to Continue Healthy Growth of AUM



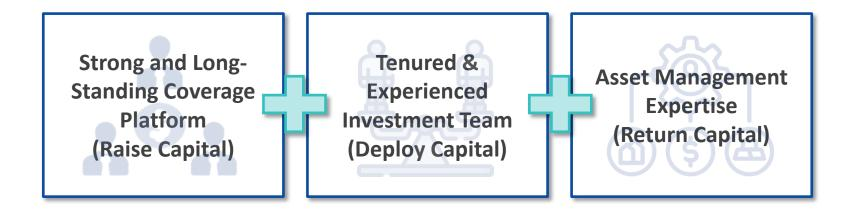




# Be the **trusted** and **respected** India alternative asset advisor, **Creating value for all stakeholders**

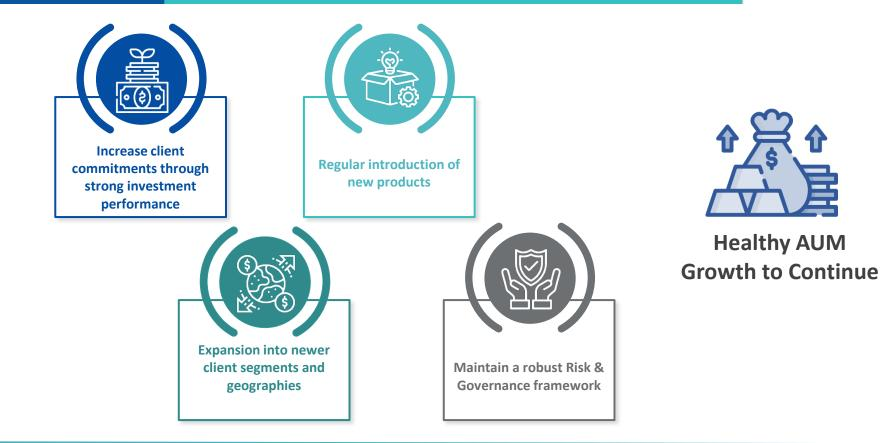






## ...Leading to A Well-defined Growth Path...







## ...towards becoming

## **India's premier Multi Strategy Alternatives Platform**



#### We Are...

- A long standing and differentiated platform with 13 years of investing experience
- Leading Private Credit and Real Assets manager in India with 6x AUM growth in past 7 years
- Highly diversified Client base with 2,800+ clients
- Strong institutional platform with robust risk management and governance frameworks
- Having tenured teams for investments and asset management
- Poised to take on the India opportunity

### Safe Harbour



This document may contain certain forward - looking statements, which are tentative, based on current expectations of the management of Edelweiss Alternate Asset Advisors Ltd or any of its subsidiaries and associate companies ("Edelweiss Alternatives"). The results in future may vary from the forward-looking statements contained in this document due to various risks and uncertainties. These risks and uncertainties include, inter alia, the effect of economic and political conditions in India and outside India, volatility in interest rates and in the securities market, new regulations and Government policies that may impact the businesses of Edelweiss Alternatives as well as its ability to implement the strategy. Edelweiss Alternatives does not undertake any obligation to update these statements. The presentation relating to financial performance of Edelweiss Alternatives herein is based on Management estimates. Certain numbers and figures may have been rounded off, re-casted, regrouped/reclassified in the interest of easier understanding, wherever required.

All information in this document has been prepared solely by Edelweiss Alternatives and has not been independently verified by anyone else, unless otherwise specified.

This document is for information purposes only and any action taken by any person on the basis of the information contained herein is that person's responsibility alone and Edelweiss Alternatives or its directors or employees will not be liable in any manner for the consequences of such actions. The company regularly posts all important information at its website <u>www.edelweissalternatives.com</u>).

Currency conversion: Conversion rate of 1 USD equal to 83.1164 INR has been used. Values in the INR version of the Business Update have been converted to dollar for convenience. Due to rounding off, numbers presented in this presentation may not add up to the totals provided and/or correlate with the growth and contribution percentages provided. Data provided in the INR version of the Business Update shall prevail in case of disparity.

Slide 5: Preqin , AUMs for 2023 are up to June 2023 Slide 6: Preqin , AUMs for 2023 are up to June 2023 Slide 7: India's Economic Surge: Paving the Path to a \$10 Trillion Economy (investindia.gov.in), McKinsey Global Private Market Review, 2023 report; Edelweiss Alternatives Estimates Slide 8: Knight Frank, Morgan Stanley Research Estimates | Regulatory Circulars and Industry Reports Slide 9: Preqin , AUMs for 2023 are up to June 2023 Slide 10: Preqin , AUMs for 2023 are up to June 2023, Edelweiss Alternatives Estimates Slide 11: Niti Aayog National Monetisation Pipeline Report, 2021 Slide 16: 5 -year data pertains to period: April 19' to Dec 23' | Realizations includes capital exits and returns on investment Slide 27: AUM and FPAUM are as on Dec-20 and Dec-23; Revenue and PAT are for 9 months ending Dec-20 and Dec-23