

February 07, 2024

To.

National Stock Exchange of India Limited

Listing Department, Exchange Plaza, Bandra (E), Mumbai – 400 051 To,

BSE Limited

The Department of Corporate Services Phiroze Jeejeebhoy Towers, Dalal Street, Fort, Mumbai 400 001

Ref Symbol: VASCONEQ

Ref: Scrip Code: 533156

Subject: Presentation Update

Dear Sir/ Madam,

Please find enclosed Investor Presentation by the Company post board meeting.

This is for your information and records.

For Vascon Engineers Limited

Dr. Santosh Sundararajan Whole Time Director and Group CEO

Encl: a/a



Vascon Engineers

"Persistent to create better tomorrow"

Investor Presentation | February 2024





Disclaimer

- This presentation and the accompanying slides (the "Presentation"), which have been prepared by Vascon Engineers Limited (the "Company"), have been prepared solely for information purposes and do not constitute any offer, recommendation or invitation to purchase or subscribe for any securities, and shall not form the basis or be relied on in connection with any contract or binding commitment whatsoever. No offering of securities of the Company will be made except by means of a statutory offering document containing detailed information about the Company.
- This Presentation has been prepared by the Company based on information and data which the Company considers reliable, but the Company makes no representation or warranty, express or implied, whatsoever, and no reliance shall be placed on, the truth, accuracy, completeness, fairness and reasonableness of the contents of this Presentation. This Presentation may not be all inclusive and may not contain all of the information that you may consider material. Any liability in respect of the contents of, or any omission from, this Presentation is expressly excluded.
- > Certain matters discussed in this Presentation may contain statements regarding the Company's market opportunity and business prospects that are individually and collectively forward-looking statements. Such forward-looking statements are not guarantees of future performance and are subject to known and unknown risks, uncertainties and assumptions that are difficult to predict. These risks and uncertainties include, but are not limited to, the performance of the Indian economy and of the economies of various international markets, the performance of the real estate & infrastructure industry in India and world-wide, competition, the company's ability to successfully implement its strategy, the Company's future levels of growth and expansion, technological implementation, changes and advancements, changes in revenue, income or cash flows, the Company's market preferences and its exposure to market risks, as well as other risks. The Company's actual results, levels of activity, performance or achievements could differ materially and adversely from results expressed in or implied by this Presentation. The Company assumes no obligation to update any forward-looking information contained in this Presentation. Any forward-looking statements and projections made by third parties included in this Presentation are not adopted by the Company and the Company is not responsible for such third party statements and projections.





3,613 Crs

3,064 Crs

Total Order Book

Forming healthy Order Book of 5.4x of FY23 EPC revenues

External EPC Order Book

Higher contribution by Government projects



9M FY24:

KEY BUSINESS HIGHLIGHTS

~78%

Govt. Project (%)

Providing visibility of faster execution and uninterrupted Cash Flows



104,814 Sq. ft.

Real Estate

New Sales Booking in 9m FY24 for a Total Sales value of Rs 97 Crs



84 Crs Net Debt

As on 31 December 2023



Rating Upgrade

From CRISIL - BBB to BBB+ Outlook - Stable

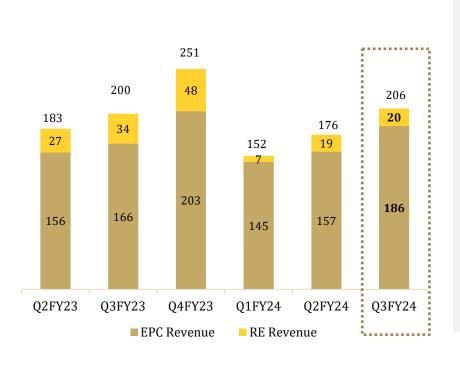
Dividend

Your Company Paid **Dividend of (2.5 %)** of face value of Rs. 10 each



Execution Momentum continues

REVENUE FROM OPERATIONS (IN Rs. CRS)



■ In 9M FY24, strong execution continued across EPC Projects

All projects are operating at an optimum level, which enabled faster project execution and resulted in better revenue generation

Execution to gather momentum in coming quarters aided by the healthy Order Book



Debt position as on 31st December 2023

Particular (in Rs. Crs)	Dec-23	Mar-23	Mar-22	Mar-21	Mar-20
Vascon Engineers					
SBI / UBI / CSB	55.48	58.81	57.32	58.76	66.48
Kotak RE Fund	-	-	23.35	70.69	103.83
JM Finance	-	-	24.09	24.74	17.62
Aditya Birla Capital	54.15	37.03	-	<u>-</u>	-
Prachay Capital	1.89	14.04	-	_	_
ICICI HFC	-	6.21	7.43	8.54	9.51
Tata Capital	24.66	8.88	-	-	-
Zero Coupon-NCD	-	-	-	13.64	13.64
Others	7.70	7.46	25.06	21.14	25.26
Total	143.88	132.43	137.26	197.5	236.33
GMP & Other companies	23.67	2.35	19.90	16.58	18.99
Total Debt	167.55	134.78	157.16	214.08	255.32
Cash & Bank Bal	13.48	32.87	16.08	22.66	22.29
FD	70.49	90.07	82.36	57.37	46.51
Total Cash & Bank Balance	83.97	122.94	98.44	80.03	68.8
Net Debt	83.58	11.84	58.72	134.06	186.53



Charting towards higher Growth Trajectory



Robust Order Book

The Order Book has grown 3.5x from FY19, with an improving contribution from the Government Sector



Improved Capacity Utilization

Execution of Current Order Book to enhance Capacity Utilization & Revenue Growth



Higher Cashflow Generation

Leading to improved Profitability thereby, improving Cash flows



Strengthening the Balance Sheet

Repayment of debt by incremental Cash flow Generation and funds raised from Preferential issue

WITH ROBUST ORDER BOOK AND INCREASED CAPACITY UTILIZATION, PROFITABILITY TO IMPROVE..
RESULTING IN BALANCE SHEET STRENGTHENING



P&L Highlights- 9M FY 24

Deuti (De C)		Standalone				Consolidated			
Particulars (Rs. Crs)	Q3 FY24	Q3 FY23	9M FY24	9M FY 23	Q3 FY24	Q3 FY23	9M FY24	9M FY 23	
Revenue	204.79	198.44	528.74	519.86	279.81	253.81	717.48	688.31	
Other Income	1.59	1.98	5.91	6.22	1.81	2.09	8.05	6.31	
Total Income	206.38	200.42	534.65	526.08	281.62	255.90	725.53	694.62	
Construction Expenses / Material Consumed	170.20	167.42	430.28	426.67	222.34	201.98	559.46	541.56	
Employee Cost	8.82	9.15	27.79	25.97	19.37	18.59	59.33	52.72	
Other Expenses	5.70	6.99	15.35	16.48	11.58	12.29	31.03	30.30	
<i>EBITDA</i>	21.66	16.86	61.23	56.96	28.33	23.04	75.71	70.04	
EBIDTA Margin (%)	10%	8%	11%	11%	10%	9%	10%	10%	
Depreciation	1.37	1.56	4.46	4.21	3.72	3.17	10.51	8.63	
Finance Costs	4.09	1.97	10.16	7.58	4.73	2.48	11.81	9.73	
Profit Before Tax	16.20	13.33	46.61	45.17	19.88	17.39	53.39	51.68	
Tax	-	-	<u>-</u>	-	1.32	1.06	2.27	1.88	
Profit After Tax	16.20	13.33	46.61	45.17	18.56	16.33	51.12	49.80	
Other Comprehensive Income	0.18	0.05	0.29	0.81	(0.04)	0.05	0.07	0.81	
Total Comprehensive Income	16.38	13.38	46.90	45.98	18.52	16.38	51.19	50.61	



9M FY24- Segmental Profit & Loss - after allocation

Particulars (Rs. Cr)	RE#	EPC##	GMP	Inventorised / Unallocable	Total
Revenue	106.31	508.87	187.42		802.60
Cost of Sales	64.91	435.95	128.34	4.49	633.69
Gross Profit	41.40	72.92	59.08		168.91
Gross Profit Margin %	39%	14%	32%		21%
Other Income	2.21	4.13	2.76	-	9.10
Employee Cost	7.14	20.65	31.54		59.33
Other Expenses	8.02	9.77	16.02	-	33.81
EBITDA	28.45	46.63	14.28		84.87
EBIDTA Margin (%)	27%	9%	8%		11%
Depreciation	1.04	3.61	5.93		10.58
ЕВІТ	27.41	43.02	8.35		74.29
EBIT Margin (%)	26%	8%	4%		9%
Finance Costs					11.81
Profit Before Tax					62.48
Гах					11.36
Profit After Tax	-	-	-		51.12

[#] IT INCLUDES REVENUE & EXPENSES RELATED TO AJANTA ENTERPRISE & PHOENIX VENTURES, IN FINANCIALS SHARE OF PROFIT IS TAKEN (AS PER IND AS)
IT INCLUDES INTERNAL EPC ORDER REVENUE AND CONSTRUCTION EXPENSES









Vascon – At a Glace



ENGINEERING PROCUREMENT & CONSTRUCTION

One of the leading EPC Company in India



REAL ESTATE DEVELOPMENT

Focus on Mid-Range Housing Project of the leading EPC Company in India

50 Mn

SQ. FT. OF PROJECTS
DELIVERED

200+

PROJECTS DELIVERED **30+**

YEARS OF EXPERIENCE

30+

PRESENCE ACROSS INDIA



EPC Business- Overview



- Construction Experience across various verticals
 - Executed over 200 projects with construction area of over 50 msft
- Ability to execute around 8 msft per annum
 - Currently executing around 3.7 msft p.a. operating at 90% utilization
 - Number of Personnel in Project / Engineering team 500+
- Higher margins Because of Turnkey Capabilities
 - In-house Design and Engineering team
 - Ability to demand premium over other construction companies
- New Orders Target
 - Focus on large and high value civil contracts by Government Agencies and reputed Private Companies
- ► Generate positive cash flows from all the projects and re-invest to drive growth

Marquee Clients

₩ VASCON































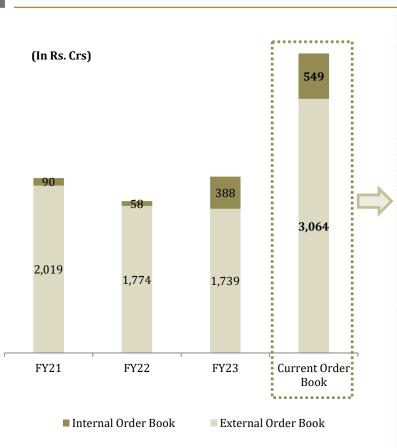




MAINTAINING CONSISTENT QUALITY STANDARDS ENSURING REPEAT ORDERS



Order Book Build-Up & Key Orders



Project	Location	Amt (Rs. Crs)
External Order book		· ·
Medical Colleges at Suphal	Suphal	508
Capgemini, IT Park	Chennai	416
Hospital Building at Moshi, Pimpri Chinchwad	Pune	357
Pune Police Staff Quarters	Pune	321
Medical College and Upgradation of District Hospital	Koderama	298
Government Medical College at District Kanker	Kanker	222
Mumbai Police Staff Quarters	Mumbai	144
Vedanta – Barmer	Barmer, Raj	139
Jila Karagar at Amethi	Amethi, UP	126
Medical Colleges With District Hospital, Kaushambi	Kaushambi, UP	99
Mumbai Metro High-Rise Building	Mumbai	93
Pune MDRA - Residential Quarters	Pune	92
Medical Colleges with District Hospital	Bijnor, UP	74
Terminal Building at Goa Airport Dabolim	Goa	71
Others		104
Total		3,064
Internal Order book		
The Prakash CHS Limited – Redevelopment (Santacruz - West)	Mumbai	180
OHM Sainath CHS Limited – Redevelopment (Santacruz - West)	Mumbai	174
Tulip Gold - Phase III – Combaitore	Coimbatore	78
Good Life , Katvi, Pune	Pune	29
Tower of Ascend, Kharadi, Pune	Pune	88
Total		549
Total EPC Business Order book		3,613



GLIMPSES OF EPC COMPLETED PROJECTS






EPC: Completed Projects

RAJ BHAVAN – CHIEF MINISTER HOUSE RAIPUR



ADAMPUR AIRPORT



PMAY - PUNE





GLIMPSES OF EPC ONGOING PROJECTS





EPC: On-Going Projects (1/2)

BMRCL (METRO SHED) - BANGALORE



BIJNOR (UP) MEDICAL COLLEGE & HOSPITAL



VEDANTA - BARMER



KAUSHAMBI (UP) MEDICAL COLLEGE & HOSPITAL





EPC: On-Going Projects (2/2)

MUMBAI POLICE HOUSING



JILA KARAGAR, AMETHI











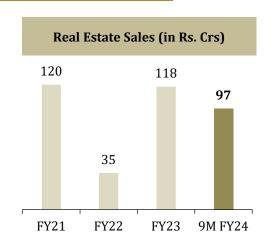
Real Estate Business






Successfully launched Real estate projects

Projects	Total Saleable Area (msft)	Vascon Share (msft)	Launch	Status
Forest Edge (A & B)	0.16	0.08	19-Sep	Fully Sold
Windermere Residential	0.39	0.17	18-Mar	95% Sold
Tulip Phase III	0.27	0.19	22- June	58% Sold
Springs	0.03	0.02	22- June	100% Sold
Goodlife – Value Home (Own) *	0.46	0.46	18-May	79% Sold
Tower of Ascend, Kharadi	0.19	0.11	23-June	61% Sold
Forest County	0.18	0.09	18-Dec	100 % sold



"Forest Edge" -Kharadi, Pune



Vascon Goodlife -Katvi, Talegaon



Re-launch of Windermere#



Xotech -Pune



Forest County -Kharadi



^{*} Total Saleable area is 0.46, phase 1 launch area 0.24



Current Real Estate Projects Under Development

				Total			Vascon Share				
Project Name	Location	Vascon Location	Project Area	Project attributable Area to Vascon	Area Sold	Sale	Collection	Revenue Recognised			
		Type	Share	msft	msft	msft	(in Rs. Cr)	(in Rs. Cr)	(in Rs. Cr)		
Forest Edge (A&B)	Pune	JV	50%	0.16	0.08	0.08	55	55	55		
Forest County	Pune	JV	50%	0.18	0.09	0.09	67	67	67		
Windmere Residential	Pune	JDA	45%	0.39	0.17	0.17	192	182	192		
Tulip – Phase III	Coimbatore	JDA	70%	0.27	0.19	0.11	75	16	-		
Springs	Coimbatore	JDA	70%	0.03	0.02	0.02	8	8	8		
Tower of Ascend , Kharadi	Pune	JDA	58%	0.19	0.11	0.07	56	12	-		
GoodLife	Talegaon	Own	100%	0.24	0.24	0.19	78	49	50		
Total				1.46	0.90	0.74	531	389	372		



Real Estate Projects — Pipeline (launches in Near-term)

				To	otal	Vascon Share	
Sr. No.	Projects	Туре	Segment Saleable Area msft		Expected Sales Value	Saleable Area	Expected Sales Value
					(in Rs. Cr)	msft	(in Rs. Cr)
1	Powai, Mumbai	JV	Residential	0.20	364	0.07	127
2	4 Acre HDH-Ajanta	JV	Residential	0.6	460	0.30	230
3	Tower of Future, Baner - Pashan, Pune	JV	Commercial	1.05	1205	0.36	422
4	Om Sainath ,Santacruz, Mumbai	Redevelopment	Residential & Commerical	0.07	267	0.07	267
5	Prakash Housing Society	Redevelopment	Residential & Commerical	0.09	331	0.09	331
	Total			2.01	2,627	0.89	1,377



Real Estate Projects — Pipeline (other projects)

Sr. No.	Projects	Туре	Segment	Total	
				Saleable Area	Expected Sales Value
				msft	(in Rs. Cr)
	Kalyani Nagar - Comm	JDA	Commercial	0.3	330
2	Kalyani Nagar	JDA	Residential	0.5	550
	Total			0.8	880









Real Estate : Completed Projects (1/3)

WINDERMERE, PUNE



WINDERMERE, PUNE



WINDERMERE, PUNE





Real Estate : Completed Projects (2/3)

GRAND ENTRANCE LOBBY - WINDERMERE, PUNE



FOREST COUNTY, PUNE







Real Estate : Completed Projects (3/3)

FOREST EDGE, PUNE



CRECHE, FOREST EDGE, PUNE



PLATINUM SQUARE, PUNE





GLIMPSES OF RE ONGOING PROJECTS





Real Estate : On-Going Projects

TULIPS PHASE 3 – COIMBATORE



TOWER OF ASCEND - KHARADI





GLIMPSES OF RE UPCOMING PROJECTS - ARTISTIC IMPRESSION





Real Estate : Upcoming Projects

OMSAINATH SOCIETY SANTACRUZ - MUMBAI



POWAI - MUMBAI





Focus on Liquidity Management

REMAINING NON-CORE ASSETS IDENTIFIED FOR SALE

• GMP TECHNICAL SOLUTIONS (85% SUBSIDIARY OF VASCON)

CONTINUE FOCUS ON GENERATING CASH BY MONETIZING IDENTIFIED NON-CORE ASSETS



TOWARDS NEWER, BIGGER MILESTONES

LET'S CONNECT



Mr. Pankaj Jain pankaj@vascon.com

Vascon Weikfield Chambers, Pune - 411014

Visit: www.vascon.com



Mr. Gaurang Vasani/ Ms. Pooja Sharma vgaurang@stellar-ir.com | pooja.sharma@stellar-ir.com

Kanakia Wall Street, Andheri (East), Mumbai 400 093