

SEPL/SE/May/1819 May 15, 2018

The General Manager,
Corporate Services/Listing Department
BSE Limited
Floor 25, P.J. Towers,
Dalal Street,
Mumbai – 400 001
Scrip Code: 501423

Sub: Q4 FY18 & FY18 Result Presentation

Ref: Regulation 30 of the SEBI Listing Regulations, 2015

Dear Sir,

In continuation to our letter dated May 15, 2018, regarding Earnings Call of the Company scheduled on 16th May, 2018 to discuss the operational & financial performance, kindly find enclosed herewith **Q4 FY18 & FY18 Result Presentation** of the Company.

A copy of the same is also available on our website www.shaily.com.

Kindly take the same on record.

Thanking You.

Yours truly,

For Shaily Engineering Plastics Limited

Preeti Sheth

Asst. Company Secretary

Encl: a/a

Shaily Engineering Plastics Ltd

Q4 & FY18 Investor Presentation





Safe Harbor



This presentation and the accompanying slides (the "Presentation"), which have been prepared by **Shaily Engineering Plastics Limited** (the "Company"), have been prepared solely for information purposes and do not constitute any offer, recommendation or invitation to purchase or subscribe for any securities, and shall not form the basis or be relied on in connection with any contract or binding commitment whatsoever. No offering of securities of the Company will be made except by means of a statutory offering document containing detailed information about the Company.

This Presentation has been prepared by the Company based on information and data which the Company considers reliable, but the Company makes no representation or warranty, express or implied, whatsoever, and no reliance shall be placed on, the truth, accuracy, completeness, fairness and reasonableness of the contents of this Presentation. This Presentation may not be all inclusive and may not contain all of the information that you may consider material. Any liability in respect of the contents of, or any omission from, this Presentation is expressly excluded.

Certain matters discussed in this Presentation may contain statements regarding the Company's market opportunity and business prospects that are individually and collectively forward-looking statements. Such forward-looking statements are not guarantees of future performance and are subject to known and unknown risks, uncertainties and assumptions that are difficult to predict. These risks and uncertainties include, but are not limited to, the performance of the Indian economy and of the economies of various international markets, the performance of the industry in India and world-wide, competition, the company's ability to successfully implement its strategy, the Company's future levels of growth and expansion, technological implementation, changes and advancements, changes in revenue, income or cash flows, the Company's market preferences and its exposure to market risks, as well as other risks. The Company's actual results, levels of activity, performance or achievements could differ materially and adversely from results expressed in or implied by this Presentation. The Company assumes no obligation to update any forward-looking information contained in this Presentation. Any forward-looking statements and projections made by third parties included in this Presentation are not adopted by the Company and the Company is not responsible for such third party statements and projections.

Confidential – Shaily Engineering Plastics Ltd

Shaily at a Glance



5 Facilities in Gujarat

REVENUE
5 Years CAGR
21%

100+ Injection
Moulding
Machines

EBITDA
5 Years CAGR
22%

1,100+ Employees PAT
5 Years
CAGR
38%

USD 100mn Revenue by 2020

Project Management

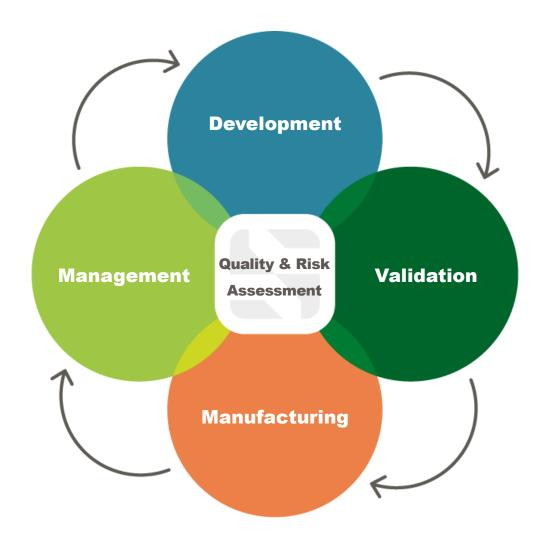


Management

- Key account
- Supply chain
- Continuous improvement

Manufacturing

- Precision injection molding
- Cleanroom manufacturing
- Innovative assembly
- Industrialization and scale up



Development

- Conceptualization
- Program management

Validation

- Pilot testing
- Quality management system
- Documentation



Steady Order In-flow during FY18... I





- Received Business Confirmations from Domestic FMCG major (new customer) for manufacture of packaging for one of their flagship products
- Pen injector order confirmation received in last quarter now extended for US market
- Order from Large domestic pharma company for development of disposable insulin pen
- Ramp up in sales seen from auto ancillary company
- · Improvement in sales seen in Corvi from Q3
- Home furnishing major Order confirmation received in Q3FY17, part commercial shipments started
- Launched premium insulin pen for global pharma company for global markets
- Skin care device & Derma applicator development completed and samples submitted to customer for approval



- Skin care device & Derma applicator development completed and samples submitted to customer for approval
- Commercialized a part of the order worth Rs. 60 Cr received from the Home Furnishing major in Q2 & remaining part to be commercialized in Q3
- Also, Successfully launched Skin care for 5 pharmaceutical companies
- Successfully converted a Metal part to Plastic for Honeywell
- Award:

Top Exporter from Inland Container Depot, Vadodara

· Credit Ratings:

Long-Term Bank loan rating upgraded from BBB+ to A- and Short-Term rating upgraded A2 from A2+

Steady Order In-flow during FY18... II





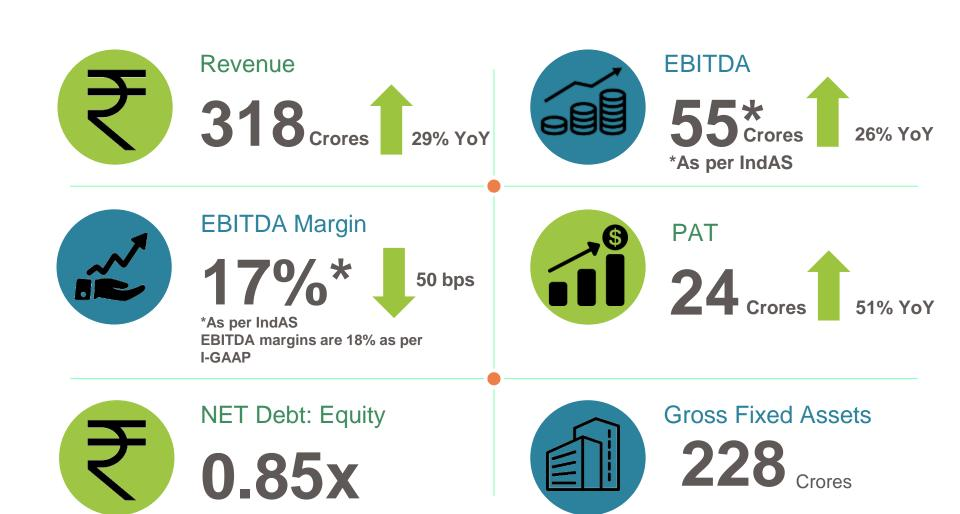
- Received confirmation for development & supply of Anal applicator for global markets from a large domestic Pharma company
- Received confirmation to develop & supply 6 different types of Pens for different Therapies/Customers. Expected to launch during FY2019-20
- Commercialised large portion of the Rs. 60 Cr. order in Q3 FY18



- Received Business Confirmations for 2 more pens from large domestic pharma companies
- New medical applicator under development for a large domestic pharma company
- Developing 2 more products for the Home Furnishing major
- Discussion underway to supply LED lighting components for a new client

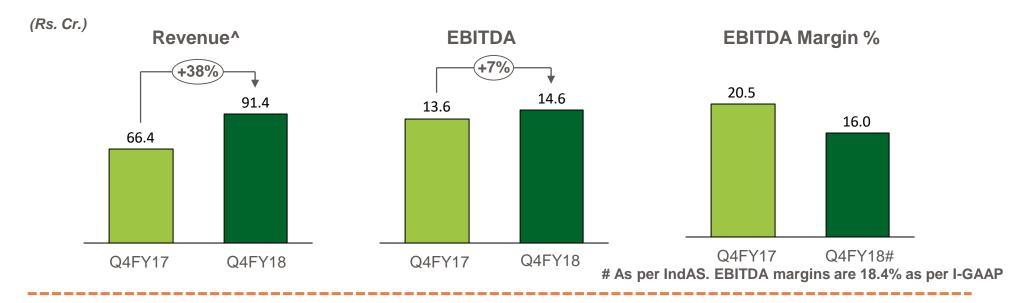
Operating Performance in FY18

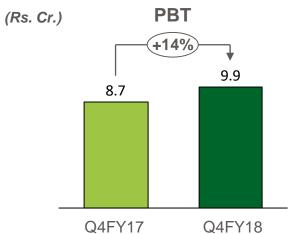


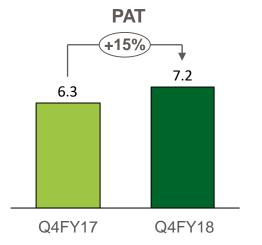


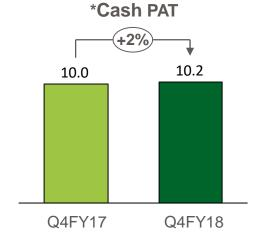
Key Highlights – Q4FY18







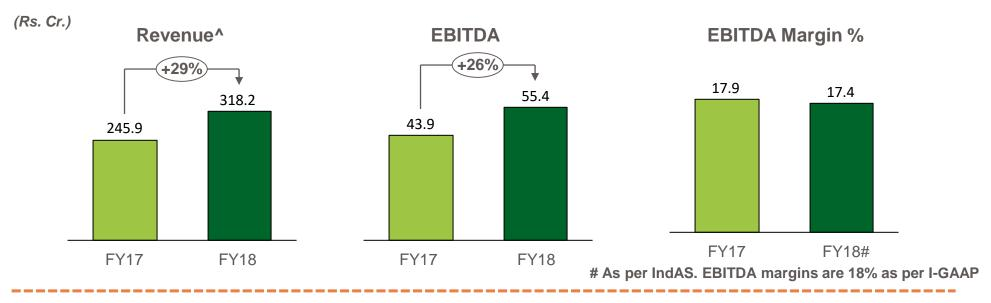


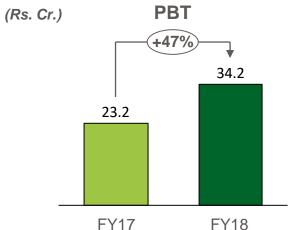


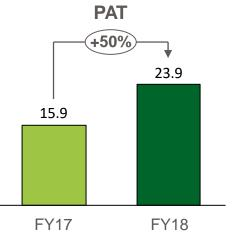
*Cash PAT includes PAT & Depreciation
^Excise Duty expenses have been excluded for comparison purposes

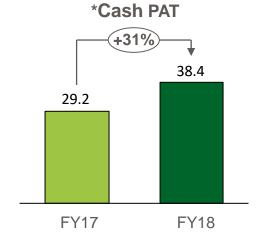
Key Highlights – FY18









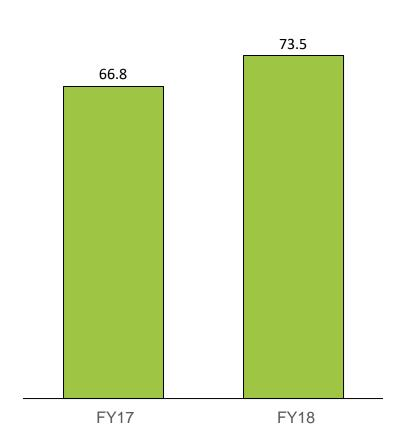


*Cash PAT includes PAT & Depreciation
^Excise Duty expenses have been excluded for comparison purposes

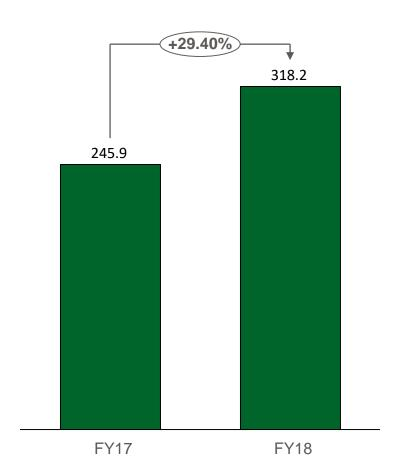
Machine Utilization - Across Plants







Revenue (Rs. In Crs)

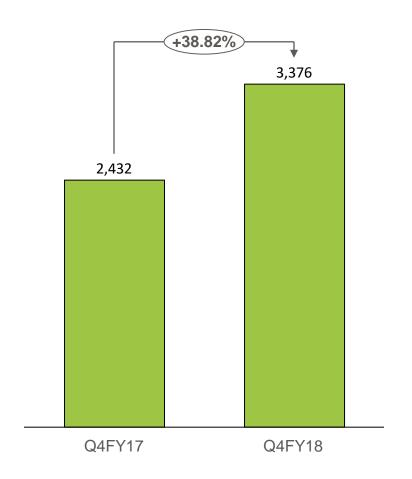


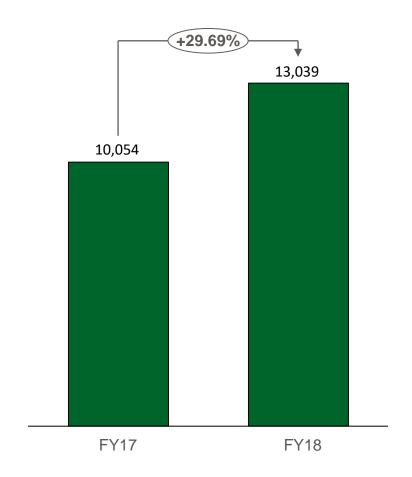
...Focusing on higher value add products

Volume of Polymers Processed



Volume in Tons

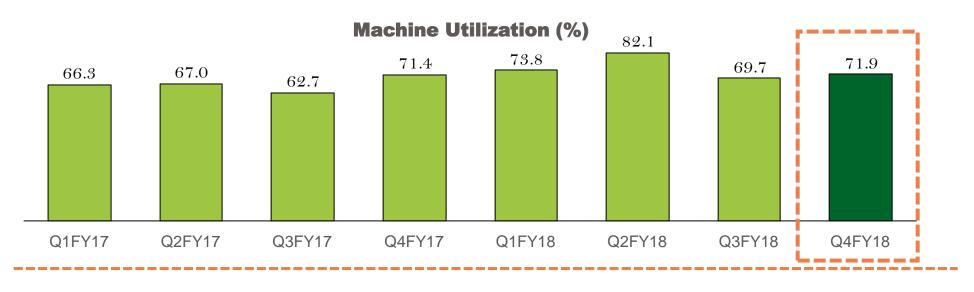


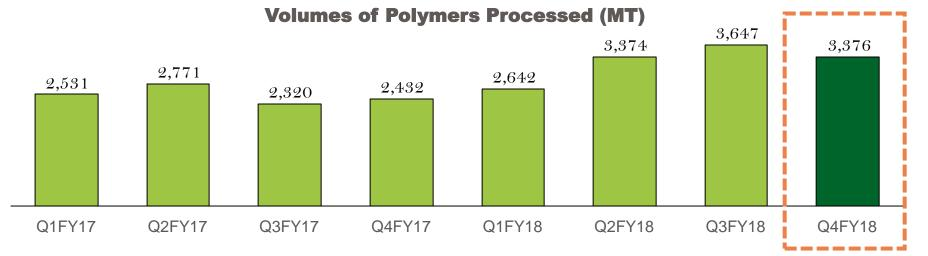


...Increase in basket of product offering and quantity

Volume of Polymers Processed

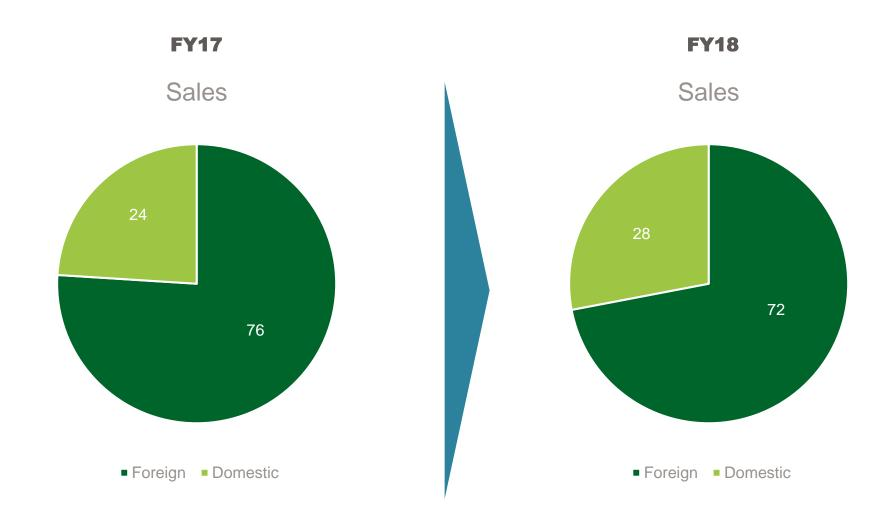






Volume of Polymers Processed





Quarterly Income Statement as per IndAS



Particulars in Rs. Crs	Q4FY18	Q4FY17	YoY %	FY18	FY17	YoY %
Revenue	91.4	66.4	37.5%	318.2	245.9	29.4%
Raw Material	57.6	40.72		198.8	151.1	
Employee Expenses	7.6	6.16		30.7	26.4	
Other Expenses*	12.2	7.00		35.6	27.8	
Other Income	0.6	1.06		2.3	3.4	
EBITDA	14.6	13.62	7.0%	55.4	43.9	26.3%
EBITDA Margin	16.0%	20.5%		17.4%	17.9%	
Depreciation	3.0	3.70		14.5	13.4	
Finance Cost	1.7	1.27		6.7	7.4	
PBT	9.9	8.65	14.4%	34.2	23.2	47.7%
PBT Margin	10.8%	13.0%		10.8%	9.4%	
Tax	2.7	2.39		10.3	7.3	
PAT	7.2	6.26	15.1%	23.9	15.9	50.6%
PAT Margin	7.9%	9.4%		7.5%	6.5%	
Cash PAT*	10.2	10.0	2.0%	38.4	29.2	31.4%
Cash PAT Margin	11.1%	15.0%		12.1%	11.9%	

Balance Sheet as per IndAS



17

Particulars in Rs. Crs	Mar 18	Mar 17
Assets		
Non current Assets	125.9	104.3
Fixed Assets		
Property Plant & Equipment	106.4	93.8
Capital WIP	5.8	3.1
Intangible Assets	1.2	0.3
Intangible Assets under Development	-	0.6
Financial Assets		
Investments	0.2	0.2
Others	8.0	0.2
Other Non current Assets	4.4	6.2
Current Assets	158.9	96.0
Inventories	40.7	27.5
Financial Assets		
Trade Receivables	68.2	46.2
Cash & cash equivalents	0.4	0.6
Other Bank Balances	3.3	3.1
Loans	0.1	0.0
Other Financial Assets	9.7	0.0
Other Current Assets	36.6	18.5
Total Assets	284.8	200.3

Particulars in Rs. Crs	Mar 18	Mar 17
Equity & Liabilities		
Equity	124.3	105.4
Share Capital	8.3	8.3
Other Equity	115.9	97.1
Non Current Liabilities	27.0	18.8
Financial Liabilities – Borrowings	21.0	16.0
Provisions	0.9	0.9
Deferred Tax Liabilities (Net)	4.2	1.0
Other Non Current Liabilities	0.8	0.9
Current Liabilities	133.5	76.1
Financial Liabilities		
Borrowings	63.9	37.1
Trade Payables	40.5	20.0
Other Financial Labilities	25.0	14.2
Other Current Liabilities	1.7	2.5
Provisions	0.5	0.4
Current Tax Liabilities (Net)	1.9	1.9
Total Equity & Liabilities	284.8	200.3

Confidential – Shaily Engineering Plastics Ltd

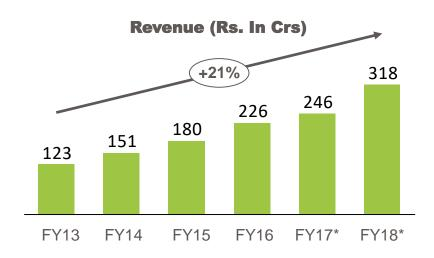
Reconciliation as per I-GAAP

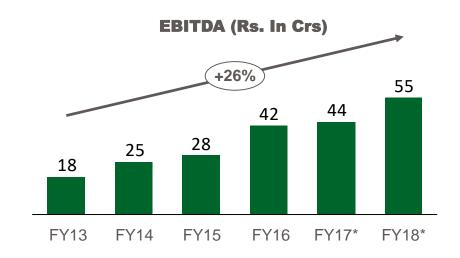


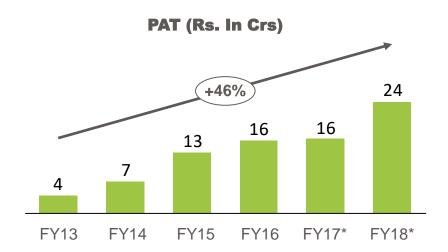
Particulars in Rs. Crs	FY17
Net Profit for the period as per Indian GAAP	15.9
Fair Valuation of Financial Assets - Investment in mutual funds	-
Adjustment on account of provision for expected credit loss	-0.3
Re-measurement of post employment benefit obligations	0.2
Adjustment of borrowings at amortized cost using effective interest rate method	0.0
Tax Impact on above	0.0
Total IND-AS Adjustments	0.0
Net Profit for the period as per IND-AS	15.9
Items that will not be reclassified to profit or loss (Net of Tax)	-0.2
Total Comprehensive Income (Actuarial Gain on Defined Benefit Obligation)	15.7

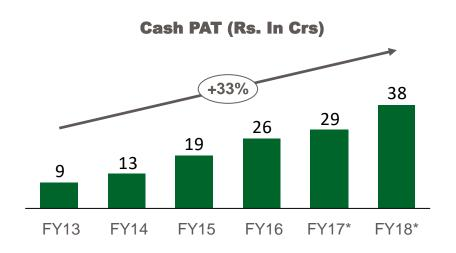
Delivering PROFITABLE GROWTH









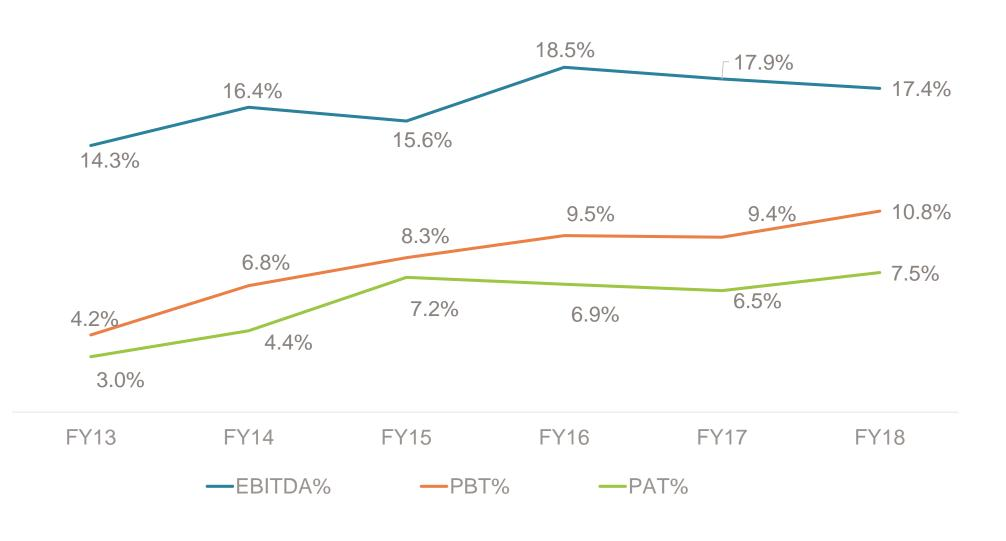


* As per IndAS

Note: Financials are excluding Excise Duty

Improving MARGIN Profile





Note: Financials are excluding Excise Duty

Historical Income Statement as per I-GAAP



Particulars in Rs. Crs.	FY17	FY16	FY15	FY14	FY13
Total Revenue#	252.6	231.2	185.4	155.1	125.7
Raw Material	151.1	137.3	113.4	86.6	69.0
Employee Expenses	26.6	23.4	19.5	16.0	13.1
Excise Duty	6.2	5.6	5.7	4.3	2.9
Other Expenses	27.5	25.9	20.3	24.0	23.7
Other Income	3.4	2.8	1.6	0.5	0.6
EBITDA	44.4	41.8	28.0	24.6	17.6
EBITDA Margin	17.6%	18.1%	15.1%	15.9%	14.0%
Depreciation	13.3	10.3	6.4	6.0	5.6
Finance Cost	7.9	10.1	6.7	8.4	6.9
PBT	23.2	21.4	14.9	10.2	5.1
PBT Margin	9.2%	9.3%	8.3%	6.8%	4.1%
Tax	7.3	5.9	1.9	3.7	1.4
PAT	15.9	15.5	13.0	6.6	3.6
PAT Margin	6.3%	6.7%	7.2%	4.4%	2.9%
*Cash PAT	29.2	25.7	19.4	12.6	9.2
Cash PAT Margin	11.6%	11.1%	10.8%	8.3%	7.5%

Historical Balance Sheet as per I-GAAP



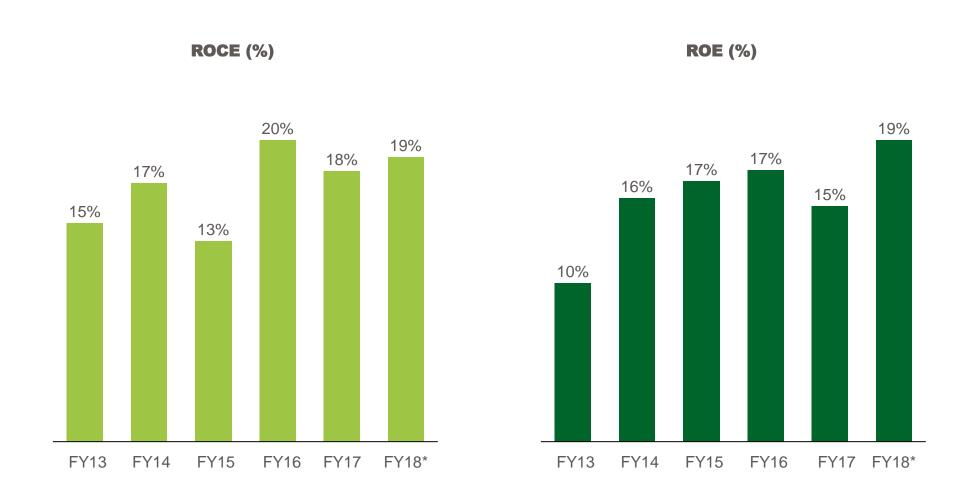
Rs. Crs.	FY17	FY16	FY15	FY14	FY13
Shareholder's Fund	105.6	89.8	78.3	42.6	36.0
Share capital	8.3	8.3	8.3	7.3	7.3
Reserves & Surplus	97.3	81.4	70.0	35.2	28.7
Non-current liabilities	24.6	39.1	40.6	43	19.8
Long term borrowings	16.4	30.9	32.7	38.2	15.1
Deferred Tax Liabilities (net)	6.3	6.3	5.0	3.2	3.1
Other non-current liabilities	0.9	1.2	2.0	1.9	1.6
Long-term provisions	0.9	0.8	0.8	-	_
Current liabilities	75.6	62.2	73.6	57.8	51.5
Short term borrowings	37.1	20.1	36.9	21.5	22.8
Trade Payables	19.9	18.7	15.1	27.1	18.0
Other current liabilities	15.6	19.1	19.5	9.2	10.7
Short-term provisions	3.0	4.3	2.1	_	_
Total Liabilities	205.8	191.1	192.5	143.6	107.2

Rs. Crs.	FY17	FY16	FY15	FY14	FY13
Non-current assets	107.3	102.5	87.0	58.0	50
Fixed assets	97.7	97.7	77.6	49.8	45.2
Long-term loans and advances	9.4	4.6	9.1	8.2	4.8
Non-current investments	0.2	0.2	0.3	-	-
Current assets	98.5	88.6	105.5	85.6	57.2
Current Investments	-	_	25.4	-	-
Inventories	27.5	22.5	20.1	15.2	12.5
Trade receivables	46.4	36.1	37.2	32.6	26.2
Cash and bank balances	3.7	13.2	5.9	24.5	6.6
Short-term loans and advances	20.8	16.7	16.9	13.2	11.8
Other current assets	-	0.1	-	-	0.2
Total Assets	205.8	191.1	192.5	143.6	107.1

Note: Financials are excluding Excise Duty

DISCIPLINED use of Capital





^{*} As per IndAS

Increasing DIVIDEND PAYOUT



Dividend Payout (%)



Particulars (Rs.)	FY15	FY16	FY17	FY18
Book Value per Share	94.3	108.2	127.2	149.4
Earning Per Share	15.6	18.6	19.1	28.7
Dividend Per share	2.0	4.0	5.0	7.5
Dividend Payout including DDT	15.3%	25.9%	31.5%	31.5%

Contact



Company

Investor Relations Advisors



SGA Strategic Growth Advisors

Company:

Investor Relations Advisors:

Shaily Engineering Plastics Ltd.

CIN – L51900GJ1980PLC065554

Mr. Sanjay Shah, CSO sanjay@shaily.com

www.shaily.com

Strategic Growth Advisors Pvt. Ltd.

CIN - U74140MH2010PTC204285

Mr. Shogun Jain/Mr. Pratik R. Shah

shogun.jain@sgapl.net / pratik.shah@sgapl.net

+91 77383 77756 / +91 97692 60769

www.sgapl.net

