

Savita Oil Technologies Ltd.

Investor Presentation – November 2023



Safe Harbour



This presentation and the accompanying slides (the "Presentation"), which have been prepared by **Savita Oil Technologies Limited (the "Company")**, have been prepared solely for information purposes and do not constitute any offer, recommendation or invitation to purchase or subscribe for any securities, and shall not form the basis or be relied on in connection with any contract or binding commitment whatsoever. No offering of securities of the Company will be made except by means of a statutory offering document containing detailed information about the Company.

This Presentation has been prepared by the Company based on information and data which the Company considers reliable, but the Company makes no representation or warranty, express or implied, whatsoever, and no reliance shall be placed on, the truth, accuracy, completeness, fairness and reasonableness of the contents of this Presentation. This Presentation may not be all inclusive and may not contain all of the information that you may consider material. Any liability in respect of the contents of, or any omission from, this Presentation is expressly excluded.

This presentation contains certain forward looking statements concerning the Company's future business prospects and business profitability, which are subject to a number of risks and uncertainties and the actual results could materially differ from those in such forward looking statements. The risks and uncertainties relating to these statements include, but are not limited to, risks and uncertainties regarding fluctuations in earnings, our ability to manage growth, competition (both domestic and international), economic growth in India and abroad, ability to attract and retain highly skilled professionals, time and cost over runs on contracts, our ability to manage our international operations, government policies and actions regulations, interest and other fiscal costs generally prevailing in the economy. The Company does not undertake to make any announcement in case any of these forward looking statements become materially incorrect in future or update any forward looking statements made from time to time by or on behalf of the Company.

Q2 & H1 FY24
Financial Highlights



Q2 & H1 FY24 Performance Highlights



"Despite a challenging external environment, we are pleased to report a decent performance for the quarter with a topline growth of 3% on the back of a steady product mix. Due to the ongoing Geo-political crisis in Eastern Europe, there had been a sharp volatility in crude oil prices that has impacted the entire value chain. We have also witnessed an increase in base oil prices which is our key raw material. To counter this, we have effected an increase in our finished goods prices commencing from October 2023.

Our strategic priorities include harnessing our R&D initiative for premiumisation of our current product range and also leveraging innovation to introduce new products. In line with these priorities, we successfully commissioned our new Synthetic Ester manufacturing plant last month.

The new synthetic ester manufacturing plant will provide a strategic advantage to Savita by making it the first company in the world to manufacture and market all three classes of Transformer Fluids vis. Mineral Oil Based, Natural Ester Based as well as Synthetic Ester Based Transformer Fluids. The applications of these Esters are very versatile, and we will be able to leverage our existing client base to cross-sell these products while tapping new clientele. With these plant-based esters, we will have a more sustainable and environment friendly product range in the premium and synthetic categories. We plan to launch a new range of EV Coolants and immersion Cooling Fluids based on Esters from this plant. One of our products has already been approved by a reputed OEM as an EV coolant. We are also undertaking trials with another potential customer for immersion cooling. We are very excited about these new initiatives, and these will help us introduce new and futuristic high-performance fluids to our product range."

Mr. Gautam N. Mehra
Chairman and Managing Director

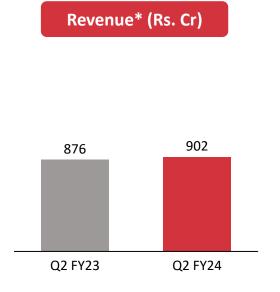
Key Highlights


- EBITDA per KL/MT stood at Rs.5,055 for Q2FY24 and at Rs.5,890 for H1FY24
- Commissioned new Synthetic Ester manufacturing plant at Mahad, Maharashtra with a designed capacity of 5,000 metric tons of which current operational capacity would be ~3,000 metric tonnes per annum

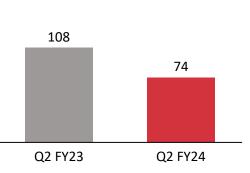
Q2 & H1 FY24 Performance Highlights

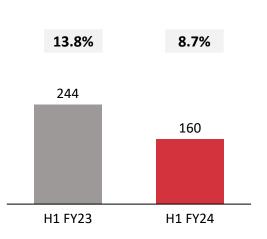


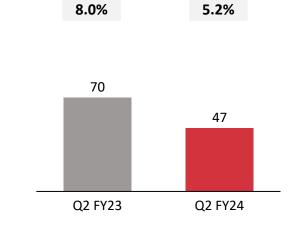
Margin



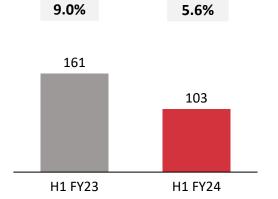








PAT (Rs. Cr)



1,775

H1 FY23

H1 FY24

1,837

Consolidated Profit & Loss Statement



Profit and Loss (in Rs. Crs)	Q2 FY24	Q2 FY23	YoY	H1 FY24	H1 FY23	YoY
Revenue from Operations	888.8	865.4		1,809.2	1,766.3	
Other Income	13.6	10.1		28.0	9.1	
Total Income	902.4	875.5	3.1%	1,837.2	1,775.4	3.5%
Cost of Goods Sold	733.4	680.0		1,488.8	1,322.7	
Employee Cost	20.5	19.3		41.8	41.2	
Other Expenses	74.7	68.2		146.6	167.1	
EBITDA	73.8	108.0	-31.6%	160.0	244.4	-34.5%
EBITDA Margin (%)	8.2%	12.3%		8.7%	13.8%	
Depreciation	4.9	5.0		9.6	9.7	
EBIT	68.9	103.0		150.4	234.7	
Finance Cost	9.4	10.0		18.0	18.0	
Exceptional Item Gain / (Loss)	0.0	0.0		0.0	0.0	
Profit before Tax	59.5	93.0		132.4	216.7	
Тах	12.6	23.2		29.8	56.1	
Profit After Tax	46.9	69.8	-32.8%	102.6	160.6	-36.1%
Profit After Tax Margin (%)	5.2%	8.0%		5.6%	9.0%	
EPS (in Rs)	6.80	10.10		14.85	23.24	

Consolidated Balance Sheet



Assets (in Rs. Crs)	Sep-23	Mar-23
1. Non - Current Assets	376.6	309.0
a. Property Plant & Equipments	165.0	170.5
b. CWIP	97.0	20.1
c. Investment Property	7.8	8.0
d. Intangible assets	1.1	1.1
e. Financial Assets		
(i) Investments	94.8	103.7
(ii) Loans	0.3	0.3
(iii) Other Financial Assets	6.6	1.1
f. Other Non - Current Assets	4.0	4.2
Current Assets	2,008.9	1,954.7
a. Inventories	800.8	828.6
b. Financial Assets		
(i)Investments	307.4	221.9
(ii)Trade receivables	749.3	749.9
(iii)Cash and cash equivalents	36.6	51.0
(iv)Bank balances other than cash and cash equivalents	3.8	8.1
(v) Loans	0.5	0.6
(vi) Others	80.5	5.7
c. Current Tax Assets (Net)	18.4	18.6
d. Other Current Assets	11.6	70.3
e. Assets classified as held for sale	0.0	0.0
Total Assets	2,385.5	2,263.7

Equity & Liabilities (in Rs. Crs)	Sep-23	Mar-23
Total Equity	1,524.0	1,449.0
Share Capital	13.8	13.8
Other Equity	1,510.2	1,435.2
Non-Controlling Interest	0.0	0.0
Non-Current Liabilities	9.2	9.7
a. Financial Liabilities		
(i) Borrowings	0.0	0.0
(ii) Lease Liabilities	0.1	0.1
(iii) Other Financial Liabilities	0.0	0.0
b. Provisions	7.4	7.4
c. Deferred Tax Liabilities	1.6	2.2
d. Other Non-Current Liabilities	0.1	0.0
Current Liabilities	852.3	805.0
Financial Liabilities		
(i) Borrowings	0.0	0.0
(ii) Trade Payables	733.9	733.3
(iii) Lease	0.1	0.1
(iv) Other Financial Liabilities	14.8	17.5
b. Other Current Liabilities	69.5	43.2
c. Current tax liabilities (net)	4.5	9.7
d. Provisions	29.5	1.2
Total Equity & Liabilities	2,385.5	2,263.7

- NIL borrowings
- Cash, Cash Equivalents & Investments stood near ~Rs. 443 Crs as on 30th September 2023

Consolidated Cash Flow Statement



Particulars (Rs. Crs)	Sep-23	Sep-22
Net Profit Before Tax	132.5	216.6
Adjustments for: Non -Cash Items / Other Investment or Financial Items	8.2	40.5
Operating profit before working capital changes	140.7	257.1
Changes in working capital	30.6	-296.6
Cash generated from Operations	171.3	-39.5
Direct taxes paid (net of refund)	-35.5	-40.8
Net Cash from Operating Activities	135.8	-80.3
Net Cash from Investing Activities	-136.9	66.5
Net Cash from Financing Activities	-13.2	-17.8
Net Decrease in Cash and Cash equivalents	-14.3	-31.6
Net Foreign exchange difference on translation of foreign operations	0.0	0.4
Add: Cash & Cash equivalents at the beginning of the period	50.9	60.1
Cash & Cash equivalents at the end of the period	36.6	28.9

Company Overview



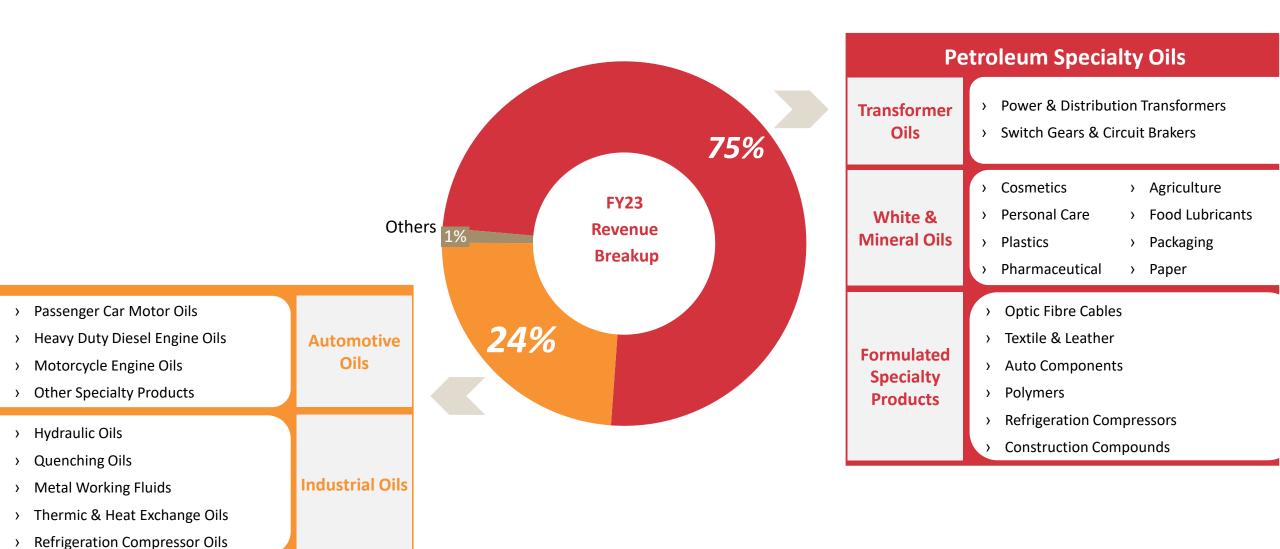
SAVITA: A Leading Manufacturer of Petroleum Specialty Products...





... with well insulated product portfolio catering to multiple industries





Lubricating Oils

Legacy of 60+ years



1961

Incorporation by Late Mr.
Nandkishore Mehra. Set
up 1st manufacturing unit
at Sakinaka, Mumbai to
manufacture liquid
paraffin as an import
substitute

1976

Set up first-of itskind R&D Centre in the private sector oil industry. 1994

Public issue and listing of SAVITA on the BSE and NSE

Associated with Idemitsu Kosan for Branded Lubricants

2007

Launched SAVSOL, SAVITA'S own brand of lubricating oils

SAVSOL LUBRICANTS 2015

Launched *bio*Transol

botransol
efficient | safe | eco-friendly

2020

Launched SAVSOL Bio Boost, one of India's most biodegradable engine oils

Established manufacturing unit at Turbhe on the outskirts of Mumbai for the manufacture of petroleum specialties

Set up another manufacturing plant at Mahad in Maharashtra Expanded manufacturing of petroleum specialties by setting up 4th manufacturing unit at Kharadpada, Silvassa

Set-up a fully automated, state-of-the-art manufacturing unit at Silli, Silvassa for the manufacture of entire range of petroleum specialty oils Re-launched SAVSOL in a new green avtaar



1969

1989

1998

2013

2018

2021

1961-2021

Product Portfolio



1. Transformer Oils







- > These oils are used as an insulating and cooling medium in distribution transformers, power transformers and instrumentation transformers
- Offer a full range of Transformer Oils under "TRANSOL" brand
- > Products delivered and tailor made to meet specifications for domestic and global customers

End User Industries

- TransformerManufacturers
- > Electricity Boards
- > Power Plant Operators



- Rising Investments over the next decade in transmission segment to support higher generation capacity and rural electrification
- Rising demand for modernization of aging grid infrastructure coupled with large scale capacity addition will boost the market



2. White & Mineral Oils





- > Offer wide range of highly refined specialty mineral oil based products under the "TECHNOL" and "SAVONOL" brand
- Also manufacture petroleum jellies like Ultima White, Snow White, Yellow Petroleum Jelly and other specific industrial grade petrolatum's under the brand "Savogel"
- > Key properties of this fluids are good lubricity, smoothness, softness and resistance to moisture in the formulations



End User Industries

- Personal Care
- > Pharmaceutical
- > Plastics
- > Elastomers
- > Rubber Compound



- The Indian personal care industry is witnessing a boom due to changing perceptions, growing awareness, and the rise of direct-to-consumer (D2C) companies making waves in the online retail space
- Growing demand of cosmetic and pharma products from urban & rural India

3. Formulated & Specialty Products







- > Specialized waxes and emulsions including paraffin wax emulsions, microcrystalline wax, Polyethylene wax, oxidized PE wax and a range of wax emulsions. Wax Emulsion protect coating and ink surfaces for diverse applications
- Cable filling and flooding compounds for copper cables as well as Optic Fiber Cables under "Savofil", "Savoflod" and "Vitagel" brand names. This compound helps moisture tolerance, softness and stability at an extreme temperature

End User Industries

- Optic Fibre Cables
- > Textile & Leather
- Auto components
- > Polymers
- Refrigeration Compressors
- ConstructionCompounds

Key Customers Finolex GODREJ & BOYCE

- The 5G Telecom spectrum auction held in 2022 and subsequent rollout of the network is expected to generate healthy demand for this product
- Growing demand from end user market
- Government Linked PLI Scheme

4. Automotive Oils – B2C Segment (1/2)



Apart from a sizable B2B business, we market our popular SAVSOL range of lubricants, greases and coolants to retail customers



- > The lubricant brand SAVSOL manufactures and markets high performance lubricants, fluids, coolants & greases and is amongst the fastest growing lubricant brand of India
- > It has a comprehensive range of automotive lubricants meeting the growing demand for sustainable products in various categories, i.e., Passenger Car Oils, Motorcycle Oils, Commercial Vehicle Oils, and Other Specialty Products
- > SAVSOL portfolio has products which successfully meets the latest & stringent BS VI emission norms for automobiles















4. Automotive Oils – B2B Segment (2/2)









Leading supplier of Automotive Oils in India



- > Savita Oil Technologies known for its high quality lubricant manufacturing with state-of-the-art plants and technology centre has been amongst preferred supplier to automotive OEMs for a wide range of lubricant applications
- > Trusted partner for leading automotive OEMs. Some of our OEM associations are existing for over two decades
- > A fully equipped technical and quality control lab ensures high quality standards

End User Industries

- > Two Wheelers
- > Four Wheelers
- Commercial Vehicles
- > Farm Equipment

Partnership for last Hero 25+ Years Mahindra 22+ Years SWARAJ 11+ Years TATA MOTORS 3+ Years

- Low vehicle density all global players focused on India story
- Increase in per capita income and improved infrastructure leading to rise in vehicle ownership
- Expansion of OEM franchise workshop network

5. Industrials Oils





> Savita Oil Technologies has been a trusted partner to Industrial OEMs for a wide range of lubricant application needs.

> It has an elaborate product portfolio under Brand "SAVSOL" catering to various Industrial applications and provides excellent lubrication, performance and protection to different types of Machines and Industrial Equipment

The exhaustive portfolio includes wide range of Hydraulic Oils, Turbine Oils, Thermic Fluids, Heavy Duty Industrial Gear Oils, Transmission Oils, Greases, Heat Treatment (Quenching Oils), Metal Working Oils and other Specialty Oils



End User Industries

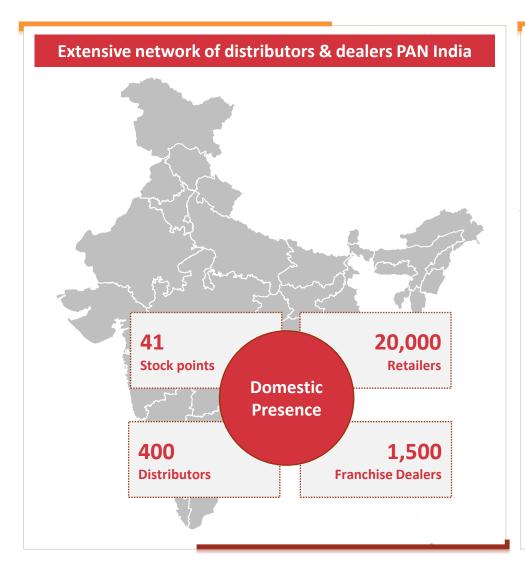
Industrial Machines & Equipment

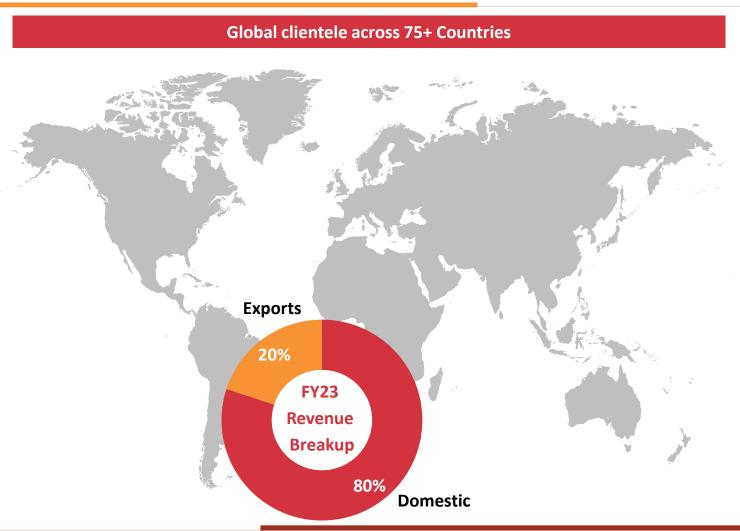


- Maintenance of existing and new industrial machines & equipment
- Make in India Increased manufacturing activity
- Enhanced infrastructure development

Wide Distribution Reach







State of the Art, ISO Certified Plants



Our facilities meet the growing demand for sustainable products and services.

The multipurpose facilities help in delivering Competitively Priced Products with Highest Quality Standards





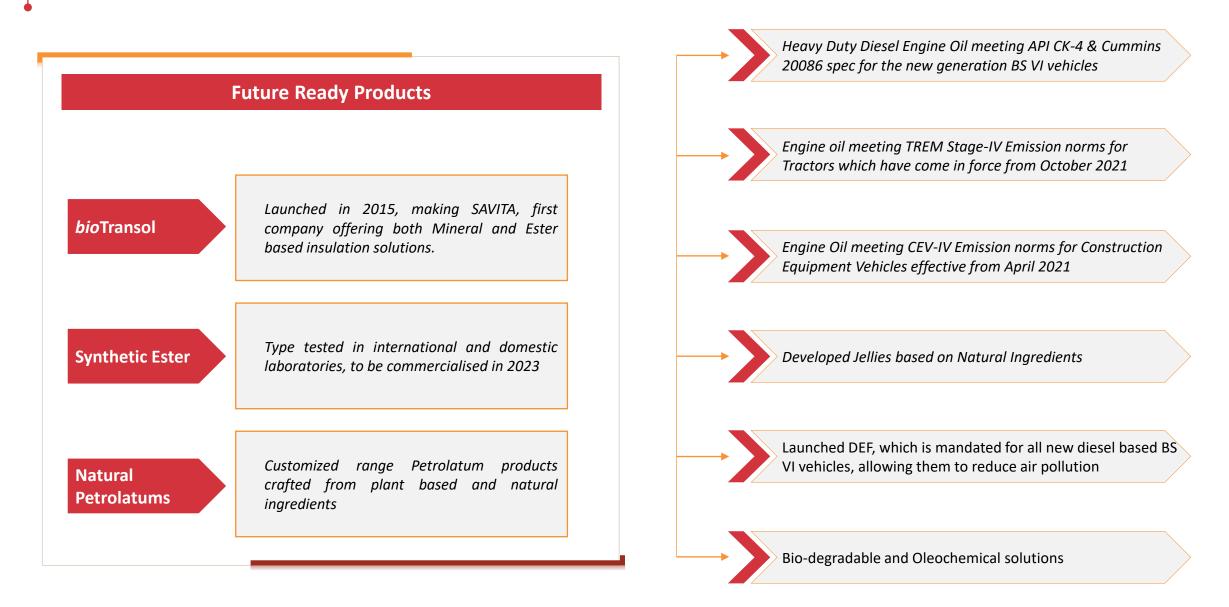




	Unit I –Navi Mumbai	Unit II –Mahad, Savita Polymers	Unit III –Kharadpada, Silvassa	Unit IV –Silli, Silvassa
Setup	· 1969	> 1989	> 1998	> 2013
	> Transformer Oils	> Formulated & Specialty Products	> Lubricating Oils	> Transformer Oils
Major Products	> White Oils	> Optic Fibre Compounds	> Specialty Oil Products	> White Oils
		> Compressor Oils and Chain Lubricants		
Zero Liquid Discharge	✓	Discharge treated through common ETP	✓	✓

Focused on Product Innovation - Geared for Tomorrow





Strategic Priorities







Widen Distribution Network

 Accelerate expansion of Industrial distribution network in identified segments is a key pillar for Savsol Growth Strategy



Innovation for Sustainable Products

- Launched Synthetic Ester in FY22
- > Commissioning of new Synthetic Ester Fluid plant in Q2FY24 which will manufacture highperformance fluids
- This fluid is amongst the most robust fluids for Transformers and will allow SAVITA to offer the entire range of Transformer Fluid Solutions unlike any other company
- > Expand Product Portfolio with environment friendly products

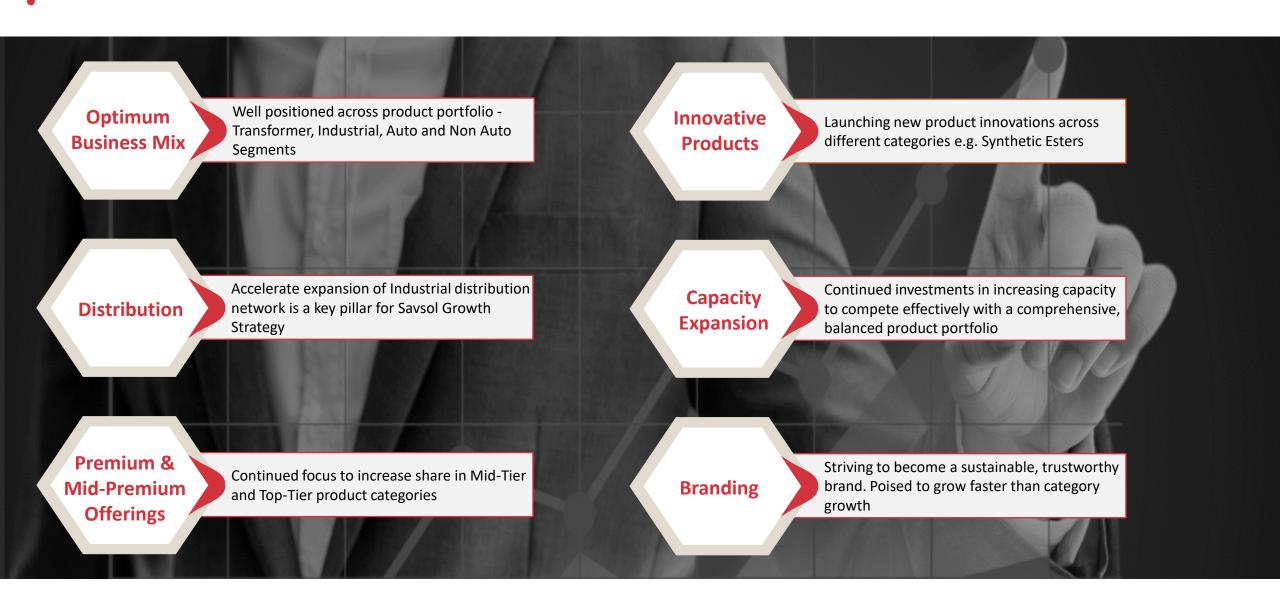


Augment Value Added Product Portfolio

- > Initiatives to support governments vision of circular economy
- > Adding higher value products in chemical sphere through organic or inorganic ventures

Well Positioned to Capture Growth





Board of Directors





Gautam Mehra, Chairman & Managing Director

- > Three decades of Experience
- > B.E. (Chem), M.B.A. from University of California (Berkeley)
- Under his leadership and guidance, the Company has successfully led the core business of Petroleum Specialties to new heights year after year



Suhas Dixit, Whole time-Director

- 40 years of experience in the fields of Accounting, Finance and Taxation
- Chartered Accountant & Cost Accountant



Siddharth Mehra, Whole Time Director

- More than 7 years of experience
- Holds a B. Sc in Technical Systems Management from University of Illinois (USA) & Master's degree of Science in Management from London School of Economics and Political Science
- Actively involved in the field of Business Development & Marketing



Meghana Dalal, Independent Director

- Three decades of experience and has specialized in Management of Corporate Emoluments across various Industries
- Commerce graduate and fellow member of Institute of Chartered Accountants of India
- Director of Chetan Dalal Investigation and Management Services
 Private Limited



Ravindra Pisharody, Independent Director

- > 35 year of executive experience
- > B. Tech from IIT, Kharagpur and PGDM from IIM, Calcutta
- National, Regional and Global leadership roles in Sales & Marketing, Strategy Development



Hariharan Sunder, Independent Director

- 35 years of experience in finance, taxation, accounts, legal, secretarial, international business
- > B.COM & Chartered Accountant
- General corporate management including stints with Raymond Limited and Jost's Engineering Company Limited among others

Key Certificates

















"AS TO FIRE HAZARD ONLY"
Biotransol HF
"CLASSED 4 to 5 less hazardous than
paraffin oil with respect to fire hazard".
MH62641







Government Recognized Star Export House



Responsible Corporate



- > High Focus on Energy Saving
- Installed and commissioned Roof Top Solar Units at the 4 plants with combined capacity in excess of 650 KWp
- Investing in renewable energy installations since 1999 with over 53 MW of installed capacity



Partnered with Bhaktivedanta Hospital & Research Institute for the construction of General Operation Theatres and purchase of X-Ray and Diagnostic Machines & Equipments in the New Hospital Building at Mira Road, Thane, Maharashtra



Sponsored Akshaya Patra Foundation's activities, which provided mid-day meals to 10,000+ children in Silvassa



Supported Akshay Patra Foundation with five food delivery vehicles to reach out to more malnourished and food-deprived children



- The company's internal control systems are in line with size, scale and complexity of its operations
- Have suitable Risk Management Framework
- Promotes ethical behaviour in all its business activities and has Whistle Blower Policy
- > The Company is a member of:
 - Confederation of Indian Industry (CII)
 - Bombay Chamber of Commerce and Industry (BCCI)
 - Indian Merchant Chamber (IMC)
 - Indian Electrical & Electronics Manufacturers' Association (IEEMA)
 - Indian Transformer Manufacturers Association (ITMA)
 - Electrical Research and Development Association (ERDA)
 - CHEMEXCIL
 - Manufacturers of Petroleum Specialties Association (MOPSA)



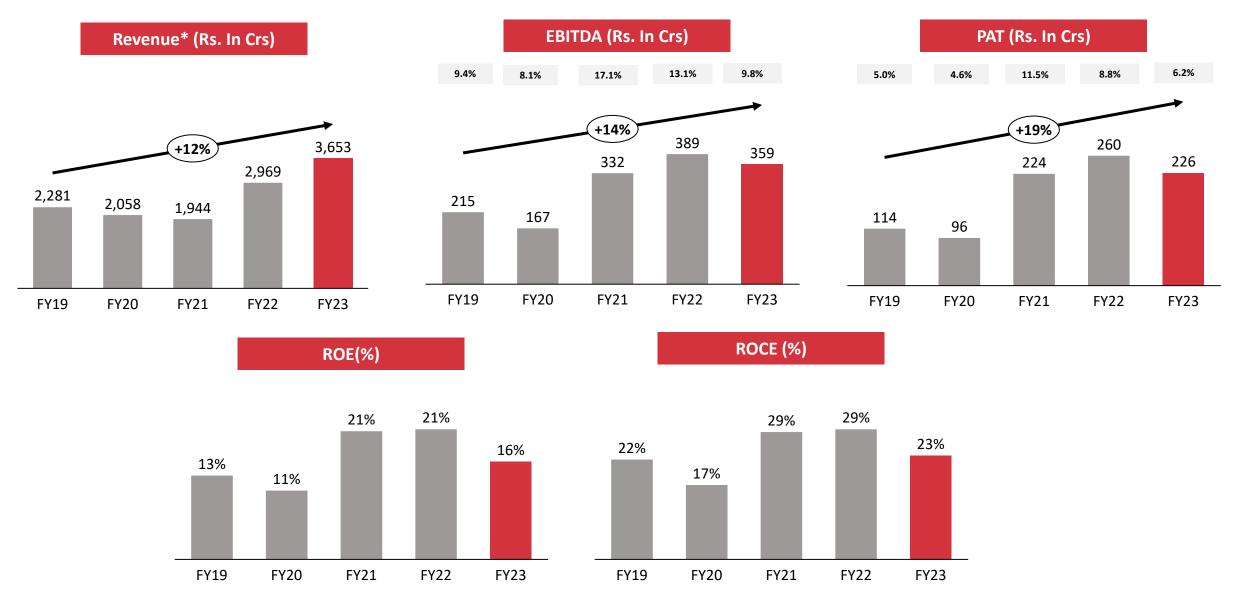


Historical Highlights



Standalone Historical Financial Highlights

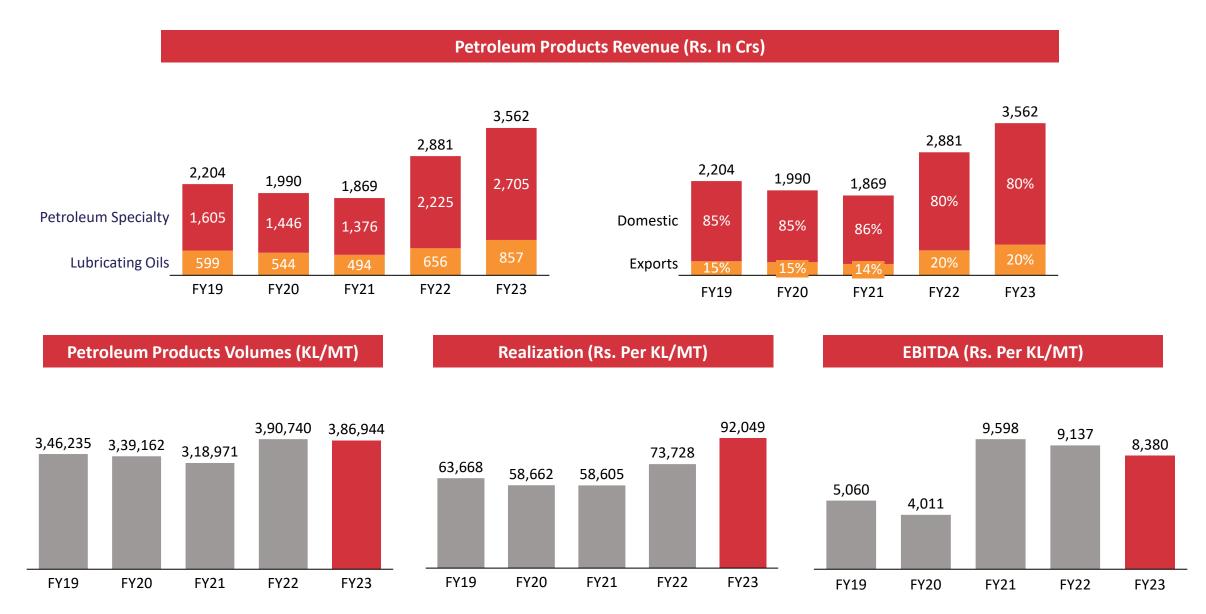




On Standalone Basis

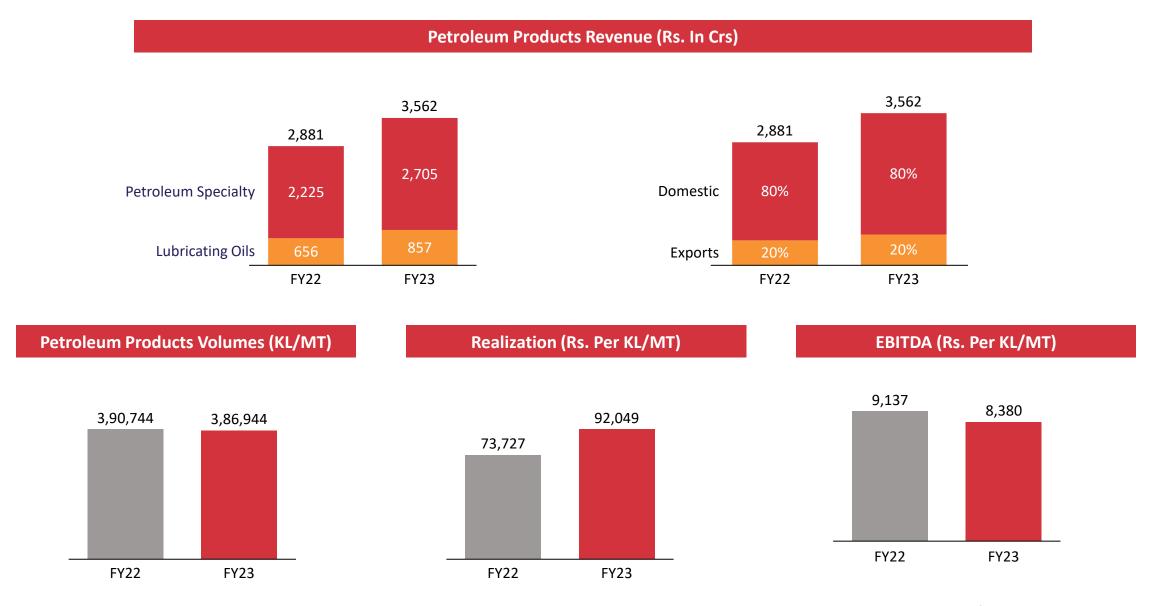






Consolidated Historical Financial Highlights (Petroleum Products)





Consolidated Balance Sheet



Assets (in Rs. Crs)	Mar-23	Mar-22
1. Non - Current Assets	309.0	278.1
a. Property Plant & Equipments	170.5	174.6
b. CWIP	20.1	4.8
c. Investment Property	8.0	8.4
d. Intangible assets	1.1	1.3
e. Financial Assets		
(i) Investments	103.7	83.7
(ii) Loans	0.3	0.2
(iii) Other Financial Assets	1.1	0.8
f. Other Non - Current Assets	4.2	4.3
Current Assets	1,954.7	1,711.1
a. Inventories	828.6	590.7
b. Financial Assets		
(i)Investments	221.9	384.6
(ii)Trade receivables	749.9	590.2
(iii)Cash and cash equivalents	51.0	60.1
(iv)Bank balances other than cash and cash equivalents	8.1	7.8
(v) Loans	0.6	0.4
(vi) Others	5.7	4.0
c. Current Tax Assets (Net)	18.6	15.0
d. Other Current Assets	70.3	58.3
e.Assets classified as held for sale	0.0	0.0
Total Assets	2,263.7	1,989.2

Equity & Liabilities (in Rs. Crs)	Mar-23	Mar-22
Total Equity	1,449.0	1,257.9
Share Capital	13.8	13.8
Other Equity	1,435.2	1,244.1
Non Controlling Interest	0.0	0.0
Non-Current Liabilities	9.7	11.1
a. Financial Liabilities		
(i) Borrowings	0.0	0.0
(ii) Lease Liabilities	0.1	0.1
(iii) Other Financial Liabilities	0.0	0.0
b. Provisions	7.4	7.2
c. Deferred Tax Liabilities	2.2	3.8
d. Other Non Current Liabilities	0.0	0.0
Current Liabilities	805.0	720.2
Financial Liabilities		
(i) Borrowings	0.0	0.0
(ii) Trade Payables	733.3	633.1
(iii) Lease	0.1	0.1
(iv) Other Financial Liabilities	17.5	17.9
b. Other Current Liabilities	43.2	59.6
c. Current tax liabilities (net)	9.7	8.3
d. Provisions	1.2	1.2
Total Equity & Liabilities	2,263.7	1,989.2

- NIL borrowings
- Cash, Cash Equivalents & Investments stood near ~Rs. 385 Crs as on 31st March 2023

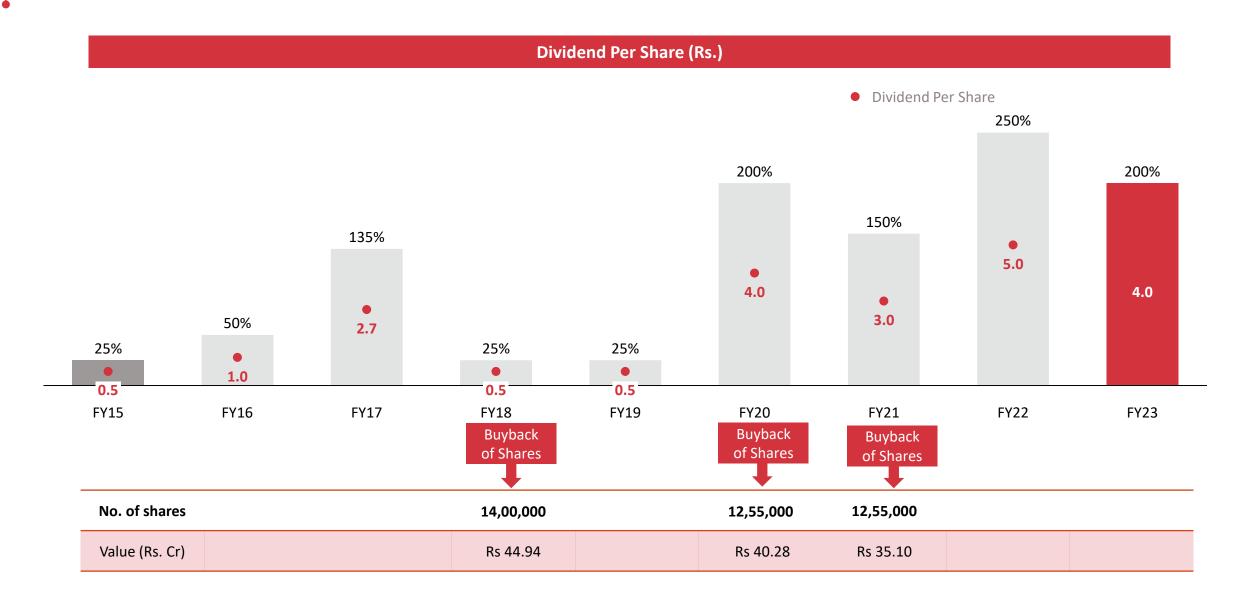
Consolidated Cash Flow Statement



Particulars (Rs. Crs)	FY23	FY22
Net Profit Before Tax	302.8	348.4
Adjustments for: Non -Cash Items / Other Investment or Financial Items	40.8	25.8
Operating profit before working capital changes	343.6	374.2
Changes in working capital	-330.3	80.6
Cash generated from Operations	13.3	454.8
Direct taxes paid (net of refund)	-77.5	-85.5
Net Cash from Operating Activities	-64.2	369.3
Net Cash from Investing Activities	123.8	-299.4
Net Cash from Financing Activities	-68.7	-75.6
Net Decrease in Cash and Cash equivalents	-9.1	-5.7
Net Foreign exchange difference on translation of foreign operations	0.0	1.3
Add: Cash & Cash equivalents at the beginning of the period	60.1	64.5
Cash & Cash equivalents at the end of the period	51.0	60.1

Consistent Record of Dividends Since Listing in 1994







Track record of consistent performance





Thank You

Company:



Savita Oil Technologies Ltd.

CIN- L24100MH1961PLC012066

Mr. Uday Rege - Company Secretary & Executive VP - Legal

Email - <u>legal@savita.com</u>

www.savita.com

Investor relations advisor:

$SGA^{\underline{\tt Strategic\ Growth\ Advisors}}$

Strategic Growth Advisors Pvt. Ltd.

CIN - U74140MH2010PTC204285

Ms. Shikha Puri / Mr. Shrikant Sangani

Email - shikha.puri@sgapl.net/shrikant.sangani@sgapl.net

+91 9819282743 / +91 9619595686

www.sgapl.net

