7<sup>th</sup> February 2024 IOLCP/CGC/2024

National Stock Exchange of India Ltd.

Exchange Plaza, Plot no. C/1, G Block, Bandra-Kurla Complex, Bandra (E), Mumbai - 400 051

**Security Symbol: IOLCP** 

**BSE Limited,** 

Pheroze Jeejeebhoy Tower, Dalal Street, Mumbai- 400 001

Security Code: 524164

Subject: Investor Presentation – Q3 & M9 FY24.

Dear Sir,

Please find enclosed herewith Investor Presentation on the Financial Results of the Company for the quarter and nine months ended 31<sup>st</sup> December 2023. This presentation is being submitted in compliance with Regulation 30 of the SEBI (Listing Obligations and Disclosure Requirements) Regulations, 2015, as amended.

This presentation is also made available on the Company's website <a href="https://www.iolcp.com">www.iolcp.com</a>

Thanking You,

Yours faithfully, For IOL Chemicals and Pharmaceuticals Limited

Ph.: +91-1679 -285285-86, Fax: +91-1679-285292

Abhay Raj Singh Sr. Vice President & Company Secretary



# IOL Chemicals and Pharmaceuticals Limited

Q3 & 9M FY24 Investor Presentation February 2024



#### Disclaimer



This presentation has been prepared by IOL Chemicals & Pharmaceuticals Limited (the "Companies", IOL) solely for information purposes and does not constitute any offer, recommendation or invitation to purchase or subscribe for any securities, and shall not form the basis or be relied on in connection with any contract or binding commitment what so ever. No offering of securities of the companies will be made except by means of a statutory offering document containing detailed information about the Companies.

This Presentation has been prepared by the Companies based on information and data which the Companies considers reliable, but the Companies makes no representation or warranty, express or implied, whatsoever, and no reliance shall be placed on, the truth, accuracy, completeness, fairness and reasonableness of the contents of this Presentation. This Presentation may not be all inclusive and may not contain all of the information that you may consider material. Any liability in respect of the contents of, or any omission from, this Presentation is expressly excluded.

Certain matters discussed in this Presentation may contain statements regarding the companies market opportunity and business prospects that are individually and collectively forward-looking statements. Such forward-looking statements are not guarantees of future performance and are subject to known and unknown risks, uncertainties and assumptions that are difficult to predict. These risks and uncertainties include, but are not limited to, the performance of the Indian economy and of the economies of various international markets, the performance of the industry in India and world-wide, competition, the companies ability to successfully implement its strategy, the companies future levels of growth and expansion, technological implementation, changes and advancements, changes in revenue, income or cash flows, the companies market preferences and its exposure to market risks, as well as other risks. The companies actual results, levels of activity, performance or achievements could differ materially and adversely from results expressed in or implied by this Presentation. The companies assumes no obligation to update any forward-looking information contained in this Presentation. Any forward-looking statements and projections made by third parties included in this Presentation are not adopted by the companies and the companies is not responsible for such third party statements and projections.



#### **Table of Contents**



### **01** IOLCP at a glance

- About IOL Chemicals and Pharmaceuticals Ltd.
- Q3 FY24 & 9M-FY24 Performance
- Geographical & Segmental Highlights

#### **02** Financial Highlights

- Quarterly & nine monthly Income Statement
- Growing top-line
- Building Assets
- Cash Flow Statement
- 5 years performance highlights
- Diversified Revenue base

#### **03** Company Overview

- The Journey
- Core management team
- Board of Directors
- Certification & Accreditation

#### **04** Business Overview

- Pharmaceutical-Building API Portfolio
- Specialty Chemicals-Capitalizing on global demand
- Manufacturing Facilities
- Ensuring a Sustainable Tomorrow Through ESG Initiatives

### **05** Industry Overview

- Pharmaceutical-Emerging strongly out of pandemic
- Chemical Sector- An era of sustained robust growth

### **06** Way Forward

- Charting a path to success
- Expanding the non-Ibuprofen business
- Summary



#### IOL Chemicals & Pharma - Overview



Incorporated in 1986, IOLCP is one of the leading API Pharmaceuticals company and is a significant player in the field of specialty chemicals with world class facilities

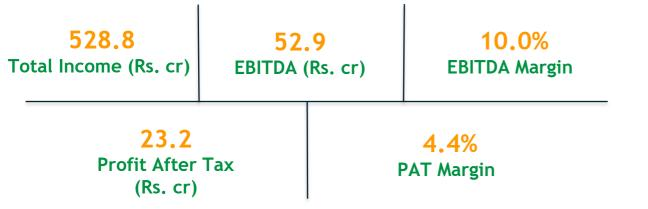




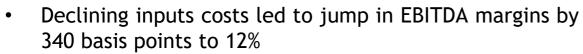
#### Q3 & 9M-FY24 Performance



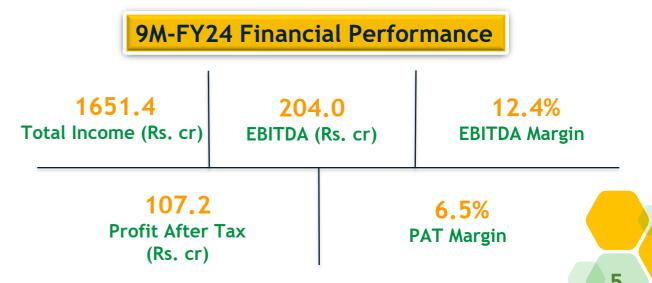
#### **Q3FY24 Financial Performance**



- Received CEP Certificate for Losartan Potassium issued by EDQM which will enable higher export to European market
- The Board declared an Interim Dividend of Rs.5/- per equity share



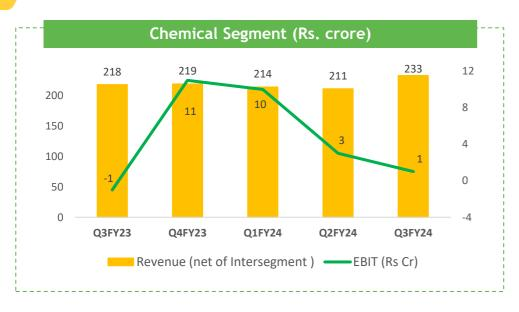
• EBIT margin for API segment grows by 360 basis points to 14%

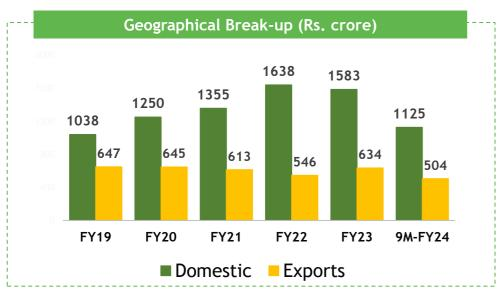


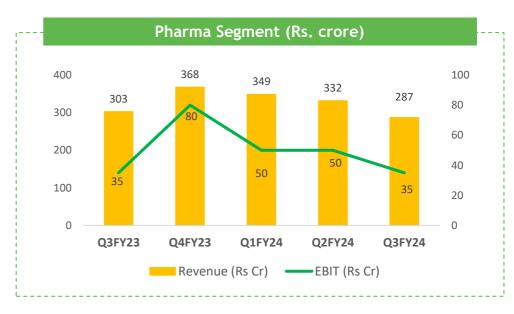


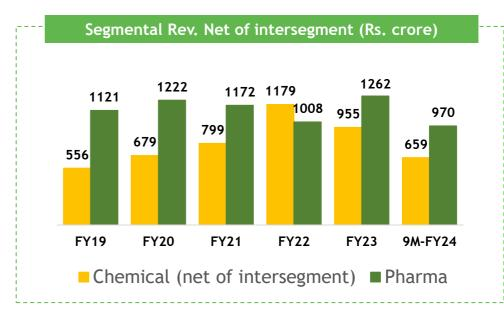
### Geographical and Segmental highlights













# FINANCIAL HIGHLIGHTS



# Quarterly & Nine monthly Income Statement



Particulars (Rs. Cr)	Q3 FY24	Q3 FY23	YoY	Q2 FY24	9M FY24	9M FY23	YoY
Revenues	520.4	523.5	-0.6%	545.3	1,628.9	1,629.9	-0.1%
Other Income	8.4	6.6		7.1	22.6	16.9	
Total Income	528.8	530.1	-0.2%	552.4	1,651.5	1,646.8	0.3%
Total Expenses	475.9	480.4		481.2	1,447.4	1,499.2	
EBITDA	52.90	49.70	6.4%	71.2	204.1	147.6	38.3%
EBITDA Margin (%)	10.0%	9.4%	60 bps	12.9%	12.4%	9.0%	340 bps
Depreciation	16.3	11.7		15.7	46.4	34.0	
Finance Cost	4.3	4.7		4.4	12.7	11.6	
Profit Before Exceptional Items	32.3	33.3	-3.0%	51.1	145.0	102.0	42.2%
Exceptional items (Expense) / Income	-	-	-	-	-	-	-
Profit Before Tax	32.3	33.3	-3.0%	51.1	145.0	102.0	42.2%
Tax	9.0	9.1		13.3	37.6	27.3	
Profit After Tax	23.3	24.2	-3.7%	37.8	107.4	74.7	43.8%
PAT Margin (%)	4.4%	4.6%	-20 bps	6.8%	6.5%	4.5%	200 bps
Other Comprehensive Income	0.1	-0.3		-0.5	-1.6	-1.0	
Total Comprehensive Income	23.4	23.9		37.3	105.8	73.7	
Basic & Diluted EPS (INR)	4.0	4.1		6.4	18.3	12.7	



# **Growing top-line**



Particulars (Rs. Cr)	FY19	FY20	FY21	FY22	FY23	9M-FY24
Revenues	1,685.3	1,894.5	1,967.0	2,184.0	2,217.1	1,628.9
Other Income	10.4	16.0	24.3	32.0	25.6	22.6
Total Income	1,695.7	1,910.5	1,991.3	2,216.0	2,242.7	1,651.5
Total Expenses	1,275.7	1,320.6	1,375.2	1,927.6	1,990.6	1,447.4
EBITDA	420.0	589.9	616.1	288.4	252.1	204.1
EBITDA Margin (%)	24.8%	30.9%	30.9%	13.0%	11.2%	12.4%
Depreciation	32.5	35.7	38.9	43.3	46.1	46.4
Finance Cost	51.4	20.9	5.8	8.3	16.5	12.7
Profit Before Exceptional Items	336.1	533.3	571.4	236.8	189.5	145.0
Exceptional items (Expense) / Income				-13.9		-
Profit Before Tax	336.1	533.3	571.4	222.9	189.5	145.0
Tax	99.5	172	126.8	57.2	49.5	37.6
Profit After Tax	236.6	361.3	444.6	165.7	140.0	107.4
PAT Margin (%)	14.0%	18.9%	22.3%	7.5%	6.2%	6.5%
Other Comprehensive Income	-1.4	-1.52	-2.14	-0.6	-0.2	-1.6
Total Comprehensive Income	235.2	359.8	442.5	165.1	139.8	105.8
Basic & Diluted EPS (INR)	42.1	63.4	76.2	28.2	23.8	18.3



# **Building assets**



Balance Sheet (Rs. Cr)	FY19	FY20	FY21	FY22	FY23	H1-FY24
Shareholders' Funds	474.3	813.5	1260.4	1390.3	1506.6	1588.8
Debt	284.0	56.0	0.0	0.0	0.0	0.0
Total Non-current Liabilities	20.8	79.7	59.1	56.6	58.1	61.5
Total Current Liabilities	162.8	220.6	290.6	513.4	455.9	429.9
Equity & Liabilities	941.9	1169.8	1610.1	1960.3	2020.6	2080.2
Fixed Assets	438.7	488.2	560.6	665.8	841.0	894.5
Fixed Deposits (Non-Current)	6.9	5.3	21.2	203.7	230.7	203.7
Other Non-Current Assets	8.3	5.4	6.0	12.0	29.8	63.6
Non Current Assets	453.8	498.9	587.8	881.5	1101.5	1161.8
Investments	0.1	0.1	1.2	2.4	2.6	2.7
Cash & Bank Balances	29.6	154.7	364.8	137.9	20.9	58.4
Other Current Assets	458.4	516.1	656.3	938.5	895.6	857.3
Current Assets	488.1	670.9	1022.3	1078.8	919.1	918.4
Assets	941.9	1169.8	1610.1	1960.3	2020.6	2080.2



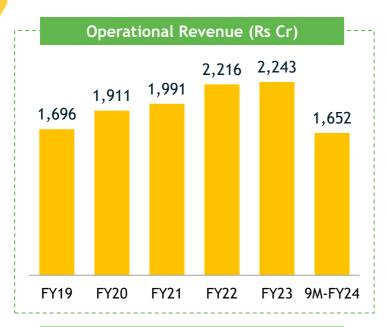
## **Cash Flow Statement**

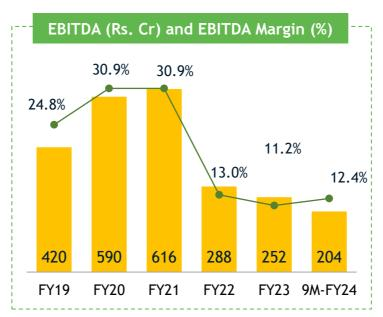


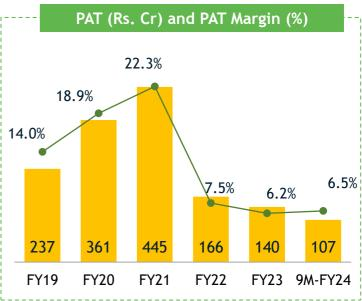
Particulars (Rs. Cr)	FY19	FY20	FY21	FY22	FY23	H1-FY24
Profit before tax	336.15	533.24	571.39	222.84	189.49	112.63
Adjustments for: Non Cash Items / Other Investment or Financial Items	82.35	51.93	27.15	33.12	44.42	29.60
Operating profit before working capital changes	418.50	585.17	598.54	255.96	233.91	142.23
Changes in working capital	-77.64	2.78	-76.51	-102.34	-63.67	49.09
Cash generated from Operations	340.86	587.95	522.03	153.62	170.24	191.32
Income tax paid(net)	-67.69	-117.15	-142.25	-62.58	-47.10	-31.00
Net cash flow from operating activities	273.17	470.80	379.78	91.04	123.14	160.32
Net cash flow from investing activities	-63.04	-184.23	-317.25	-120.62	-119.19	-129.07
Net cash from financing activities	-197.46	-271.89	-58.28	-1.64	-4.11	-29.14
Net Increase/Decrease in Cash and Cash equivalents	12.67	14.68	4.25	-31.22	-0.16	2.11
Cash & Cash equivalents at the beginning of the period	0.74	13.41	28.09	32.34	1.12	0.96
Cash & Cash equivalents at the end of the period	13.41	28.09	32.34	1.12	0.96	3.07

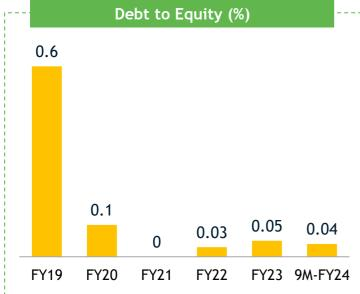
### **5-years Performance**

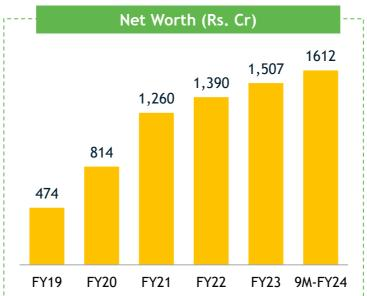


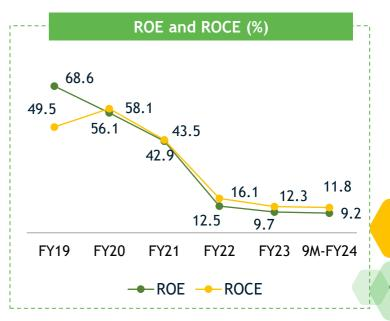








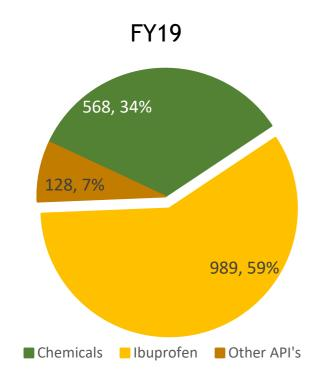


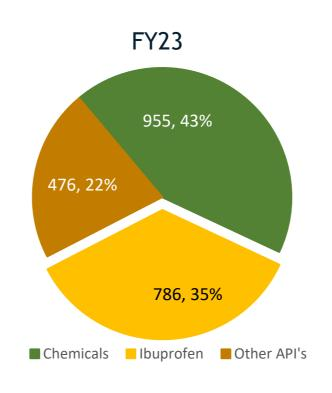


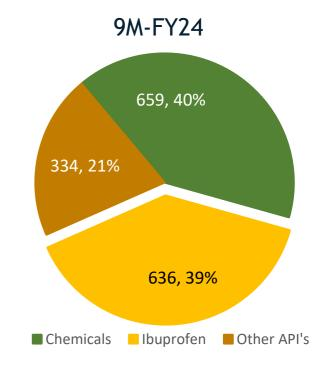
















# **COMPANY OVERVIEW**



### The Journey





1999 - Commencement of Acetic Anhydride Plant

■ 2009 - Commencement of IBB, MCA and Acetyl **Chloride Plants** 

■ 2010 - Listing on NSE Co-Generation Plant - 13MW

■ 2015 - USFDA, EIR for Ibuprofen

**2016 - Unit-03 for new** product launches

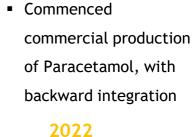
2015 - 16

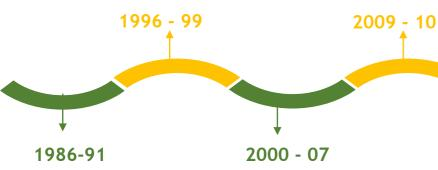
**2019 -** Unit-06 for Pantoprazole (Dedicated)

2020 - Unit-07 Metformin

(Dedicated)

2019 - 20





■ 2000 - Commencement of Ibuprofen Unit-1

■ 2007 - Unit-01 Ibuprofen (Dedicated) Co-Generation Plant - 4MW

■ 2012 - Commencement of Unit-02 for Multi Product

2012 - 13

2013 - Received EUGMP Certification



Unit-2 as Dedicated facility for Ibuprofen

**2018 - Unit-04** Metformin (Dedicated) Unit-05 Clopidogrel & **Fenofibrate** 

■ Unit-08 & Unit-10\* for Multi Products

Paracetamol capacity has been increased to 3,600 TPA.

2023

Commenced plant for Acetic Anhydride



Incorporated &

established

Acetic Acid Plant

### Core management team

#### Varinder Gupta

(Managing Director)

Wide and rich experience of more than 35 years in the chemical & fertilizer industry and along with a comprehensive approach and strong Pharma API industry oversight has paved a way for innovation and excellence



 Possesses requisite qualification and experience in the Company's business. He oversees the nonibuprofen API and chemical business, R&D, regulatory, digital marketing, and strategic decisions. The non-ibuprofen API business is doing good and meeting its targets under his leadership.

#### Vikas Vij (Chief Executive Officer\*)

- Dynamic career spanning over 30 years showing year-on-year success in achieving profitability and business growth for various companies like Sun Pharma, Ranbaxy, Cipla leading API segment and Access Business Unit among others
- Has handled leadership roles across Pharma Value chain and Speciality Chemicals and achieved multi-million dollar sales target









 Academically equipped with knowledge and possesses organizational capacity. He has worked in strategic department of the Company and played a main role in guiding Chemical and Pharmaceutical business of the company. He has been vital to the functioning of the company over the last 7 years



#### Kushal Kumar Rana

(Director - Works)

- Bachelor's in Chemistry, Physics, Math and Master's degree in Chemistry
- Over 30 years in the pharmaceutical industry in companies like Morepen Laboratories, Chemiplast Industries
- His expertise lies in looking after quality assurance, quality control & corporate regulatory affairs





IOL Chemicals And Pharmaceuticals Limited

#### **Board of Directors**





#### Rajender Mohan Malla

(Chairman and Independent Director)

- With four decades of experience held top and significant decision-making positions in Banks, Financial Institutions & NBFCs
- In his most recent executive roles, he was MD & CEO of PTC India Financial Services Limited (PFS), and prior to that CMD of IDBI



- Dr. Sandhya is working as the principal of Guru Nanak Institute of Management & technology, Ludhiana and has vast 22 year experience to her credit
- She has published seven books in addition to numerous papers published in reputed National & international Journals







## Harpal Singh

(Independent Director)

- Over 35 year's experience of banking and financial services
- Most recently he was General Manager of Punjab National Bank and headed entire operations of bank in State of Punjab from 2010 to 2015

# Sharad Tyagi (Independent Director)

- Over 35 years of intrapreneurship in India and international markets in diverse industries including pharmaceuticals, OTC, automotive catalysts and specialty chemicals
- Most recently until December 2020, he was the Managing Director for Boehringer Ingelheim (BI) (2009-2020), India

#### **Certifications and Accreditations**





Approved USFDA facility since 2015, recertified in 2019



EUGMP Certification in 2013. 2017 & Recertification in 2020



Certificate of Suitability from **EDQM** 



Certified Halal in accordance with Shariah Board Guidelines



Ministry of Food and **Drug Safety** 

Certificate of DMF Registration From MFDS Korea



ISO 9001:2015, 14001:2015 & 45001:2018



Certified Kosher



Certified WHOGMP (COPP)



Written confirmation from **CDSCO** 



Certificate of Occupational Health & Safety Management System, OHS 586128





**GMP** Certificate by Ministry of Industry and Trade of the Russian Federation



State Food and Drug Administration

> Manufacturing License, GMP



**CEP Certificate for** Losartan Potassium issued by EDQM





**BUSINESS OVERVIEW** 



### Pharmaceuticals - Building API portfolio



IOLCP is the largest producer of Ibuprofen with ~35% Global share and the only company worldwide being backward integrated for all Intermediates and Key Starting Material of Ibuprofen having a capacity of 12000+ MT

- Dedicated USFDA approved facilities for Ibuprofen
- Among the largest producer of Metformin in India
- EUGMP Certification from National Institute of Pharmacy and Nutrition, Hungary for 12 APIs.
- Received approval from Korean FDA for 2 products and 6 products from Russian regulatory Authorities
- Filed 15 DMFs with USFDA & 10 CEP with EDQM.

#### **Product Portfolio**

Existing Porffolio						
Ibuprofen	Clopidogrel	Losartan Potassium				
Ibuprofen Lysinate	Pantoprazole Sodium	Levetiracetam				
Ibuprofen Sodium	Fenofibrate	Paracetamol				
Dex-Ibuprofen	Gabapentin					
Metformin HCL	Lamotrigine					

#### Product application across various therapeutic areas



Anti - Inflammatory



Analgesic & Antipyretic



Anti - Diabetic



Anti - Convulsant



Anti - Platelet



Anti - Cholelithic



Anti- Cholesterol



Proton Pump Inhibitor





#### Specialty chemicals - capitalizing on global demand



IOLCP first commenced manufacturing Ethyl Acetate in 1996, with a starting capacity of 3000 TPA Today, the Company has grown this business to become the largest single location plant in India, with a production capacity of 1,00,000 TPA

- Commenced plant for Acetic Anhydride, which shall be used for captive consumption as well as merchant sale
- India's second largest manufacturer for Iso Butyl Benzene (IBB) with
   ~30% global share
- Received REACH Certificate for ethyl acetate and is exported to over
   40 countries worldwide
- Asia's first continuous dual technology (green chemistry) plant for MCA and Acetyl Chloride

#### **Product Portfolio**





Acetyl Chloride 5,200 TPA



Iso Butyl Benzene 12,000 TPA



Mono Chloro Acetic Acid 7,200 TPA



Acetic Anhydride 25,000 TPA

#### Product application across diversified industries



Food processing



**Textiles** 



Flexible Packaging



Ink



Pharma



**Paints** 



Chemical Intermediate



**Pesticides** 



## Manufacturing facilities













API manufactured in batch manner and intermediates & Specialty chemicals in continuous product delivery manner based on DCS technology

Dedicated and multiproduct blocks involved in manufacturing of APIs

Facility is coupled with ISO class-8 HVAC system, PSA Nitrogen & Purified water along with 127 MTPH steam generation capacity with multiple boilers

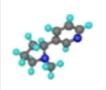
Manufacturing facilities involves -Reactions, Filteration, Centrifugation, Drying, Blending & Sieving, Micronization operation

Four stage treatment zero discharge ETP, solvent recovery plants & EHS cell as a part of the facility

Dedicated decentralized utilities from -20 to 275 deg.C temp and dedicated co-generation plant of 17MW

#### Research & Development





Working on generic molecules with latest equipment & techniques for process development



DSIR approved facility for research & development



In-house development of multi step products



# Ensuring a Sustainable Tomorrow Through ESG Initiatives





#### **Environment**

- Committed to ensure that our operations have minimal impact on the environment
- Constantly monitoring environmental footprints and implementing relevant initiatives.
- We have installed a Continuous Air Quality Monitoring System (CAAQMS) to monitor real-time concentrations of all key pollutants in ambient air.
- Our continuous efforts have resulted in a 4.58% reduction in Scope-01 greenhouse gas (GHG) emissions during FY 2022-23.
- Our targets include a reduction in Scope-01 emissions by 45.21% and 100% reduction in Scope-02 emissions by 2035, based on the baseline emissions of FY 2021-22



#### Governance

We prioritize strong and effective corporate governance to ensure the best interests of all our stakeholders.



95% Water neutral



48% Reduction in carbon intensity

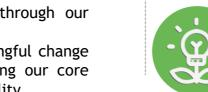


100% Zero Liquid Discharge (ZLD)



48%

Power requirement met via renewable energy



99%
Usage of renewable energy by employing green fuel rice husk



83.5% Reduction in freshwater consumption in cooling towers



#### Social

- Committed towards making a difference in the lives of communities surrounding our operations through our CSR efforts
- We strive to create sustainable and meaningful change through our philanthropic efforts, reflecting our core values and commitment to social responsibility.





### Pharmaceuticals - Emerging strongly out of pandemic



#### Indian API Market

- Active Pharmaceutical Ingredient is a crucial segment of the pharma industry, contributing to around 35% of the market
- India is the 3rd largest producer of API accounting for an 8% share of the Global API Industry.
- About 500+ different APIs are manufactured in India, and it contributes 57% of APIs to prequalified list of the WHO.
- India imported US \$4.4 billion worth of API's constituting ~56% of total Pharma Imports in FY23.
- Substantial reliance on China which in both value and volume terms constituted 71% and 75% respectively of total API imports in FY23 by India is a concern

#### World Pharmaceutical Industry







#### **Indian Pharmaceutical Industry**









#### Specialty Chemicals - an era of sustained robust growth



- India is expected to become a \$1,000 Bn chemicals market by 2040, currently constituting 3.4% share of the global chemical market
- Specialty Chemical account for 20% of the global chemical industry's US\$4 trillion. Specialty chemicals constitute 22% of chemical market in India.
- India's market share in Specialty Chemical to increase at a CAGR of 12% to US\$ 64 billion by 2025. Specialty chemical market in India would grow faster than China, increasing its market share to 6% by 2026 from 3-4% in fiscal 2021
- The growth in Specialty segment will be driven by a healthy demand in export/enduser industries
- India has cost advantage in production of Iso-Butyl Benzene (IBB) compared to China (15% lower) and Germany (35% lower) commanding two-third of the global market

Factors driving growth of specialty chemicals in India

#### Indian Specialty Chemical Industry

Year	Chemical	Specialty Chemicals	Growth
2021	US\$170-180 Billion	US\$32 Billion	9-10%
2040	US\$ 850-1000 Billion	US\$140-190 Billion	11.5% (2021-27) 7-9.5% (2027-40)

Source: McKinsey - India: The Next Chemicals Manufacturing Hub, March 2023, IBEF

India becoming preferred destination following
China + 1 strategy

Domestic demand boost post launch of PLI scheme for Pharma firms

Bio-friendly products' demand rising globally





# **WAY FORWARD**



### Charting a path to success



Four pronged strategy for growth

Improved asset utilization

During the last five years, the Company's turnover increased ₹983 crores to ₹2217 crores at a CAGR of 17.66%. Focus on Regulated Markets

During the last five years the share of regulated market sale has increased from ₹100 crores to ₹300 crores. Filed three DMFs during current year 2024. Expanding Non-Ibuprofen Business

Increased contribution of non-Ibuprofen drugs from ₹35 crores in 2018 to ₹476 crores in 2023, showing a steady upward trend over the years.

Capacity expansion in Pharma & Chemicals

Added more than 10 products since 2017 in APIs and in chemical, the Company has recently commenced a new plant of Acetic Anhydride.



### Expanding the non-Ibuprofen business



IOL Chemicals And Pharmaceuticals Limited

#### (Analgesic and Antipyretic drugs)

Multi Product facility focused on Paracetamol, with an installed capacity of 3,600 MT/Annum, with a backward integration process



Regulatory Filings: CEP approved; US DMF filed

(Anticonsulvant or anti-epileptic)

As a prime manufacturer and supplier, we are commercialized with an installed capacity of 24 MT/Annum



**Paracetamol** 



Dedicated manufacturing facility with installed capacity of 240 MT/Annum, with a fully backward integrated process.

Regulatory Filings: US/EU/ANVISA



Clopidogrel Bisulphate



Regulatory Filings: US/EU/ENVISA/China

(Antiplatelet drug, used in cardiovascular therapies, preventing future heart attacks,

strokes, and other clot-related diseases)

(Antidiabetic and potential antineoplastic used for patients with type 2 diabetes)

Dedicated manufacturing block with an installed capacity of 7,200 MT/Annum



Metformin Hydrochloride

Lamotrigine

Pantoprazole Sodium (Treatment for gastroesophageal reflux disease and promote healing of tissue damage caused by gastric acid)



Fully backward integration process, commercialized with an installed capacity >200 MT/Annum



Regulatory Filings: US/EU/ENVISA









# Thank You

Company:

IOL Chemicals and Pharmaceuticals Ltd.

Mr. Pardeep Kumar Khanna, CFO

pardeepkhanna@iolcp.com

www.iolcp.com

**Investor Relations Advisors:** 

Adfactorspr Pvt. Ltd.

Darshan Mankad

darshan.mankad@adfactorspr.com

Hanishi Shah

hanishi.shah@adfactorspr.com

www.adfactorspr.com