

DWARIKESH SUGAR INDUSTRIES LIMITED

Corp. off.; 511, Maker Chambers V, 221, Nariman Point, Mumbai – 400021. Tel.: 2283 2486, 2204 2945, Fax : 2204 7288 E Mail : dsilbom@dwarikesh.com Website : www.dwarikesh.com, CIN : L15421UP1993PLC018642

REF: DSIL/2021-22/130

Corporate Relationship Department BSE Limited Phiroze Jeejeebhoy Towers Dalal Street, Fort, Mumbai - 400 001 Fax: 22723 2082 /3132 National Stock Exchange of India Limited "Exchange Plaza" Bandra – Kurla Complex, Bandra [E], Mumbai - 400 051

<u> Scrip Code - 532610</u>

Scrip Code – DWARKESH

<u>Sub: Disclosure under regulation 30 of SEBI (Listing Obligations & Disclosure Requirements)</u> <u>Regulations, 2015 – Investor Presentation</u>

Dear Sir,

Pursuant to regulation 30 – Schedule III - Part A – Item no.15 of SEBI (Listing Obligations & Disclosure Requirements) Regulations, 2015, we are enclosing herewith Investor Presentation for first quarter ended June 30, 2021 for the purpose of making disclosures under Regulation 30 of SEBI (Listing Obligations & Disclosure Requirements) Regulations, 2015 to the stock exchange(s)

Kindly take the same on record.

Yours faithfully,

B. J. Maheshwari Managing Director & CS cum CCO (DIN: 00002075)

Encl: as above





Dwarikesh Sugar Industries Limited Investor Update- Q1FY22



Safe Harbour Statement

This presentation and the accompanying slides (the "Presentation"), which have been prepared by Dwarikesh Sugar Industries Ltd (the "Company"), have been prepared solely for information purposes and do not constitute any offer, recommendation or invitation to purchase or subscribe for any securities, and shall not form the basis or be relied on in connection with any contract or binding commitment whatsoever. No offering of securities of the Company will be made except by means of a statutory offering document containing detailed information about the Company.

This Presentation has been prepared by the Company based on information and data which the Company considers reliable, but the Company makes no representation or warranty, express or implied, whatsoever, and no reliance shall be placed on, the truth, accuracy, completeness, fairness and reasonableness of the contents of this Presentation. This Presentation may not be all inclusive and may not contain all of the information that you may consider material. Any liability in respect of the contents of, or any omission from, this Presentation is expressly excluded.

This presentation contains certain forward looking statements concerning the Company's future business prospects and business profitability, which are subject to a number of risks and uncertainties and the actual results could materially differ from those in such forward looking statements. The risks and uncertainties relating to these statements include, but are not limited to, risks and uncertainties regarding fluctuations in earnings, our ability to manage growth, competition (both domestic and international), economic growth in India and abroad, ability to attract and retain highly skilled professionals, time and cost overruns on contracts, our ability to manage our international operations, government policies and actions regulations, interest and other fiscal costs generally prevailing in the economy. The Company does not undertake to make any announcement in case any of these forward looking statements become materially incorrect in future or update any forward looking statements made from time to time by or on behalf of the Company.

Q1FY22 Earnings Call

Time and Date	8:00 PM IST, Friday, July 30, 2021		
Conference Dial-In +	-91 22 6280 1222/+91 22 7115 8123		
International Toll Free			
UK	08081011573		
USA	18667462133		
Hong Kong	+852 30186877		
Singapore	+65 31575746		

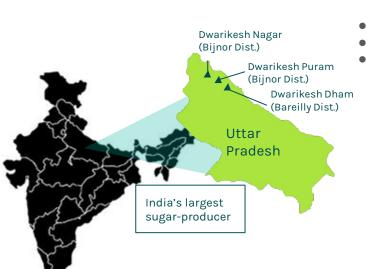
Diamond Pass:

https://services.choruscall.in/DiamondPassRegistration/register? confirmationNumber=0032154&linkSecurityString=1e08307c



Business Overview

At a Glance

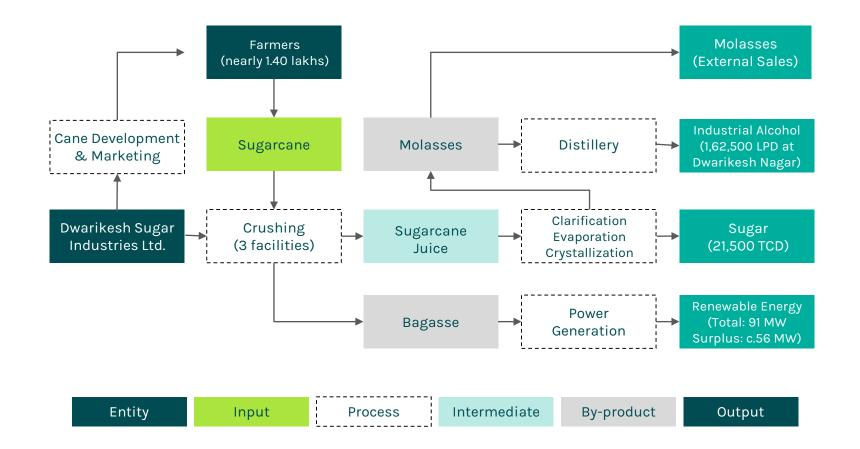


- 3 Plants located in UP-India's largest sugar producing state
- 2 Plants located in Bijnor District- a District with focused concentration on cane production on highly fertile & well-irrigated land
- Plant at Bareilly the low-lying Ganges plains district with fertile alluvial soil
- Access to large, clearly defined cane-producing areas in the region
- All the three plants are well connected with major sugar consuming markets of the country, the Bareilly plant being located on the National Highway itself

Capacity	Dwarikesh Nagar	Dwarikesh Puram	Dwarikesh Dham	Aggregate
Sugar (TCD)	6,500	7,500	7,500	21,500
Cogeneration (MW)	22	33	36	91 (Surplus: c. 56)
Distillery (LPD)	1,62,500	-	-	1,62,500

Note: TCD stands for tonnes of cane per day, MW stands for Megawatts, LPD stands for litres per day; SS stands for Sugar Season defined as 12 months period ending September 30 of the particular year; In July 2021, the Company has embarked upon a project to set up a 175 KLPD distillery at the Dwarikesh Dham Unit in Bareilly, Uttar Pradesh.

Operations Overview



Key Management Personnel



Mr. G. R. Morarka Founder and Promoter Executive Chairman Commerce graduate & ICWA Inter Received 'Indira Gandhi Priyadarshini Award for Management', 'Bhamasha Award', 'Indira Gandhi Sadbhavna Award' & 'Swami Krishnanad Saraswati Purashkar' for exemplary achievements in various fields



Mr. Vijay S. Banka • Managing Director

- Chartered Accountant
- Associated with the company since 2007
- Over three decades of experience in Finance and Strategy



 Managing Director, Company Secretary cum Chief Compliance Officer

- Associated with the company since 1994
- Over three decades of experience in Legal, Taxation, Secretarial & Administrative matters

Priyanka Morarka President - Corporate Affairs R. K. Gupta

Sr. Executive Vice President - Works

K.P. Singh

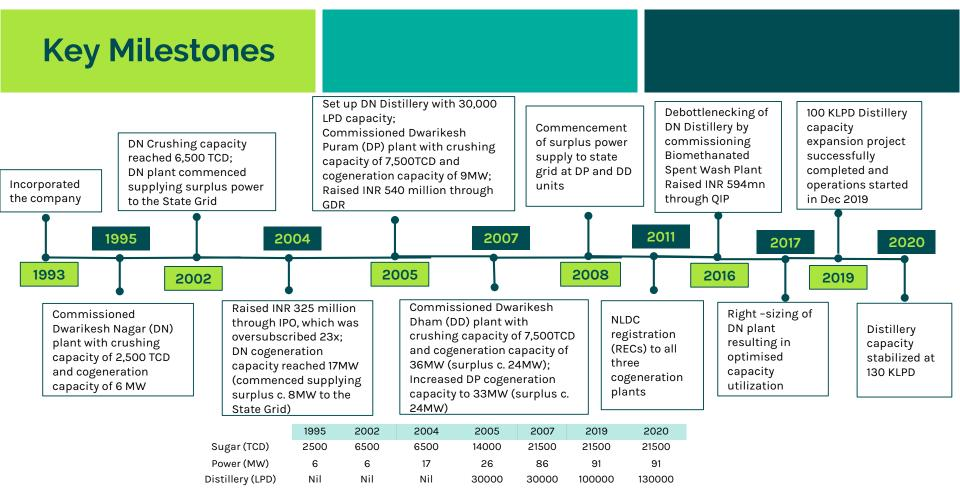
Vice President - Works

Mr. B. J.

Maheshwari

Salil S. Arya Group Compliance Officer Surendra P. Singh Chief General Manager - Cane

V. B. Singh Chief General Manager - Engineering



To know more about our story, please watch our documentary at https://www.youtube.com/watch?v=_kCF2PAZHql

Business Strategy

We are currently one of the most efficient integrated sugar companies in Uttar Pradesh. We plan to further improve on our performance matrices while continuing with our best practices



Strong Relationship with Farmers

Cane Development

- Dedicated cane department to supervise cane development and procurement
- 'Kisan Sewa Kendra' for promotion of high yield seed varieties and more efficient pesticides
- Monitoring harvesting program to obtain desired quality and quantity of cane
- Soil testing laboratory to study the most efficient usage of land
- Demonstration plots, in arrangement with farmers having roadside fields, to attract other farmers to adopt the best agricultural practices
- Autumn planting, to compensate for the loss of ratoon, giving higher yield and better recovery
- Fertilizer and other input subsidies to farmers

Increased Farmer Bonding

- Associated with more than 1.40 lakh farmer families
- Purchased sugarcane of INR 12,753.01 million in FY21 from farmers in our reserved area providing impetus to rural economy
- Dedicated web portal for farmers giving them access to their calendar, payment status, survey details and loan position
- Regular farmer interaction through 'Kisan Goshthi' and 'Nukkad Natak'



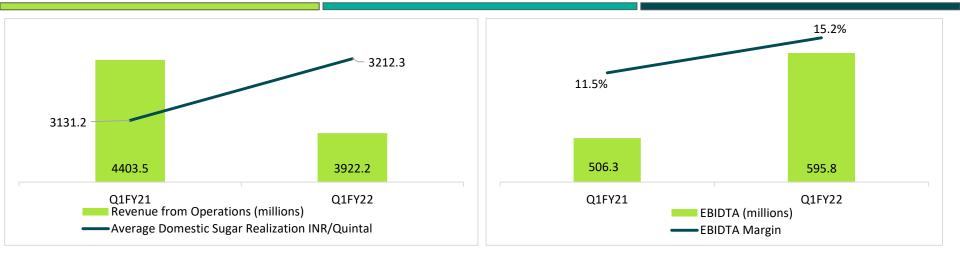
Q1FY22 Financial Performance

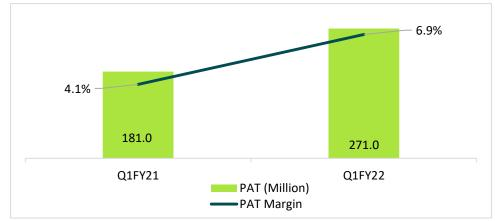
Performance Highlights

In INR million	Q1FY22	Q1FY21	FY21	
Total Income	3932.5	4408.2	18459.4	
EBIDTA	595.8	506.3	2083.5	
РАТ	271.0	181.0	915.4	

In INR	Q1FY22	Q1FY21	FY21
EPS	1.44	0.96	4.86

Quarterly Trends





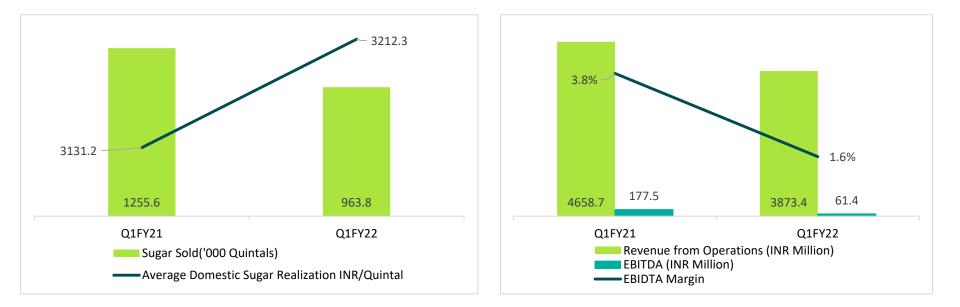
Summary Financials

	Q1FY22	Q1FY21	FY 2021
INCOME			
Revenue from operations	3,922.2	4,403.5	18,388.5
Other income	10.3	4.7	70.9
Total Revenue	3,932.5	4,408.2	18,459.4
EXPENDITURE			
Cost of material consumed	2,613.6	3,226.8	13,666.3
Changes in inventories of finished goods, work in-progress and stock-in-trade	333.7	229.8	644.4
Employees benefit expense	207.1	201.0	927.5
Finance Cost	137.1	150.5	476.5
Depreciation and amortization expense	102.4	100.6	408.9
Other expense	182.3	244.3	1,137.8
Total Expenses	3,576.2	4,153.0	17,261.4
Profit before taxes	356.3	255.2	1,198.0
Tax expense	85.3	74.2	282.6
Profit for the period	271.0	181.0	915.4
Other Comprehensive Income/(loss) net of taxes	-0.8	36.2	36.6
Total Comprehensive Income	270.2	217.2	952.0

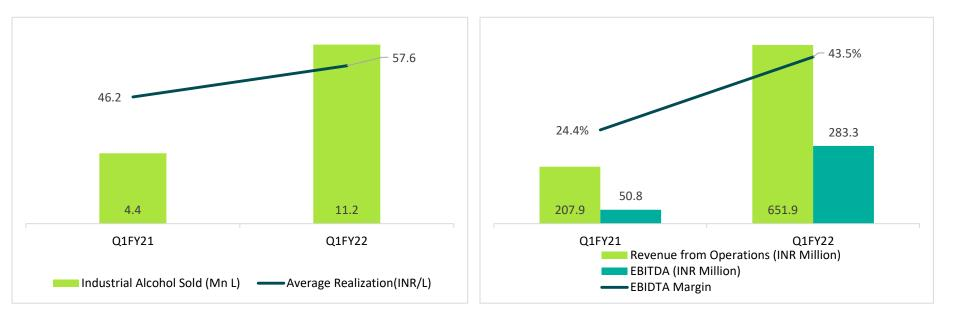


Operational Trends

Sugar - Quarter Performance



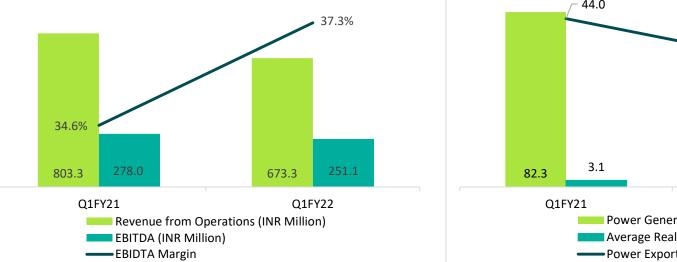
Distillery - Quarter Performance

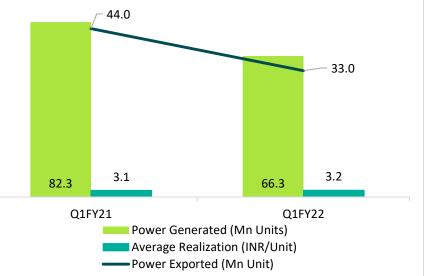


Salient Features:

•Products include rectified spirit and ethanol

Cogeneration – Quarter Performance





Salient Features:

•Generation Capacity: 91 MW; Exportable capacity: approx. 56 MW



Annexure - Facilities

Dwarikesh Nagar Facility (Bijnor District)

Sugar Plant Overview



Bagasse Silos & Feeders of Boiler

Distillation House & Multi-Effect Evaporator



Continuous Pan





Dwarikesh Puram Facility (Bijnor District)

Juice Evaporator



Cogeneration Control Panel

Centrifugal Station



Switch Yard





Dwarikesh Dham Facility (Bareilly District)

Facility Overview



Pan Station

24 MW TG Set



Clarification Section





Dwarikesh Nagar Facility (Bijnor District)

162.5 KLPD Distillery



Vijay S. Banka

Managing Director Dwarikesh Sugar Industries Limited

Email: <u>vsbanka@dwarikesh.com</u>

Kailash G. Yevale

Adfactors PR Private Limited Tel: 022 67574347

Email: kailash.yevale@adfactorspr.com