

17th November, 2023

To, The Manager (CRD) **BSE Limited,** Phiroze Jeejeebhoy Towers, Dalal Street, Fort Mumbai – 400001 **Scrip Code: 523828** To, The Manager – Listing Department **National Stock Exchange of India Ltd.,** Exchange Plaza, Bandra Kurla Complex, Bandra (East), Mumbai – 400051 **Symbol: MENONBE**

Dear Sir / Ma'am,

Sub: Investor Presentation.

Pursuant to the provisions of Regulation 30 of the SEBI (Listing Obligations and Disclosure Requirements) Regulations, 2015 please find attached herewith Investor Presentation titled "Menon Bearings Ltd. Investor Presentation – November" giving highlight of Financial & Operational Performance Q2 & H1FY24.

The presentation is also being uploaded on the website of the Company i.e <u>www.menonbearings.in</u>.

Kindly take the same on your record.

Thanking you,

Yours faithfully,

for Menon Bearings Limited

Manmay Kalyankar Company Secretary & Compliance Officer Membership No.: A29264



E-mail : admin@menonbearings.in Visit us at : http : // www.menonbearings.in CIN : L29130PN1991PLC062352



Menon Bearings Limited

Investor Presentation

Q2 & H1FY24







Safe Harbour

This presentation and the accompanying slides (the "Presentation"), which have been prepared by Menon Bearings Limited (the "Company"), have been prepared solely for information purposes and do not constitute any offer, recommendation or invitation to purchase or subscribe for any securities, and shall not form the basis or be relied on in connection with any contract or binding commitment whatsoever. No offering of securities of the Company will be made except by means of a statutory offering document containing detailed information about the Company.

This Presentation has been prepared by the Company based on information and data which the Company considers reliable, but the Company makes no representation or warranty, express or implied, whatsoever, and no reliance shall be placed on, the truth, accuracy, completeness, fairness and reasonableness of the contents of this Presentation. This Presentation may not be all inclusive and may not contain all of the information that you may consider material. Any liability in respect of the contents of, or any omission from, this Presentation is expressly excluded.

Certain matters discussed in this Presentation may contain statements regarding the Company's market opportunity and business prospects that are individually and collectively forward-looking statements. Such forward-looking statements are not guarantees of future performance and are subject to known and unknown risks, uncertainties and assumptions that are difficult to predict. These risks and uncertainties include, but are not limited to, the performance of the Indian economy and of the economies of various international markets, the performance of the industry in India and world-wide, competition, the company's ability to successfully implement its strategy, the Company's future levels of growth and expansion, technological implementation, changes and advancements, changes in revenue, income or cash flows, the Company's market preferences and its exposure to market risks, as well as other risks. The Company's actual results, levels of activity, performance or achievements could differ materially and adversely from results expressed in or implied by this Presentation. The Company assumes no obligation to update any forward-looking information contained in this Presentation. Any forward-looking statements and projections made by third parties included in this Presentation are not adopted by the Company and the Company is not responsible for such third party statements and projections.



TABLE OF CONTENTS

Key Performance **02** Way Forward Highlights

About Us **04** Annual Financials

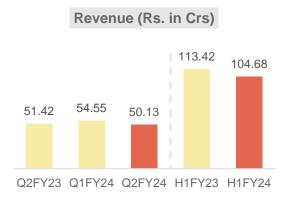


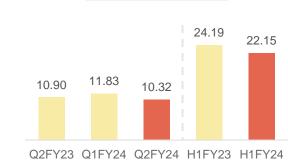
Key Performance Highlights

01



Key Performance Highlights





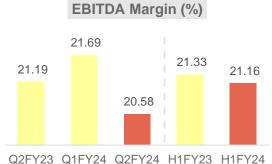
EBITDA (Rs. in Crs)





Gross Profit Margin (%)





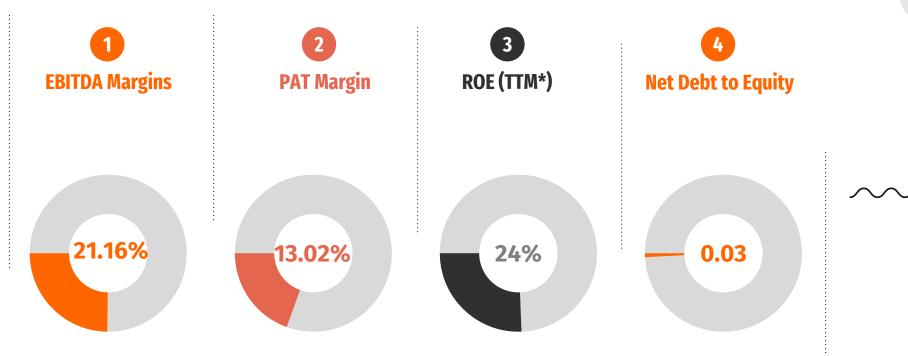
PAT Margin (%)



5



Key highlights for H1FY24





Standalone Income Statement – Q2FY24

Particulars (Rs. in Crs)	Q2FY24	Q1FY24	Q2FY23	YoY (%)	QoQ (%)	H1FY24	H1FY23	YoY (%)
Revenue from Operations	50.13	54.55	51.42	-2.52	-8.11	104.68	113.42	-7.70
Operating Expenses	28.43	31.18	29.46	-3.49	-8.82	59.60	67.39	-11.56
Gross Profit	21.71	23.38	21.97	-1.20	-7.15	45.08	46.03	-2.06
Gross Profit Margin (%)	43.30	42.85	42.72	57.56 bps	44.48 bps	43.07	40.58	248.14 bps
Employee Cost	8.79	8.74	8.22	6.88	0.57	17.52	16.26	7.77
Other Expenses	2.60	2.81	2.85	-8.83	-7.36	5.40	5.58	-3.12
EBITDA	10.32	11.83	10.90	-5.30	-12.80	22.15	24.19	-8.42
EBITDA Margin (%)	20.58	21.69	21.19	-60.58 bps	-110.90 bps	21.16	21.33	-16.67 bps
Other Income	0.98	0.61	1.07	-8.44	61.78	1.59	2.05	-22.40
Depreciation	2.08	2.05	2.01	3.73	1.33	4.13	3.97	4.20
EBIT	9.22	10.39	9.96	-7.46	-11.24	19.61	22.27	-11.96
Finance Cost	0.88	0.58	0.81	7.82	50.69	1.46	1.43	1.81
Profit before Tax	8.34	9.81	9.15	-8.82	-14.91	18.15	20.84	-12.90
Ταχ	2.05	2.48	2.25	-9.11	-17.23	4.52	5.17	-12.53
Profit After Tax	6.30	7.33	6.90	-8.72	-14.13	13.63	15.67	-13.03
PAT Margin (%)	12.56	13.44	13.41	-85.38 bps	-88.09 bps	13.02	13.81	-79.71 bps
EPS	1.12	1.31	1.23	-8.72	-14.13	2.43	2.80	-13.03



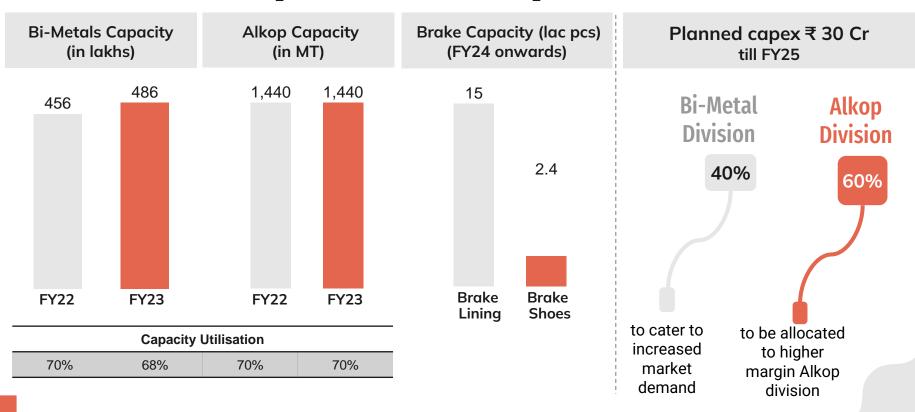
Way Forward







Current Capacities & Capex Plan





Way Forward

Expand	New	Capitalise on	Focus on high	Target growth in export markets
Capacities	Products	strong network	margin products	
Planned a capex of ₹ 30 Cr till FY25 on Plant & Machinery of which 40% (Bi- Metal Division) and 60% (Alkop Division)	Manufacturing of eco-antifriction (asbestos free) products used in braking systems like brake lining, brake shoes etc	Leveraging the existing supply network and a strong relationship with the OEMs for the brake segment products	No Capacity Constraint - Land parcel available for future growth expansion in newer products segments to capture market growth	With growth in Exports at more than 25% per annum, plans afoot to add Africa & Latin America through large distributor network

About Us





About Us

India's Leading Engine Bearing Manufacturer
 Operates in 3 key business areas 1.Bimetal Products 2.Alkop (Aluminium Die Casting) 3.Braking Systems (Brake Lining & Brake Shoes)
Catering to industries not impacted by advent of EVs 1.Light & Heavy Commercial Vehicle Engines

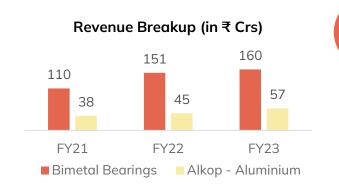
2.0TRs & Tractor Engines 3.Industrial Engines

4.Compressors for Refrigerators

5. Pumps, Braking Systems, Axles etc.

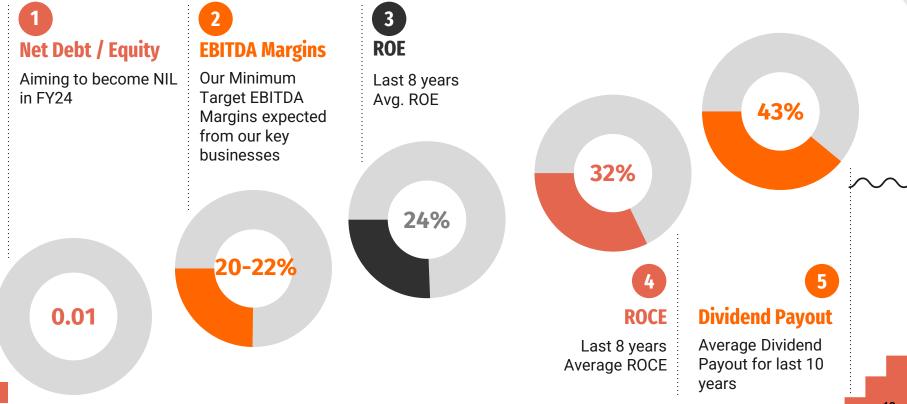
□ Market Leader in the engine bearings segment and a dominant source for top auto OEMs across the world

- □ Manufacturers of **highly critical moving engine components** that operate in high temperature, RPM & pressure, inside engines with high payloads
- □ Strong **Brand Equity** and Network
- $\hfill\square$ Strongly positioned in India and globally with exports to over 24 countries
- **□** Fully integrated manufacturing facilities under one roof





Key Financial Highlights





Key Business Highlights

4 Units

3 Plants in Kolhapur, India across

27 acres.

1 Office & Warehouse in Indianapolis, USA.

Oligopoly

Operating in a 4 Player market in India.

Only Indian Company in the Engine Bearings Segment.



M&HCV, OTR, Tractor, Industrial Segments where we are operating. Catering to Industries & Applications which will have low impact from shift to Electric Vehicles

24+ Countries / 30% Revenue

Exporting to over 24 countries including USA, Brazil, Mexico, Netherlands, Africa, Japan

Competes against Global players



Board of Directors




Nitin Menon Executive Chairman

Mr. Nitin Menon is an industrialist and has rich and varied experience in Automobile Sector. Associated with the Company since

inception and lead the setup of

3 operational plants at

Kolhapur



R. D. Dixit Managing Director

Mr. Dixit has worked with the Menon Group for more than 54 years and is engaged in day-to-day activities of the company and is responsible for overall management of the company. He is a B.E. (Mechanical)



Arun Aradhye Whole Time Director & CEO

Mr. Aradhye is associated with the company for more than 11 years. He is responsible for finance, corporate administration, corporate image and relationships. He has a vast experience of more than 41 years in fields like Engineering, Auto, Manufacturing, Industry etc



M. L. Shinde Independent Director

Mr. Mukund Laxman Rao Shinde has vast experience of more than 40 years in the fields of Finance, Accounts, Corporate Laws, Taxation, etc.



Kailash A. Nevagi

Independent Director

Kailash Nevagi leads a team of lawyers as a Partner & Director at Abhay Nevagi and Associates and has wide experience of more than 30 years



Dr. Santosh Prabhu Independent Director

Mr. Santosh Prabhu is a renowned Neurological and Spinal Surgeon. He is a member of many international bodies like World Federation of Neurosurgeon



Diversified Marquee Clientele across Industries

Industry diversified revenue thereby reducing dependency on any Industry

Engine & Commer Vehicle (HCVs & LCVs)	Tractors	Electrical & Industrial Applications	Exports	
	JOHN DEERE Mahindra	KNORR-BREMSE Climate Technologies	Honeywell	
Automotive Axles Limited		SEA Kinluskan	CUMMINIS ARROW	
Brakes India Private Limited	IER V S T TILLERS & SONAL IKA	GREAVES	Allison Transmission	

No single customer contributes more than 10-12% of business

The Brand Names mentioned are the property of their respective owners and are used here for identification purposes only



17

State of the Art Manufacturing Facilities

3 Plants in Kolhapur

Strategically located manufacturing facilities in Kolhapur, Maharashtra, spread over an area of 27 acres

Warehouse & an Office

in Indianapolis, USA.





In-House

Design & Development Facilities

Alloy Powder Manufacturing

Strip Manufacturing

Machining PTFE Coating

Among the few companies to have facilities to produce next generation parts through lead-free material to ensure the future emission norms





1. Bi-Metal Products

Bearings

Bearings for Connecting Rods Truncated Bushes for Connecting Rods U Washers with Thrust Face Contours Bearings for Crank shafts Ball Indented Bushes Ring Type Thrust Washers Flanged Bearings Bushes for Connecting Rods Trimetal Bearings Cam Shafts, Rock Shafts Rocker Arms 30 to 175 mm dia 15 to 130 mm dia 40 to 225 mm dia **Applications**

Bushes

Automotive Engines

Compressors

Generators



Stationery Engines



Movers

Thrust Washers

Engines



2. Alkop (Aluminium Die Casting)

Aluminum Products with wide range of applications

High Pressure Aluminum Die Cast & Machined Component













Applications



Automotive Engines



Compressors



2W/3W



Oil & Gas





Safety Equipment



3. Braking Systems (new products)

New Product Line in eco-antifriction (asbestos free) materials and products like **Brake Lining, Brake Shoes**

Asbestos Free – Environment friendly

Eco-friendly brake friction materials are formulated without asbestos, copper, lead, tin, antimony trisulfide to minimize their potential negative environmental impacts

Non-Asbestos Organic (NAO) Brake Lining is made from organic materials like rubber, glass etc

Focus on M&HCV Segment; Aftermarket

Company continues to focus on its strong customers segment in M&HCV segments and mainly the Aftermarket segment owing to its strong dealer network across India

Installed capacity

- 15 lakh units/annum for Brake Lines
- 2.4 lakh units/annum for Brake Shoes



Applications



LCV



LCV



HCV





In-House Engineering & Development







In house Machine Building Capability

In-House Tool Room for faster Development Engineering Department to Design SPM, Tooling, Gauges & Fixtures using Solid Works & Auto CAD which ensures First Time Right Samples & minimum development time

In-house Tool Room consist of Turning m/c, Boring m/c, Bench Grinders, Center less Grinders etc. for faster and precise tooling development

03

Dedicated team of Experienced Engineers

Dedicated team of Experienced Engineers having expertise in various engineering applications & problem-solving skills to provide total Engineering Solutions to our customers



Significant savings in Cost due to in-house development of machines & tooling capabilities offer us competitive advantage over peers



Quality Assurance



Inspection and Testing

- Quality is an online & continuous activity integrating people, communication, process controls, designing, engineering, production & inspection departments
- Usage of sophisticated equipment's in inspection
- Testing technology calibrated to world standards



Quality Flow

- Quality flows from our people through our processes to our product
- Precision machines ensuring speedy & high quality of Tooling
- Data driven continuous quality improvement systems are implemented by means of Lean/Six Sigma Tools





Formidable Reach & Brand Equity in the After-Market

Retail field relationships build & nurtured for over 2 decades

122

Products present at 10,000+ retail outlets across India



Robust network of 1,000 dealers & distributors



Our aftersales network serves a national community of 30,000+ mechanics & reborers

Strong marketing team of 40 executives across India, trained to provide technical support services to mechanics







Key Competitive Advantages

High Entry Barrier

Higher gestation in product approval cycle among suppliers due to technical nature of the products

In-house Machine Building Capacity

We build our own Tools and Machines which gives us an edge to make competitive priced products

Diversified Product Portfolio

Capabilities of manufacturing wide range of products and entering into new supplementary products segments



No Capacity Constraint

Land parcel available for future growth expansion in newer products segments to capture market growth

Wide end User Industry

Wide product portfolio catering to multiple sector, thereby de-risking the cyclical nature of any industry

Long Standing Relationship

Long standing relationships with customers with approvals in place



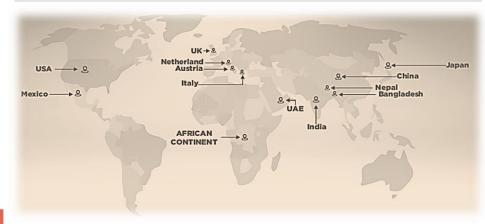


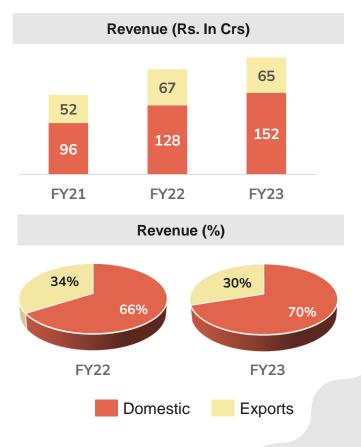
Market Size & Opportunity

Domestic market size per annum

- □ Engine bearings ~Rs 1,000 crores
- □ Aluminium casting products ~Rs 6,000 crores
- □ Brake segment ~Rs 2,000 crores

Exporting to 24+ Countries & plans to reach Africa & Latin America through large distributor network







Industry Growth Drivers

Growing per capita income driving demand

Uptrend in per-capita income and breach of \$2,450 level by FY23 will trigger auto demand. Middle class segment to constitute ~62% of India's population by FY25 and drive consumption.



Domestic demand and indigenization by MNC's Indigenization levels for most major domestic and foreign OEMs have been on the rise.

Premiumization in demand is spawning domestic ancillary base.

Explosive demand in entry level segment also giving impetus to cost effective manufacturing.

Growing investments in Manufacturing

India cementing its position as a global automotive R&D hub, with many MNC's setting manufacturing and R&D base. Ample availability of a low-cost and skilled workforce. Automobile sector to attract USD 8-10 bn in local and foreign investments by 2023

Policy initiatives to drive manufacturing

PLI schemes in auto and auto-component sector with financial outlay of INR 57,042 Crores. GOI to spend \$1.4 trillion on infrastructure by 2025.

GOI's vehicle scrappage policy to boost replacement demand

04 Annual Financials





Standalone Income Statement

Particulars (Rs. in Crs)	FY21	FY22	FY23
Revenue from Operations	147.87	195.40	216.94
Operating Expenses	79.42	116.22	122.85
Gross Profit	68.45	79.17	94.1
Gross Profit Margin (%)	46.29%	40.52%	43.37%
Employee Cost	25.18	28.81	32.10
Other Expenses	10.38	10.28	11.46
EBITDA	32.89	40.08	50.53
EBITDA Margin (%)	22.24%	20.51%	23.29%
Other Income	3.03	2.61	2.92
Depreciation	7.48	7.75	7.92
EBIT	28.44	34.94	45.54
Finance Cost	3.57	2.59	2.91
Profit before Tax	24.87	32.35	42.63
Ταχ	6.07	7.82	9.91
Profit After Tax	18.80	24.53	32.72
Profit After Tax Margin (%)	12.71%	12.56%	15.08%
EPS	3.35	4.38	5.84





Standalone Balance Sheet

Equity & Liabilities(Rs. in Crs)	FY21	FY22	FY23
Share Capital	5.60	5.60	5.60
Reserves & Surplus	93.11	106.38	127.83
Total Equity	98.72	111.98	133.44
Financial Liabilities			
(i) Borrowings	12.97	6.64	5.79
Deferred Tax Liabilities	4.34	4.28	3.67
Non-Current Liabilities	17.30	10.93	9.46
Financial Liabilities			
(i) Borrowings	16.21	16.64	8.85
(ii) Trade Payables	12.61	13.19	12.56
(iii) Other Financial Liabilities	8.76	8.94	7.35
Other Current Liabilities	1.19	1.65	10.12
Current Liabilities	38.77	40.42	38.89
Total Equity & Liabilities	154.79	163.33	181.79

Assets (Rs. in Crs)	FY21	FY22	FY23
Property Plant & Equipment's	80.08	78.71	76.45
Capital Work in Progress	1.11	0.00	8.30
Investments	1.21	-	9.54
Loans	1.04	1.06	1.20
Non - Current Assets	83.44	79.77	95.49
Inventories	16.48	21.22	21.64
Financial Assets			
(i)Trade receivables	44.33	50.97	49.71
(ii)Cash and cash equivalents	6.08	7.02	11.38
(iii)Bank balances other than (ii) above	1.67	1.76	1.79
(iv) Loans	2.13	1.64	1.08
Other Current Assets	0.68	0.94	0.70
Current Assets	71.36	83.56	86.30
Total Assets	154.79	163.33	181.79

Annexure





Customer Recognitions, Awards & Accolades











ANS

As ' Best Amongst the Best Suppliers '

View S Impre




John Deere India Private Limited Certificate of Appreciation **MENON BEARINGS LIMITED (190143)**

In recognition of your commitment and contribution in building a strong global John Deere brand of

trainale Certificate of Appreciation S. R. Sambhoos Head - Diretexis Dr A. E. Bhosale Head - Materials & Logistic 6 Good Parts, On Time MENON BEARINGS LTD. Your company has been committed for supplying major compressor parts to Mayekawa India Pvt. Ltd. for many years with quality and has made a great contribution to our Certificate of Appreciation for achieving ZERO PPM In recognition of MENON BEARINGS LIMITED outstanding contribution by achieving Zero Defect Supplies for the year 2016

Arrest C Mar





感謝状

MENON BEARINGS LTD &

貴社は、Mayekawa India Pvt. Ltd.へ

のコンプレッサー主要部品供給を品

質第一で多年にわたり尽力され、当

社の世界販売に多大なる貢献をされ

こにその実績を高く評価し感謝の

キレた

global sales. We would like to express gratitude and appreciation to you for our achievements.

Date : 01 Apr.,2022 MAYEKAWA MFG.CO.,LTD Tokyo,Japan PRESIDENT Shin Maekawa

Rise.



CSR & ESG Initiatives

Constructed an Auditorium at Gokul Shirgaon MIDC

For promoting education & employment and enhancing vocational skills among children, working professionals & women



Financial Assistance provided

For promotion of rural sports & development of traditional arts & crafts



Future Emission Norms

Facilities to produce next generation LEAD FREE materials to cater to Future Emission Norms



For COVID Relief:

 Distributed masks, medicines and sanitizers to public
 Donated a Multipurpose ICU Ventilator to Government Hospital





Thank You

Menon Bearings Limited

CIN: L2913OPN1991PLCO62352 Mr. Arun Aradhye – WTD & CFO admin@menonbearings.in

KAPT**I**FY[®] Consulting

Strategy & Investor Relations | Consulting (M):91=845 288 6099 | <u>contact@kaptify.in</u> www.kaptify.in