

SIRCA PAINTS INDIA LIMITED

• G-82, Kirti Nagar, Delhi-110015

011-42083083
 info@sircapaints.com

www.sircapaints.com

CIN NO: L24219DL2006PLC145092

August 16, 2023

To.

The Managing Director

National Stock Exchange of India Limited

Exchange Plaza, 5th Floor, Plot No. C/1 G-Block, Bandra-Kurla Complex, Bandra (E), Mumbai – 400051

To,

The General Manager

BSE Limited

Department of Corporate Services

Phiroze Jeejeebhoy Towers, Dalal Street, Mumbai - 400001

BSE Scrip Code: 543686

SUB:SUBMISSION OF INVESTOR PRESENTATION

Dear Sir/Ma'am,

NSE Symbol-SIRCA

Pursuant to Regulation 30 of the SEBI (Listing Obligations & Disclosures Requirements) Regulations, 2015, please find enclosed herewith Earnings Presentation of Q1 & FY24 of the Company.

This is for your information and record.

Thanking you,

Yours faithfully,

For Sirca Paints India Limited

Suraj Singh Company Secretary & Compliance Officer


Encl: As above

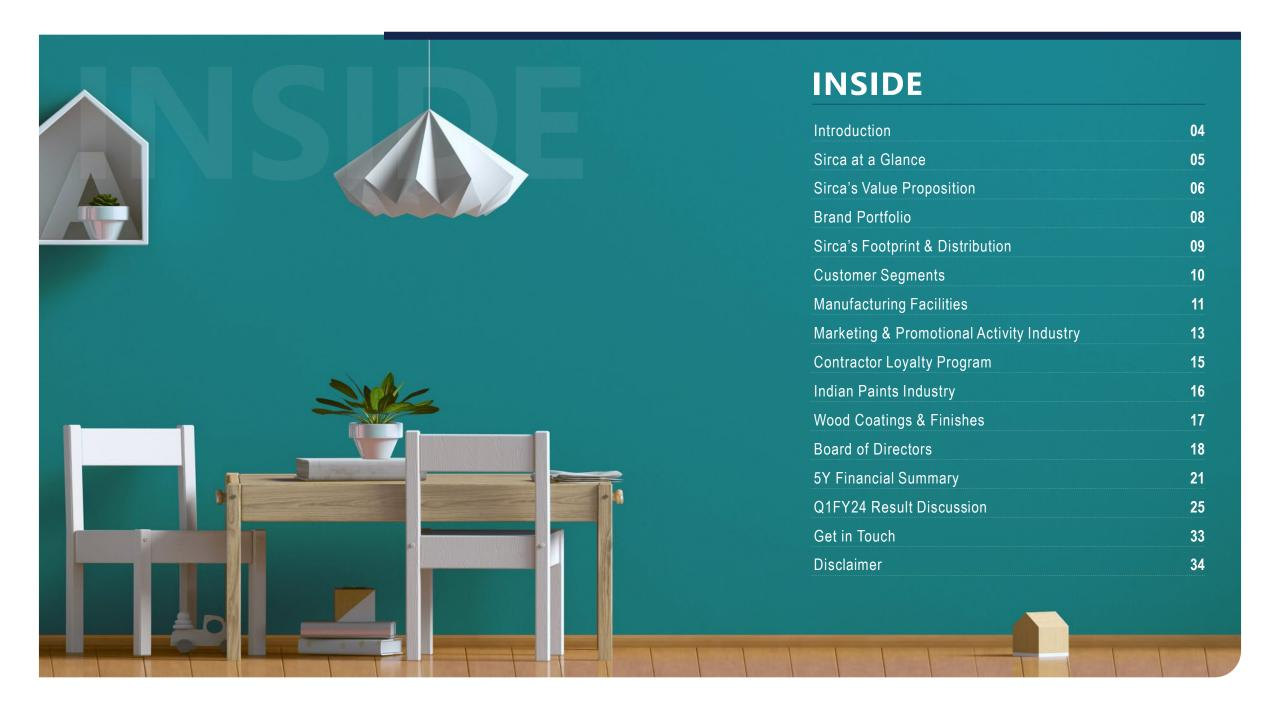


Q1FY24

Earnings Presentation

A U G U S T 2 0 2 3





Company Profile

COMPANY PROFILE

INTRODUCTION

About Sirca Paints India Limited

- Sirca Paints India Limited (SPIL) is among the country's leading manufacturers of wood coating products. With its history dating back to more than 2 decades, today the company fulfils emerging aesthetic wood finishes needs of lakhs and adds extra mileage to India's growing furnishing market.
- The company is engaged in the manufacturing, sales and exports of wood coatings and other decorative paints under the brands 'Sirca', 'Unico, and others.
- With its newly commissioned manufacturing facility, SPIL is progressing on its journey to become a leading brand in the Indian wood coatings & paints market.
- The company is recognized for its hallmark of superior quality wood finishes. With a vision to have a global footprint, the company is working towards exporting its products to neighboring countries i.e. Nepal, Bangladesh and Sri Lanka catered by its state-of-the-art manufacturing facility at Sonipat.



Exclusive licensee products to Nepal, Bangladesh & Sri Lanka

Newly commissioned manufacturing facility

About Sirca S.P.A (Italy)

Founded in the 1973, Sirca is an integral part of the Durante Group. It is among the leaders in the field of Italian wood paints, with a widespread presence in 85+ countries, 300+ employees, 4 production plants, and a turnover of €180+ million. Sirca is a research and development-oriented organization, employing more than 20% of its personnel in technical areas, such as analysts, testers, colorists, and applicators.

Sirca's value proposition revolves around premium Italian wood coatings & finishes, which are developed in collaboration with Italy's most prestigious furniture brands.



Countries



Employees



Production Plant



180+ Mn **Turnover**

SPIL AT A GLANCE



EXCLUSIVE LICENSEE

Of Globally Established 'Sirca' brand for India, Nepal, Bangladesh and Sri Lanka



MARKET LEADER

Among the Top 3 Premium wood coatings brand in India Market Leader in North India



OEM VENDOR

Preferred OEM Vendor on its way to become a Dominating Retail Brand



Team Strength



2,639

Nodes* in Distribution Network



Branches & Depots



Sirca Studios

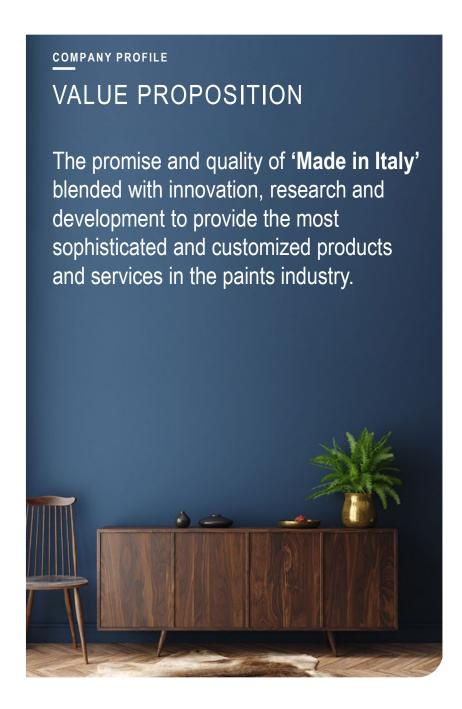


Manufacturing Facilities



OEM's Clientele

* Including OEM's



CORE OFFERING:



Premium Italian Wood Coatings







VALUE PROPOSITION

Portfolio Expansion



Wall Paints Range















Sirco





Recent Additions



Wood Coatings

MASS MARKET RANGE

- Nitrocellulose (NC), Melamine, PU Coatings and Thinners
- Hygiene Plus Additives





Wall Paints & others

- OIKOS Portfolio
 (Decorative, Solid Colour Finishes, and Texture Coatings)
- DuranteVivan Portfolio (Adhesives)









BRAND PORTFOLIO

Sirca

- Luxury Italian Wood Coatings
- High-end Wall Paints


Unico

 Mass-market Wood Coatings products

OIKOS

 High-end Decorative, Solid Colour Finishes and Texture Coatings

DuranteVivan



UNICO series UNICO Sirca





Adhesives Product Portfolio

ENTRY-LEVEL

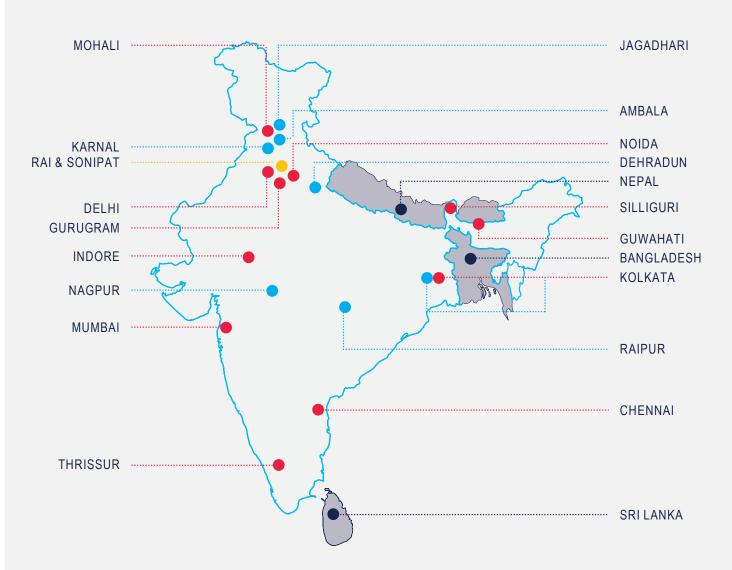
ECONOMIC

LUXURY

PRICING

^{*} Includes India, Bangladesh, Nepal and Sri Lanka

SIRCA'S FOOTPRINT





3 1,953



Dealers & **Distributors** Branches & Depots



Sirca Studios



Manufacturing **Facilities**





BRANCHES



MANUFACTURING **FACILITIES**



SIRCA STUDIOS



EXPORT MARKETS

CUSTOMER SEGMENTS

Revenue Contribution




1,953

Aggressively growing Distribution Network with 1,953* nodes

Growth Strategy

- · Chain of studios being opened across India, currently 27 studios & 12 branches are operational.
- Creating a wider and self-sufficient product portfolio to expand & strengthen distribution network.
- * Excluding OEM's







Revenue Contribution

APPROACH

- Dealing in Premium products.
- Providing strong technical support and after sales services to OEM's.

Clientele (of 686 OEM's)

• Key Clientele includes: Godrej, Jindal Stainless, Indoline, Space Wood, Pyramid, MAS Furniture, Alsorg, Soundarya Decorators, etc.

MANUFACTURING FACILITIES



COMMISSIONED

In Nov'2019, Sirca commissioned a manufacturing facility for Nitrocellulose, Melamine, Economical PU products, and PU thinner at Sonipat (NCR).



~33.20 CRORES

This unit has been established with a total CAPEX of ~33.20 Crores, as a primary 'Object of Issue' from our initial public offer in 2018.



COMISSIONED WALL PAINT & WALL PUTTY MANUFACTURING

In Q1FY21 the company shifted it's wall paint manufacturing unit to a new, bigger premises in response to higher than originally anticipated demand.



~225 CRORES

MAXIMUM CAPACITY

At peak capacity utilization this manufacturing facility has a capacity to generate ~225 Crores in revenue with an optimal product-mix.



PRODUCTION CAPACITY

This Company has a production capacity of:



16,000 Tonnes

For PU, NC, Melamine and Thinner products



48 Lakh Liters

Wall Paints

MARKETING AND PROMOTIONAL ACTIVITIES



INCREASE EXPENDITURE ON ADVERTISEMENTS

To achieve a greater brand-recall for 'Sirca', the company is increasing its expenditure on advertisements, marketing, and sales promotion efforts.



IMPLEMENTED 360° MARKETING CAMPAIGN

The company has implemented a 360° marketing campaign in its target markets, especially in the newly tapped regions.



TV COMMERCIALS IN REGIONAL LANGUAGES

TV commercials have been launched in Hindi and other regional languages, along with advertisements in movie theaters. Recently the Company launched a series of TV Commercials under the campaign "Pyaar Ke Panchhi"



INCREASED DEALER NETWORK

To strengthen Sirca's outdoor presence, the company is installing shop boards at its dealer network. At present, a total of ~1,319 shop boards have been installed.

Radio commercials & tv commercials in regional languages

Increase expenditure on Advertisements

Implemented 360° Marketing Campaign

Shop Boards & Hoardings at Dealer Network

COMPANY PROFILE

MARKETING AND PROMOTIONAL ACTIVITIES


Sirca studios for a class-apart consumer experience











MARKETING AND PROMOTIONAL ACTIVITIES

~1,319 shop board installed for enhanced visibility. Refreshed brand positioning as "Your Italian Autograph".











COMPANY PROFILE

CONTRACTOR LOYALTY PROGRAM

Sirca Parivaar 2.0 – App Update



~12,650

Contractors Registered




~5,750

Average Daily Product Scans



5,000+

Application Downloads

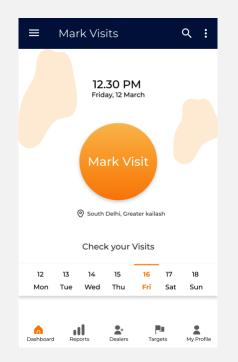


Sirca Paints

Manage your Sirca account on the go. For Log in you have two options passwordor OTP Choose one to log

Continue





Key Features

Parivaar App

Specifically designed for architects, contractors, and dealers using Sirca products

Enhanced Version of Sirca

The main objective of this app is to automate the process of loyalty program and streamline the

process of rewards and redemption.

- Bringing all industry stakeholders together on the application
- Automate Sirca loyalty program
- Maintain, view reward points easily on a real-time basis
- Users can check account balance on a real-time basis
- Users can redeem points at any given point
- Users can access account statement & reports in the application

INDIA PAINT INDUSTRY



62,000

CRORE MARKET

The Indian Paints industry is estimated to be a **62,000 Crore market annually**



Decorative Paints & Coatings

Industrial Paints & Coatings



Decorative Paints constitute almost 3/4th of the market share while the rest 1/4th lies with Industrial Paints.



3/4th

SHARE IN INDIA WITH ORGANIZED INCUMBENTS

In between the organized and unorganized incumbents, the **former holds the majority of** 3/4th **share** in the India paint industry, while the rest lies with unorganized incumbents.



~12% CAGR

DECORATIVE SEGMENT GROWTH IN BETWEEN FY09-19

The decorative segment is the relatively faster-growing segment of the paints industry. It had maintained a growth CAGR of ~12% between FY09- 19, this was led by strong demand from the rural and tier-II, tier-III cities and reduced repainting cycle from the consumers.



PAINT INDUSTRY IS EXPECTED TO GROW AS:

- An increase in disposable income.
- Rising urbanization & rural economy.
- Increasing trend of nuclear families.
- Reduction in average repainting cycle on account of improvement in disposable income and improving lifestyles.

WOOD COATINGS & FINISHES SEGMENTS



Overview

- Wood coatings are used for their adhesion, anti-corrosion, durability, appearance enhancing & aesthetics features on wooden furniture.
- In the last decade, India has shaped up to be one of the largest markets for wood coatings products in the Asia-Pacific region.
- Indian furniture industry, which happens to be a key demand driver of wood coatings products, is estimated to be a USD 5 billion market in 2018-19, with nearly USD 1.5 billion in exports and USD 0.6 billion in imports, respectively.



Market Trends

- The wood coatings product category is facing a shift in consumer preferences from toxic and environmentally harmful products to eco-friendly and non-toxic products.
- There is a shift underway from harmful products like Nitrocellulose (NC) and Melamine coating products to high-quality Polyurethane (PU) coatings on account of multiple factors such as:
 - Increasing health-consciousness and awareness about the harm-full effects of these degrading wood coatings,
 - · Growing awareness about environment-friendly products,
- Greater artistic and aesthetic value,
- Other factors include lower emission of odour, increased durability and resistance which make these products more preferable.
- The increasing value of aesthetics and expenditure towards the furnishing segment is supporting this transition. In the long-run, an increase in disposable income and a shift towards higher-end wood coating products in the value chain will be the leading growth driver for the wood coatings market.



COMPANY PROFILE

BOARD OF DIRECTORS



CHAIRMAN AND MANAGING DIRECTOR



JOINT MANAGING DIRECTOR



NON-EXECUTIVE DIRECTOR



NON-EXECUTIVE DIRECTOR

Mr. Agarwal is one of the co-founders of Sirca Paints India Limited, he has been working the Paints & Coatings industry for more than two decades. Under his able leadership, Sirca has risen the ranks as one of the most prominent brands of luxury wood coatings in the country. A Chartered Accountant by qualification, Mr. Agarwal currently looks after the finance and strategy functions of the organization.

Mr. Agarwal has holds a bachelor's degree from Delhi University and a masters degree in Finance & Marketing from IIPM. He has a decade of experience & training in the Italian furnishing and Italian wood coatings space. He has worked with prominent Italian furnishing brands like B&B Italia, Reflex, Laura Meroni, Simon Cenedese, and many others. At Sirca Paints India, he looks after the Sales and Marketing functions. He has also been bestowed with the responsibilities of establishing Sirca's presence through its distribution network across the country.

Mr. Gurjit Singh Bains is one of the cofounders of Sirca Paints India, he has more than two decades of experience in wood coatings and the Italian furniture industry. He was among the early introducers & promoter of branded Italian furniture in India.

Mr. Pelosin has more than two decades of experience in exporting wood coatings globally. Apart from being the Non-Executive Director of Sirca Paints India, he is also the Export Director of Sirca S.p.A (Italy). He was appointed as the Non-Executive Director of the company in 2018, nominated by Sirca S.p.A (Italy) as per the Shareholder Agreement entered between the companies.

BOARD OF DIRECTORS



Mr. Shyam Lal Goyal
NON-EXECUTIVE &
INDEPENDENT DIRECTOR



Mehrotra
NON-EXECUTIVE &

NON-EXECUTIVE & INDEPENDENT DIRECTOR



NON-EXECUTIVE & INDEPENDENT DIRECTOR



NON-EXECUTIVE & INDEPENDENT DIRECTOR

Mr. Goyal was the Audit and Finance Advisor at Ghazanfar Bank. He leads each firm's lines of business - Banking Sector and FMCG industries in an expeditious manner. He holds experience of over 30 years and has held various senior positions in India and abroad. His experience in global financial operations, Corporate Governance, Enterprise-wide systems, and Financing is a proven asset.

Mr. Mehrotra is an experienced professional who has worked as a CFO in the Automotive and FMCG industry for over 30 years in 4 different countries. His area of expertise includes - business strategy and financial planning, international operations, acquisitions, corporate governance controllership and taxation, business unit restructuring & integration systems.

Mrs. Chauhan has a vast experience of over a decade in management and team leadership skills. She has a proven track record of running successful operations and nurturing & growing businesses. Her core area of expertise includes - business management, directing and planning, supervising multidisciplinary teams, processes, documentation, business Control checks, audits, and vendor management.

Mr. Kapoor is a doctor by profession, he has an MBBS and DCH (Diploma of Child Health) with over 20 years of experience in the pediatrics department. He was appointed on the Board of the company in 2017.

5Y Financial Summary



5Y PROFIT & LOSS SUMMARY

5Y FINANCIAL SUMMARY

(₹ in crores)

PARTICULARS	FY23	FY22	FY21	FY20	FY19
Revenue from Operations	267.75	200.02	143.18	135.05	125.34
Total Income	272.59	204.43	157.32	140.66	131.46
Total Operating Expenses	206.03	162.27	121.37	103.26	93.81
EBITDA (Excluding OI)	61.71	37.76	21.81	31.78	31.53
EBITDA (Excluding OI) %	23.0%	18.9%	15.2%	23.5%	25.2%
Interest Cost	0.04	0.08	0.10	0.08	0.11
Depreciation & Ammortisation	4.41	4.13	3.65	2.39	0.93
Profit Before Taxes	62.11	37.95	22.58	34.18	31.97
Profit After Taxes	46.11	27.73	16.61	25.15	22.23

FY20 EBITDA (Excluding OI) & Total Operating Expenses adjusted for one-time impairment loss of 0.76 crores
 FY21 EBITDA (Excluding OI) & Total Operating Expenses adjusted for net-loss of fire incident

5Y BALANCE SHEET SUMMARY

(₹ in crores)

PARTICULARS	FY23	FY22	FY21	FY20	FY19
Shareholders Fund	265.53	225.15	201.60	184.65	167.84
Non Current Liabilities	0.59	0.05	0.28	0.18	0.48
Current Liabilities	45.92	37.16	52.88	24.98	22.45
- Trade Payables	36.55	31.40	34.84	20.29	17.02
Total	312.04	262.37	254.75	209.82	190.79
Non Current Assets	63.17	57.47	45.89	52.83	36.74
Current Assets	248.87	204.90	208.86	154.13	154.04
- Inventories	100.36	69.69	64.95	51.44	26.77
- Trade Receivables	51.36	45.63	43.05	45.59	39.7
Total	312.04	262.37	254.75	209.82	190.79

23

5Y CASH FLOW SUMMARY

5Y FINANCIAL SUMMARY

(₹ in crores)

PARTICULARS	FY23	FY22	FY21	FY20	FY19
Cash from Operating Activities	-18.69	35.16	19.24	-7.56	12.34
Cash from Investing Activities	9.38	-11.06	14.74	4.81	-71.28
Cash from Financing Activities	-5.52	-17.38	-0.10	-8.45	68.36
Net Cash Flow	-14.84	6.73	33.87	-11.21	9.42
Net Cash at Beginning of Year	45.18	38.46	4.59	15.79	6.37
Net Cash at End of Year	30.34	45.18	38.46	4.58	15.79



PROFIT & LOSS SUMMARY

Standalone (₹ in crores)

PARTICULARS	Q1FY24	Q4FY23	Q1FY23	YoY %	QoQ %
Revenue from Operations	72.99	68.27	61.35	19.0%	6.9%
Total Income	74.43	69.40	62.57	19.0%	7.3%
Total Operating Expenses	55.61	55.15	45.99	20.9%	0.8%
EBIDTA (Excluding OI)	17.38	13.12	15.35	13.2%	32.5%
EBIDTA (Excluding OI) %	23.8%	19.2%	25.0%	-121 BPS	459 BPS
Interest Cost	0.00	0.00	0.01	-73.4%	43.5%
Depreciation & Ammortisation	1.26	1.25	1.14	10.1%	0.3%
Profit Before Taxes	17.56	12.99	15.42	13.9%	35.2%
Profit After Taxes	12.90	9.49	11.67	10.5%	36.0%
Earnings Per Share (₹)	2.35	1.73	2.13	10.3%	35.8%



Q1FY24 Revenue from Operations at 72.99 Crores compared to 61.35 Crores in Q1FY23



Q1FY24 EBITDA at 17.38 Crores compared to 15.35 Crores in Q1FY23

11%

Q1FY24 PAT at 12.90 Crores compared to 11.67 Crores in Q1FY23







Q1FY24 Result Discussion

- Sirca Paints has started FY24 on a robust note. The Company has reported
 its highest-ever Revenue from Operations in a quarter which tends to be
 seasonally the slowest.
- The Company has reported a 19% growth YOY, by registering Revenue from Operations of 72.99 Crores, as against 61.35 Crores in Q1FY23.
- Performance has been encouraging on both our core Italian PU offerings and emerging Unico portfolio. Unico's contribution in Q1FY24 sales stood higher than the previous quarters.

- On the profitability front, the Company reported healthy EBITDA margins of 23.8% in Q1FY24 as against 25.0% in Q1FY23 and 19.2% in Q4FY23.
- As a result, quarterly PAT stood at 12.90 Crores in Q1FY24, registering a 10.5% increase YOY and 36.0% increase on a QOQ basis.





Business Update

Product Portfolio Performance

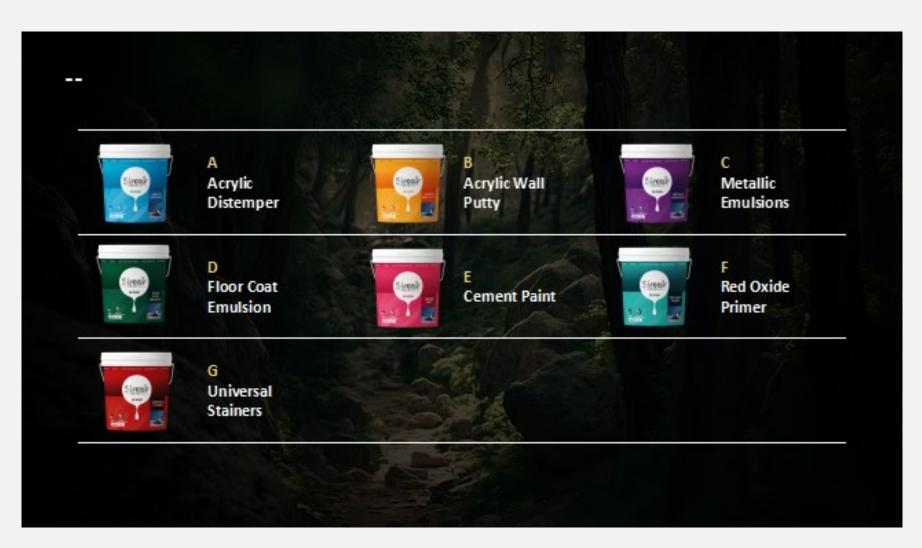
- Unico portfolio has been garnering good demand momentum from the markets, thus its contribution in Q1FY24 sales has been higher than the previous quarters. Our core Italian PU offerings also continues to do well.
- In recently launched categories, we have received a very encouraging response from the markets for our OIKOS portfolio. We are launching this product on a pan-India basis through our distribution channel, and are hopeful of good volumes in this category in the coming quarters.

Strategic Updates

- Manufacturing operations for Unico have been ramping up at the Sonipat facility. Apart from Unico's PU products, we have also stabilized its resins manufacturing, and our resins consumption is now majorly behind catered via our own production.
- For the Italian PU products, we have sent initial batches to Italy for quality validation, after which we will gradually ramp up production for said products in India. After the conclusion of the recent debottlenecking exercise at Sonipat facility, we have expanded capacity to 16,000 tonnes compared to 12,000 tonnes earlier.
- We have also strengthened our product portfolio in Wall Paints, and built a
 dedicated team to drive business in this portfolio. With our expanded and
 dedicated team, we are optimistic of better results in Wall Paints in the
 coming quarters.

Q1FY24 RESULT DISCUSSION

RECENT PRODUCT LAUNCHES




Recent Product Launches

- Acrylic Distemper
- Acrylic Wall Putty
- Metallic Emulsion
- Floor Coat Emulsion
- Cement Paint
- Red oxide Primer
- Universal Stainer

Q1FY24 RESULT DISCUSSION

LATEST DISPLAY UNITS REVAMP





LATEST CONTRACTOR MEETS

Contractors Goa Trip for Silver Club Achievers





Jim Corbett trip for premium club achievers







Q1FY24 RESULT DISCUSSION

LATEST TV COMMERCIAL CAMPAIGN





UNLOCK THE MAGIC OF



IN OUR LATEST TV COMMERCIAL!

















CATCH THE LAUGHTER LIVE!

Your Italian Autograph...



RECENT BRANDING & PROMOTIONAL ACTIVITIES









GET IN TOUCH



Suraj Singh
COMPANY SECRETARY AND COMPLIANCE
OFFICER

Sirca Paints India Limited cs@sircapaints.com



Sayam Pokharna

TIL Advisors Private Limited sayam@theinvestmentlab.in +91 94266 60791

DISCLAIMER

No representation or warranty, express or implied, is made as to, and no reliance should be placed on, the fairness, accuracy, completeness or correctness of the information or opinions contained in this presentation. Such information and opinions are in all events not current after the date of this presentation. Certain statements made in this presentation may not be based on historical information or facts and may be "forward looking statements" based on the currently held beliefs and assumptions of the management of Sirca Paints India Limited ("Company" or "Sirca"), which are expressed in good faith and in their opinion reasonable, including those relating to the Company's general business plans and strategy, its future financial condition and growth prospects and future developments in its industry and its competitive and regulatory environment. Forward-looking statements involve known and unknown risks, uncertainties and other factors, which may cause the actual results, financial condition, performance or achievements of the Company or industry results to differ materially from the results, financial condition, performance or achievements expressed or implied by such forward-looking statements, including future changes or developments in the Company's business, its competitive environment and political, economic, legal and social conditions. Further, past performance is not necessarily indicative of future results. Given these risks, uncertainties and other factors, viewers Of this presentation are cautioned not to place undue reliance on these forward-looking statements. The Company disclaims any obligation to update these forward-looking statements to reflect future events or developments. This presentation is for general information purposes only, without regard to any specific objectives, financial situations or informational needs of any particular person. This presentation does not constitute an offer or invitation to purchase or subscribe for any securities in any jurisdiction. No part of it should form the basis of or be relied upon in connection with any investment decision or any contract or commitment to purchase or subscribe for any securities. This presentation may not be copied or disseminated, in whole or in part, and in any manner.