DATAMATICS

July 29, 2022

To,

Corporate Communication Department

BSE Limited

Phiroze Jeejeeboy Towers, Dalal street, Mumbai - 400 001.

BSE Scrip Code: 532528

Listing Department

National Stock Exchange of India Limited Exchange Plaza, Bandra Kurla Complex,

Bandra (East), Mumbai - 400 051.

Symbol: DATAMATICS

Sub.: Investor Presentation on audited Financial Results for Q1 FY23.

Ref.: Regulation 30 (2) of the SEBI (Listing Obligations and Disclosure Requirements) Regulations, 2015.

With reference to the captioned regulation, please find attached presentation on the unaudited Financial Results of the Company for the quarter and three months ended June 30, 2022.

The presentation will also be hosted on website of the Company <u>www.datamatics.com</u>.

Kindly take the above on your record.

Thanking you,


For Datamatics Global Services Limited

Divya Kumat EVP, Chief Legal Officer and Company Secretary (FCS: 4611) Encl.: As above.

DATAMATICS

Investor Presentation

Q1FY23



Disclaimer

This presentation and the following discussion may contain "forward looking statements" by Datamatics Global Services ("DGS" or the Company) that are not historical in nature. These forward looking statements, which may include statements relating to future results of operations, financial condition, business prospects, plans and objectives, are based on the current beliefs, assumptions, expectations, estimates, and projections of the management of DGS about the business, industry and markets in which DGS operates.

These statements are not guarantees of future performance, and are subject to known and unknown risks, uncertainties, and other factors, some of which are beyond DGS' control and difficult to predict, that could cause actual results, performance or achievements to differ materially from those in the forward looking statements. Such statements are not, and should not be construed, as a representation as to future performance or achievements of DGS.

In particular, such statements should not be regarded as a projection of future performance of DGS. It should be noted that the actual performance or achievements of DGS may vary significantly from such statements.

Agenda





About

Datamatics

Datamatics Overview

We build intelligent solutions for data-driven businesses to enhance their productivity and customer experience



Strong Revenue Growth

INR 326.9 Crore Revenue Q1FY23 10.5% revenue CAGR for last decade



Key Focus Areas

Digital Transformation Intelligent Automation Automatic Fare Collection (AFC)



Own IP Products

TruCap+, TruBot, iPM, TruBl, TruAl, TruFare



Clientele

300+ Significant Customers Worldwide Added 19 new clients in Q1FY23



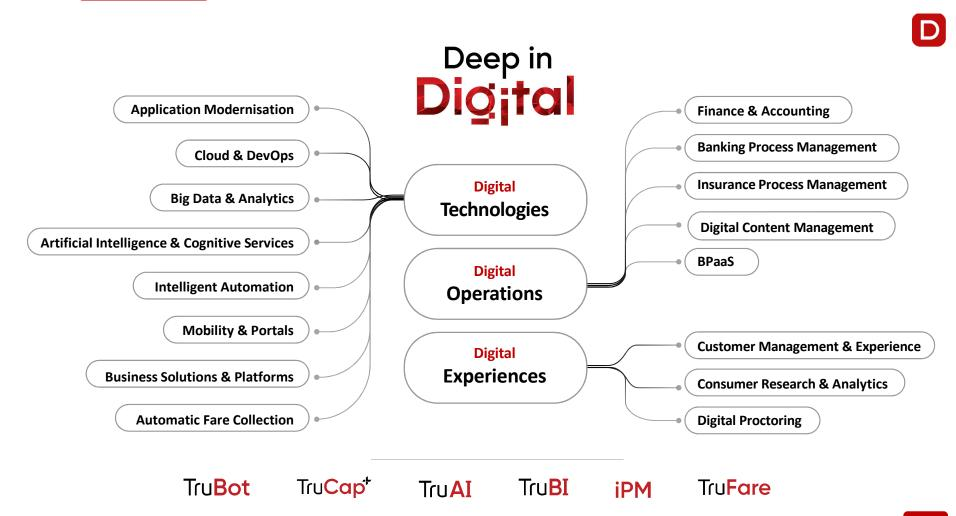
Total Headcount

10,907 Attrition (Annualized) 36%



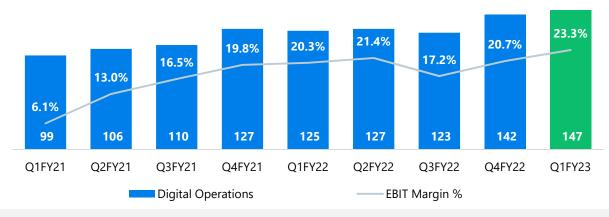
Healthy Financials

INR 388.6 Crore
Total Cash & Cash Equivalent plus
Liquid Investments (net of debt)





Digital Operations (Figures in INR Crore)



We have been working with Datamatics for a very long time. Datamatics has automated our Finance & Accounting Processes. It is always great to work with them.

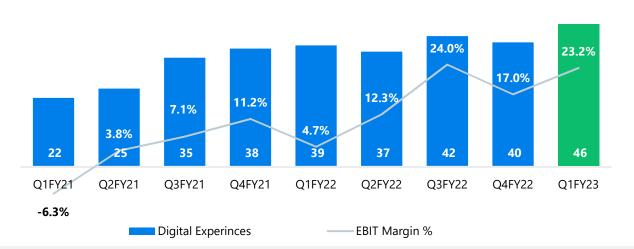
Director of Projects Leading Global Airline Catering Solutions Provider

- 23.3% EBIT margin in Q1FY23, up 293 bps YoY
- 45% of total revenue contribution
- Grew at 18.0% YoY and 3.6% QoQ in Q1FY23
- Global market for Digital Operations is projected to total \$290 Billion in 2023, reflecting an increase of ~7% over 2022. Segment is expected to witness the highest volume of new work in next 5 years include industry-vertical-oriented operations and enterprise back-office operations (Source: Everest Group, NASSCOM)

Note: In Q1FY23, the company has reclassified its business into 3 segments i.e Digital Technologies, Digital Operations, Digital Experiences. Till FY22 the company was classified into 2 business segments i.e. IT Services and Business Process Management (BPM). The previous period figures are restated accordingly.



Digital Experiences (Figures in INR Crore)



One of the things that distinguish Datamatics from other companies is their level of understanding and expertise in what they do. I can only see this partnership growing over the years to come.

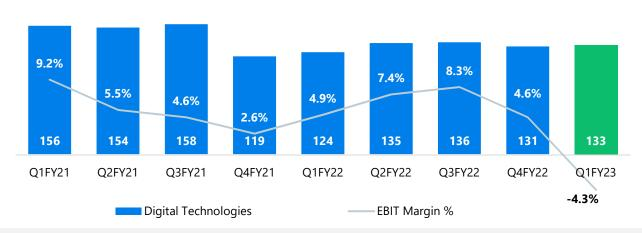
President, Global Operations Global Leader in Workforce Solutions

- 23.2% EBIT margin in Q1FY23, up 1,848 bps YoY
- 14% of total revenue contribution
- Grew at 18.9% YoY and 15.7% QoQ in Q1FY23
- Digital Experiences market is projected to around \$200 Billion in 2022 increasing at a CAGR of around 15% (Source: Gartner)

Note: In Q1FY23, the company has reclassified its business into 3 segments i.e Digital Technologies, Digital Operations, Digital Experiences. Till FY22 the company was classified into 2 business segments i.e. IT Services and Business Process Management (BPM). The previous period figures are restated accordingly.



Digital Technologies (Figures in INR Crore)



Datamatics looks to solve a business problem and not just provide a technical solution and works as an extended team of ours. We feel Datamatics will continue to be our valued partner going forward in our digital transformation journey.

Head of Intelligent Automation Centre of Excellence, A Fortune 500 American Logistics Company

- Digital Technologies grew at 7.5% YoY to INR 133 Cr in Q1FY23
- 41% of total revenue contribution
- EBIT margin dropped to (4.3%) primarily due to higher spend on products/platform development and sales & marketing, as well as shrinkage in one of our large customer business due to a multi vendor strategy.
- Leading Indian company to have highly evolved Automatic Fare Collection (AFC) service offerings

Note: In Q1FY23, the company has reclassified its business into 3 segments i.e Digital Technologies, Digital Operations, Digital Experiences. Till FY22 the company was classified into 2 business segments i.e. IT Services and Business Process Management (BPM). The previous period figures are restated accordingly.

Journey So Far...

1975	Datamatics incorporated
1983	India's 1st offshore development centre for Wang Labs, USA
1989	1 st to develop & export S/W via satellite to Bell Labs

2003	Acquired Saztec USA				
2003	Acquired Corpay for Accounts Payable solutions USA				
2003	BUPA on boarded as customer				
2004	IPO				
2006	JV with Cybercom				
2007	Launch of iPM & iQ				

2017	Acquired TechJini, boutique mobile & web technology provider India
2018	Acquired RJGlobus Solutions, voice & text based customer service provider
2019	Gartner Peer Insights Customer choice for TruBot
2020	Launched TruBot 4.0
2021	Divested stake in Cignex
2022	Datamatics featured in 2022 Gartner Magic Quadrant for F&A

1975 - 1990 1991 - 2000 2001 - 2010 2011 - 2015 2016 - Present

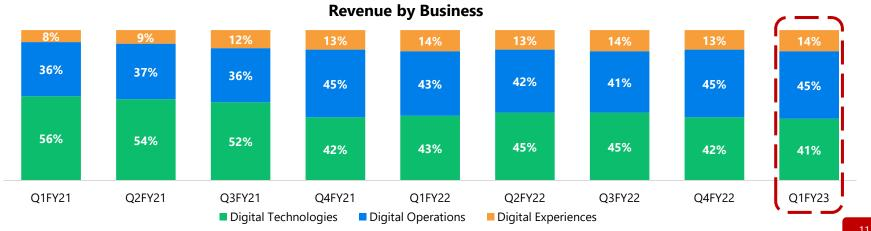
1992	India's 1 st e-publishing co					
1998	1st in India & 2nd in the world to obtain ISO 9002 certification in e-publishing					
1999	Most innovative S/W product awarded by the Prime Minister of India					

2011	Launched DataLabs
2011	Acquired Cignex, open source ECM (USA)
2013	Acquired PMG, publishing service provider (India)
2014	Launched own RPA product – TruBot
2015	Acquired TruBI from MAIA Intelligence (India)



Our Growth Performance (Figures in INR Crore)

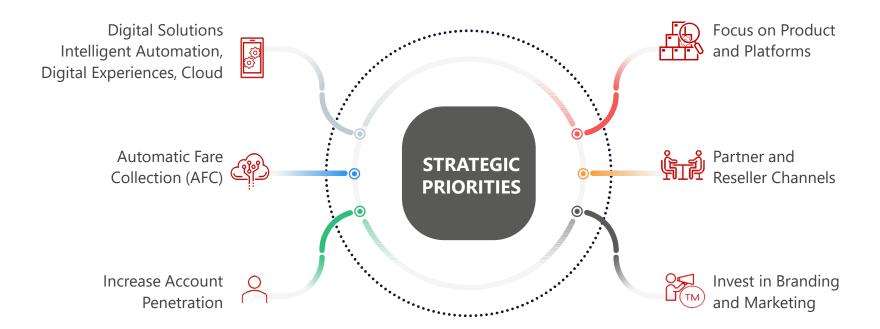






Growth Strategy & Investment Rationale

Growth Strategy





Investment Rationale: Business

IP Products

 Developed own IP products in high growth markets - TruCap+, TruBot, iPM, TruBI, TruAI, TruFare

Healthy Financials

Solid Cash flow and resilient margins



Strong R&D Centre

 DataLabs focused on new age technology areas - Al & Cognitive Science, RPA, AR & VR

Well Diversified Business

Offers Digital solutions, IT & BPM services

Leading Indian company in AFC

- Executed over 30 marquee projects across the globe incl.
 New York, London, HK and Dubai
- Strong pipeline in India & USA

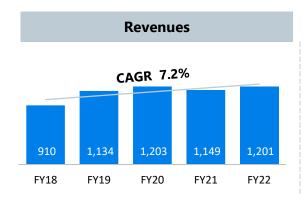
Financial

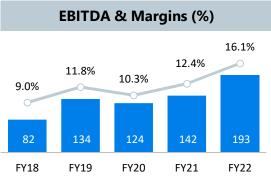
Performance

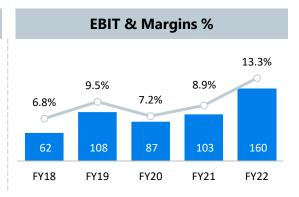


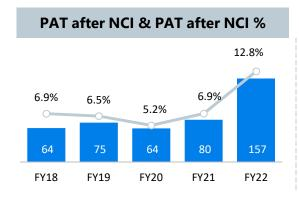
Key Performance Indicators

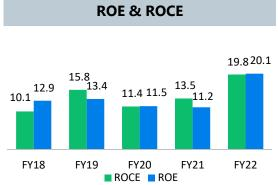
(Figures in INR Crore)

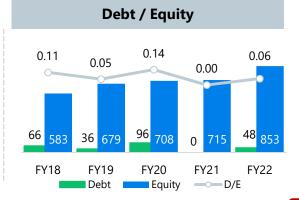












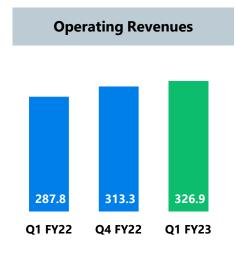
Consolidated Financial Summary – Q1FY23

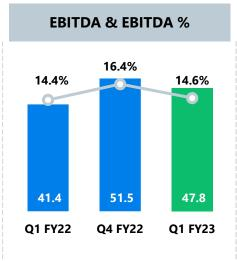
Particulars (in INR Crore)	Q1FY23	Q4FY22	QoQ Growth	Q1FY22	YoY Growth
Revenue from Operations	326.9	313.3	4.3%	287.7	13.6%
Other Income	13.2	12.1	8.5%	4.0	225.9%
Total Income	340.1	325.4	4.5%	291.8	16.5%
EBITDA	47.8	51.5	(7.1%)	41.4	15.4%
EBITDA Margin (%)	14.6%	16.4%	(180Bps)	14.4%	23Bps
EBIT	39.3	42.3	(7.1%)	33.3	17.9%
EBIT Margin (%)	12.0%	13.5%	(148Bps)	11.6%	43Bps
PBT (Before Exceptional Item)	51.6	53.0	(2.7%)	36.7	40.5%
PBT (After Exceptional Item)	51.6	51.5	0.1%	46.9	10.0%
PAT (After non-controlling interest)	43.4	45.6	(4.9%)	39.6	9.6%
PAT Margin (%)	12.8%	14.0%	(125Bps)	13.6%	(80Bps)
Basic EPS (INR)	7.36	7.73	(4.7%)	6.72	9.6%
Diluted EPS (INR)	7.36	7.73	(4.7%)	6.72	9.6%

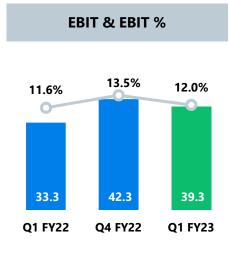


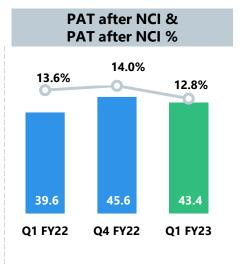
Consolidated Financial Highlights – Q1FY23

(Figures in INR Crore)






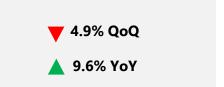








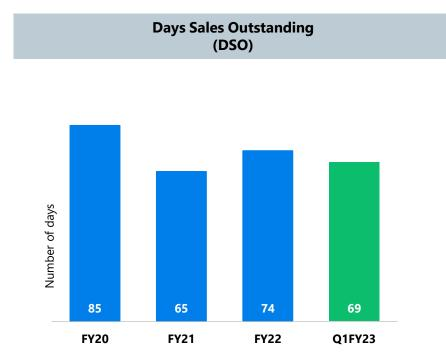




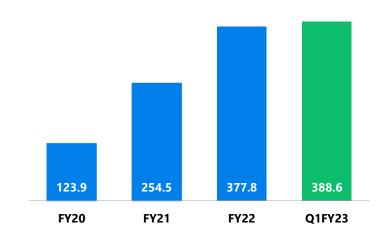


Balance Sheet Metrices – Q1FY23

(Figures in INR Crore)



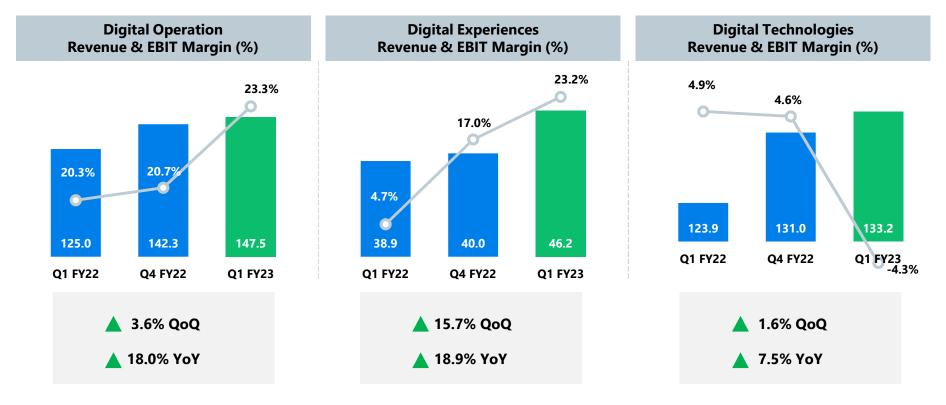
Total Cash & Cash Equivalent plus Liquid Investments (Net of debt)





Revenue Segment Analysis – Q1FY23

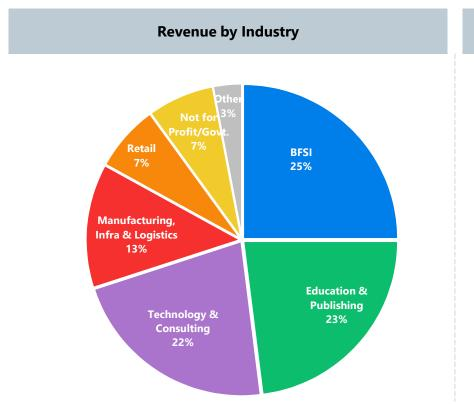
(Figures in INR Crore)

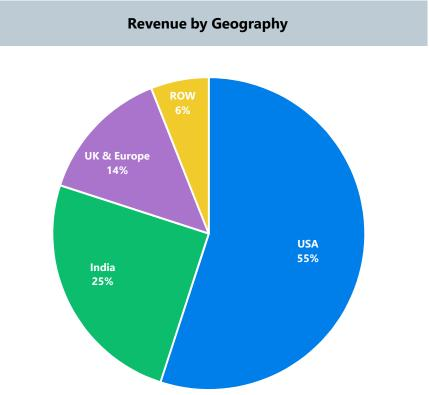


<u>Note:</u> In Q1FY23, the company has reclassified its business into 3 segments i.e Digital Technologies, Digital Operations, Digital Experiences. Till FY22 the company was classified into 2 business segments i.e. IT Services and Business Process Management (BPM). The previous period figures are restated accordingly.



Revenue Segment Analysis – Q1FY23







Client Concentration – Q1FY23

Client concentration maintained at a comfortable level



Key Deal Wins – Q1FY23

A Global Leader in Chemicals selects Datamatics for automating Digital Finance process

A US based global BPO company selects Datamatics for modernizing their legacy applications A leading, global provider of innovative supply chain solutions selects Datamatics for accounts receivable & Cash application automation

A global FinTech company selects Datamatics for developing next-generation digital experiences

A UK based Digital Healthcare
Automation company selects
Datamatics Intelligent
Automation platform

A leading supplier of water purification systems selects
Datamatics for digitising Finance
& Accounting operations

A leading Logistics company expands relationship with Datamatics for digital technology support One of the fastest growing Insurance companies selects Datamatics for automating Underwriting process

Awards &

Recognition



Datamatics recognized in the 2022 Gartner MQ for F&A BPO Services



Key Highlights

- Datamatics included for the 1st time in this Magic Quadrant
- Research profiles 14 of the top global Finance & Accounting (F&A) vendors
- · Recognized Datamatics strengths such as,
- Deep manufacturing industry experience
- Modular and customizable proprietary F&A products
- Innovation focus on Intelligent Automation



Key Analyst Coverage



Niche Player

2022 Gartner Magic Quadrant for Finance & Accounting BPO Services



Strong Performer

Forrester Wave for RPA, Q1 2021



Major Contender and Star Performer

Finance and Accounting Outsourcing (FAO) Services PEAK Matrix – 2021



Major Contender and Star Performer

Robotic Process Automation (RPA) Products PEAK Matrix – 2021



Major Contender and Star Performer

Intelligent Document Processing (IDP) Products PEAK Matrix – 2021



Featured in Market Guide for F&A Business Process Outsourcing Service Providers 2021



Major Player

IDC MarketScape Asia/Pacific Intelligent Automation Services 2021 Vendor Assessment



Strong Performer

Gartner Peer Insights 'Voice of the Customer': Robotic Process Automation



Profiled Datamatics' RPA-powered intelligent document processing approach



Technology Leaders

SPARK Matrix: CX Management Services, 2022



Aspirants

Customer Experience Management (CXM)
Services PEAK Matrix – 2021



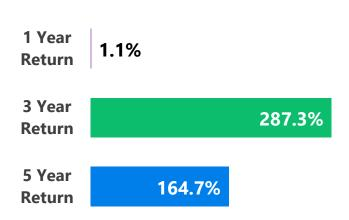
Technology Leaders

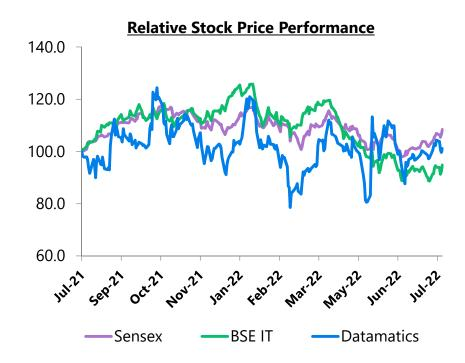
SPARK Matrix: Intelligent Document Processing, 2021



Shareholder Value Creation

Total Shareholder Return





DATAMATICS

Thank You

For Further Queries Contact:

Mr. Sandeep Mantri

Chief Financial Officer



investorrelations@datamatics.com









Diwakar Pingle / Asha Gupta



Diwakar.Pingle@in.ey.com



Asha.Gupta@in.ey.com

© Copyright 2022 Datamatics Global Services Limited and its subsidiaries (hereinafter jointly referred as Datamatics). All rights reserved.

Contents in this document are confidential and proprietary to Datamatics. No part of this document should be reproduced, published, transmitted or distributed in any form or by any means, electronic, mechanical, photocopying, recording or otherwise, nor should be disclosed to third parties without prior written approval from the marketing team at Datamatics.