



11 March 2024

National Stock Exchange of India Limited "Exchange Plaza",
Bandra - Kurla Complex,
Bandra (E),
Mumbai – 400 051

Phiroze Jeejeebhoy Towers, Dalal Street, Mumbai – 400 001

Dear Sirs,

Sub: Regulation 30 of SEBI (Listing Obligations and Disclosure Requirements), Regulations, 2015 ("SEBI Listing Regulations") – Investor Presentation

Ref: "Vodafone Idea Limited" (IDEA/532822)

Pursuant to Regulation 30 and 46 of the SEBI Listing Regulations, please find enclosed the Investor Presentation being uploaded on the website of the Company at www.myvi.in.

Kindly take the same on record.

Thanking you,

Yours truly, For Vodafone Idea Limited

Pankaj Kapdeo Company Secretary

Encl: As above



Pandurang Budhkar Marg, Worli, Mumbai - 400030.

T: +91 95940 04000 | F: +91 22 2482 0095



Vodafone Idea Limited



Company Overview



VIL: An Overview

Extensive network

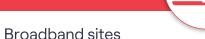
Spectrum holdings(1)

183,300+

8,005 MHz



438,900+



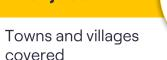
298,000+ km



Demonstrated scale and reach



> 487,000



215 million+

Subscriber base

1.2 billion+

Population coverage



• • • • •

13,900+ 4G MIMO radio deployment



Advanced technology and consumer experience

Digital Initiative of the year (Asian Telecom Awards 2023)



Edge cloud 60+ Distributed **Cloud Locations**



Best customer experience team (CX Today Awards 2023)



LTE


Entertainment and media partnerships supporting ARPU growth through enhanced user experience



Amongst highest app ratings amongst Indian telecom operators on Google Play Store



Competitive and adequate spectrum to fuel growth



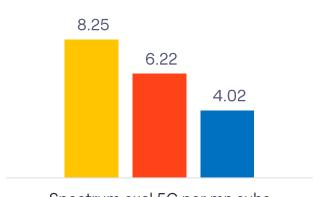


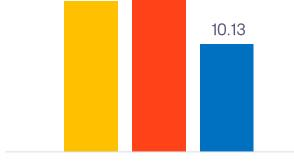
12.20

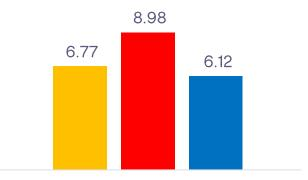


12.58









Spectrum excl 5G per mn subs

Spectrum excl mmWave per mn subs

5G spectrum per mn 4G subs

All spectrum which can be utilised towards 4G*

VIL	Airtel	Jio
1,775.2	2,148.0	1,892.0
215.2	345.6	470.9

All s	pectrum except
	26 GHz#

VIL	Airtel	Jio
2,625.2	4,348.0	4,772.0
215.2	345.6	470.9

700MHz and 3300 MHz to offer 5G services^

VIL	Airtel	Jio
850.0	2,200.0	2,880.0
125.6	244.9	470.9

VIL has highest 4G spectrum per mn subs⁴ which is expected to drive near term growth; Sufficient spectrum is available to support migration of entire 4G subs to 5G

Spectrum (MHz)²

Subscribers (Mn)3



^{*}excludes non-liberalised spectrum as well as 700 MHz, 3300 MHz and 26GHz spectrum

[#]excludes non-liberalised spectrum and 26GHz given the use cases are still developing

[^]calculated on the basis of 4G subs for respective operator

Strong Brand, Extensive Reach and Array of Digital Assets



Together For Tomorrow

- 3+ decades of operations backed by strong brand recall and management with global expertise
- Strong unified brand brings together the power of two brands – Vodafone and Idea into one
- Trusted by 215+ million customers in India
- Large Enterprise customer base with long standing relationships

Extensive reach



- Ability to communicate effectively with 215+ million users
- 95%+ district distribution coverage, serving customer across 787k+ retailers and 2.3k+ branded urban stores
- Strong data and analytics enabling personalization at large scale

Digital Assets



- 24x7 connectivity with Distributors and retailers; real time market information
- Customer servicing and acquisition
- Competitive content offering through partnerships with several global & regional content providers
- Vi app continuously growing digital ecosystem through collaboration with several partners

Offering quality customer services

V

Source - Company information as of Dec 31, 2023

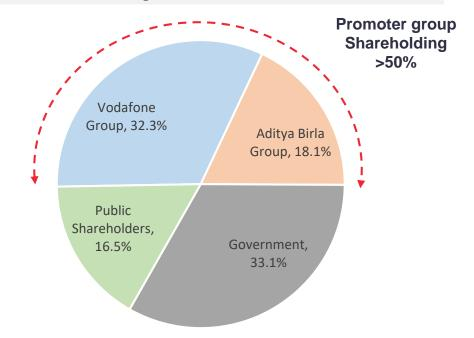
Strong Promoters and Support from GOI

- Vi has strong parentage with the promoters, Aditya Birla Group and Vodafone Group
- In addition to being the policy maker and largest creditor, Government of India now owns 33.1%¹ equity stake post the conversion of debt representing NPV of interest arising from deferment of AGR and spectrum instalments into equity
- Both Vodafone and Aditya Birla Group have invested significant capital into the business (~ Rs. 1,680 bn [~\$20.5 bn] since start of operations)
 - VIL raised Rs. 250 bn (~\$3.0 bn) in May 2019 through a rights issue, including Rs. 179.2 bn (~\$2.2 bn) contributed by the promoter group
 - Promoter group invested a further ~Rs. 49.4 bn (~\$602 mn) in 2022

ADITYA BIRLA GROUP

- Global conglomerate with a rich legacy of 165+ years and presence across 40 countries
- Presence in various sectors including cement, metals and mining, mobile telecommunications, fashion retail, financial services, textiles, carbon black, trading, chemicals, renewables, paints, real estate and jewellery retail

Shareholding Post Government Conversion¹





- Largest pan-European and African telecoms company
- Mobile and fixed services to over 300 million customers in 17 countries, partner with mobile networks in 45 more
- One of the world's largest IoT platforms




Growth Opportunities

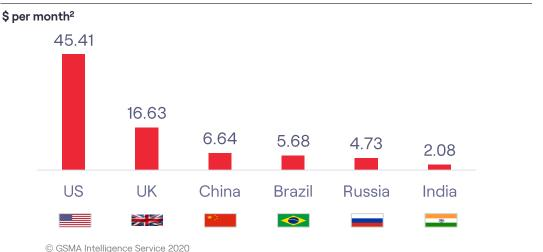


Growth potential in the Indian telecom sector (1/2)

India is expected to become the third largest economy by 2028



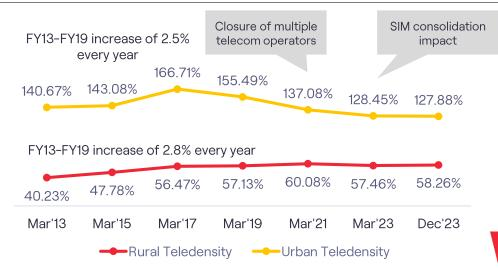
ARPU of major countries



Large and growing population



Urban teledensity³ to remain high & rural teledensity³ is low with untapped market

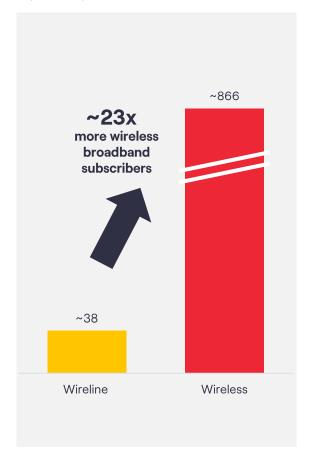




Growth potential in the Indian telecom sector (2/2)

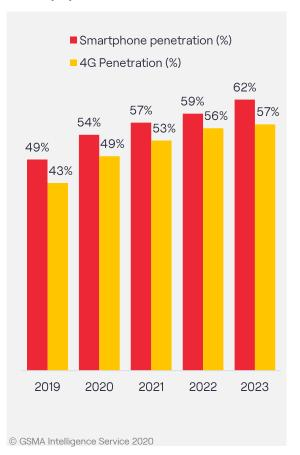
Broadband Subscribers¹ (mn)

(Dec'23)



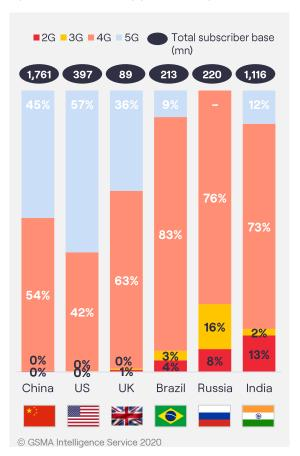
4G wireless penetration and smartphone adoption² in India

(% of population) (Dec end)



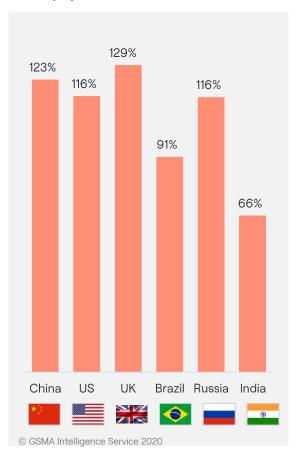
Penetration by access technology²

(% of subscribers) (Dec 2023)



4G/5G wireless penetration²

(% of population – Dec-23)



Mobile broadband is primary medium to access internet and expected to continue its growth trajectory as large proportion of 2G/3G subscribers to still migrate to 4G and low 4G/5G penetration relative to global peers



Digital Revolution in India offers substantial growth opportunities

Key trends and enablers

Key Trends

Digital India vision¹

- Digital infrastructure to every citizen
- Governance and services on demand
- Digital empowerment of every citizen

Government Push for India's Digital Revolution²

- Open Network for Digital Commerce
- Drive to provide quality internet
- Reforms in Digital Payments
- Push towards Data Centres

Explosion of data usage

- Lower ARPU than major world economies³
- COVID-19 has accelerated India's digital journey⁴
- Data usage per sub increased by 19x since Mar 2017 and in Sep'23, is at ~19GB per sub⁵

Key Enablers / Opportunities



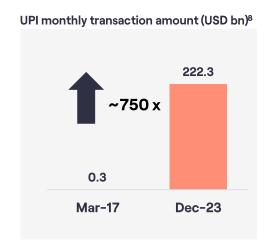
1.4bnbeople in world's largest unique identity program with authentication by mobile⁶

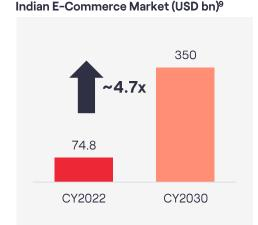




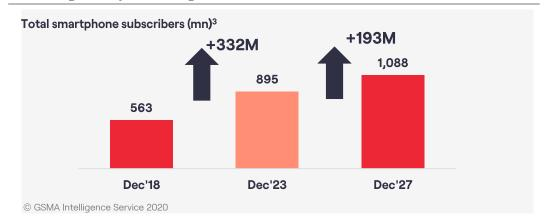


Rapid digitalization of Indian market





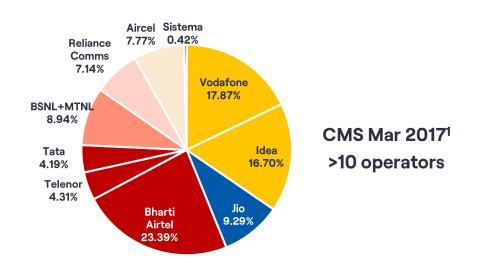
Increasing smartphone usage

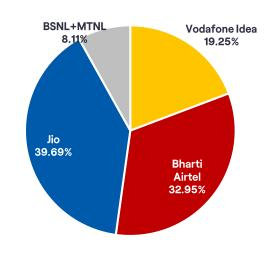




Market structure providing clear runway for market repair

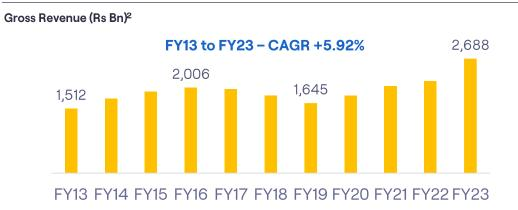
Market structure that encourages healthy competition






CMS Dec 2023¹
3 private operators + 1
government operator

Significant growth potential for Telecom Revenue





VIL Strategy



Vodafone Idea Strategy

Focused network investments to drive coverage and capacity expansion



- Investment focus in 17 circles to improve competitiveness in priority markets
- 4G coverage and capacity expansion to enhance customer experience and 5G Introduction
- Deploying 5G technologies like Cloudification of Core, DSR, Open RAN etc.
- Sufficient mid band and mmWave 5G spectrum for foreseeable future

Market initiatives
to drive ARPU improvement
and Customer Retention



- Build consumer preference and trust through messaging architecture
- Drive extraction in new 4G geographies as we expand our coverage
- Scale up share of primary SIM in covered geographies by delivering best in class experience & differentiated propositions
- Drive digitalization of customer service and distribution for new customer acquisitions, supporting upsell and better retention

Focus on Business services through Telco-to-Techco transformation



- Protect & Grow connectivity business through superior customer experience & Vodafone Group Global expertise
- Strengthen SME/SOHO relationship through digital propositions
- Focus on fast growing integrated loT segment by offering End2End services
- Multi-Cloud Services central to growth strategy

Strategic collaborations to monetize digital opportunities

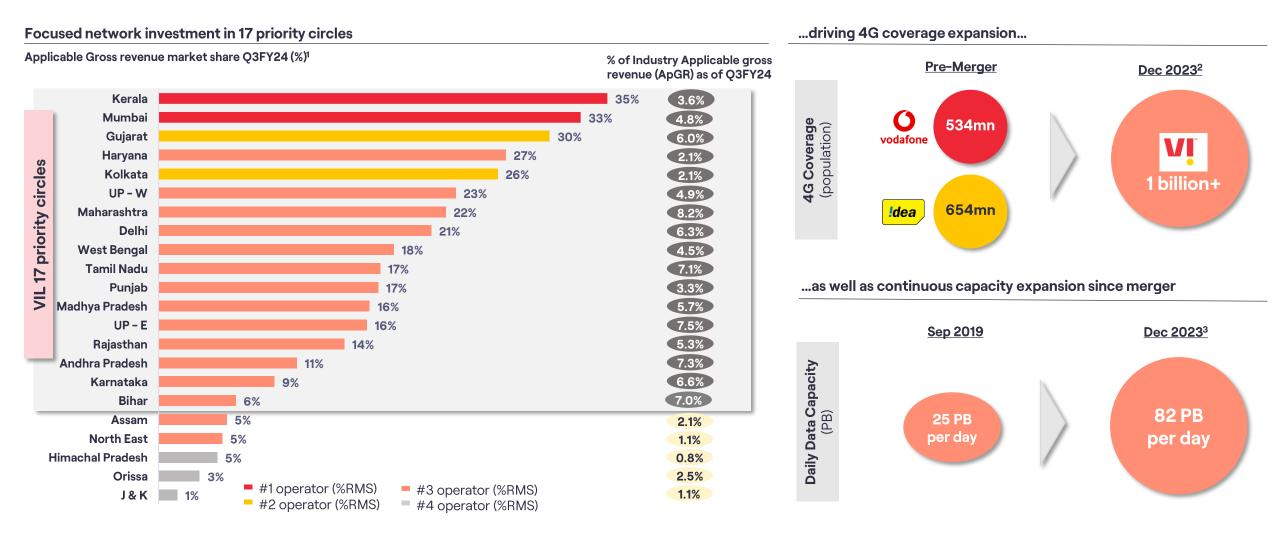




- Deep integration to deliver differentiated Telco + experience & value for partners and customers
- Create data monetization opportunities using platform capabilities
- Partner the Digital India agenda via Access, Data & Affordability

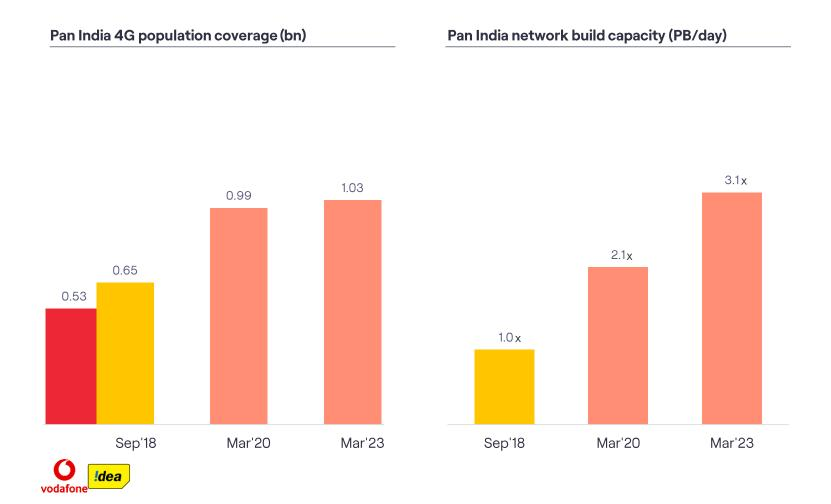


11 Focused investments to drive coverage & capacity expansion





1 Focused investments in 17 priority circles



Strategic Focus areas

- Focus on expanding 4G population coverage in 17 priority circles to become competitive
- For 5G, target to cover 40% of revenues in first 24 to 30 months
- Capacity expansion to address the increasing data demand
- Re-farming 900 MHz towards 4G leading to better consumer experience as well as Re-farming 2100 MHz towards 4G
- Small cell deployment in hot-spot locations of metros / large cities for better experience

Focused Capex to improve competitiveness in priority circles with improved 4G coverage and Introduction of 5G



Existing award winning network built on 5G-ready architecture



RADIO

5G ready radio deployments

- 90% of TDD radios are 5G ready
- All new basebands are 5G capable
- 5G MRO completed in 4 Circles with 4 Vendors
- Backhaul E-band MW throughput - 9.8 Gbps achieved in trial

- Deployment of 5G Ready Massive MIMO
- Deployed new roadmap architectures of vRAN and oRAN
- Vi AirFiber home broadband solution tested with multiple partners



CORE

Edge cloud deployment

- Pan India 5G NSA capable Core Network deployed to handle high throughput enhanced mobile broadband data, Voice and Enterprise services
- Future proof multi-tenant cloud for critical core applications: Voice, Data services
- New generation micro services based cloud native deployment trials

- IOT ready core network for M2M/IOT services
- Core Network for HD quality (VOLTE) voice services
- Fully protected data centres to host critical core network applications



TRANSMISSION Hyper Scale

- Pan India scalable and resilient National express backbone Network has been created
- Symmetric Multi-path protection on optics layer in all Circle and Metro networks
- 90% of optical end points have been made ready with 10G bandwidth capability to ease 5G rollout in phased manner
- IP intensification in major cities (advanced software deployment)
- Unified network transportation

Disaggregated RAN bringing cost efficiency, new capabilities and new service offerings.

Scalable & agile business model enabling network automation

60+ distributed cloud locations with potential to meet future ready edge use cases

Architecture to optimise latency and better customer experience

Increased ability to carry data traffic, reduced latency and on demand bandwidth expansion

Cost efficient and agile model enabling scalability from data centre networks to enterprise networks



2 Market initiatives to drive ARPU improvement & customer acquisition

Build Consumer Preference & Trust

- Deliver the power of connectivity and deepen emotional affinity to build positive momentum and consumer connect for Vi Be Someone's We
- Offer plan that gives customers the autonomy to select and customize benefits tailored to their unique preferences
- Create a strong position for the network in the minds of the consumer tested by Mumbai's best human network

















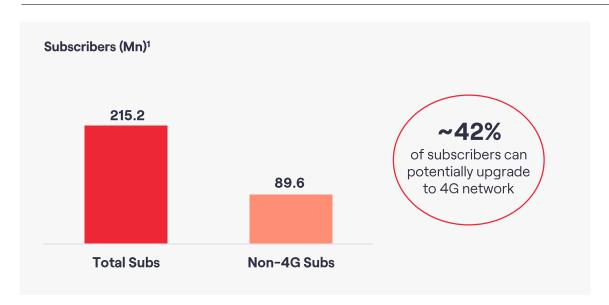


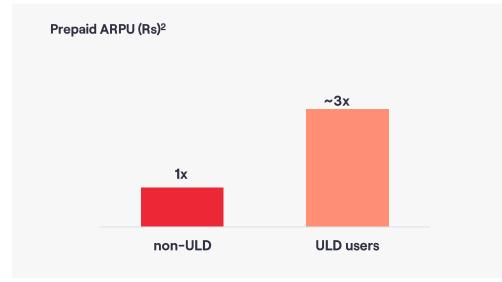
2 Market initiatives to drive ARPU improvement & customer acquisition

Initiatives to drive ARPU growth

- Focus on expanding 4G footprint in rural and semi urban growth markets.
- Enhance proportion of high ARPU subs through superior network experience in existing markets
- Building propositions in conjunction with partners to target share growth
- Focus on driving higher share of broadband devices through focused programs with OEMs and NBFC
- 2G subs presents a strong opportunity to upgrade

Upsell opportunities supported by structural growth in digitalization and data





V

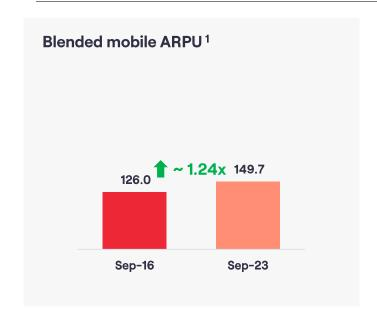
Source: 1. Q3 FY24 company filings. 2. Company information

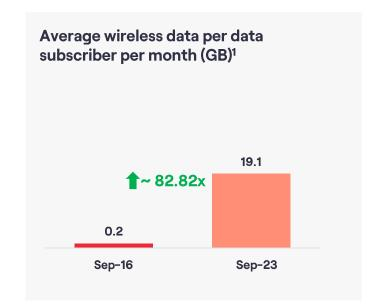
2 Market initiatives to drive ARPU improvement & customer acquisition

Market Wide Tariff Hikes

- Last tariff hike was taken in Nov 2021, tariffs in India are lower than major countries in the world.
 Further given inflation, prices need to catch up
- Significant headroom in ARPU as usage has increased significantly but ARPU have not increased in line with usage and customer ability to pay higher is already established
- Prices need further uptick to generate reasonable returns and support future investments

Significant runway for ARPU growth







Source: 1. TRAI Performance Indicator Report

2 Supported by digitalisation of customer servicing

Seamless
Customer
Experience
through Digital
channels

- Intuitive Dynamic IVR providing upfront menu options to customers based on recent transactions and events
- Digital Service Request (SR) % More than 50% SRs for Complaint & Requests raised Digitally
- Vi Priority Dedicated Experience & Service channel for High Value Post Paid base
- Multiple **Digital enabled platforms** introduced for Digital engagement like use of Robotic Process Automation, email Bot, Chat Bots etc to increase efficiency

Select Tools



- 1. Mobile App
- 2. Chat Bot
- 3. Messenger



Humanoid Bot

Use Case

- Effortless account management through Mobile App
- Al enabled Chat services
- To reach out directly through internet search & maps
- Conversation bot for post paid collections Improved efficiencies and collection performance, reduced customer barring, Lower service cost

CX Today Awards 2023

Best Customer Experience Team of the Year – Google My Business

Brandon Hall Excellence Awards

Best deployment of strategies, systems & tools in field of Training & Learning

Google Accolades

Global accolade from Google on Vi's VIC Chatbot



2 Supported by digitalisation of distribution

Digital tools for sales and distribution

- **Digital connect** with retailers, promoters and distributors through apps like m-Power and Smart-Connect
- These apps provide **real time information on various KPI's** which help the team be on top of the business and drive efficiency at outlet level
- Built in attendance and market working **tracking mechanism** helps in monitoring performance

Select Tools





Smart Connect

Digital Customer Acquisition

Use Case

- Trend Analysis and drill down available at each Sales Entity for all key business KPI's
- Real time information to aid the selling process
- Retailer engagement program Vi Game of Boundaries cricket gamification of retailer performance
- Winners of the 12th Aegis Graham Bell Award for Digitalization of Prepaid Recharge Distribution
- Free of cost door step delivery and digital KYC currently available in 100+ cities for both prepaid and postpaid customers
- Customers can choose number of their choice, track orders, reschedule their appointment or modify their orders providing a true ecommerce type experience
- A unique referral program launched for Retailers under the banner "Every Outlet Activating Outlet"



Focus on business services through Telco to Techco Transformation

Be the trusted and valued partner to Enterprises powering their businesses in a digital economy

Telco

Enhanced connectivity

Managed Services

Digital Products

End to End Solutions Partnership Led approach

Techco

Integrated & end to end solutions

Led by Connectivity

Protect and grow connectivity

- Grow Vi Business Plus
 Mobility with advanced
 solutions like GWS, location
 tracking and end to end
 managed mobility services
- Business Communication solutions – CPaaS, Managed SIP, CCaaS
- Hybrid SD-WAN for future ready managed connectivity
- Private Networks for Industry 4.0

 $\binom{2}{2}$

Accelerate IoT

- Strengthen market leadership by offering unmatched customer experience in IOT
- Industry first Digital platforms managing experience lifecycle with Device Mgmt capabilities.
- Category development enabled by IoT R&D Lab & Consulting practice.

/ Invest in Next Gen. Services

- Create relevant Cloud platform & services portfolio with Colocation, Hosting, IaaS & SaaS solutions to help Enterprises accelerate digital transformation
- **Edge Cloud** Propositions for Enterprises and Industry 4.0
- Vi Secure business security solutions across Network to Device

Drive Segmented GTM

- Gain wallet share in Hyperscalers /Large customers
- Grow SME/SoHO & enable digital adoption by leveraging ReadyForNext Digital Assessment platform

Industry Recognitions for Vi Business

CIO Choice Awards 2024

- Telecom Carrier (Mobile Access)
- Telecom Carrier (International Access)
- Rich Business Messaging
- ❖ IoT

- Cloud Telephony
- SD-WAN Services
- Digital Transformation Enabler (ReadyForNext assessment for MSMEs)

Asian Telecom Awards 2024

❖ IoT Initiative of the Year (India)

Frost & Sullivan ICT Awards 2023

- SIP Trunk Technology Innovation Leadership Award
- Smart Mobility solutions Enabling Technology Leadership Award

Voice & Data Telecom Leadership Awards 2023

- Customer Experience Category (Customer Service)
- Vi Business Hub (Enterprise Business Services)

e4M Indian Marketing Awards 2023

❖ Gold in B2B sector for ReadyForNext initiative

ET BrandEquity DG+ Awards 2023

Bronze in "Digital Campaign in B2B category for ReadyForNext initiative

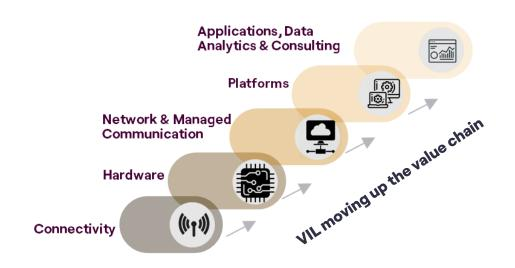
Award Winning offerings show our focus



Accelerating IoT with end-to-end solutions

Scaling up the value chain

IoT Constituents

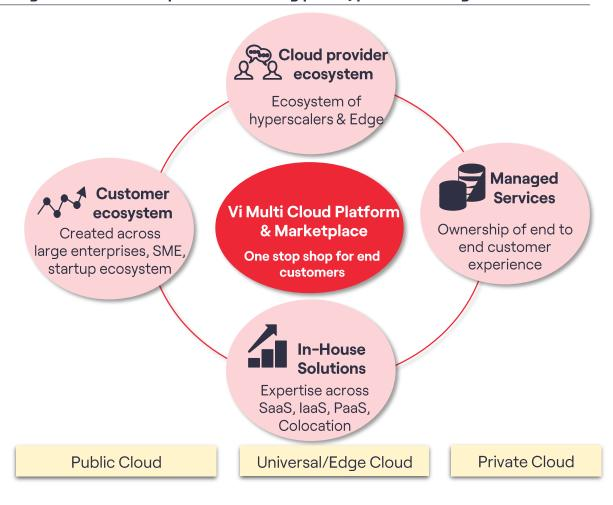


- 1. First telco to have end-to-end Integrated IoT offering, comprising of connectivity, hardware, network, application, analytics, security and support
- 2. Strong position in IoT automotive opportunity
- **3. Strong position** in Vehicle tracking systems, Energy, Utilities, among others
- **4. First of a kind IoT lab-as-a-service** for device testing, standardization and certification
- **5. Expanding footprint in diverse use cases** like- Battery monitoring, soundbox, transport management, solar and water management, Smart street lighting & more
- **6. India's first eSIM** which is GSMA SAS-SM, DOT, ARAI, AIS140 compliant; widest IoT connectivity portfolio with GSMA certified e-UICC SIM



3 Preferred provider of end to end cloud services

Integrated multi cloud platform enabling public, private and edge cloud services



Key Strategic Focus Areas in Cloud services



Scale through
Strategic
collaborations

- Strategic collaborations with hyperscalers/ Colocation providers
- Deeper alliance & engagement to Cocreate differentiated offerings



Develop Infrastructure

- Develop platform for seamless cloud delivery & experience
- Build Edge locations & partner ecosystem to build industry specific use cases



Invest in **Skills** and **Knowledge**

- Invest to build robust Managed services capability & framework
- An efficient "born in cloud" sales/presales
- An operations support structure



Vodafone Idea's digital propositions & integrated platform

Consumer Business

Business Services, SME, SoHo

VIL CUSTOMER OFFERINGS





Content and OTT app





offerings

Smart Utility

Smart Mobility

Smart Infrastructure







SMB Digitalisation

Vi Website Builder
Workforce Essentials
Cloud Telephony
ReadyforNext Digital Assessment
Vi Secure Portfolio

Broadband Digital Engagement Platform

Vi business - Mobility

Service App

DYNAMIC PLATFORM

PLATFORM
WITH DEEP
INTEGRATION
CAPABILITY



Cinema / TV Shows
Live TV



Big Data

Machine Learning

Telco Credit



60+ Distributed Cloud Locations 31,100+ Fiber POPs for Deep Edge 183,300+ Site Locations for IoT reach



B2B Services

Credit Score Location Tracking Solutions Customer Targeting Solutions



VIL PARTNERS

Global and regional Content Providers

Handset Manufacturers

Financial institutions and NBFCs

Major Network & IT Vendors

Ecommerce players

Social Media Platforms

Cloud & IoT Platforms

4 Vi is creating a Digital ecosystem

Several collaboration projects to expand digital footprint - Vi app to be the go-to destination for movies, music, games, deals & rewards, news, jobs, learnings & more

Movies, TV & Music

Drive affinity amongst youth & win share

- Vi Movies & TV app provides a wide range of content including 300+ LiveTV channels in HD & SD format, thousands of movies, TV Shows and short format videos in 16+ Indian languages
- Product bundling tie ups with leading content providers
- Music streaming proposition in partnership with a leading media company

Gaming & eSports

Drive deeper digital engagement

- Gaming is a high potential market, which is expected to grow exponentially
- Launched a casual gaming proposition for consumers and added multi-player features to it
- Forayed into e-sports segment in strategic collaboration with e-sports start ups

Curated Experience

Customised proposition for target group

- Differentiated & custom offerings for focus on key consumer segments like Bharat youth, urban grey-collared & home-makers to build consideration and drive market share
- "Vi Jobs & Education" offering to job search and improve spoken English skills in collaboration with strategic partners

Digital Advertising

Ad-tech platform to monetize telco assets

- Leveraging telco data and digital assets to create end to end integrated ad tech platform with self-serve capabilities
- Launched 'Vi Ads' and are empaneled with almost all the top media agencies and are part of the media plan for some of the big brands

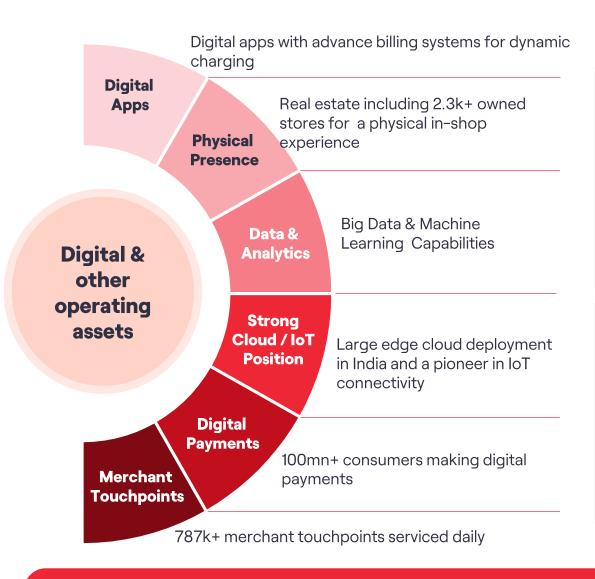
Digital Marketplace

Monetize Digital traffic

- Leveraging telco data and access capabilities to create a Digital marketplace as a core monetization agenda
- Partnerships with leading players across categories like OTTs, financial services, lifestyle, device protection, ed-tech, Health, etc.



Monetization through Digital initiatives & collaboration opportunities



OFFERINGS

OPPORTUNITY



INTEGRATED IOT SOLUTIONS

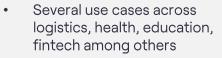


PARTNERSHIPS IN CONTENT, GAMES, etc.

- VIL has taken some initiatives and few are in pipeline, primarily through partnerships, to participate in these growth opportunities
- Possibility of substantial growth



END TO END CLOUD SOLUTIONS





POTENTIAL
OPPORTUNITIES
VIA DEEP
INTEGRATION

Possibility of substantial growth

Monetization opportunity on the back of digital offerings

V

Q3FY24 Update



Financial & Operating KPIs - Many KPIs Showing Improving Trends

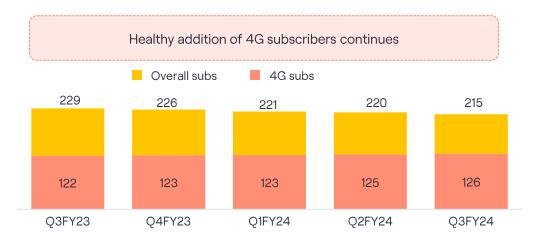
Financials & Operating KDIs	FY23		FY24		
Financials & Operating KPIs	Q3	Q4	Q1	Q2	Q3
ARPU (Rs)	135	135	139	142	145
Subscriber (Mn)					
EOP	228.6	225.9	221.4	219.8	215.2
Net Adds	(5.8)	(2.8)	(4.5)	(1.6)	(4.5)
4G Subs	121.6	122.6	122.9	124.7	125.6
Market Share (%)					
VIL CMS - EOP	21.1%	20.7%	20.1%	19.8%	19.3%
VIL RMS - ApGR	18.7%	18.2%	18.6%	18.2%	17.8%
Data Usage (Pb/Day)	58.3	60.0	61.4	61.9	60.8
Financial (Rs Bn)					
Revenue	106.2	105.3	106.6	107.2	106.7
EBITDA (pre IndAS 116)	20.0	20.7	20.2	20.6	21.4
EBITDA (Reported)	41.8	42.1	41.6	42.8	43.5
Debt (Rs Bn)					
Gross Debt (incl. accrued int.)	2,229	2,093	2,118	2,128	2,150
-Govt. of India Dues	2,097	1,963	2,006	2,033	2,073
-Banks & Financial Inst. incl OCD	132	130	112	95	77

- ARPU improvement for 10 consecutive quarters driven by Price increase and customer upgrades, which in turn has supported revenue growth despite subscriber churn
- 4G subscriber base continues to grow for 10 consecutive quarters, however overall base declined primarily due to change in entry level plans, SIM consolidation, lower 4G coverage (vs competition)
- Gross adds share for VIL is higher than its Customer Market Share (CMS) indicating its ability to effectively compete in market

- FY23 Annual revenues grew by 9.5% first time post-merger
- FY23 Cash EBITDA increased to Rs. 83 bn from Rs. 66.8 bn in FY22 registering strong growth of 24.1%. FY23 Cash EBITDA margin at 19.7% is the highest post-merger
- Debt from banks and financial institutions has reduced by Rs. 170 bn over the last 2 years
- American Tower Corp (ATC), one of VIL's vendors, has converted dues of INR 16 bn to OCDs during Q4FY23

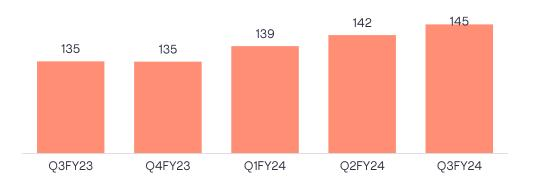
Key Operating and Financial Trends

Consistent Growth in 4G Subscribers (Million)

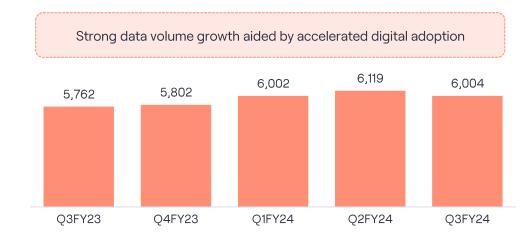


Improving ARPU (Rs)

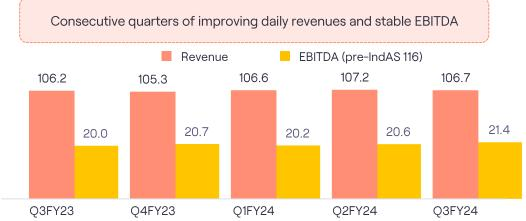
Growth aided by improvement in subscriber mix, tariff hikes and migration of subscribers to unlimited plans



Growing Data Volume (Billion MB)



Improving Revenue & EBITDA (Rs Bn)



Key Operating and Financial Trends

Term	Description
MHz	Mega Hertz
OFC	Optical Fibre Cable
IRU	Indefeasible Right to Use
ARPU	Average Revenue Per User Per Month
NPV	Net Present Value
AGR	Adjusted Gross Revenue
GDP	Gross Domestic Product
MIMO	Multiple-Input Multiple-Output
DSR	Dynamic Spectrum Sharing
RAN	Radio Access Network
SME	Small & Medium Enterprises
SOHO	Small office-Home office
IOT	Internet of Things
MRO	Minimum Roll-out Obligation
SIP	Session Initiation Protocol
SD-WAN	Software-defined Wide Area Network
laaS	Infrastructure as a Service
SaaS	Software as a Service
PaaS	Platform as a Service
ULD	Unlimited Data Plans
B2B	Business-to-business
ОТТ	Over the top

Term	Description
TDD	Time Division Duplex
MW	Microwave
oRAN	Open Radio Access Network
vRAN	Virtual Radio Access Network
NSA	Non-Standalone
M2M	Machine to Machine
VOLTE	Voice over LTE / Voice over Long Term Evolution
NBFC	Non Banking Financial Corporation
KPI	Key Performance Indicators
CPaaS	Communications Platform-as-a-Service
CCaaS	Contact Center as a Service
R&D	Research and Development
EBITDA	Earnings Before Interest, Tax, Depreciation & Amortization
2G	Second generation mobile telecommunication technology
3G	Third generation mobile telecommunication technology
4G	Fourth generation mobile telecommunication technology
5G	Fifth generation mobile telecommunication technology
GHz	Giga Hertz
TRAI	Telecom Regulatory Authority of India, constituted under the Telecom Regulatory Authority of India Act, 1997
KYC	Know Your Customer
POP	Point of presence



Disclaimer

This presentation ("Presentation") is issued by Vodafone Idea Limited (the "Company") for general information purposes only, without regard to any specific objectives, suitability, financial situations and needs of any particular person. This Presentation does not constitute any recommendation or form part of any offer or invitation, directly or indirectly, in any manner or inducement to sell or issue, or any solicitation of any offer to purchase or subscribe for, any securities of the Company in any jurisdiction nor shall it or any part of it or the fact of its distribution form the basis of, or be relied on in connection with, any contract or commitment therefor. This Presentation does not solicit any action based on the material contained herein and no offering of securities of the Company will be made except by means of a statutory offering document containing detailed information about the Company. Nothing in this Presentation is intended by the Company to be construed as legal, accounting or tax advice and does not take into account an investor's individual investment objectives, including the merits and risks involved in an investment in the Company or its securities, or an investor's financial situation, tax position or particular needs. No person is authorized to give any information or to make any representation not contained in or inconsistent with this Presentation and if given or made, such information or representation must not be relied upon as having been authorized by any person. This Presentation is not a prospectus, disclosure document, a statement in lieu of a prospectus, an offering circular, an advertisement or an offer document under the Companies Act, 2013, and the rules made thereunder, as amended, the Securities and Exchange Board of India (Issue of Capital and Disclosure Requirements) Regulations, 2018, as amended, or any other applicable law in India.

This Presentation has not been approved and will not or may not be reviewed or approved by any statutory or regulatory authority in India or by any stock exchange in India.

This Presentation may include statements which may constitute forward-looking statements. All statements hat address expectations or projections about the future, including, but not limited to, statements about the strategy for growth, business development, market position, expenditures, and financial results, are forward looking statements. Forward looking statements are based on certain assumptions and expectations of future events. All forward-looking statements are based on certain assumptions and expectations of future events. All forward-looking statements can be identified by terminology such as such as "potential," "opportunity," "expected," "will," "planned," "estimated", "targeted", "continue", "on-going" or similar terms. Such risks and uncertainties include, but are not limited to, challenges to intellectual property, competition from other products, adverse litigation or government action, and changes to laws and regulations applicable to our industry, fluctuations in earnings, our ability to manage growth, competition (both domestic and international), economic growth in India and abroad, ability to attract and retain highly skilled professionals, time and cost over runs on contracts, our ability to manage our international operations, government policies and actions, regulations, interest and other fiscal costs generally prevailing in the economy. This Presentation also contains certain financial and operational information relating to the Company that is based on management estimates are based on management systemates. These estimates are based on management systemates are based on management systemates. These estimates are based on management systemates. These estimates are based on manag

This Presentation has been prepared for publication in India and is not for publication or distribution, directly or indirectly, in or into the United States. The equity shares of the Company (the "**Equity Shares**") have not been and will not be registered under the United States Securities Act of 1933, as amended (the "**U.S. Securities Act**") or any other applicable law of the United States and, unless so registered, may not be offered or sold within the United States absent registration under the U.S. Securities Act or except pursuant to an exemption from, or in a transaction not subject to, the registration requirements of the U.S. Securities Act and applicable state securities laws. Accordingly, the Equity Shares are being offered and sold (a) in the United States only to persons reasonably believed to be "qualified institutional buyers" (as defined in Rule 144A under the U.S. Securities Act) pursuant to Section 4(a) of the U.S. Securities Act, and (b) outside the United States in offshore transactions in compliance with Regulation S under the U.S. Securities Act and the applicable laws of the jurisdiction where those offers and sales are made. There will be no public offering of the Equity Shares in the United States.

The contents of this Presentation are strictly confidential and may not be copied or disseminated, reproduced, re-circulated, published, advertised or redistributed, in whole or in part, to any other person or in any media, website or otherwise in any manner without the Company's written consent. Failure to comply with this restriction may constitute a violation of applicable laws.

The information contained in these materials are only current as of the dates specified herein and has not been independently verified. None of the Company, its directors or affiliates nor any of its or their respective employees, advisers or representatives or any other person accepts any responsibility or liability whatsoever, whether arising in tort, contract or otherwise, for any errors, omissions or inaccuracies in such information or opinions or for any loss, cost or damage suffered or incurred howsoever arising, directly or indirectly, from any use of this document or its contents or otherwise in connection with this document, and makes no representation or warranty, express or implied, for the contents of this document including its accuracy, fairness, completeness or verification or for any other statement made or purported to be made by any of them, or on behalf of them, and nothing in this Presentation shall be relied upon as a promise or representation in this respect, whether as to the past or the future. The Company undertakes no obligation to update or revise any information or the opinions expressed in this Presentation are subject to change without notice.

Thank You

