Garware Polyester Ltd.

GARWARE HOUSE, 50 - A, SWAMI NITYANAND MARG, VILE PARLE (EAST), MUMBAI-400 057. TEL.: 91-22-6698 8000 (15 Lines) FAX: 2824 3155 / 66

December 12, 2020

The Compliance Manager **BSE Limited** Corporate Relationship Department, Phiroze Jeejeebhoy Towers, Dalal Street, Mumbai - 400001.

Dear Sir/Madam,

Ref: Scrip Code: 500655.

Subject: Investor Presentation - Regulation 30 and 46 of SEBI (Listing Obligations and Disclosure Requirements) Regulations, 2015

With reference to the above captioned subject, please find attached herewith the 'Investor Presentation'.

The same will also be available on the website of the Company at www.garwarepoly.com.

This is for your information and record.

Thanking you,

Yours faithfully,

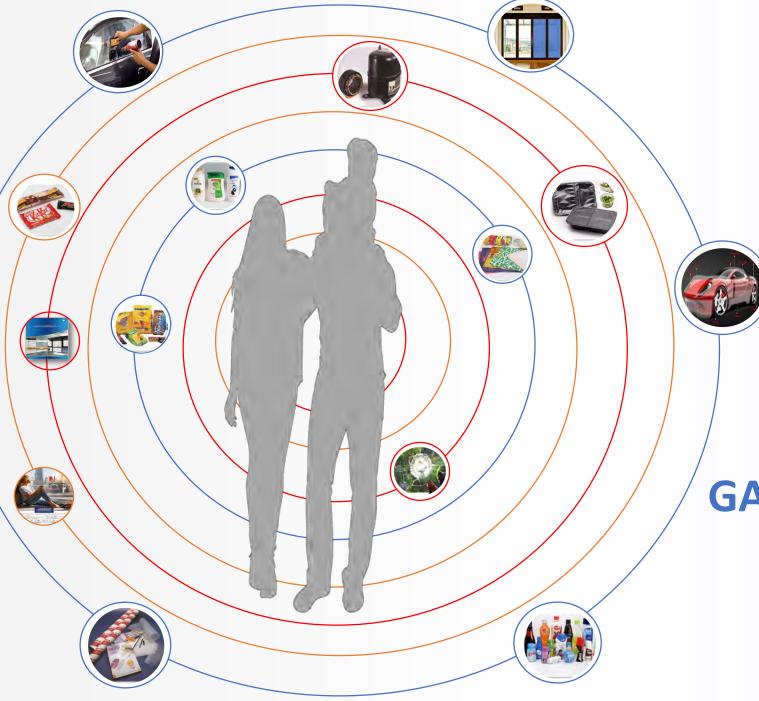
For Garware Polyester Limited

B. D. Doshi

Director DIN: 02950198



REGD. OFFICE : NAIGAON, POST WALUJ, AURANGABAD 431 133. CIN No. : L10889MH1957PLC010889 Website : www.garwarepoly.com





GARWARE POLYESTER LTD

Investor Presentation

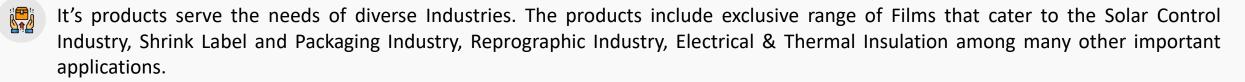
September 20

Company Overview

(?)

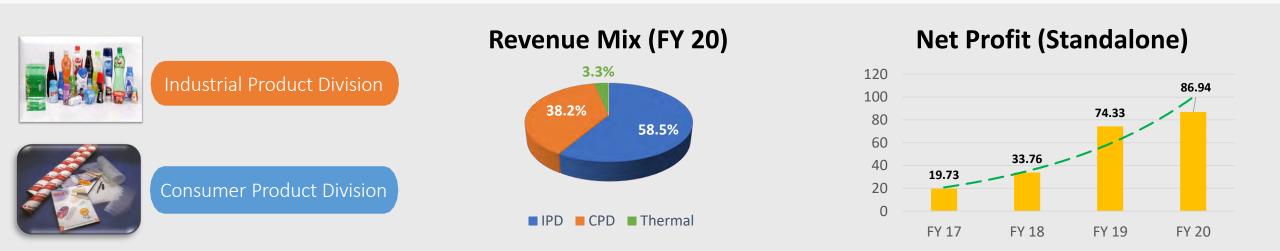


Garware Polyester Ltd. is the Pioneer in Polyester Film manufacturing and largest exporter in India and winner of top exporters award for 33 years from PLEXCOUNCIL. GPL has grown to become a force to reckon within the Global Specialty Polyester Film Industry.



The manufacturing facility of the Company in Aurangabad is vertically integrated with manufacturing of Polyester chips being the raw material to manufacture polyester films with four independent manufacturing lines by which they have built a business that spans the globe.

With an annual turnover in excess of INR 850 Cr., Garware Polyester Ltd employs about 1900 employees in their Factories and Offices. With the Corporate Headquarter located in Mumbai, the Company's main production facilities and Registered Office is at Aurangabad.



Company Overview





Garware Polyester Ltd, traces its origin in the year 1933 known as Garware Motors Ltd. promoted by Late Dr. B.D. Garware. The Company was in the business of trading of Imported Cars.



In the year 1956, considering its entry into the business of Plastic Molding and Extrusion, it was renamed as Garware Plastics Pvt. Ltd.



In the year 1957, a new company was incorporated as Garware Motors & Engineers Pvt. Ltd. promoted by Dr. B.D. Garware and co-promoted by Shri S.B. Garware.



In the year 1976, both the Companies i.e. Garware Plastics Pvt. Ltd. got amalgamated with Garware Motors & Engineers Pvt. Ltd.



In the year 1977, As the company ventured into the business of Polyester Film manufacturing, the Company was renamed as Garware Plastics & Polyester Pvt. Ltd



In the year 1981, the Company turned into Public Limited known as Garware Plastics & Polyester Ltd., came out with public issue of equity shares and listed in Stock Exchange.



In the year 1994, the Company renamed to Garware Polyester Ltd. as the Company decided to remain and progress in Polyester Film business and discontinued Plastic Molding and extrusion business.

At a Glance





Fully vertically integrated manufacturer with 60+ years of industry experience



Cutting-edge Chemistry And Culture Of Innovation



Global market leader and the only Indian company to manufacture Suncontrol Films



Winner of top exporters award for 33 years from PLEXCOUNCIL



100% closed loop waste processing – Contributing to Circular Economy



Gold Shield Awardee by Government of India



Workforce of 1,900 employees



Market leader with more than 90% market share in shrink film manufacturing



'100% Dividend' Paying Company



More Than 65% of Revenue is Contributed from Exports



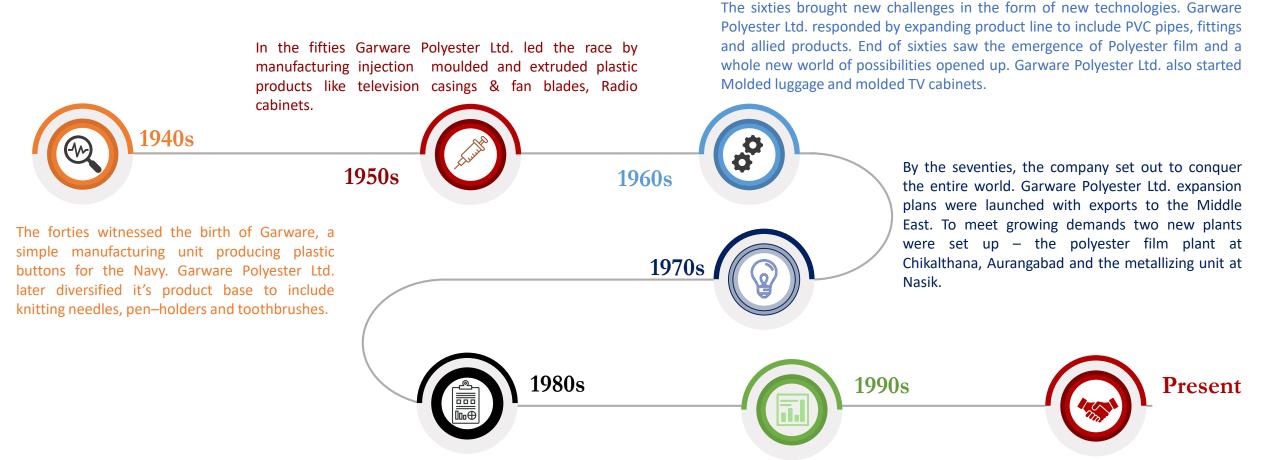
Only manufacturer of Paint Protection Film in India



3 years Net Profit CAGR: 60.4%

The Garware Polyester Ltd. Journey





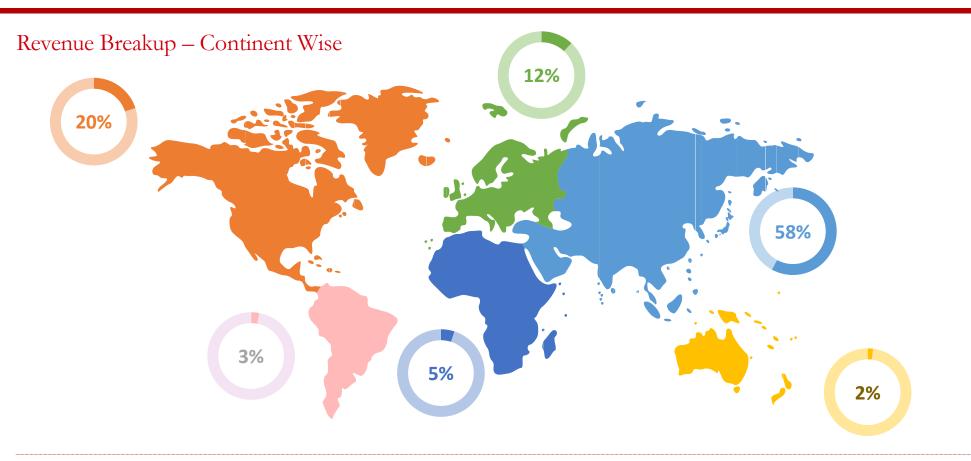
In the eighties, the company produced sure winners like Garfilm, Sun Control and X–Ray film – all polyester based and indigenously developed. Garware Polyester Ltd. was matching strides with developments worldwide. Became Public Ltd. Co. and got listed in BSE. Received US Patent, commissioned Chips Plant. Commenced Audio, Video & Computer Tapes & Polyester chips plant.

The nineties, the era of high technology, taking on new challenges, capacity expansion, new plants & improved efficiency and self reliant with raw material capacity installation for Polyester Chips manufacturing. Developed Fluorescent yarn, produces SRC Film. Commissioned Raw Material plant in GCL as backward intergration. Incorporated GPIL, UK and Global Pet Films USA.

Past and current decades are rooted in innovation, Inhouse technological revolution, numerous patents filed and new products launched.

Global Reach





With the second seco

Corporate Office

Mumbai

80+

Exported to more than 80+ countries worldwide

~67%



Manufacturing Facilities Waluj, Aurangabad

Chikalthana, Aurangabad Maharashtra

Representative overseas offices

Chennai

- Russia,
- Brazil,
- China,
- Australia

Manufacturing Facilities



State Of The Art Manufacturing Facility





- Polyester Chips plant
- Four BOPET Film lines
- Extrusion coating line / Thermal Line
- 📓 Metalizer
- Sun Control Film plant for Automobile, Architectural and Safety application
- Paint Protection Film plant

- Pioneer of Innovative Solutions
- Fully vertically integrated manufacturer with 60+ years of industry experience

An ISO: 9001:2015 company

Manufacturing Facilities






Waluj, Aurangabad

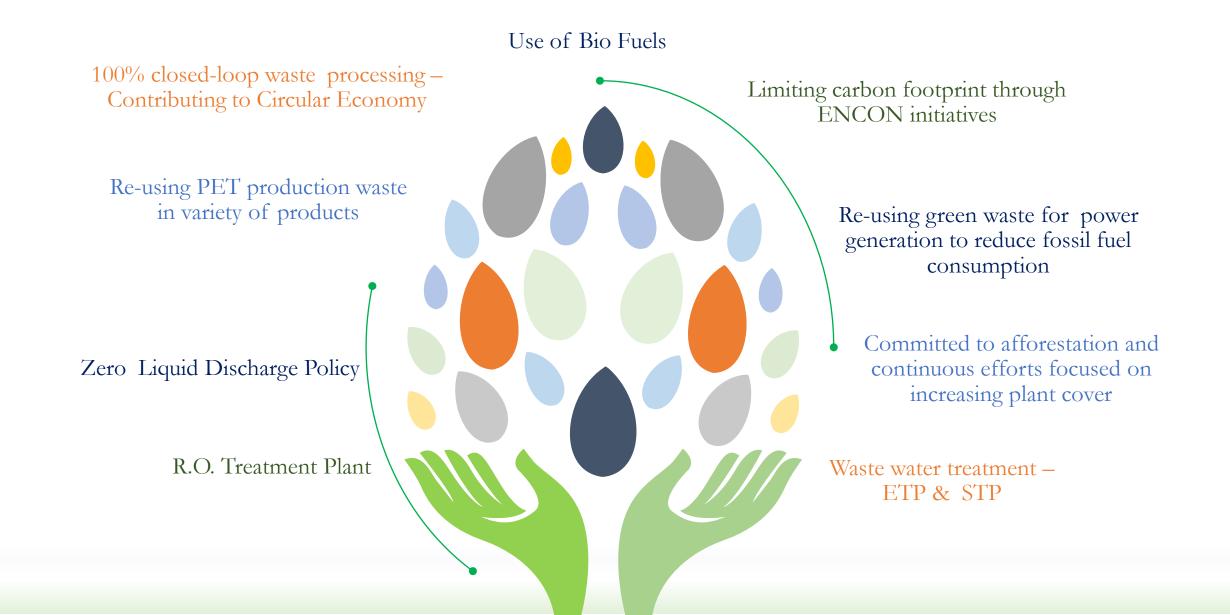
- Production line manufacturing of Polyester Chips, Polyester Films & Sun Control Films
- Received pioneer status in 1984
- New manufacturing facility setup for Paint Protection Films
- Research & Development facility
- Capacity expansion cost of 115 Cr. for upgradation of Plant, adding new equipment for diversification and creation of new capacity

Chikalthana, Aurangabad

- Production line manufacturing of Electrical Insulation &, Shrink Films
- Research & Development facility
- Advance plant and follow a zero-discharge scheme
- Capacity expansion cost of 20 Cr. For upgradation of Plant.



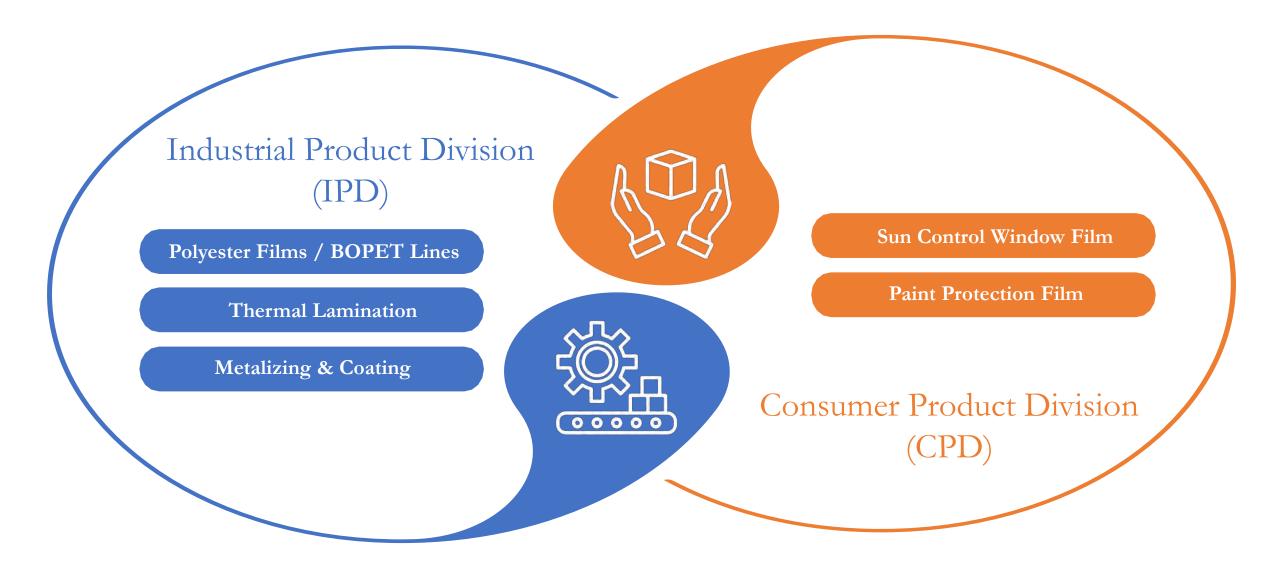




Products & Services







Industrial Product Division (IPD)



Polyester Films

- PET Shrink films for label
- Electronics and Electricals
 - (Compressor/Motor Insulation)
- Packaging Application
- Release Liner
- Other Products- Clear Film/ TRDR films



Metalizing & Coating

- Lidding (Peelable)
- PET Labels
- BOPP Labels



Thermal Lamination Book Covers Magazines Digital Prints Catalogues Label Application (Glossy/Matte)




Consumer Product Division (CPD)











Gives additional strength, reduces glare & prevents glass from splintering on impact.

Typical thickness are 4 Mil & 7 Mil & in combination of Suncontrol Film.



Paint Protection film

Protects car paint from external damages like scratches, dust dirt, bird droppings, bug marks, stone chips, etc.

Available in 6 Mil thickness and glossy variant. It's **a self healing** and hydrophobic coated film.

Automotive Films

Manufacture variety of films for automotive applications which are available in different VLT, UV and heat rejection.

They reduce overall heat from entering the car interiors and keeps it cool.

* * Automotive Film are only for Export Market

Architectural

Manufacture variety of films for architectural applications which are ideal for any glass trait.

They **reduce overall heat** from entering the residential & office interior and keeps it cool





Key Projects






Imperial College of



Tata Main Hospital, Jamshedpur



Changi Airport Singapore



Lucknow Airport



KR Manglam University & Schools, Delhi-NCR



Vadodara International Airport

Key Projects





International Airport, Bengaluru







KFC Head office, Gurgaon



Westin Hotel, Hyderabad




Yum India Restaurants Chain, North India (KFC)

Financial Overview





Financial Snapshot



Q2FY21 Financials



Income Statement – Quarterly (in Cr.)

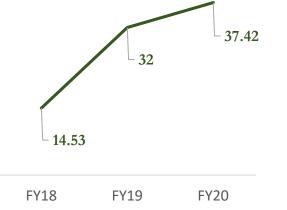


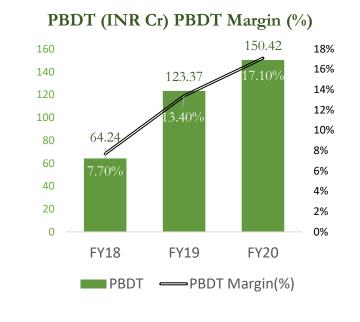
			0 / 01	T
Particulars	Sep'20	Sep'19	%Change	Jun'20
Revenue	251.29	236.14	6.42%	174.13
Other Income	2.86	3.58	-	1.83
Total Income	254.15	239.72	6.02%	175.96
Expenditure	181.93	194.81	-6.61%	141.73
Interest	5.16	3.91	-	4.28
PBDT	67.06	41.00	63.56%	29.95
Depreciation	5.76	4.86	-	5.58
PBT	61.30	36.14	69.62 %	24.37
Tax	21.92	12.86		8.55
Net Profit	39.38	23.28	69.16 %	15.82
EPS	16.95	10.02	-	6.81
OPM %	26.69%	17.36%	-	17.20%
NPM %	15.67%	9.86%	_	9.09%

Financial Performance (Standalone)

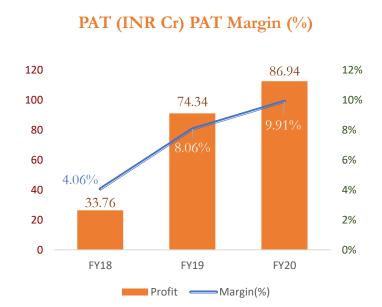




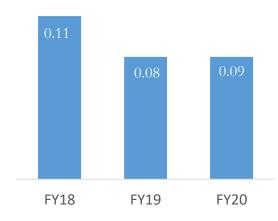








Debt/Equity (x)



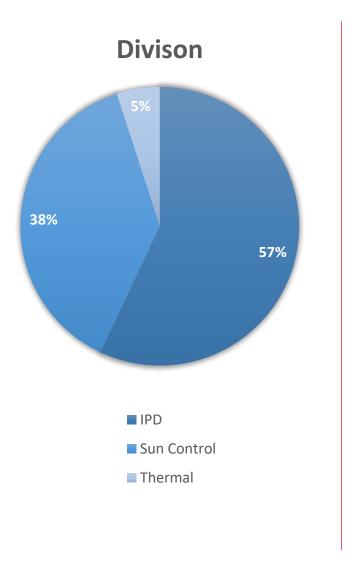


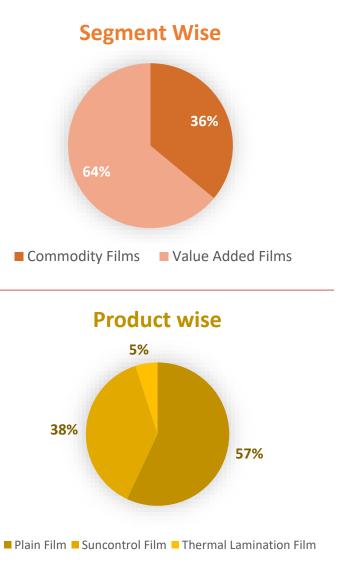
Revenue from Operations & Net Profit (INR Cr.)

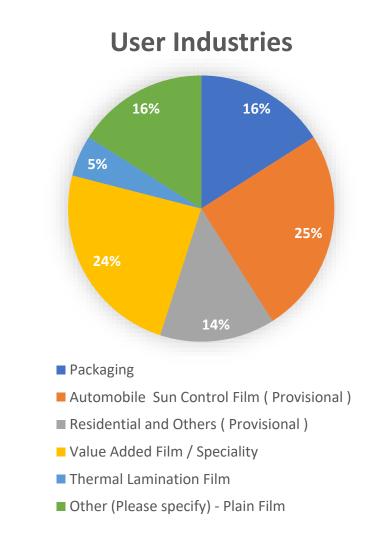


Revenue Mix (Apr – Sep20)









Historical Standalone Annual Income Statement (in Cr.)



Particulars	Mar'20	Mar'19	Mar'18	Mar'17
Revenue	877.31	922.69	831.90	904.33
Other Income	25.01	8.94	5.18	7.74
Total Income	902.32	931.63	837.08	912.07
Expenditure	734.19	789.61	748.40	833.91
Interest	17.71	18.65	24.44	32.55
PBDT	150.42	123.37	64.24	45.61
Depreciation	20.15	13.67	13.41	13.07
PBT	130.27	109.70	50.83	32.54
Tax	43.33	35.37	17.07	10.66
Net Profit	86.94	74.33	33.76	21.88
Equity	23.23	23.23	23.23	23.23
EPS	37.42	32.00	14.53	9.41
CEPS	55.21	43.19	22.15	17.05
OPM %	17.1	13.4	7.7	5.0
NPM %	9.9	8.1	4.1	2.4

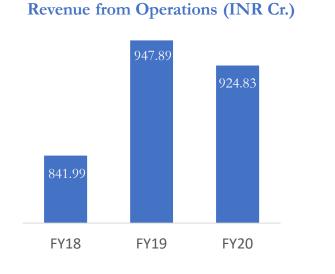
Historical Standalone Balancesheet



Liabilities (INR Cr)	FY20	FY19	FY18	Assets (INR Cr)	FY20	FY19	FY18
Shareholders Fund	1395.07	1364.04	1290.86	Non-Current Assets	1375.84	1345.37	1337.24
Share Capital	23.23	23.23	23.23	Property, Plant and Equipment	1278.06	1236.59	1224.10
Other Equity	1371.84	1340.81	1267.63	Capital WIP	18.64	10.59	9.72
				Intangible Assets	0.82	1.07	1.34
Financial Liabilities	134.36	120.71	143.87	Intangible assets under development	1.44	-	-
i) Long-Term Borrowings	115.55	110.10	137.11	Deferred Tax Assets	24.86	45.24	57.12
ii) Other Financial Liabilities	15.29	3.12	6.45	Investments	29.42	31.11	25.56
Provisions	3.52	7.41	0.31	Other Financial Assets	2.29	2.10	1.77
Other Long Term Liabilities	-	0.08	-	Other non-Current assets	20.31	18.67	17.63
Current Liabilities	134.73	150.43	131.46	Current Assets	288.32	289.81	228.95
Financial Liabilities				Inventories	93.75	75.28	84.44
i) Short-Term Borrowings	5.48	4.25	16.63	Financial Assets			
ii) Trade Payables	65.25	83.03	63.31	a) Investments	87.71	90.41	11.61
iii) Other financial Liabilities	42.58	45.56	29.37	a) Trade and other Receivable	61.66	74.94	61.70
Short-Term Provisions	7.22	5.47	6.88	c) Cash & Cash Equivalents	11.35	15.28	26.81
Current Tax Liabilities	-	0.68	1.06	d) Bank Bal other than above	7.17	9.03	4.20
Other Current liabilities	14.20	11.44	14.21	f) Other Current Financial Assets	1.95	2.01	2.65
				Other Current Assets	22.07	22.86	37.54
				Current Tax Assets (Net)	2.66	-	-
TOTAL EQUITY AND LIABILITIES	1664.16	1635.18	1566.19	TOTAL ASSETS	1664.16	1635.18	1566.19

Financial Performance (Consolidated)



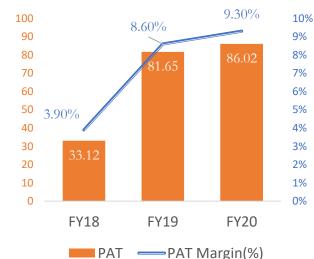


PBDT (INR Cr) PBDT Margin (%) 180 18% 16.80% 16% 160 14.10% 155.01 14% 140 12% 120 7.50% 100 10% 80 8% 60 6% 63.46 40 4% 20 2% 0 0% FY18 FY19 FY20 — PBDT Margin(%) PBDT

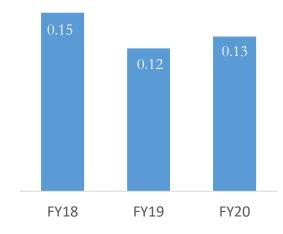
Delivering steady growth + Profitability Strong manufacturing capability Export to 80+ Countries Focus on

Profitable Growth









Earning Per Share (EPS) (INR)



Historical Consolidated Annual Income Statement (in Cr.)



Particulars	Mar'20	Mar'19	Mar'18	Mar'17
Revenue	924.83	947.89	841.99	918.46
Other Income	11.82	9.01	5.21	7.73
Total Income	936.65	956.90	847.20	926.19
Expenditure	763.18	803.83	758.71	845.68
Interest	18.46	19.34	25.03	33.12
PBDT	155.01	133.73	63.46	47.39
Depreciation	20.29	13.85	13.63	13.82
PBT	134.72	119.88	49.83	33.57
Tax	48.70	38.23	16.71	11.13
Net Profit	86.02	81.65	33.12	22.44
Equity	23.23	23.23	23.23	23.23
EPS	37.03	35.14	14.26	9.66
CEPS	55.75	46.49	21.97	17.45
OPM %	16.8%	14.1%	7.5%	5.2%
NPM %	9.3%	8.6%	3.9%	2.4%

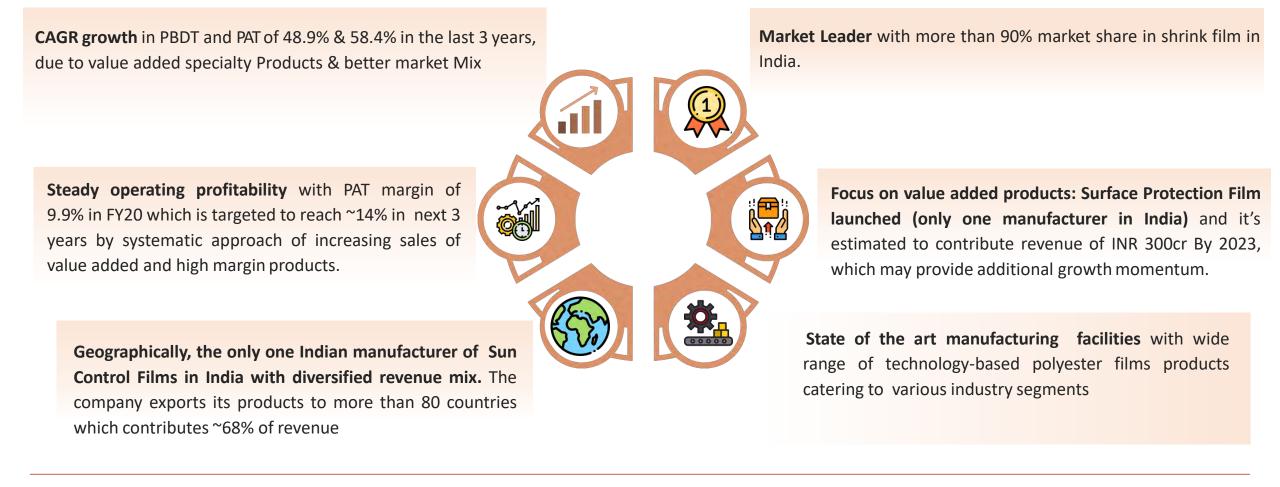
Historical Consolidated Balancesheet



Liabilities (INR Cr)	FY20	FY19	FY18	Assets (INR Cr)	FY20	FY19	FY18
Shareholders Fund	1,403.72	1,372.17	1,291.87	Non-Current Assets	1,374.98	1,346.62	1,338.83
Share Capital	23.23	23.23	23.23	Property, Plant and Equipment	1,278.46	1,237.07	1,224.76
Other Equity	1,380.49	1,348.94	1,268.64	Capital WIP	18.64	10.59	9.73
				Intangible Assets	0.82	1.07	1.34
Financial Liabilities	134.36	120.71	143.87	Intangible assets under development	1.44	-	-
i) Long-Term Borrowings	115.54	110.10	137.11	Deferred Tax Assets	24.94	47.34	59.38
ii) Other Financial Liabilities	15.29	3.12	6.45	Investments	28.08	29.78	24.22
Provisions	3.52	7.41	0.31	Other Financial Assets	2.29	2.10	1.77
Other Long Term Liabilities	0.00	0.08	0.00	Other non-Current assets	20.31	18.67	17.63
Current Liabilities	140.94	153.45	134.29	Current Assets	304.04	299.71	231.20
Financial Liabilities				Inventories	104.51	85.43	94.98
i) Short-Term Borrowings	5.47	4.25	16.63	Financial Assets			
ii) Trade Payables	66.05	82.95	63.04	a) Investments	87.71	90.41	11.61
iii) Other financial Liabilities	43.76	45.75	29.91	a) Trade and other Receivable	52.35	56.28	38.62
Short-Term Provisions	15.61	12.25	15.54	c) Cash & Cash Equivalents	24.84	33.70	41.60
Current Tax Liabilities	7.22	5.48	6.87	d) Bank Bal other than above	7.18	9.03	4.20
Other Current liabilities	2.82	2.78	2.28	e) Loans	0.20	0.26	0.54
				f) Other Current Financial Assets	1.75	1.74	2.10
				Other Current Assets	22.85	22.86	37.54
				Current Tax Assets (Net)	2.66	-	-
TOTAL EQUITY AND LIABILITIES	1,679.02	1,646.33	1570.03	TOTAL ASSETS	1,679.02	1,646.33	1570.03



Enjoys **Rating of "CARE A"** from renowned global rating company (CARE Ratings) for banking facilities





Awards & Recognition's

Awards & Recognitions







CSR





More than 2,00,000 lives benefited from the community center so far



Actively run 'Garware Research Institute' in Kalina, Mumbai university with more than 50 courses offered



More than 1 Lac students participate in 'Surya Namaskar' competition



Plantation on Large Scale & Beautification of roads with Plantation drive















A dedicated Community Centre in Waluj Area, which helps in Contribution towards Society, Rural Development, Environment & Nature.



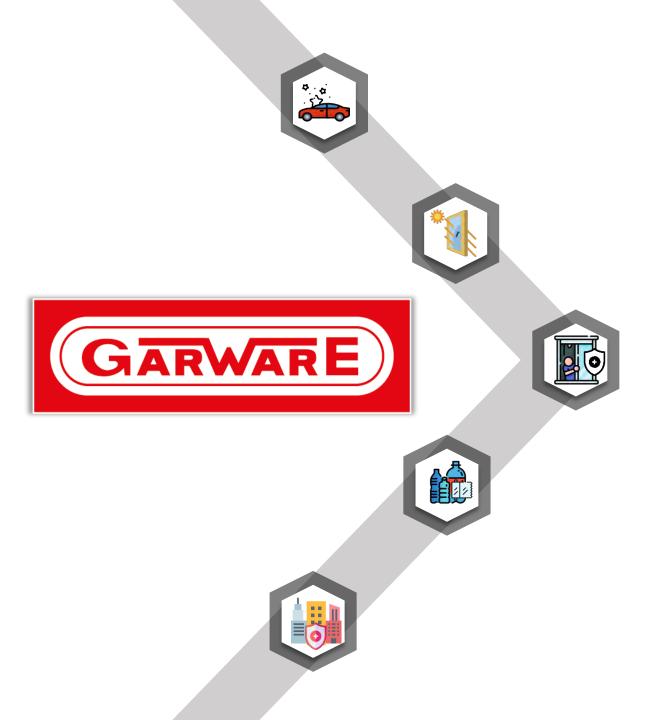
More than 15,000 face shields donated during lockdown



Renovation of old school, Infra upgrade for schools



Jalpurti Abhiyan in efforts to provide clean Drinking Water.



Garware Polyester Ltd. CIN: L10889MH1957PLC010889

Contact us:

For queries on shares & investor grievance:

<u>cs@garwarepoly.com;</u> <u>cfo@garwarepoly.com</u>

Website: www.garwarepoly.com