



12th August, 2020

Corporate Relations Department **BSE** Limited

Phiroze Jeejeebhoy Towers, Dalal Street,

Mumbai - 400 001

Scrip Code: 506194

Class of Security: Equity

Listing Compliance Department National Stock Exchange of India Limited

Exchange Plaza, Plot No. C/1, G Block, Bandra-Kurla Complex,

Bandra (East), Mumbai - 400 051

Symbol: ARIHANTSUP

Series: EQ

Dear Sir/Madam,

Sub: Investor Presentation of the Financial Results for the Quarter ended 30th June, 2020.

Pursuant to Regulation 30 of SEBI (Listing Obligations and Disclosure Requirements) Regulations, 2015, please find the attached herewith the Investor Presentation for the Quarter ended 30th June, 2020.

Kindly take the same in your records and inform the Stakeholders accordingly.

Thanking You

Yours Faithfully

For Arihant Superstructures Limited

Govind Rao

Company Secretary & Compliance Officer

Enclosed: a/a

Tel.: 022 6249 3333 022 6249 3344

Website: www.asl.net.in

Email: info@asl.net.in



NSE : ARIHANTSUP

BSE : 506194 BLOOMBERG : ARSU:IN ASL believes REAL ESTATE is a retail product with a flavour of an Asset Class.

Cautionary Statement and Disclaimer



The views expressed here may contain information derived from publicly available sources that have not been independently verified.

No representation or warranty is made as to the accuracy, completeness, reasonableness or reliability of this information.

Any forward looking information in this presentation including, without limitation, any tables, charts and/or graphs, has been prepared on the basis of a number of assumptions which may prove to be incorrect.

This presentation should not be relied upon as a recommendation or forecast by Arihant Superstructures Limited and any of their subsidiaries and cannot be relied upon as a guide to future performance.

This presentation contains 'forward-looking statements' – that is, statements related to future, not past, events. In this context, forward-looking statements often address our expected future business and financial performance, and often contain words such as 'expects,' 'anticipates,' 'intends,' 'plans,' 'believes,' 'seeks,' or 'will.'

Forward–looking statements by their nature address matters that are, to different degrees, uncertain. These uncertainties may cause our actual future results to be materially different that those expressed in our forward-looking statements. We do not undertake to update our forward-looking statements. We caution you that reliance on any forward-looking statement involves risk and uncertainties, and that, although we believe that the assumption on which our forward-looking statements are based are reasonable, any of those assumptions could prove to be inaccurate and, as a result, the forward-looking statement based on those assumptions could be materially incorrect.

This presentation is not intended, and does not, constitute or form part of any offer, invitation or the solicitation of an offer to purchase, otherwise acquire, subscribe for, sell or otherwise dispose of, any securities in Arihant Superstructures Limited or any other invitation or inducement to engage in investment activities, nor shall this presentation (or any part of it) nor the fact of its distribution form the basis of, or be relied on in connection with, any contract or investment decision.

The data is as of 30th June 2020.

CMD's Message



Commenting on the real estate sector, Mr. Ashok Chhajer, CMD of Arihant Superstructures said,

"In a pandemic situation like Covid-19, it is important to set our priorities right. It was of paramount importance that we ensure that our employees and workers (including contract labourers) are well taken care of and are able to come back to work under safe conditions. The second priority was to re-start engineering and construction activity as our collections are based on 'percentage completion' method. The third priority was to effectively collect the dues to ensure cash flow is smooth. And last but not the least was to get the saales back on track which I am glad to state that despite the flux in the market, our products are gaining traction with customers. We continue to build a pipeline for future projects by acquiring lands at reasonable valuation. Despite the pandemic, we were able to buy 6 acres at Taloja, which is emerging as an attractive affordable housing destination".

"Arihant" Group



- One of the Largest real estate player in Affordable Housing since 2009 consisting of its 66% portfolio in affordable housing and having projects in hand for next 7 years
- ASL has an edge in its operational areas Navi Mumbai, MMR and Jodhpur regions
- Delivered **9000** homes worth **7.5 Mn Sq. ft**. across 52 projects over past 2 decades by the Group
- Projects in hand of 14,000 homes worth 14 Mn Sq. ft. across 17 projects over next 7 years
- Quality of construction is achieved by Standard Operation Processes (SOPs), Low overheads, Efficient construction cost and timely completion.
- Impeccable record of planning and execution of projects backed by Professional Management.

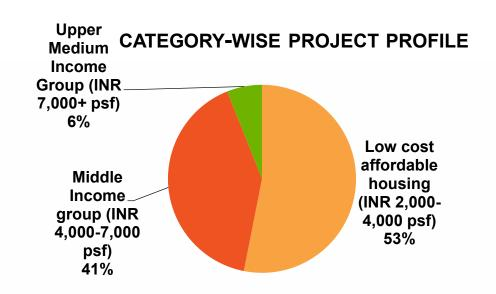
Arihant Superstructures Ltd (ASL): At A Glance

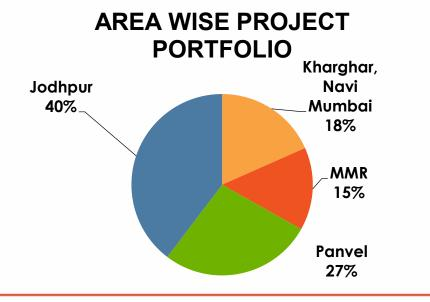


Company Profile

- 1. A leading real estate company focused on Affordable Luxury Segment
- 2. Strong execution track record of project completion
- Strong brand recognition in high growth markets of Navi Mumbai
 MMR and Jodhpur
- Fully paid up land bank for projects to be executed in the next ten years







Strengths – Business Model





To have products across various stages of construction to serve varied customer needs



Land Acquisition

Fully paid up land bank for projects to be executed in the next ten years; Land bank acquired at historical cost levels

Sales and Marketing

Strong marketing base with sales through direct and multiple channel partners; normally15%-20% sales achieved in launch







Development Model

Adopted DM model to de-risk the business

Execution

9000+ Affordable homes built; 50+ projects executed by Group; minimal delays in executed projects



Design and Architecture

In-house design, engineering & project implementation optimizes quality and timeline; significant cost savings

Our Value Creation Journey



1994

Launch of Real Estate Division

2000

Achieved a significant milestone of completing 10 projects

2007

Successfully Completes and delivers 25 projects

2014

Successfully completes and delivers 4 mn square feet; Crossed Rs. 1 bn Revenue

2017

Successfully launched flagship project "Arihant Aspire" 2019

Smaller Projects & Quicker Churn



1999

Strategically identified Navi Mumbai as the next area of Growth; 30 Projects planned over 15 years

2004

Completes construction and delivery of 1 mn square feet of residential projects

2011

Launched its Landmark
Project in Jodhpur
under PPP scheme

2016

Won coveted economic times award for best corporate brands

2018

Development Management Model

Board Of Directors



Ashok Chhajer, Promoter, CMD

- Over 4 decades experience includes 2 decades in the real estate business
- Prior experience ranging from textile, oil refinery to real estate financing
- At Arihant, he oversees corporate strategy, project design and land acquisition functions

Nimish Shah, Whole-Time Director

- A civil engineer with over 17 yrs experience in construction
- Earlier association with Hiranandani group and Soham Group, Thane
- Responsible for Planning and Execution, project estimation, Infrastructure and site organization of projects

Virendra Mittal, Independent Director

- IIT Alumnus and a fellow chartered engineer
- Vast experience in construction, real estate, power plants, mining and highway projects
- Ex-government employee with Rajasthan

Raj Narain Bharadwaj, Independent Director

- Over 38 years of experience in economics, banking, finance and portfolio management
- Former Chairman and Managing Director of Life Insurance Corporation of India
- Also a former Member of the Securities Appellate Tribunal

Sangeeta Chhajer Additional Woman Director

- Over 20 years of experience in the management of business
- In charge for the back office and collection

Divya Momaya, Additional Women independent Director

- Over 16 years of experience and has been into whole time Company Secretarial Practice for more than 12 years.
- She was IPO team member of Bombay Stock Exchange.

Experienced and dedicated management team



Akshay Agarwal, Director - Procurement

- Dual specialization in Marketing and Logistics from Ohio State University, Columbus USA
- At Arihant, he is involved in purchase & procurement

Parth Chhajer, Head Sales

- Graduated from The Pennsylvania State University with a Bachelors of Science in Economics and a Minor in Business.
- Currently he is responsible for Sales, Marketing & Product Design at Arihant

Piyush Dosi, Director - Jodhpur

- A civil engineer with over 21 years' experience in project planning and execution
- At Arihant, he drives the project execution at the Jodhpur region

Ajay Purohit Head - Civil

- Experience of 19 years in field of construction both industrial and residential civil works
- At Arihant, he is the head of civil affairs in the Jodhpur region

Deepak Lohia, CFO

- CA, having 23 years of experience in the areas of Taxation, Accounts & Finance. Worked with ABG Shipyard, Runwal Group.
- Responsible for Corporate Finance, Internal Controls, Budgeting & Forecasting

Govind Rao, Company Secretary

- A Company Secretary with experience in corporate affairs and legal framework
- Specialization in corporate law, corporate governance and SEBI related matters

Q1FY21 Highlights



Sales Highlights Sales of 67 Units equivalent to 67,742 sq. ft. amounting to INR 25.05 Crores

Launched Arihant 4Anaika at Taloja

Enquiry Levels are nearing Pre-Covid levels

Business Development

Acquisition of 6 acres of land at Taloja

Construction Highlights

Construction has resumed at all sites from 8th June, 2020.



Upcoming New Phase Launches in FY21

Sr. No	Project	Location	Flats	Tentative Timeline	Category
1	Arihant Anmol	Badlapur	250	Q2FY21	Affordable Housing
2	Arihant Aspire	Panvel	528	Q3FY21	Mid-Income Housing
3	Arihant 5Anaika	Taloja	350	Q3FY21	Affordable Housing
4	Arihant Amisha	Taloja	550	Q4FY21	Affordable Housing
5	Arihant Clan Aalishan	Kharghar	138	Q4FY21	Premium Housing
6	Arihant Aloki	Karjat	150	Q4FY21	Affordable Housing
	Total		1966		

Note: The above is subject to approvals being received in stipulated timelines

Business Development



Lands acquired in Q1FY21

Location	Acres		Saleable Area (sq. ft. approx)	Business Model
Taloja	6	-	480,000	100% owned Project

Sustainable Development



Social Development by supporting Rural infrastructure, School etc Water Preservation
by Rain water
harvesting & STP and
Energy Conservation
measures

Solar water heating system, energy efficient lighting and use of low VOC paints & adhesives

Economic
Development by
working with SME
vendors & employing
local people

Participation in
Government policy
formulation for
sustainable urban
development

Eco-friendly construction practices, waste segregation & composite wood

CSR Initiatives



- Providing Ration to all laborers & their families staying at the sites during the Lockdown
- Grant to Shri Maruti Mandir Trust (Palaspe) for education & livelihood enhancement projects
- Construction of Road at Ekatpada village
- Construction of Road at Koynaville village

COVID-19 Impact on Residential Real Estate & ASL



Construction

- Due to the nationwide lockdown, existing project timelines shall get impacted
- ASL has around 1,200 construction workers at its sites across MMR & Jodhpur. Construction has resumed from Q1FY21

Sales

- We have seen a reduction in sales for Q1FY21, however, enquiries have bounced back to pre-covid levels
- Continued focus on Digital sales will help sustain momentum gathered during Lockdown
- Reputed brands like ASL shall continue attract homebuyers both on Digital as well as traditional platforms

Sector Liquidity Impact

- Liquidity situation for the sector will worsen with banks and NBFCs getting more risk averse, resulting in funding issues for many developers
- While short term cashflows will be impacted, ASL is in a good position to operate its existing projects and complete it within the revised timelines

Possibilities

- Homebuyers may look to switch from densely populated areas to planned gated-communities in cities like
 Navi Mumbai & Jodhpur
- Low interest rates provide homebuyers attractive entry points



FINANCIAL SNAPSHOT

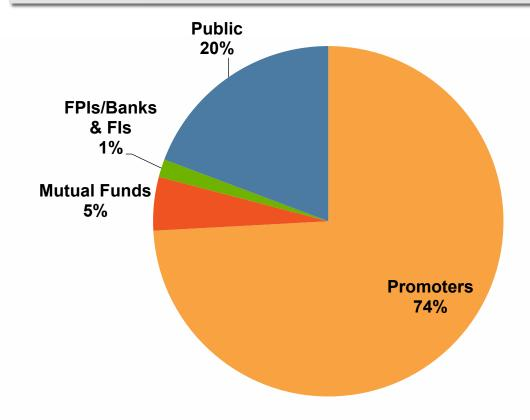
Capital Market Data



Capital Market Details

BSE Scrip Code	506194
NSE Trading Symbol	ARIHANTSUP
Bloomberg Code	ARSU:IN
GICS Sector	Real Estate
Market Cap as on 30 th June, 2020	INR 1173 Mn
52 Week High	INR 46.65
52 Week Low	INR 16.50

Shareholding Pattern



Key Investment Highlights



Strategically
Well-positioned
In High Growth
Markets

Significant Monetization Yet To Come

Large Land Bank
Acquired At
Low Cost

Project Funding Secured Strong Focus On Corporate Governance

Superior Growth Profile



Navi Mumbai – 2nd
Best Place in terms
of ease of living
Index in India rated
recently



Jodhpur – strong
 migrant inflow
 from around
 western
 Rajasthan



 At an inflexion point; strong future cash flows



 Average purchase price of Rs. 250/sq ft



INR 1.60 Billion secured loans

projects are self sustainable and we have NOT taken secured loans against these projects



Industry leading disclosure standards



 ~13.7 mn sq feet under development – spread between MMR and Jodhpur

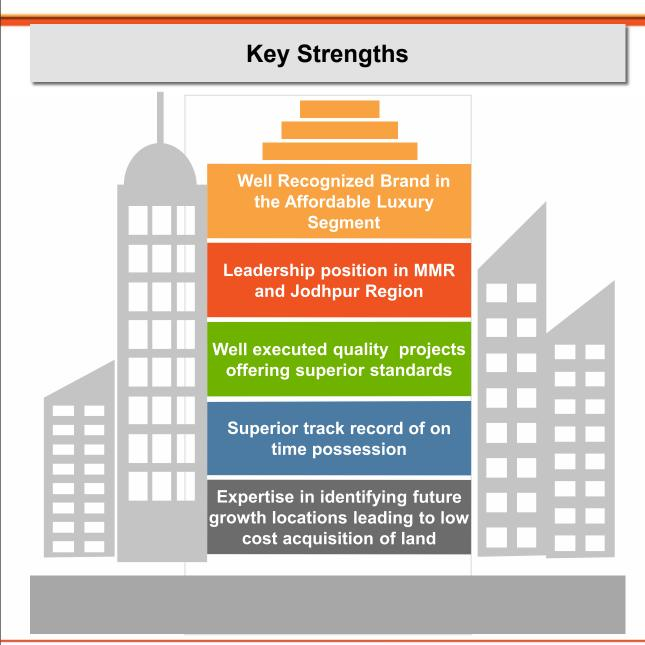


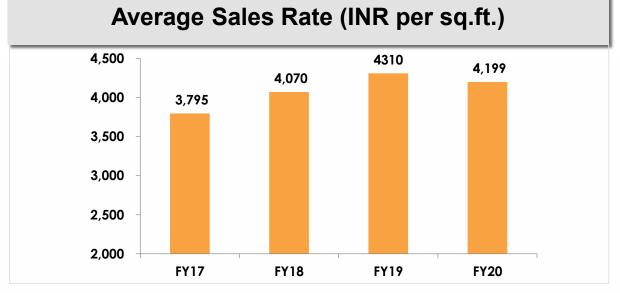
Projects showing good traction -

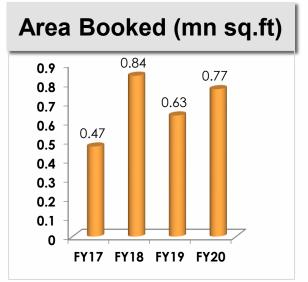
Source: CII – JLL; media articles

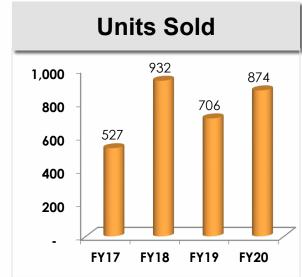
Superior Track Record With Strong Brand Recall











Prudent Financial Management Leading To Superior Shareholder Value





Strategic Land Acquisition

- Land acquired at historical prices
- Honest and credible dealing with land owners making Arihant a preferred buyer

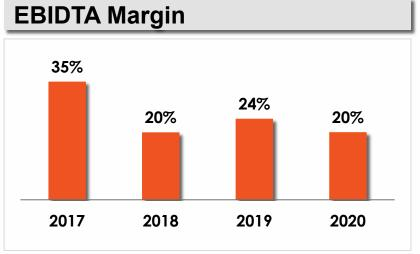


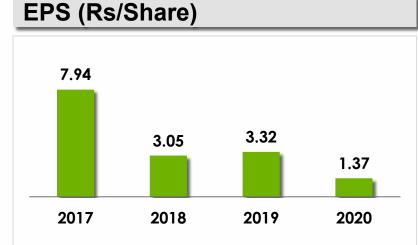
Superior cash flow management

- 15% -20% launch sales target
- Adoption of DM model
- Low inventory model
- Sales targeted to completed before project completion

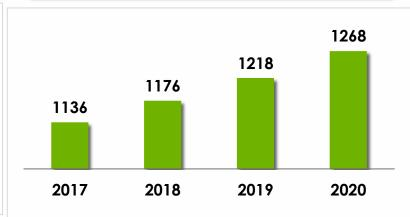


- Strong and independent board with industry experts
- Strong internal audit









Project Status : MUMBAI - MMR



	Project	Location	Total Area with Common Area	Area Sold (SqFt)	% Area Sold	Total Units	Units Sold	Units Unsold	% Units Sold	Project Completion %	Average Rate	Estimated Value of Unsold Area (in Mn)	ATS* Value (in Mn)	Amount Received (in Mn)	Bal ATS Receivable (in MN)
	COMPLETED PROJECTS														
	Arihant Arshiya - I	Khopoli	376,840	305,360	81%	522	425	97	81%	100%	2,905	232	887	829	58
	Arihant Arshiya - II	Khopoli	147,856	113,881	77%	251	189	62	75%	100%	3,100	112	353	318	35
	Arihant Aarohi - I	Thane Shil Road	213,809	210,511	98%	225	222	3	99%	100%	5,012	16	1,055	1,022	34
	Arihant Anshula	Taloja (Nr Kharghar)	513,110	399,288	78%	510	407	103	80%	100%	4,114	467	1,643	1,495	148
	Arihant Amisha - I	Taloja	134,960	124,950	93%	176	165	11	94%	100%	3,411	36	426	417	9
	Arihant Anaika - I	Taloja (Nr Kharghar)	201,289	195,394	97%	188	184	4	98%	100%	4,126	24	806	768	38
	Arihant Aloki - I	Karjat	109,884	84,823	77%	113	89	24	79%	100%	3,272	83	278	224	54
	Arihant Arshiya - III	Khopoli	62,520	36,370	58%	68	40	28	59%	100%	3,344	92	122	84	37
	Arihant Anmol - I	Badlapur	241,360	239,130	99%	336	333	3	99%	100%	2,998	7	717	717	0
	Arihant Anmol - II	Badlapur	63,350	63,350	100%	96	96	-	100%	100%	3,180	-	201	201	1
	ONGOING PROJECTS														
	Arihant Anaika - II	Taloja (Nr Kharghar)	201,016	197,736	98%	267	264	3	99%	74%	4,103	13	811	714	97
	Arihant Anmol - II B Block	Badlapur	193,861	170,260	88%	238	212	26	89%	86%	3,338	80	568	448	120
	Arihant Amber	Taloja (Nr Kharghar)	54,491	48,515	89%	71	62	9	87%	29%	3,547	25	172	100	72
- MMR	Arihant Aarohi - II	Thane Shil Road	53,751	13,087	24%	38	12	26	32%	11%	3,906	181	51	9	43
-	Arihant 4Anaika	Taloja (Nr Kharghar)	204,140	109,091	53%	300	166	134	55%	8%	4,543	432	496	38	457
MUMBAI	Arihant Aspire - I	Panvel	1,245,783	327,753	26%	1,083	307	776	28%	22%	5,545	6,426	1,817	669	1,149
Σ	ONGOING PROJECTS - JV/DM														
	Arihant Aalishan - I	Kharghar	458,608	220,560	48%	389	191	198	49%	25%	7,854	1,976	1,732	885	847
	Arihant Aloki - II	Karjat	32,041	19,200	60%	45	27	18	60%	41%	3,289	42	63	27	36
	Arihant 3Anaika	Taloja (Nr Kharghar)	213,437	173,012	81%	264	246	18	93%	66%	4,416	133	764	531	233
	Subtotal MUMBAI		4,508,669	2,879,259		4,916	3,391	1,525			4,237	10,244	12,199	8,965	3,234
	FUTURE PROJECTS														
	Arihant Arshiya - IV	Khopoli	908,342	=	-	-	-	-	-	=	-	-	-	-	-
	Arihant Aspire - II	Panvel	1,177,812	-	-	ı	-	1	ı	-	Í	-	-	-	-
	Arihant Aspire - III	Panvel	729,274	=	-	-	-	-	-	-	-	=	-	=	-
	Arihant Amisha - II	Taloja	326,404	=	-	-	-	-	-	-	-	=	-	=	-
	Arihant 5Anaika	Taloja	213,538	=	-	-	-	-	-	-	-	=	-	=	-
	Arihant Anamika	Vashi	360,464	-	-	-	-	-	-	-	-	-	-	=	-
	Arihant Aloki - III	Karjat	119,471	-	-	-	-	-	-	-	-	-	-	=	-
	FUTURE PROJECTS - JV/DM														
	Arihant Aalishan - II	Kharghar	512,855	=	-	-	-	-	-	-	-	-	-	-	-
	Arihant Aloki - (Remaining Phase)	Karjat	136,337	-	-	-	-	-	-	-	-	-	_	-	_
	Grand Total MUMBAI		8,993,166	2,879,259	0	4,916	3,391	1,525	0	0	4,237	10,244	12,199	8,965	3,234

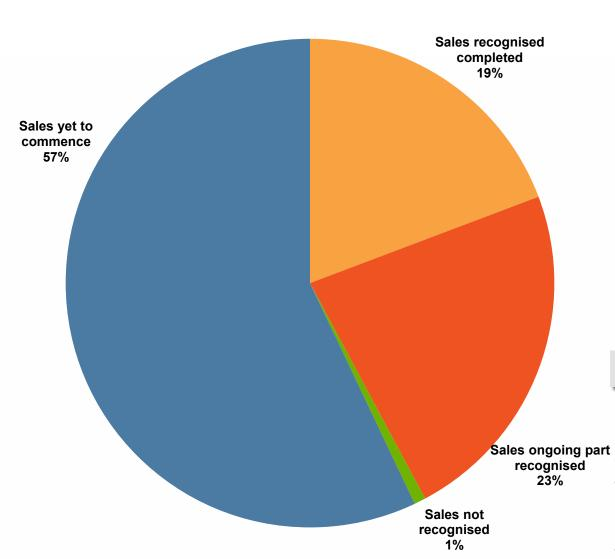
Project Status: JODHPUR



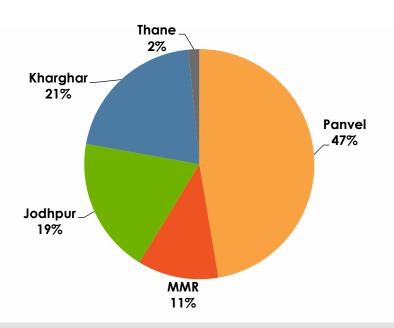
	Project	Location	Total Area with Common Area	Area Sold (SqFt)	% Area Sold	Total Units	Units Sold	Units Unsold	% Units Sold	Project Completion %	Average Rate	Estimated Value of Unsold Area	ATS* Value (in Mn)	Amount Received (in Mn)	Bal ATS Receivable (in MN)
	COMPLETED PROJECTS														
	Arihant Adita - I	Jodhpur	506,941	487,128	96%	408	389	19	95%	100%	2,341	59	1,140	1,092	48
	Arihant Adita - II	Jodhpur	180,330	136,990	76%	164	125	39	76%	100%	2,704	130	370	341	29
	Arihant Adita - III	Jodhpur	187,875	170,770	91%	165	150	15	91%	100%	2,748	51	469	443	26
	Arihant Ayati	Jodhpur	211,168	127,659	60%	81	48	33	59%	100%	4,123	351	526	508	18
	ONGOING PROJECTS														
	Arihant Adita - IV	Jodhpur	144,975	38,540	27%	82	23	59	28%	39%	2,672	319	103	24	79
	Arihant Aangan	Jodhpur	45,600	32,680	72%	120	86	34	72%	88%	2,256	28	74	63	11
POI	Arihant Aanchal - I	Jodhpur	478,800	336,600	70%	532	374	158	70%	53%	2,182	370	735	551	184
JODHPUR	Subtotal JODHPUR		1,755,689	1,330,367		1,552	1,195	357	77%		2,569	1,309	3,418	3,022	395
	FUTURE PROJECTS														
	Arihant Adita - V	Jodhpur	299,070	10,970	4%	236	9	227	4%	0%	2,250	720	25	1	24
	Arihant Ashray	Jodhpur	39,000	-	0%	123	-	123	0%	0%	1	-	-	-	-
	Arihant Aanchal - II	Jodhpur	226,800	20,700	9%	252	23	229	9%	0%	2,301	536	48	2	46
	Arihant Aanchal - III	Jodhpur	1,436,400	-	0%	1,540	-	1,540	0%	0%	-	-	-	-	-
	Arihant Aakarshan	Jodhpur	1,668,800	-	0%	825	-	825	0%	0%	-	-	-	-	-
	GRAND TOTAL JODHPUR		5,425,759	1,362,037	0	4,528	1,227	3,301				2,565	3,490	3,025	465
	GRAND TOTAL MUMBAI + JODHPUR		14,418,925	4,241,296		9,444	4,618	4,826				12,809	15,689	11,990	3,699

Potential Recognizable Revenue





Expected Revenue: Geographical Split



Revenue Recognition Method

Revenue has been recognized as per IND AS 115 Revenue from Contracts with Customers' on fulfillment of the following conditions:

- 10% of the construction and development of the project / phase of project is completed; and
- 10% of the agreement consideration have been realized against such sales.

Arihant Superstructures Limited: Q1 FY21 Financial Highlights



Consolidated Financial Highlights for Q1FY21 Vs. Q1FY20

- Revenue decreased from INR 579.90 Mn to INR 101.47
 Mn.
- 2. EBITDA decreased from INR 109.43 Mn to INR 13.45 Mn.
- 3. PBT decreased from INR 25.54 Mn to INR (70.82) Mn
- 4. PAT decreased from INR 15.27 Mn to INR (70.38) Mn.

Consolidated Financial Highlights for Q1FY21 Vs. Q4FY20

- Revenue decreased from INR 622.98 Mn to INR 101.47
 Mn.
- 2. EBITDA decreased from INR 154.91 Mn to INR 13.45 Mn.
- 3. PBT decreased from INR 81.07 Mn to INR (70.82) Mn.
- 4. PAT decreased from INR 69.05 Mn. to INR (70.38) Mn.

Consolidated Income Statement – INR Mn



Particulars	FY 17	FY18	FY19	FY20
Total Revenue	1,862	1,893	2,422	2,376
Cost of materials consumed	2,074	1,285	1,955	1,192
Changes in inventories	-1130	-161	-511	336
Employee benefits expense	85	127	138	121
Other Expenses	190	256	271	252
Total Expenses	1219	1508	1853	1901
EBITDA	643	385	569	475
EBITDA Margin	35%	20%	24%	20%
Depreciation	10	13	19	20
Interest & Finance Charges	101	150	324	300
PBT	532	222	227	155
Total Taxes	173	75	44	45
PAT (Before Minority)	359	147	183	110
Share of Minority	-32	-21	-46	-54
Net Profit (Attributable)	327	126	137	56
Net Profit Margin	18%	7%	6%	2%
EPS (Basic) (Rs)	7.94	3.05	3.32	1.37

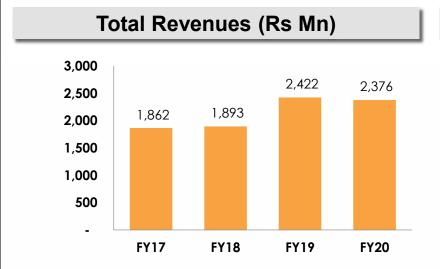
Consolidated Balance Sheet – INR Mn

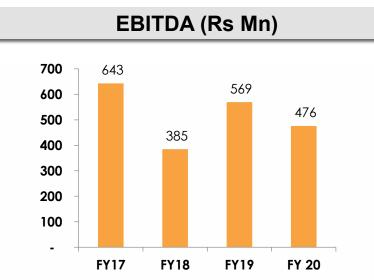


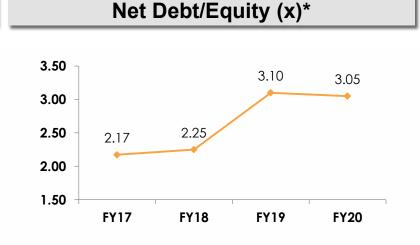
Equity and Liabilities	FY17	FY18	FY19	FY20
Share Capit al	412	412	412	412
Reserves and Surplus	724	764	807	856
Net worth	1136	1176	1218	1268
Minority Share	79	98	139	200
Long Term Borrowings	2013	17 19	2377	3168
Short Term Borrowings	545	1048	1401	698
Advance from Customers	1590	2003	1438	1445
Other Liabilities	487	341	315	90
Trade Payables	244	376	404	630
Total Liabilities	6094	6761	7291	7499
Assets	FY17	FY18	FY19	FY20
Fixed Assets	41	98	106	95
Investment in Property				98
Non - Current Investment	91	176	15	О
Long Term Loans & Advances	323	340	402	473
Current Investment	2	2	2	2
Inventories(WIP)	3115	3278	3666	2799
Inventories (Finished Goods)	337	335	551	1018
Trade Receivables	335	508	283	351
Cash and Cash Equivalents	90	123	149	115
Short Term Loans & Advances	364	109	289	232
Land	1366	1581	1551	1898
Ot her Assets	31	211	276	418
Total Assets	6094	6761	7291	7499

Financial Performance

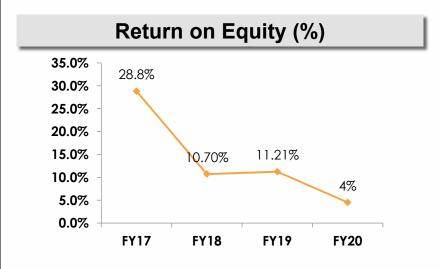


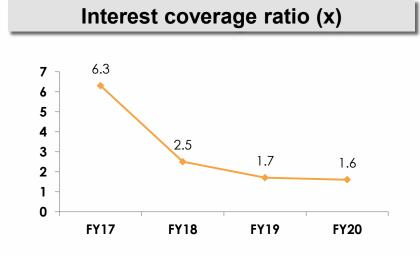


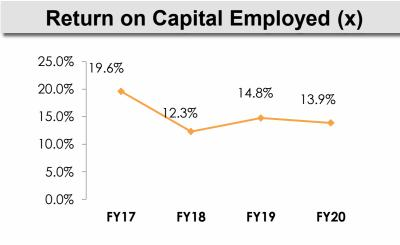




*The debt on holding company is 100% liability of ASL. The debt on subsidiary company is worked out to the extent of ASL share holding of 60%.







Net Worth & PAT for the Quarter ended 30th June, 2020



Company (INR mn)	Net Worth (INR mn)	PAT (INR mn)
Arihant Superstructures Ltd	1,100.28	(24.93)
Arihant Vatika Realty Private Limited	328.32	(4.35)
Arihant Aashiyana Private Limited	151.23	(16.86)
Arihant Abode Limited	(23.73)	(21.38)
Arihant Gruhnirman Private Limited	(1.94)	(0.07)
Total	1,554.16	(67.60)

Consolidated Income Statement



Amount in INR Mn except as stated

Particulars	Q1 FY21	Q1 FY20	Q4 FY20
Total Revenue	101.47	579.90	622.99
Total Operating Expenses	88.02	470.47	468.08
EBITDA	13.45	109.43	154.91
EBITDA Margin (%)	13.25	18.87	24.87
Interest	79.02	79.15	68.04
Depreciation	5.25	4.74	5.80
PBT	(70.82)	25.54	81.07
Tax	(0.44)	10.27	12.03
PAT	(70.38)	15.27	69.04
PAT Margin (%)	(69.36)	2.63	11.08
Minority Interest	(8.48)	11.24	15.90
Attributable PAT	(61.90)	4.03	53.14



REVENUE DRIVERS

Fast tracking of Navi Mumbai Infrastructure projects to boost demand from home buyers

To add more projects in the affordable housing segment.

DM model to drive revenue.

Events planned throughout the year to boost sales

MARGIN DRIVERS

Efficiency in low cost land purchase

Low overheads

Low cost of finance

Controlled timeline of project completion

FUTURE PLANS

To infuse funds for land purchase to take current developable area from 14 mn sq. ft. to 25 mn sq. ft.

Smaller Projects / Faster Churn

Open for all types of Asset-Light models which will add to both revenues and profitability

Awards and Accolades





2019

Zee Business Award – Developer of the Year, 2019 – Affordable Housing



Precertified Plans

Precertified Plans

Appendix or widely a person or widely a person of man or in most plans or in most pla

2018

Iconic Award by Radio City for Arihant Aspire, Sept 2018 IGBC PreCertified Platinum Rating for Aspire project, July 2018

ARIHANT ASPIRE

Affordable Housing Project of the Year – Arihant Arshiya







2017

Arihant Adita 'India's Top 100 projects' by CRISIL Mumbai Hot 50 Brands by HT Corporate Excellence award

Best Business Practices award in Real Estate-2014 by Accommodation Times





Tun Benerum Trans

Tun Benerum Trans

CONVENTION

April Roma

Registrate

For Alphatale Came Care (willy Yearing)

January Camera Care (willy yearing)

January Camera Camera

2018

Arihant Adita – Jodhpur's no1 Housing Society Award, Red FM Dainik Bhaskar (94.3 MYFM) – Award for Excellence in Quality Construction

Award for Quality construction affordable housing – Recognition by The Economic Times, ET Realty award, 2018

Past Awards and Accolades







2015

Best Business Practice Award in 2015 for 2014 Winner of Mumbai Hot 50 Brands by One India and Paul Writer



Medital Talanta Coping Project of the Yar Arihant Superstructures

2016

Best Corporate Brands 2016- Real Estate by the Economic Times Most Esteemed Ongoing Project of the Year – Navbharat Realty Business Achievers Award 2016



NDTV awards Arihant as the best developer in affordable category for budget housing in metro cities, 2016.



2011

Best Developer in affordable housing



POWERBRANDS RISING STARS



2012

Power Brands Public Award
Entrepreneur of the Popular choice
year Developer - MCHI



2013

Inspiration leaders of new India 2013, Power Brand Glam,



7

2014



Best Business Practices award in Real Estate-2014 by Accommodation Times

Arihant Adita 'India's Top 100 projects' by CRISIL Mumbai Hot 50 Brands by HT

Corporate Excellence award

Mumbai Hot 50 Brands (2 Times) - 2015 and 2014





Arihant Superstructures Ltd. bags the most prestigious Mumbai's Hot 50 Brands Award for consecutive 2years, 2014 & 2015 presented by One India & Paul Writer

Thanks for the support

Navi Mumbai 2nd in List Of Best Cities To Live In India during COVID-19









- The 'Ease of Living' index is an initiative of the Ministry of Housing and Urban Affairs to assess the most livable cities all over India and rank them on a 100 point scale.
 The report evaluated 111 cities on a 100-point scale across 78 indicators under four primary parameters which was divided- Institutional, Social, Economic and Physical.
- During COVID-19, Navi Mumbai ranked 2nd most liveable city across India

City	Navi Mumbal	Murnbal
Overall rank	2	3 Mary martin des des una de la secución de
Governance	1 Electronicano acamino mantante	23 PHILLIPPIN SAFAR AREA CONTRACTOR
Identity and culture	15	2 Patricular de la companya del companya del companya de la compan
Education	2 Internessationalistations	36
Health	3 Ministration and the American	23 MINIMUM OF THE PROPERTY AND THE PROPE
Safety and security	13 11000	35
Economy and employment	16 Million and a service of the serv	63
Housing and inclusiveness	35 111111111111111111111111111111111111	6
Public open spaces	13	1 ESCHÜRERTODISCHEIGERFERTEICHER
Mixed land use, compactness	25 111111111111111111111111111111111111	1 Eminumanacumanendusianuma
Power supply	74 111 11 111 111 111 111 111 111 111 11	16
Transport and mobility	4 Markinski surekisti salari karaturi	8 BEEFERSTEINE DAUGEREEKSKEMBRICH
Assured water supply	7 100	3 PERSONAL PROPERTY AND ADDRESS OF THE PROPERTY OF THE PROPERT
Waste water management	8 11111	7
Solid waste management	10 11111 211111111111111111111111111111	17 Million Control of the Control of
Reduced pollution	48	54

Residential Projects - Ongoing



Sr. No.	Project	Location	Est. Sale Area (sq. ft.)	Ind AS Classification	Business Model	Status
1	Arihant Arshiya	Khopoli	16,00,000	Own	100% owned	Ongoing
2	Arihant Aarohi	Kalyan Shil Rd.	2,65,353	Own	100% owned	Ongoing
3	Arihant Anshula	Taloja (Nr. Kharghar)	5,13,110	Own	100% owned	Ongoing
4	Arihant Anaika	Taloja (Nr. Kharghar)	4,02,305	Own	100% owned	Ongoing
5	Arihant 3Anaika	Taloja (Nr. Kharghar)	2,13,437	DM	DM Fee – 13%	Ongoing
6	Arihant 4Anaika	Taloja (Nr. Kharghar)	2,04,140	Own	100% owned	Ongoing
7	Arihant 5Anaika	Taloja (Nr. Kharghar)	2,35,000	Own	100% owned	Ongoing
8	Arihant Aloki	Karjat	3,97,733	JV	Area Based – 72%	Ongoing
9	Arihant Anmol	Badlapur	7,00,000	Own	100% owned	Ongoing
10	Arihant Aalishan	Kharghar	9,71,463	JV	Area Based – 76.5%	Ongoing

Residential Projects – Ongoing & Forthcoming



Sr. No.	Project	Location	Est. Sale Area (sq. ft.)	Ind AS Classification	Business Model	Status
11	Arihant Aspire	Panvel	31,52,869	Own	100% owned	Ongoing
12	Arihant Anamika	Vashi	3,60,000	Own	100% owned	Forthcoming
13	Yet to be named	Taloja	1,60,000	Own	100% owned	Forthcoming
14	Yet to be named	Kharghar	3,72,000	JV	Area Based – 62%	Forthcoming
15	Yet to be named	Panvel	6,00,000	Own	100% owned	Forthcoming
16	Yet to be named	Panvel	2,62,000	Own	100% owned	Forthcoming
17	Yet to be named	Taloja	4,80,000	Own	100% owned	Forthcoming
18	Arihant Adita	Jodhpur	13,19,191	Own	100% owned	Ongoing
19	Arihant Ayati	Jodhpur	2,11,168	Own	100% owned	Ongoing
20	Arihant Anchal	Jodhpur	21,42,000	Own	100% owned	Ongoing
21	Arihant Aangan	Jodhpur	45,600	Own	100% owned	Ongoing
22	Arihant Aakarshan	Jodhpur	16,68,800	Own	100% owned	Forthcoming
23	Arihant Ashray	Jodhpur	39,000	Own	100% owned	Forthcoming



Thank you!!

For further Information please contact

Deepak Lohia *CFO*

Tel: +91 22 6249 3333

Email: cfo@asl.net.in

Corporate Office: Arihant Aura, Floor No. 25, B wing, Plot no 13/1, TTC Industrial Area, Thane Belapur Road, Turbhe, Navi Mumbai – 400705, Maharashtra

