Schaeffler India Limited (Formerly known as FAG Bearings India Limited) Head Office & Works · P.O. Maneja, Vadodara – 390013, Gujarat, India

BSE Limited

Phiroze Jeejeebhoy Towers, Dalal Street, MUMBAI- 400 001

Company Code: 505790

Sub: Investor Presentation

National Stock Exchange of India Limited

Exchange Plaza, C - 1, Block G, Bandra-Kurla Complex, Bandra (E) MUMBAI- 400 051

Company Code: SCHAEFFLER

Your reference, your message from

Our reference, our message from

none

+91-265-6602206

Fax

24.10.2018

Dear Sirs,

Pursuant to the Regulation 30 of Securities and Exchange Board of India (Listing Obligations and Disclosure Requirements) Regulations, 2015, we enclose herewith the Investor Presentation on Financial Results of the Company for the quarter ended September 30, 2018.

Kindly take the same on your records.

Thanking you,

Yours faithfully,

For Schaeffler India Limited

[Formerly known as FAG Bearings India Limited]

Chirag K Shukla Company Secretary

Encl.: As above.



SCHAEFFLER



Investor Presentation

Schaeffler India Limited October 24, 2018

- 1 Merger : We have arrived
- 2 Economy & Market
- Financial update Q3 2018
- 4 Key takeaways

1 Merger : We have arrived

We are officially merged

SCHAEFFLER



1 RoC : Registrar of Companies

1 Merger : We have arrived Transaction timeline and progress

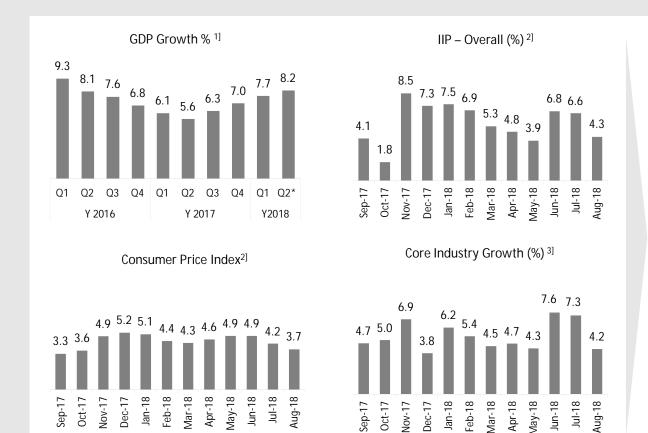
SCHAEFFLER

ey events	Expected date		
Requisite applications submission to BSE, NSE and SEBI for approvals	✓ Q3CY17		
▶ BSE, NSE and SEBI approvals	√ Q4CY17		
Applications to NCLT (Mumbai and Chennai benches) in India	√ Q4CY17		
Notice to shareholders and creditors	√ Q1CY18		
 Shareholder approvals Approval of majority of public shareholders Approval of majority (in number) of shareholders and creditors representing 75% in value 	√ Q1CY18		
Applications to NCLT (Mumbai and Chennai benches) in India Notice to shareholders and creditors Shareholder approvals - Approval of majority of public shareholders - Approval of majority (in number) of shareholders and creditors representing 75% in value NCLT approval - Approval of Chennai NCLT - Approval of Mumbai NCLT - SSE and NSE approvals for listing	✓ Q3CY18✓ Q3CY18		
► BSE and NSE approvals for listing	Q4CY18		
➤ Closing of transaction	Q4CY18		

- Merger: We have arrived
- 2 Economy & Market
- Financial update Q3 2018
- 4 Key takeaways

2 Economy & Market Economy staying on track; expected to grow 7.4% in 2018²]

SCHAEFFLER



Key Aspects

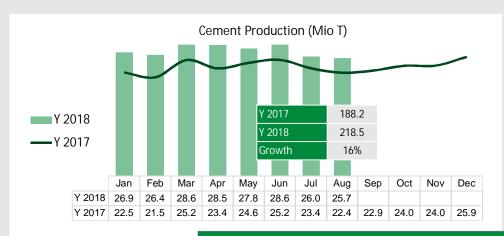
- India remains the fastest growing major economy, Growth numbers for the quarter ending Jun'18 particularly strong
- Manufacturing and agriculture sector growth backed by government spending on infrastructure and rural sectors
- ▶ Limited headroom for government going forward with crude prices and US dollar firming up. Infra spending and fiscal deficit could be under pressure
- ▶ Industry faced with rising commodity prices, imports becoming expensive, likely weakening of consumer sentiments- fuel prices, impending elections

Strong results but some concerns on outlook. Challenges from rising commodity prices and global risks

^{1]}Source: Central Statistics Office (CSO) [2] Source: Database on Indian Economy, RBI [3] Source: Office of the Economic Adviser * Early estimate by CSO. Historic GDP growth is as per latest revisions from CSO at constant prices; 10 Oct 2018.

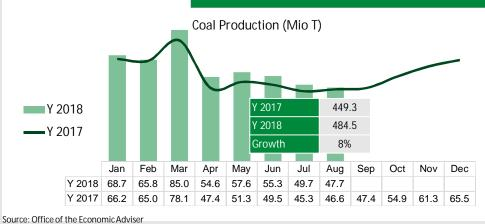
2 Economy & Market Positive sentiments in infrastructure and utility continues

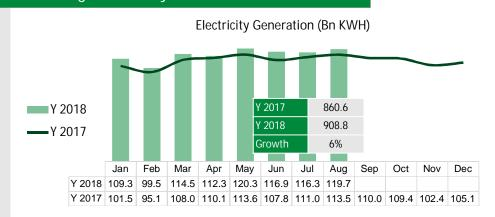
SCHAEFFLER





IIP and Core Industries continue the growth story from 2017



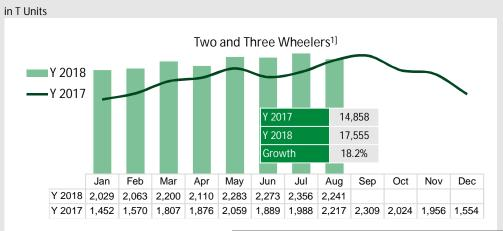


October 24, 2018

Investor presentation | Schaeffler India Limited

2 Economy & Market Mobility continues the growth momentum in 2018

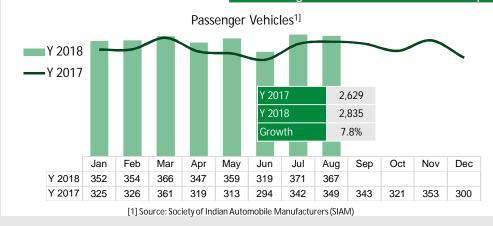
SCHAEFFLER

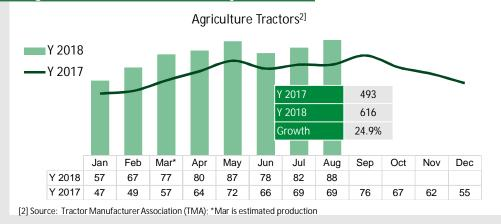




Exceptional growth of TW and CV partially due to favorable base effect (Demonetization);

Agri Tractors continue their impressive growth for second consecutive year



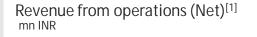


- Merger: We have arrived
- 2 Economy & Market
- Financial update Q3 2018
- 4 Key takeaways

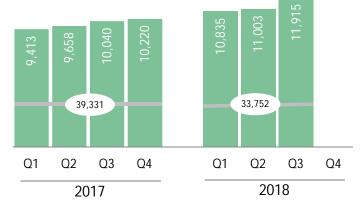
3 Financial update Q3 2018

Revenue from operations | Consistently growing

SCHAEFFLER



Q3-2018 over Q2-2018	Q3-2018 over Q2-2017	9M-2018 over 9M-2017
8.3%	18.7%	15.9%



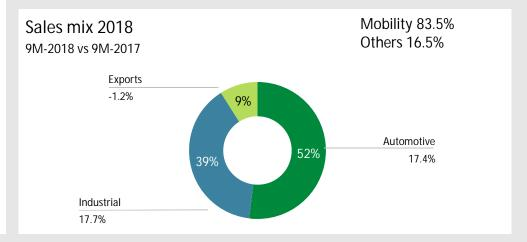
EBITDA Margin^[2]

EBITDA IVIAI GITIE						
17.4%	16.7%	18.1%	17.0%	16.4%	16.8%	
17.	.3%			16.	8%	

[1] Excludes other income, Net of taxes for all the periods [2] Excludes other income

Key aspects

- Q3-2018 over Q2-2018: Automotive 1.7%, Industrial 13.6%, Exports 43.0%
- Q3-2018 over Q3-2017 : Automotive 15.0%, Industrial 24.2%, Exports 11.4%
- ▶ 9M-2018 over 9M-2017 : Automotive 17.4%, Industrial 17.7%, Exports -1.2%



3 Financial update Q3 2018

Stable earning quality

SCHAEFFLER





Key aspects

- ▶ QoQ : Consistent growth in domestic market as well as exports
- ➤ YoY Qtr : Margin improvement better than revenue due to better sales volume and mix
- ➤ YoY 9M : Margin improvement better than revenue due to better sales volume and mix

3 Financial update Q3 2018 Q3 Performance Highlights

SCHAEFFLER

mn INR	Q3 2018	Q2 2018	∆ Q2 2018	Q3 2017	∆ Q3 2017	9M 2018	9M 2017	Δ 9M 2017	12M 2017
Revenue from operations (Net) ¹	11,915	11,003	912 8.3%	10,040	1,874 18.7%	33,752	29,111	4,641 15.9%	39,331
EBITDA ²	1,997	1,801	195 10.8%	1,677	320 19.1%	5,678	4,976	703 14.1%	6,821
EBITDA Margin	16.8%	16.4%	0.4% PT	16.7%	0.1% PT	16.8%	17.1%	-0.3% PT	17.3%
EBIT ²	1,625	1,435	189 13.2%	1,329	296 22.3%	4,581	3,946	635 16.1%	5,440
EBIT Margin	13.6%	13.0%	0.6% PT	13.2%	0.4% PT	13.6%	13.6%	0.0% PT	13.8%
PBT before exceptional ³	1,782	1710	72 4.2%	1474	307 20.9%	5180	4321	859 19.9%	5934
PBT Margin	15.0%	15.5%	-0.6% PT	14.7%	0.3% PT	15.3%	14.8%	0.5% PT	15.1%
PAT ³	907	1,114	-208 -18.6%	955	-48 -5.0%	3,126	2,844	282 9.9%	3,884
PAT Margin	7.6%	10.1%	-2.5% PT	9.5%	-1.9% PT	9.3%	9.8%	-0.5% PT	9.9%

^[1] Excludes other income, Net of taxes for all the periods [2] Excludes other income [3] Includes other income

- Merger: We have arrived
- 2 Economy & Market
- Financial update Q3 2018
- 4 Key takeaways

- Economy continues to grow Close monitoring of business environment in the wake of global trade wars and protectionism policies.
- Better sales in domestic market in both Automotive and Industrial leading to stable Operting profit performance
- Earning quality sustained
- Merger process is complete (effective date 22 Oct 2018)
- Post merger integration activities gained momentum

One strong
Schaeffler entity
in India

Disclaimer

The information contained in this presentation is provided by Schaeffler India Limited ("the Company"), to you solely for your reference. This document is being given solely for your information and for your use and may not be retained by you and neither this presentation nor any part thereof may be (i) used or relied upon by any other party or for any other purpose; (ii) copied, photocopied, duplicated or otherwise reproduced in any form or by any means; or (iii) re-circulated, redistributed, passed on, published in any media, website or otherwise disseminated, to any other person, in any form or manner, in part or as a whole, without the prior written consent of the Company. This presentation does not purport to be a complete description of the market conditions or developments referred to in the material. This presentation contains forward-looking statements. The words "anticipate", "assume", "believe", "estimate", "expect", "intend", "may", "plan", "project", "should" and similar expressions are used to identify forward-looking statements. Forward-looking statements that are not historical facts; they include statements about the Company's beliefs and expectations and the assumptions underlying them. These statements are based on plans, estimates and projections as they are currently available to the management of the Company. Forward-looking statements therefore speak only as of the date they are made, and the Company undertakes no obligation to update any of them in light of new information or future events.

By their very nature, forward-looking statements involve risks and uncertainties. These statements are based on the management of the Company's current expectations and are subject to a number of factors and uncertainties that could cause actual results to differ materially from those described in the forward-looking. Actual results may differ from those set forth in the forward-looking statements as a result of various factors (including, but not limited to, future global economic conditions, changed market conditions affecting the automotive industry, intense competition in the markets in which we operate and costs of compliance with applicable laws, regulations and standards, diverse political, legal, economic and other conditions affecting our markets, and other factors beyond our control).

This presentation is intended to provide a general overview of the Company's business and does not purport to deal with all aspects and details regarding the Company. Accordingly, neither the Company nor any of its directors, officers, employees or advisers nor any other person makes any representation or warranty, express or implied, as to, and accordingly no reliance should be placed on, the accuracy or completeness of the information contained in the presentation or of the views given or implied. Neither the Company nor any of its directors, officers, employees or advisors nor any other person shall have any liability whatsoever for any errors or omissions or missions in, any information or opinions contained herein, and none of them accept any liability (in negligence, or otherwise) whatsoever for any loss howsoever arising from any use of this presentation or its contents or otherwise arising in connection therewith. The material contained in this presentation reflects current legislation and the business and financial affairs of the Company which are subject to change.

This presentation is not an offer of securities for sale in any jurisdiction.

SCHAEFFLER

Thank you for your attention

