राष्ट्रीय केमिकत्स एण्ड फर्टिलाइजर्स लिमिटेड

(पारत सरकार का उपक्रम) साथ बढ़ें समृध्दि दठी ओर

> "प्रियदर्शिनी", ईस्टर्न एक्सप्रेस हाइवे, सायन, मुंबई-400 022.



Rashtriya Chemicals and Fertilizers Limited

(A Government of India Undertaking)
Let us grow together

"Priyadarshini", Eastern Express Highway, Sion, Mumbai - 400 022.

CIN - L24110MH1978GOI020185

दूरध्यनी / Tel.:(Off.): (022) 2404 5024 ● ई-मेल / E-mail : jbsharma@rcfltd.com ● वेबसाईट / Website : www.rcfltd.com

RCF/CS/Stock Exchanges/2022

जय भगवान शर्मा

Executive Director

(विधी एवं कंपनी सचिव)

Jai Bhagwan Sharma

(Legal & Company Secretary)

कार्यपालक निदेशक

December 10, 2022

The Corporate Relations Department	The Listing Department		
BSE Limited	National Stock Exchange of India Limited		
Department of Corporate Services	Exchange Plaza, 5th Floor,		
Phiroze Jeejeebhoy Towers,	Plot No.C/1, G Block,		
Dalal Street,	Bandra Kurla Complex,		
Mumbai – 400001.	Bandra(East),		
	Mumbai- 400 051.		
Script Code: 524230/959872/973742	Script Code: RCF EQ		
	ISIN: INE027A07012 / INE027A08010		

Sub: Schedule of Non-Deal Roadshows/Analyst/ Institutional Investors Meet for Rashtriya Chemicals and Fertilizers Limited (the "Company")

Dear Sir/ Madam,

In terms of Regulation 30 and other applicable provisions of the Securities and Exchange Board of India (Listing Obligations and Disclosure Requirements) Regulations, 2015, as amended (the "SEBI LODR Regulations"), we inform you that the Company will be conducting Non-Deal Roadshows and meeting with prospective investors from December 12, 2022 onwards to December 14, 2022 in Singapore.

A copy of Corporate/ Investor Presentation is enclosed. The same is also available on the website of the Company at www.rcfltd.com.

This is for your information, record and dissemination please.

Yours truly, For Rashtriya Chemicals and Fertilizers Limited

(J.B. Sharma) Executive Director (Legal and Company Secretary)

Encl: a./a.

Rashtriya Chemicals and Fertilizers Limited **Corporate Presentation** December, 2022 150 100

Disclaimer



THIS PRESENTATION ("PRESENTATION") IS NOT AN OFFER TO SELL ANY SECURITIES OR A SOLICITATION TO BUY ANY SECURITIES OF RASHTRIYA CHEMICALS AND FERTILIZERS LIMITED (THE "COMPANY"). The material that follows is a Presentation of general background information about the Company's activities as at the date of the Presentation. It is information given in summary form and does not purport to be complete and it cannot be augranteed that such information is true and accurate. This Presentation does not constitute a prospectus, offering circular or offering memorandum or an offer, or a solicitation of any offer, to purchase or sell, any shares and should not be considered as a recommendation that any investor should subscribe for or purchase any of the Company's equity shares. This Presentation includes statements that are, or may be deemed to be, "forward-looking statements". These forward-looking statements can be identified by the use of forward-looking terminology, including the terms "believes", "estimates", "anticipates", "projects", "expects", "intends", "may", "will", "seeks" or "should" or, in each case, their negative or other variations or comparable terminology, or by discussions of strategy, plans, aims, objectives, goals, future events or intentions. These forward-looking statements include all matters that are not historical facts. They appear in a number of places throughout this Presentation and include statements regarding the Company's intentions, beliefs or current expectations concerning, amongst other things, its results or operations, financial condition, liquidity, prospects, growth, strategies and the industry in which the Company operates. These forward-looking statements including those cited from third party sources, contained in this presentation are based on numerous assumptions and include all matters that are not historical facts and are uncertain and subject to risks. By their nature, forward-looking statements involve risks and uncertainties because they relate to events and depend on circumstances that may or may not occur in the future. Forward-looking statements are not guarantees of future performance including those relating to general business plans and strategy of the Company, its future outlook and growth prospects, and future developments in its businesses and its competitive and regulatory environment. The Company's actual results of operations, financial condition and liquidity, and the development of the business sector in which the Company operates, may differ materially from those suggested by the forward-looking statements contained in this Presentation. In addition, even if the Company's results of operations, financial condition and liquidity, and the development of the industry in which the Company operates, are consistent with the forward-looking statements contained in this Presentation, those results or developments may not be indicative of results or developments in subsequent periods. The information contained in these materials has not been independently verified. None of the Company, its Directors, Promoter or affiliates, nor any of its or their respective employees, advisers or representatives or any other person accepts any responsibility or liability whatsoever, whether arising in tort, contract or otherwise, for any errors, omissions or inaccuracies in such information or opinions or for any loss, cost or damage suffered or incurred howsoever arising, directly or indirectly, from any use of this presentation or its contents or otherwise in connection with this presentation, and makes no representation or warranty, express or implied, for the contents of this presentation including its accuracy, fairness, completeness or verification or for any other statement made or purported to be made by any of them, or on behalf of them, and nothing in this presentation or at this presentation shall be relied upon as a promise or representation in this respect, whether as to the past or the future. Past performance is not a guide for future performance. The information contained in this presentation is current, and if not stated otherwise, made as of the date of this presentation. The Company undertake no obligation to update or revise any information in this presentation as a result of new information, future events or otherwise. Any person/party intending to provide finance/invest in the shares/businesses of the Company shall do so after seeking their own professional advice and after carrying out their own due diligence procedure to ensure that they are making an informed decision. This document is a Presentation and is not intended to be a "prospectus" or "offer document" (as defined or referred to, as the case may be, under the Companies Act, 2013). This presentation is strictly confidential and may not be copied or disseminated, in whole or in part, and in any manner or for any purpose. No person is authorized to give any information or to make any representation not contained in or inconsistent with this presentation and if given or made, such information or representation must not be relied upon as having been authorized by any person. Failure to comply with this restriction may constitute a violation of the applicable securities laws. This presentation is not intended for distribution or publication in the United States. Neither this document nor any part or copy of it may be distributed, directly or indirectly, in the United States. The distribution of this document in certain jurisdictions may be restricted by law and persons in to whose possession this presentation comes should inform themselves about and observe any such restrictions. By reviewing this presentation, you agree to be bound by the foregoing limitations. You further represent and agree that (i) you are located outside the United States and you are permitted under the laws of your jurisdiction to receive this presentation or (ii) you are located in the United States and are a "qualified institutional buyer" (as defined in Rule 144A under the Securities Act of 1933, as amended (the "Securities Act"). This presentation is not an offer to sell or a solicitation of any offer to buy the securities of the Company in the United States or in any other jurisdiction where such offer or sale would be unlawful. Securities may not be offered, sold, resold, pledged, delivered, distributed or transferred, directly or indirectly, in to or within the United States absent registration under the Securities Act, except pursuant to an exemption from, or in a transaction not subject to, the registration requirements of the Securities Act and in compliance with any applicable securities laws of any state or other jurisdiction of the United States. The Company's securities have not been and will not be registered under the Securities Act. This document has not been and will not be reviewed or approved by a regulatory authority in India or by any stock exchange in India. This document and its contents should not be forwarded or delivered or transmitted in any manner to any person other than its intended recipient, and should not be reproduced in any manner whatsoever. The distribution of this Presentation in certain jurisdictions may be restricted by law and persons in to whose possession this Presentation comes should inform themselves about and observe any such restrictions. By reviewing this Presentation, you agree to be bound by the foregoing limitations.

Table of Content

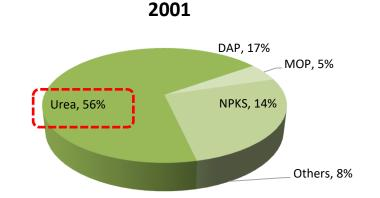


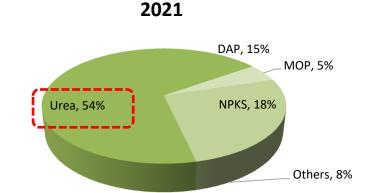
- 1 Industry Overview
- 2 Company Overview
- 3 Key Highlights
- 4 Financial Highlights

Industry Overview - Urea

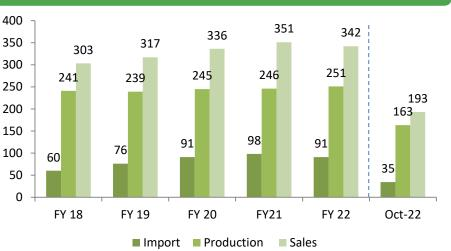


Urea Consumption is higher than other nutrients mix & remains the preferred choice of nutrient for more than two decades

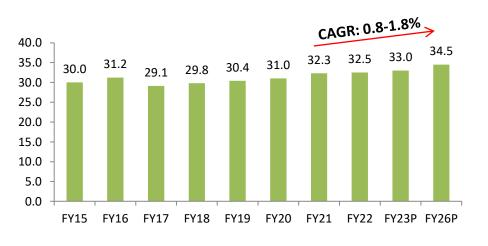




Production, Sales & Import of Urea (Lakh MT) 351 342 336



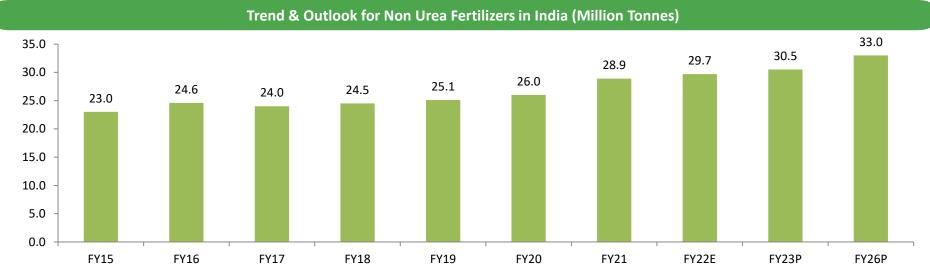
Estimated Demand For Urea (Lakh MT)



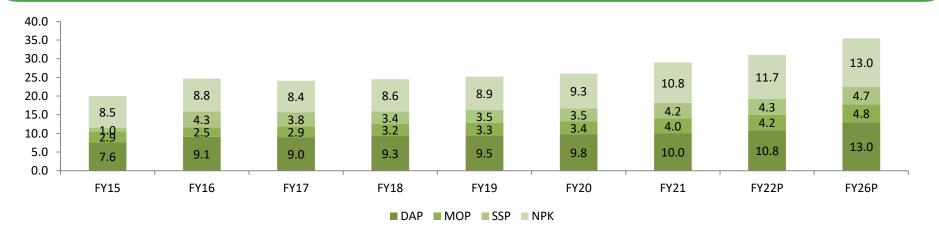
With the demand exceeding the production, India is reliant on Imports to meet the increasing demand

Industry Overview - Fertilizers







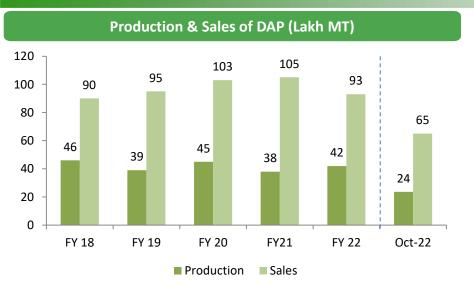


Demand Forecast for Non-Urea fertilisers is expected to grow at a CAGR of 2.2-3.2% from FY 2021 to FY 2026

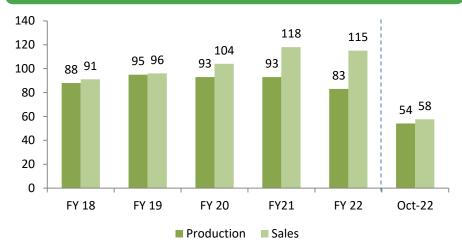
5

Industry Overview - Fertilizers

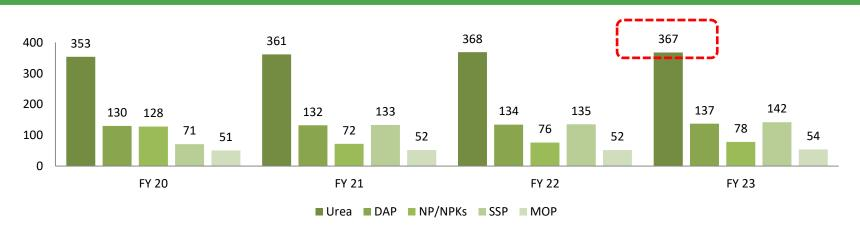




Production & Sales of Complex Fertilizers (Lakh MT)



Demand Forecast of Fertilizers Products in India (Lakh MT)



Demand Forecast for Urea Products is consistently higher as compared to other nutrients

Industry Overview - Chemicals



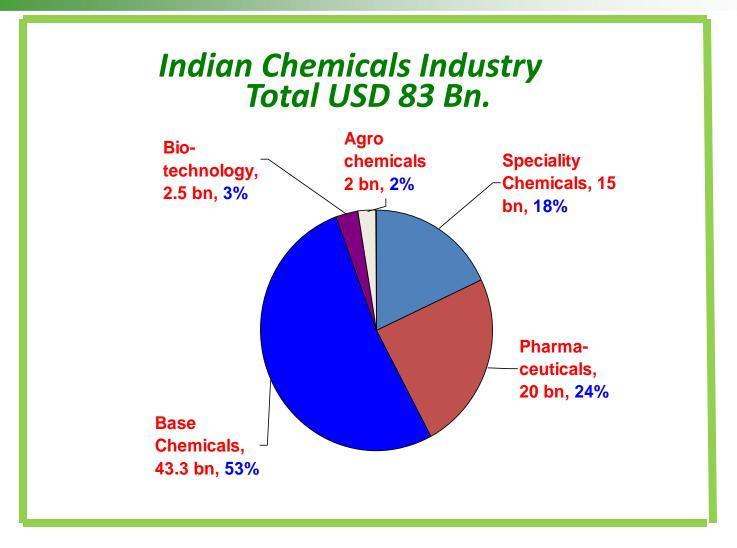


Table of Content



- 1 Industry Overview
- 2 Company Overview
- 3 Key Highlights
- 4 Financial Highlights

Company Overview (1/2)

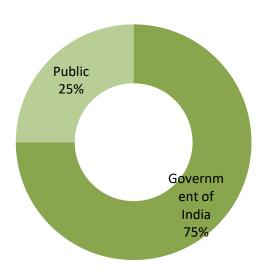


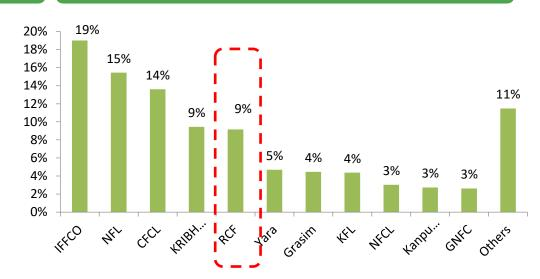
Business Description

- Rashtriya Chemicals and Fertilizers Limited (RCF), a 'Mini-Ratna', is a leading fertilizers and chemicals manufacturing company with about 75% of its equity held by the Government of India
- It has two operating units, one at Trombay in Mumbai and the other at Thal, Raigad district, about 100 KM from Mumbai
- RCF manufactures Urea, Complex Fertilizers, Biofertilizers, Micro-nutrients, 100 per cent water soluble fertilizers, soil conditioners and a wide range of Industrial Chemicals
- RCF has countrywide marketing network with more than 5,800 dealers present all over India
- Besides fertilizer products, RCF also produces a large number of industrial chemicals that are important for the manufacture of dyes, solvents, leather, pharmaceuticals and a host of other industrial products

Shareholding Pattern (As On September 30,2022)

Market Share in terms of Urea Production (2021)

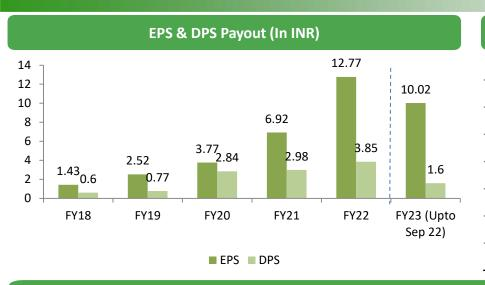




Source: BSE

Company Overview (2/2)





Share Information				
NSE Symbol	RCF			
BSE Symbol	524230			
As on 06 th December 2022				
CMP (Rs.)	128.15			
52 Week High (Rs.)	132.10			
52 Week Low (Rs.)	66.70			
Market Cap (INR Mn.)	70,698.80			
Free Float (INR Mn.)	17,674.70			

1 year Price & Volume Movement



Consistent Profit Making and Dividend paying company

10

Product Portfolio



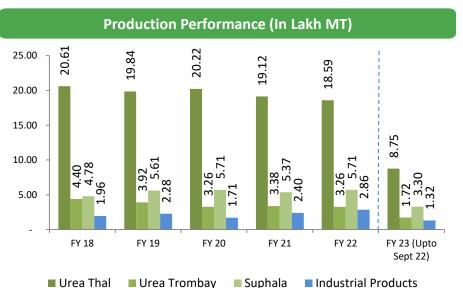


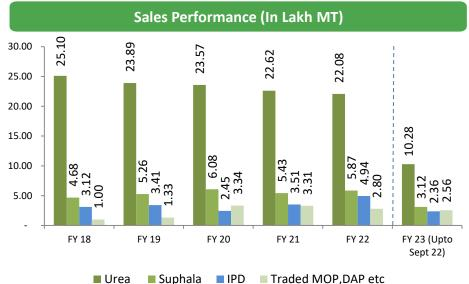
Business Overview



Diversified Product Offerings

- RCF manufactures and markets various fertilizers and Chemicals which have a high degree of brand recall and patronage.
- RCF enjoys a significant market in **Urea** sector and **complex fertilizers** produced by RCF is quite popular.
- RCF produces Speciality Nutrients like Bio-Fertilizers (<u>Biola</u>), Micro nutrients (<u>Microla</u>) and water soluble Fertilizers (<u>Sujala</u>).
- RCF also trades in imported fertilizers like Urea, DAP, MOP and other indigenous phosphatic fertilizers like SSP etc.
- RCF produces industrial chemicals such as concentrated Nitric Acid, Ammonium Bi-carbonate, Methylamines, AN Melt & Argon etc. which are used in diversified applications





DIVERSIFIED INDUSTRIAL PRODUCTS PROFILE



PRODUCTS

CONC. NITIRIC ACID



ANHYDROUS AMMONIA



AMMONIUM NITRATE (MELT)



METHANOL

INDUSTRIAL APPLICATIONS

DRUGS
DYES
ACRYLIC FIBRE
PHARMACEUTICALS

TEXTILE PHARMACEUTICALS RUBBER

EXPLOSIVES FERTILIZERS

FORMALDEHYDE DRUGS CIVIL AVIATION

DIVERSIFIED INDUSTRIAL PRODUCTS PROFILE



PRODUCTS

AMMONIUM BICARBONATE



AMINES MONO/DI/TRI



DIMETHYL FORMAMIDE



FORMIC ACID



INDUSTRIAL APPLICATIONS

BAKERIES
PHARMACEUTICALS
TANNERIES

PESTICIDES
DRUGS
DYESTUFF
PHARMACEUTICALS
POULTRY
RAYON
RUBBER

POLYMER
DYESTUFF & PIGMENTS
PHARMACEUTICAL

LEATHER
RUBBER
DYES & CHEMICALS

RCF's Market Share- Industrial Chemicals

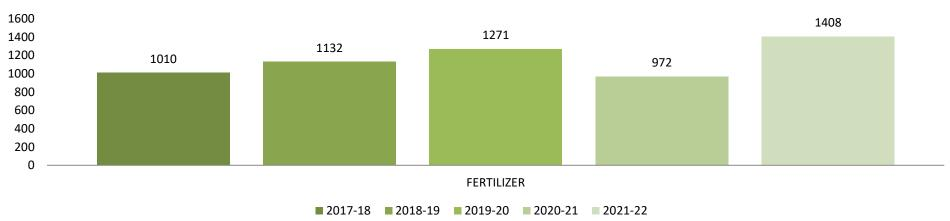


	2020-21				
Product	Industry sale (MT)	RCF Sale (MT)	Market Share (%)		
AMMONIA	2,97,612	77,612	26%		
AN MELT	10,50,000	1,40,000	13%		
DILUTE NITRIC ACID	1,80,000	35,000	20%		
CON.NITRIC ACID	3,83,000	33,000	10%		
METHYL AMINES	51,300	11,500	22%		
AMMONIUM BICARBONATE (MRUDULA)	65,000	30,000	43%		

REVENUES







REVENUES FROM INDUSTRIAL PRODUCTS US \$ (MM)



Note: USD INR at average exchange rate for the year


SEGMENT WISE PERFORMANCE



Particulars (In INR Mn)	FY 2021	FY 2021 FY 2022 FY 202		FY 2023 H1		
Segment Wise Revenue						
Fertilizers	64,458	95,647	29,462	71,303		
Industrial Chemicals	10,238	22,670	9,609	17,390		
Trading	7,996	7,996 9,688 10,465		16,573		
Segment Results						
Fertilizers	3,351	3,659	1,037	3,811		
Industrial Chemicals	2,295	5,047	3,814	5,479		
Trading	984	984 392		(687)		
Margin (%)						
Fertilizers	5.20 %	3.83%	3.52 %	5.34 %		
Industrial Chemicals	22.42 %	22.26 %	39.69 %	31.51 %		
Trading	12.31 %	4.05 %	(0.74)%	(4.14) %		

Manufacturing Facilities





Thal Unit

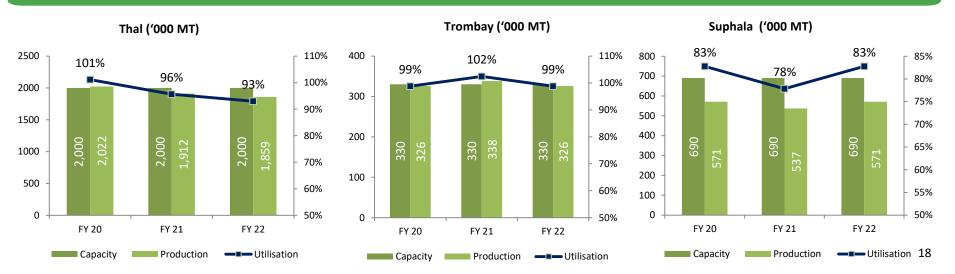
- Large producer of Urea along with Industrial Chemicals located 100 kms south of Mumbai spread across 997 acres (including township)
- IMS-ISO 14001, ISO-9001 & OHSAS-18001 accredited
- Manufactures Ammonia, Urea, Methylamines etc.
- Captive power capacity of 237,600 mwh



Trombay Unit

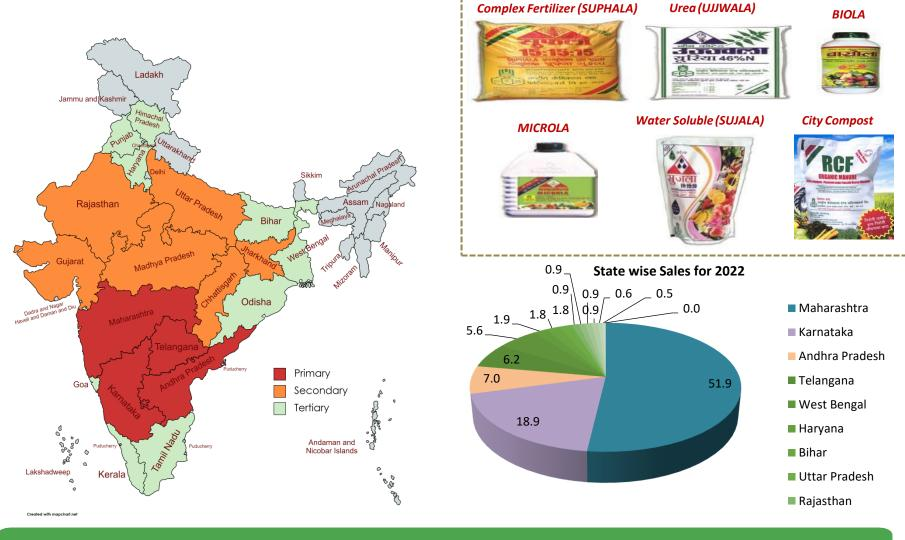
- Multiproduct integrated fertilizers & process chemicals factory in Mumbai spread across 765 acres (including township)
- IMS-ISO 14001, ISO-9001 & OHSAS-18001 accredited
- Manufactures Ammonia, Urea, NPK, Nitric Acid, Sulphuric Acid, etc
- Two large plants process Sewage Water resulting In about 15 MLD of treated water from each plant

Efficient Manufacturing facilities with high capacity utilization



Robust Distribution Network





A network of over ~5800 dealers to reach out to farmers across India backed by strong brand equity

Policy Impact



1

 In case of very low Import Parity Price (IPP) of Urea and increase in gas prices, production of Urea beyond RAC is unremunerated.

2

Urea and P&K fertilizers are still subjected to price and distribution controls.
 Accordingly, the trade margins are lower.

3

 Provision towards Subsidy in budget is critical as any delay adversely impacts its financing costs.

Z

• Applicability of One Nation One Fertilizer Policy.

Despite the industry being highly regulated, RCF has been a consistent profit making & dividend paying company

Experienced Management Team



Key Management Personnel



Shri S. C. Mudgerikar Chairman & Managing Director



Smt. N. J. Shaikh Director (Finance)



Shri Milind Madukar Deo Director(Technical)



Smt Aneeta C Meshram Govt. Nominee Director



Smt. Shashi Bala Bharti Independent Director

Department Heads



Shri Chandra Bhushan Pandey Independent Director



Shri. Gopinathan Nair Annilkumar Independent Director

Department	Name	Designation
Commercial / HRD	Shri.Nuhu H Kurane	Executive Director
Co-ordination & CSO	Shri Tushar Bhagwat	Executive Director
Trombay Unit Head	Shri Anil Mathur	Executive Director
Finance	Shri Anil Dandekar	Executive Director
Thal Unit Head	Shri Aniruddha M Khadilkar	Executive Director
HR, Admn & IT	Smt. Sunita Shukla	Executive Director
Marketing	Smt. Sunetra Kamble	Executive Director (I/C)
Legal & Company Secretary	Shri Jai Bhagwan Sharma	Executive Director
Trombay (Operations)	Shri Anil Srivastava	Executive Director
Projects	Shri Ajay M Patil	Executive Director
HSE	Shri Rajiv Pande	Chief General Manager

Awards & Accolades



Award for Excellence in Safety; Production, Promotion And Marketing Of Biofertilizer, Organic Fertilizer, City Compost Winner; Best Production Performance Award For Complex Fertilizer Plant Special Award-all received in 2021







Award for Award for Promotion & Marketing of Micronutrients in India Winner; Greentech Foundation Award for Energy Conservation; Greentech Foundation- Award for Corporate Governance all received in 2021







Table of Content



- 1 Industry Overview
- 2 Company Overview
- 3 Key Highlights
- 4 Financial Highlights

Key Highlights



Expansion Initiatives

- Coal Gasification Based Ammonia /Urea Plants on a JV basis with GAIL, Coal India & Fertilizer Corporation at an estimated cost of INR 1,327.7 Mn (RCF equity share is INR 11,842 Mn) with a capacity to manufacture 1.27 mn MTPA of Urea.
- Revival of Brahmaputra Valley Fertilizer Corporation Limited – Namrup Unit. The project entails setting up an Urea plant (capacity of 1.27 Million MTPA). The estimated Project Cost is INR 78,000 Mn. RCF share in the said JV is 17%
- Signing of MoU for Technology Transfer of Nano Urea (Liquid)
 production by IFFCO to RCF & NFL

- Capacity of 1.27 LMT being targeted through Coal gasification based Ammonia /Urea project through its Joint venture at Talcher
- With agricultural growth spurring demand for fertilizers, this plant is expected to be a game changer as it will not only augment domestic capacity but also unleash the potential of our coal reserves ensuring production at low costs
- Further with Government of India considering a special policy for urea produced from this plant and ensuring a Post Tax equity IRR of 12%, the project viability is ensured

Key Highlights

IFFCO for setting up of

Nano Urea Fertilizer Plant.

A diversification strategy.



Focus on Improving Efficiency

NPK project at Thal : Setting of Brown Field NPK plant

with about 4 lakhs MT of NPK. Estimated Project cost INR 9,145.8 Mn. Payback Project- Signed Project- Signed Period about 6 years.

MoU and Technology Transfer Agreement with

Installation of Gas Turbine at Trombay (Estimated project cost INR 4,270 Mn Benefits envisaged 0.30 Gcal/MT of Urea and reduction in cost of energy. Payback period 3-4 years.

Ammonia V Revamp (KBR Scheme): Estimated project cost INR 727.5 Mn. Benefits envisaged 0.25 Gcal/ MT of Ammonia. Payback period 2-3 years.

AN-Melt- Setting up of new plant with capacity of 425 MTPD at an estimated project cost of INR 1800 Mn. Payback period - 3-4 years.

Scaled up production of existing An-Melt plant from 1.4 LMT to 1.90 LMT.

Key Highlights



Marketing Initiatives

To broaden the reach to Farmers, RCF is setting up Model Retail Shops "Kisan Suvidha Kendra". The Company has set-up 150 centers.` RCF is also using community radio services of Krishi Vigyan Kendra (KVK) for telecasting farmers education programs.

Plant for increased usage of digital technology to reachout to farmers through Mobile App, Facebook, Twitter, Instagram and YouTube Channel under the name of "RCF Kisan Manch".

Farmer reach through various farm extension activities like field Demonstration, farm magazine - Shetipatrika, celebrating soil testing days etc.

Experienced Senior Management Team with Strong Gol Parentage

Pan India Network Backed by Strong Brand Equity

Table of Content

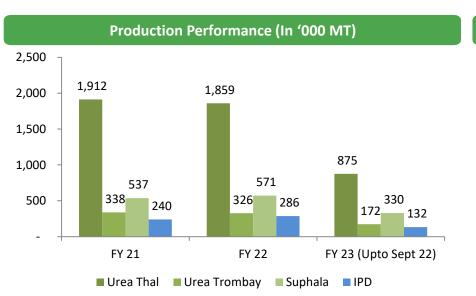


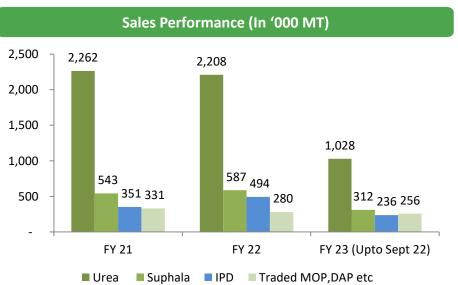
- 1 Company Snapshot
- 2 Industry Overview
- 3 Key Highlights
- 4 Financial Highlights

Performance Highlights FY 2023 (6M)



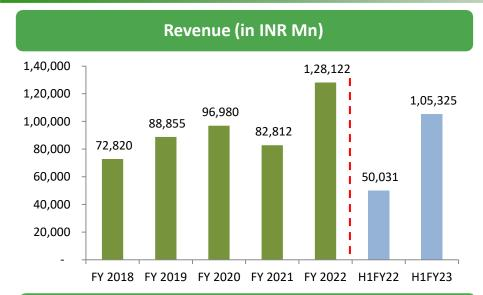
- RCFL achieved fertilizer sales volume of 15.96 lakh MT during 6M FY 2023 as compared to 14.66 lakh MT during the corresponding period of previous year
- Total sale of manufactured fertilizers during 6M FY 2023 was 13.40 lakh MT Vs. 13.12 lakh MT during the previous year.
- The company produced 10.47 lakh MT of Urea & 3.30 lakh MT of Suphala 15:15:15, during 6 M ended FY 2023 as compared to 10.34 lakh MT of Urea & 2.52 lakh MT of Suphala15:15:15 produced during the corresponding period of previous year.
- > During the 6M ended of FY 2023, Company scaled up its industrial products operations and achieved higher sales of AN Melt (CY 0.89 lakh MT, PY 0.83 lakh MT).



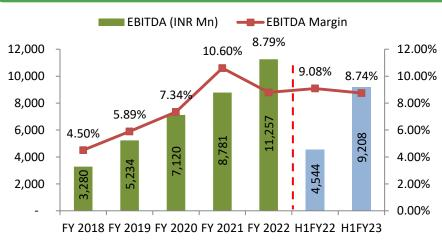


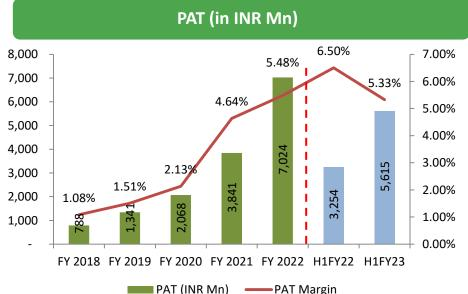
Financial Performance Highlights



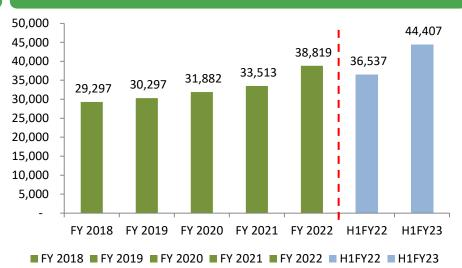


EBITDA (in INR Mn)









Financial Performance Highlights



Particulars (In INR Mn)	FY 2018	FY 2019	FY 2020	FY 2021	FY 2022	FY 2022 H1	FY 2023 H1
Net sales	72,820	88,855	96,980	82,812	1,28,122	50,031	1,05,325
Operating expenses	70,152	84,418	91,095	75,297	1,18,229	46,097	96,942
EBITDA	3,280	5,234	7,120	8,781	11,257	4,544	9,208
EBITDA Margin	4.50%	5.89%	7.34%	10.60%	8.79%	9.08%	8.74%
Depreciation	1,370	1,557	1,710	1,753	1,836	911	1,016
EBIT	1,909	3,677	5,409	7,028	9,422	3,633	8,191
Interest paid	626	1,559	2,378	1,796	1,259	475	1,091
Other income	612	797	1,292	1,266	1,365	610	825
Pre-tax profit	1,282	2,302	2,019	5,301	9,419	4,394	7,190
Тах	494	961	52	1,460	2,396	1,140	1,575
Exceptional items	1	(234)	1,002	47	(1,276)	(1,274)	-
Adjusted net profit	788	1,341	2,068	3,841	7,024	3,254	5,615
Pat Margin (%)	1.08%	1.50%	2.13%	4.64%	5.48%	6.50%	5.33%
EPS (Rs)	1.43	2.43	3.75	6.96	12.73	5.9	10.18
Networth	29,297	30,297	31,882	33,513	38,819	36,537	44,407
RONW%	2.69	4.43	6.49	11.46	18.09	8.9	12.64
Total Debt	12,547	33,106	48,138	20,668	29,682	18,094	30,688
Debt/Equity	0.43	1.09	1.51	0.62	0.76	0.50	0.69

THANK YOU

