

SAHYADRI INDUSTRIES LIMITED

RGD OFF: 39/D, Gultekdi, J.N. Road, Pune 411037

Maharashtra, India

T: +91 20 26444625/26/27 F: +91 20 26458888 E: info@silworld.in W: www.silworld.in

CIN: L26956PN1994PLC078941

SIL/CS/2020-21 08th February, 2021

To,
The Listing Manager,
BSE Limited
Department of Corporate Services
P. J. Towers, Dalal Street,
Mumbai – 400001

Scrip Code: 532841

Sub: Disclosure under Regulation 30 of the SEBI (Listing Obligations and Disclosure Requirements)

Regulations, 2015: Investor Presentation

Dear Sir/Madam,

Please find attached herewith Investors Presentation for the Quarter ended on December 31st, 2020.

Please take on record.

Thanking you,

YOURS FAITHFULLY,
FOR SAHYADRI INDUSTRIES LIMITED

SHRIKANT JOSHI COMPANY SECRETARY & COMPLIANCE OFFICER M. NO: A47346.





Sahyadri Industries Limited

QUARTER 3 F.Y. 2020-21

Investor Presentation

DISCLAIMER



- This presentation may contain certain forward-looking statements relating to Sahyadri Industries Limited ("SIL", or "Company") and its future business, development and economic performance. Such forward looking statements are not guarantees of future performance and are subject to the known and unknown risks ,uncertainties created by Covid 19 and, as the case may be. Such forward-looking statements are not guarantees of future performance and are subject to known and unknown risks, uncertainties and assumptions that are difficult to predict. These risks and uncertainties include, but are not limited to (1) competitive pressures; (2) legislative and regulatory developments; (3) global, macroeconomic and political trends; (4) fluctuations in currency exchange rates and general financial market conditions; (5) delay or inability in obtaining approvals from authorities; (6) technical developments; (7) litigation; (8) adverse publicity and news coverage, which could cause actual development and results to differ materially from the statements made in this presentation. Company assumes no obligation to update or alter forward-looking statements whether as a result of new information, future events or otherwise. Any forward-looking statements and projections made by third parties included in this presentation are not adopted by the Company and the Company is not responsible for such third party statements and projections.
- This presentation has been prepared by the Company based on information and data which the Company considers reliable, but the Company makes no representation or warranty, express or implied, whatsoever, and no reliance shall be placed on, the truth, accuracy, completeness, fairness and reasonableness of the contents of this presentation. This presentation may not be all inclusive and may not contain all of the information that you may consider material. Any liability in respect of the contents of or any omission from, this presentation is expressly excluded.
- This presentation and its contents are confidential and should not be distributed, published or reproduced, in whole or in part, or disclosed by recipients directly or indirectly to any other person.






COMPANY OVERVIEW

- A flagship company of The Patel Group, Pune (Maharashtra, India).
- Well known for its Swastik brand of Fibre Cement Roofing Sheets, EcoPro Multi use Fibre Cement Boards
 & Cemply Flat Sheets.
- An ISO 9001: 2015, OSAS 14001:2004 Certified, CE & GreenPro certified and Listed company on Bombay Stock Exchange.
- A Leading player in the building material.



Product Platforms



















ECOPRO





IT'S ECONOMICAL,
IT'S SUSTAINABLE,
IT'S EASY TO INSTALL,
IT'S STRONG,
IT'S LIGHT.
IT'S THE FUTURE!





Asbestos Free



Fits any Edge, Corner



Lightweight



*Tested: Absorbs less than 25% water when immersed for 24 hours



Termite Resistant



Cool, Comfortable Living




* +10 Mpa (Modulus of rupture)



Fire Resistant & Non Combustible * Rated Class-0 as per ASTM E84-12b, BS 476 Part 4 1970.

Swastik Roof Sheets





- Swastik Roofing sheets are made from a quality blend of Fibre and Portland Cement.
- Our roofs are durable, non-corrosive, fire-resistant and can also withstand extreme weather conditions.
- Swastik roofing sheets are available in 6mm Thickness and length available in meter is 1.5,1.75, 2.0,2.25,2.5,2.75, 3.0

Cemply Flat Sheets





- Cemply flat sheets are manufactured as per the latest IS-2096-1992 Specifications. Our Cemply flat sheets are suitable for application areas like furniture, side panelling, false ceiling etc.
- Cemply flat sheets are available in 4,6,8,10,12,14,16,18 mm thickness, Standard size available in feet.

$$(8'*4'), (6'*4'), (4'*4')$$

EcoPro S3 House





EcoPro S3 House-An answer to the country's future construction needs

- Less Wastage, Less time in designing, Erecting.
- Light in weight compared to conventional structures.
- Good thermal insulating
- Resistant to Water, Fire, Chemicals and Ingress of rainwater.

Key Highlights of Q-3 & Nine Months Ended of F.Y. 2020-21



- Building Material segment grew with a percentage 51.70% in quantum and 70.43% in values and profits by 228.92% during the third quarter.
- For nine months ended as on 31 st December 2020, building material segment has achieved growth 62.73% in revenue and 210.14% growth in Profit.
- Building Material segment is able to maintain its profit of Rs. 12.68 CR, which
 was Rs.13.04 CR during the immediate previous quarter. However overall profit
 reduced on account of lower income from Power Generation segment and from
 other income.

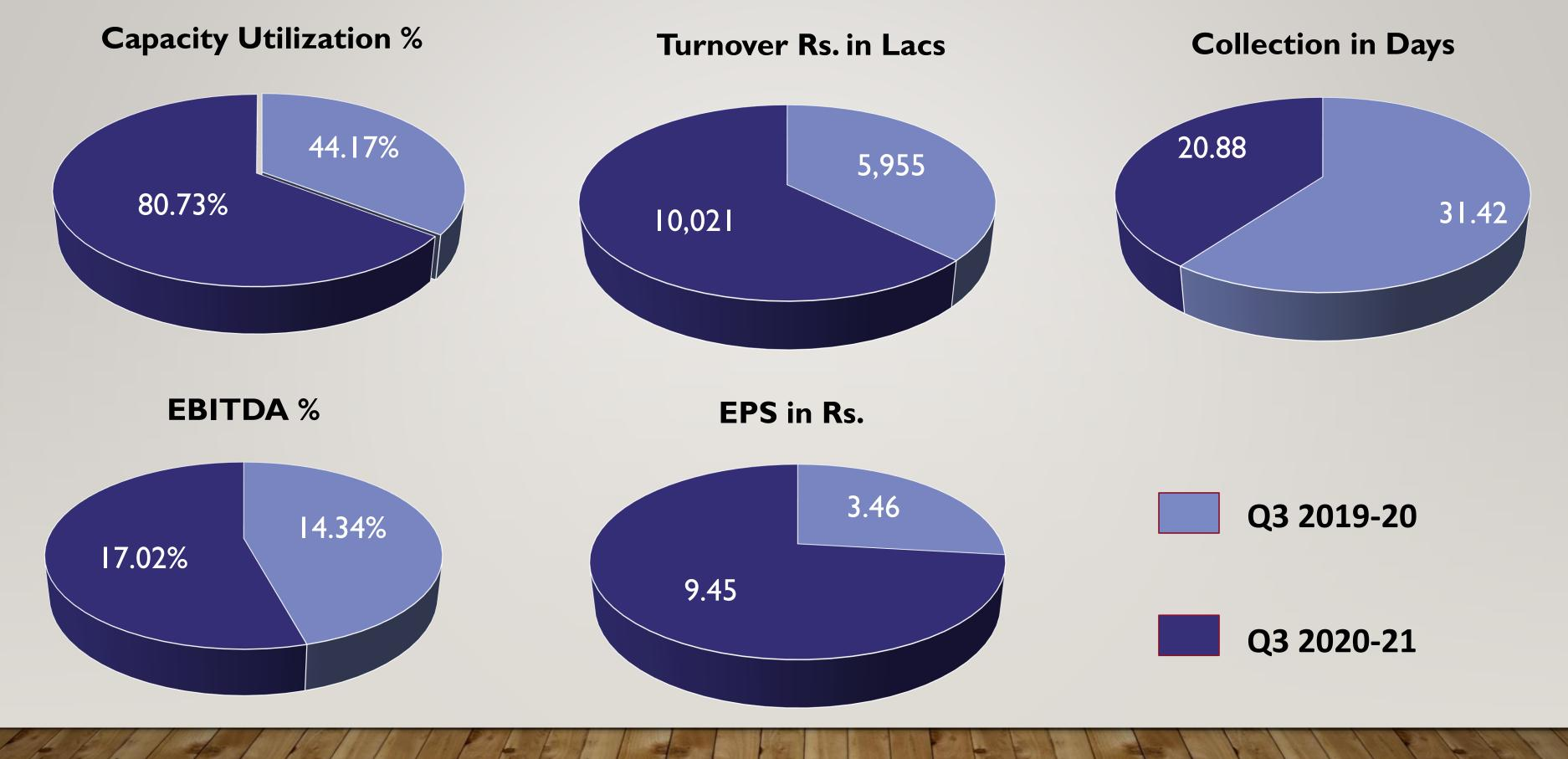
Key Highlights of Q-3 & Nine Months Ended of F.Y. 2020-21



- Company is planning to expand Asbestos Flat Sheets and Non-Asbestos Flat Sheets manufacturing facilities by putting a new production line at Perundurai plant of 72000 MT p.a. capacity. Expected cost of expansion is INR 80 Crores and would be funded by debts and internal accruals.
- Your Company is having surplus funds and will be continuing to invest into Mutual Funds to take care of any future eventuality.

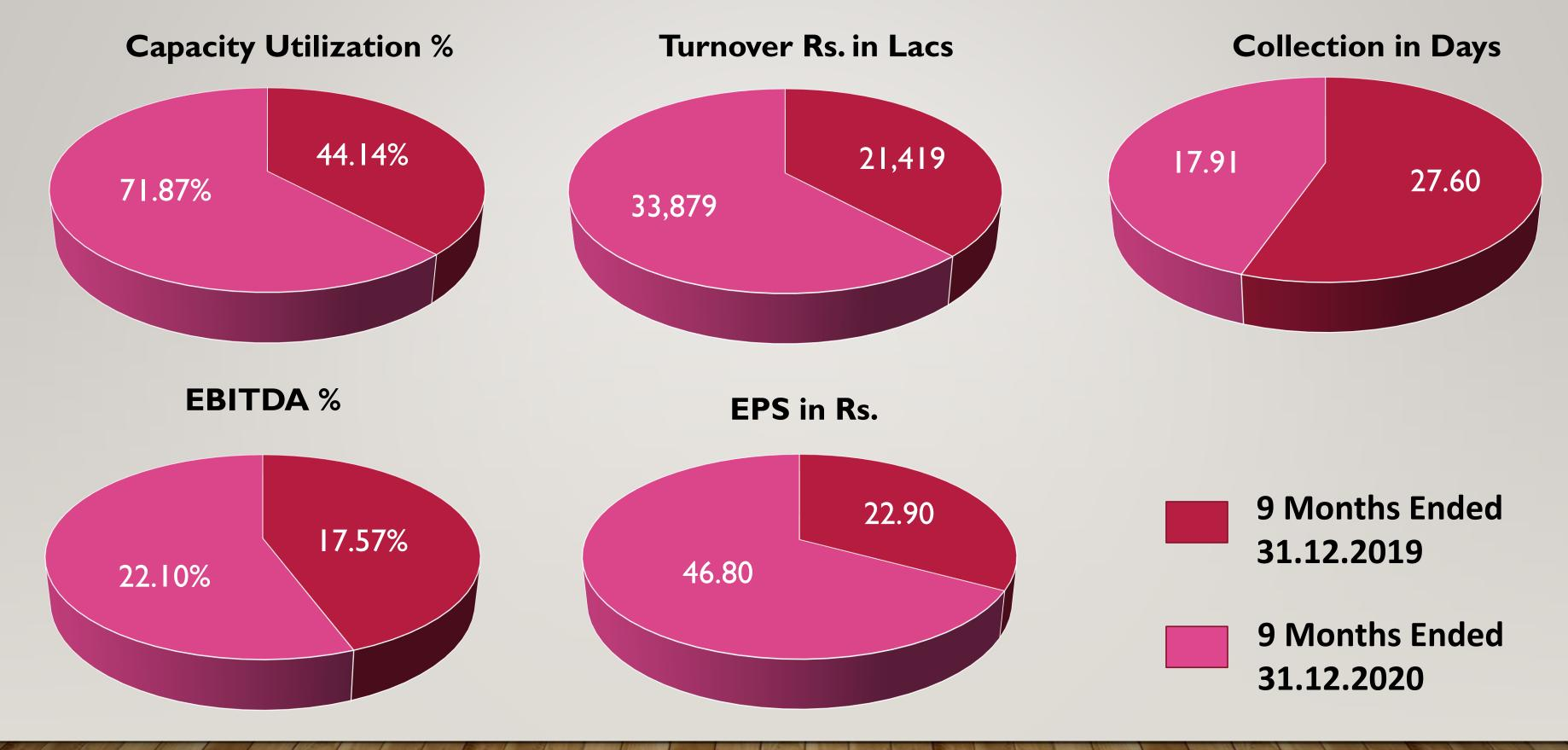
Key Performance Indicators for Quarter-3





Key Performance Indicators for Nine Months Ended





Quarterly Financial Results

SAHYADRI Indian. Innovative. Iconic

(Rs. in Lacs)

Sr. No.	Particulars	Q3 2019-20	Q3 2020-21	9 Months Ended 31.12.2019	9 Months Ended 31.12.2020	Yr 2019-20
1	Revenue from operations	5,955.48	10,021.31	21,418.95	33,878.51	28,413.21
2	EBIDTA	854.25	1,705.70	3,763.03	7,487.14	4,806.20
3	Depreciation	357.93	343.12	1,063.80	1,046.52	1,434.34
4	Finance Cost	148.94	118.66	400.62	366.14	543.47
5	Total Comprehensive Income Before Tax	387.79	1,224.51	2,278.56	6,052.49	2,802.51
6	Exceptional Item- Income / (Expenses)	0.00	0.00	0.00	0.00	0.00
7	Total Comprehensive Income after Exceptional item	387.79	1,224.51	2,278.56	6,052.49	2,802.51
8	Tax Expenses *	28.47	334.82	102.89	1,593.56	163.44
9	Total Comprehensive Income After Tax	359.33	889.69	2,175.68	4,458.93	2,639.07
10	Net Profit after tax	330.69	903.45	2,189.88	4,474.52	2,657.41
11	EPS	3.46	9.45	22.90	46.80	27.79

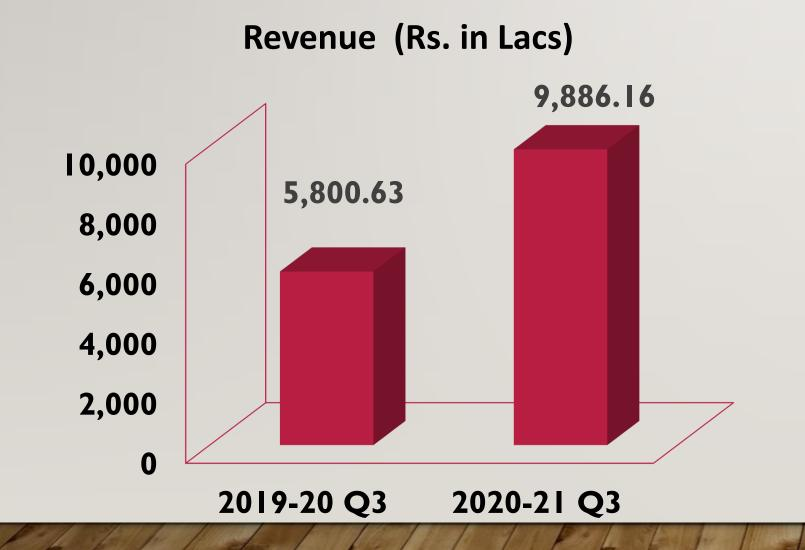
^{*} Tax expense for Yr 2019-20 reduced due to Deferred Tax and income tax credit of previous yrs of both totaling Rs. 574.75 lacs

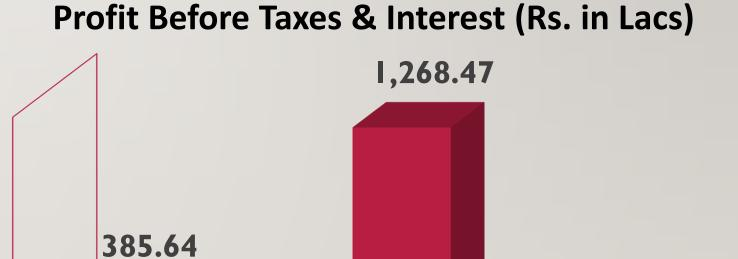
BUILDING MATERIAL SEGMENT – REVENUE AND PBIT



Building Material	2019-20 Q3	2020-21 Q3
Revenue (Rs. in Lacs)	5,800.63	9,886.16
Profit Before Taxes & Interest (Rs. in Lacs)	385.64	1,268.47

2019-20 Q3





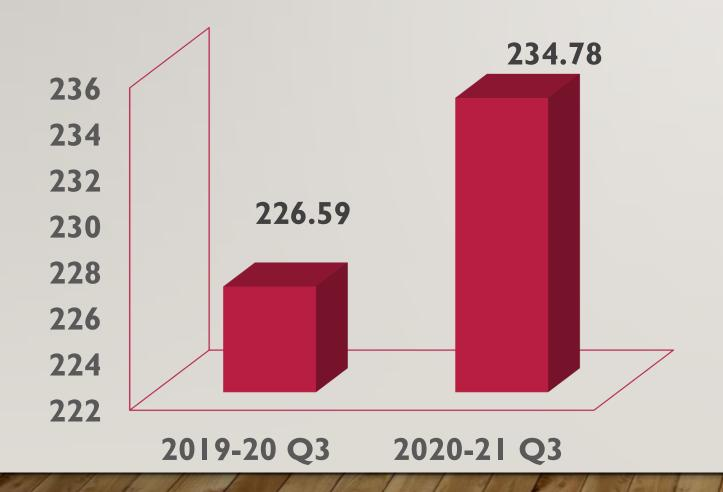
2020-21 Q3

POWER GENERATION SEGMENT – REVENUE AND PBIT

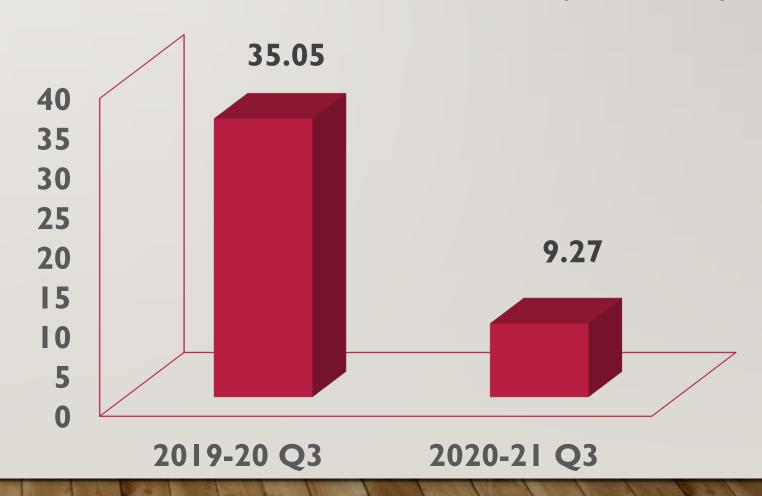


POWER GENERATION	2019-20 Q3	2020-21 Q3
Revenue (Rs.in Lacs)	226.59	234.78
Profit Before Taxes Interest (Rs.in Lacs)	35.05	9.27

Revenue (Rs.in Lacs)

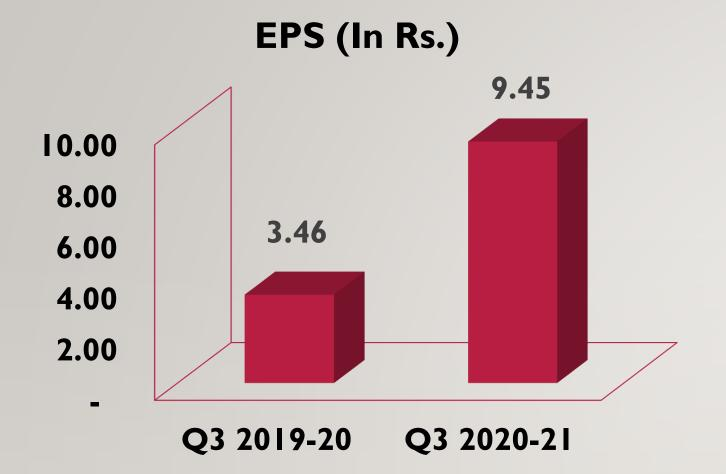


Profit Before Taxes Interest (Rs.in Lacs)

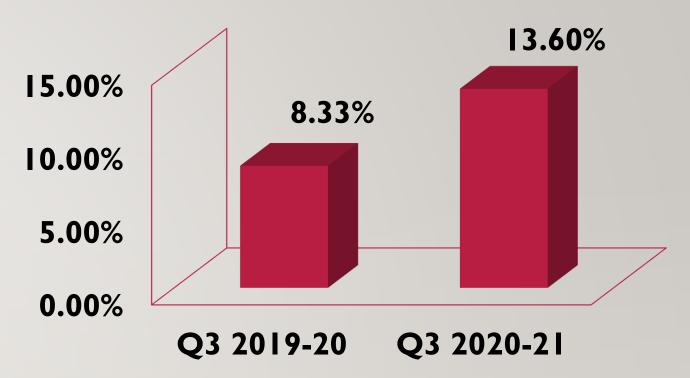


QUARTERLY RATIOS

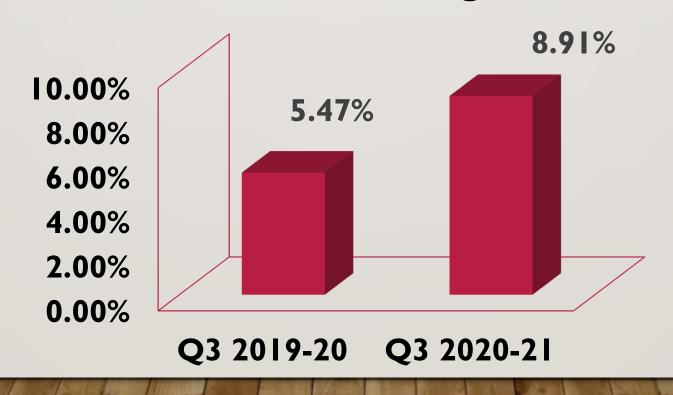




Operating Profit Margin %



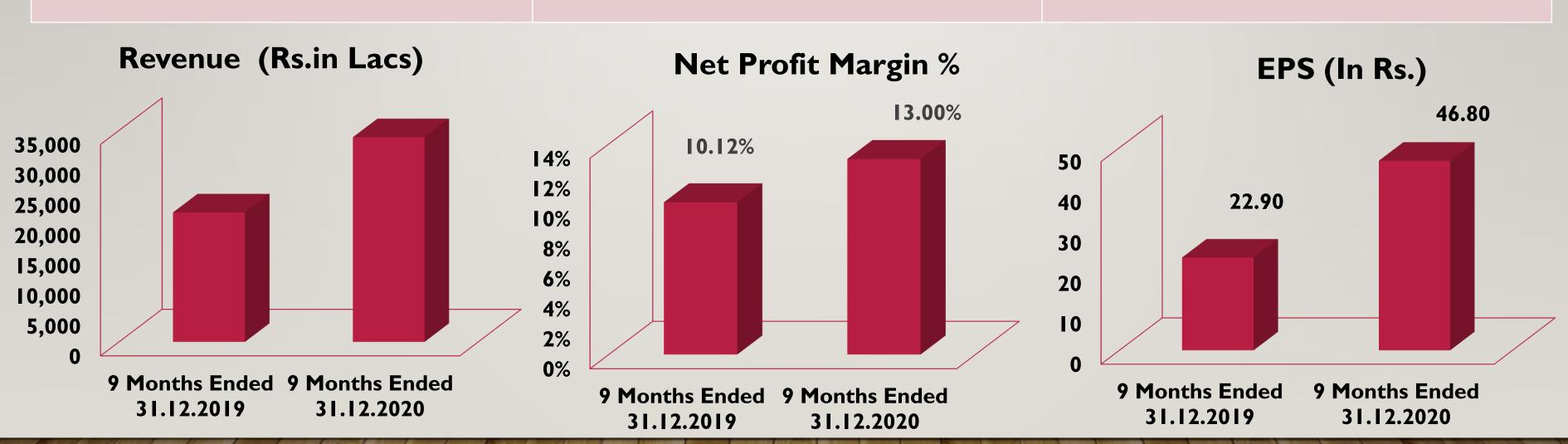
Net Profit Margin %



NINE MONTHS ENDED RESULT - REVENUE, NET PROFIT % AND EPS



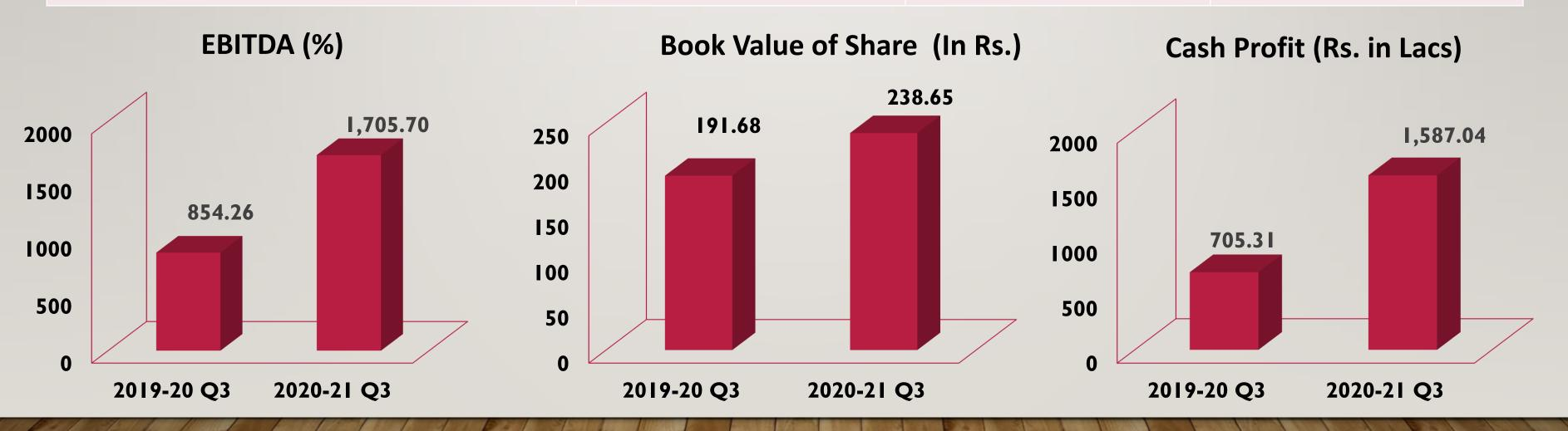
PARTICULARS	9 Months Ended 31.12.2019	9 Months Ended 31.12.2020
Revenue (Rs.in Lacs)	21,418.95	33,878.51
Net Profit Margin %	10.12%	13.00%
EPS (In Rs.)	22.90	46.80



KEY FINANCIAL INDICATORS - QUARTERLY



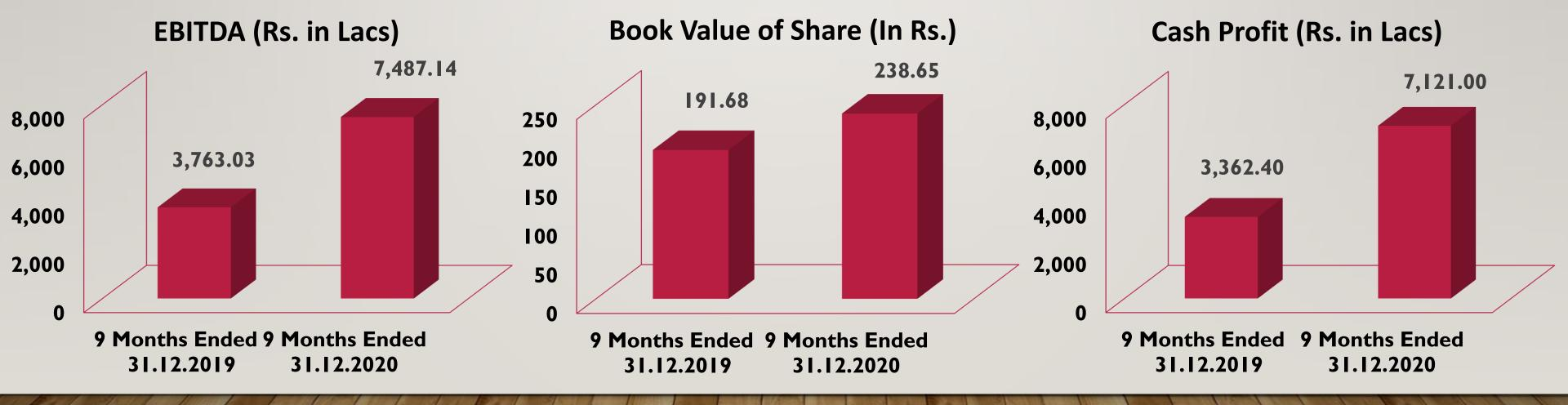
Particulars	2019-20 Q3	2020-21 Q3	2019-20 Yr.
EBITDA (Rs. in Lacs)	854.26	1,705.70	4,806.20
EBITDA (%)	14.34%	17.02%	16.92%
Book Value of Share (In Rs.)	191.68	238.65	193.51
Cash Profit (Rs. in Lacs)	705.3 I	1,587.04	4,262.73



KEY FINANCIAL INDICATORS – NINE MONTHS



Particulars	9 Months Ended 31.12.2019	9 Months Ended 31.12.2020
EBITDA (Rs. in Lacs)	3,763.03	7,487.14
EBITDA (%)	17.57%	22.10%
Book Value of Share (In Rs.)	191.68	238.65
Cash Profit (Rs. in Lacs)	3,362.40	7,121.00





Contact Details

Sahyadri Industries Limited

39/D, Gultekdi, J.N.Road, Pune-411037 Contact No.020-2644 4625/26/27,

Email: info@silworld.in

Website: www.silworld.in