

MINDA CORPORATION LIMITED (Group Corporate Office)

May 22, 2024

The Officer-In-Charge (Listing)
Listing Department
National Stock Exchange of India Ltd.,
Exchange Plaza, Bandra Kurla Complex,
Bandra (East),

Mumbai - 400 051

Scrip Code: MINDACORP

Head - Listing Operations, BSE Limited, P.J. Towers, Dalal Street, Fort, Mumbai – 400 001

Scrip Code: 538962

<u>Sub:</u> <u>Earnings Presentation on the Audited Financial Results for Quarter and year ended</u> March 31, 2024

Dear Sir/Madam,

Pursuant to Regulation 30 read with Schedule-III (Part A), please find enclosed herewith the Earnings Presentation on the audited Financial Results for Quarter and year ended March 31, 2024.

Thanking you,

For Minda Corporation Limited

Pardeep Mann Company Secretary Membership No. A13371

Enclose as above:

Minda Corporation Limited (Group Corporate Office)

CIN: L74899DL1985PLC020401

D-6-11, Sector 59, Noida — 201301, U.P., India Tel: +91-120-4787100; Fax: +91-120-4787201

Registered Office: A-15, Ashok Vihar, Phase-I, Delhi-110052

Website: www.sparkminda.com; Email: investor@mindacorporation.com











EARNINGS PRESENTATION

May 2024



Adding Differentiating Value to the Auto Sector





CONTENTS



Company Overview



Q4 & FY24 – Financial & Other Highlights



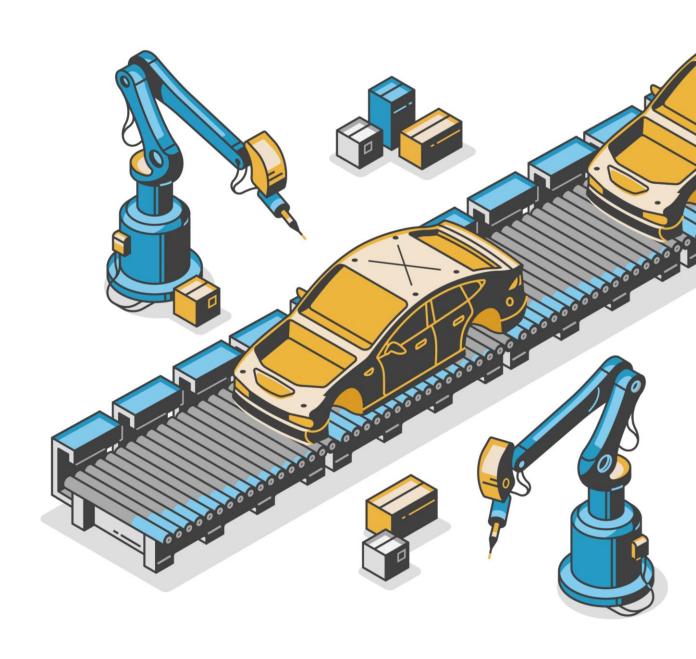
Investment Theme



Strategic Pillars of Growth



ESG, CSR and Awards





One of India's Leading Automotive Component Company



(INR Cr)





Vehicle access



Electrical Distribution System



Light Weighting & Plastics



Driver Information System



EV System & Electronics

Key Customers

Ashok Leyland, Bajaj Auto, Borgwarner, BRP, Brembo CNH, Cummins, Delphi, Escorts, Garrett, HMC, HMSI, Hyundai, Kia, KTM, Kubota, JCB, Mahindra, Maruti Suzuki, Piaggio, Polaris, Renault Nissan, Suzuki Motorcycle, Tata Motors, TVS Motor, VECV, Yamaha Motor, UD Trucks, Stellantis,

22 Motor, Ampere, Ather, Hero Electric, OLA Electric, Polarity, Revolt, Sun Mobility Triumph, Vinfast

Manufacturing Facilities



26 Manufacturing facilities in India strategically located across all Indian automotive clusters + 2 Manufacturing facilities in SE

+ 2 Manufacturing facilities in SE
Asia providing support to OEMs

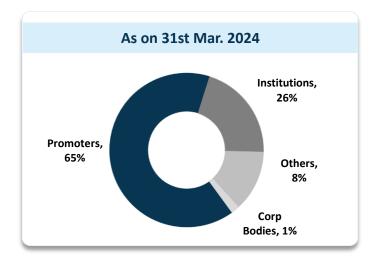
17,000+ Workforce 9 Partnerships

R&D Capabilities

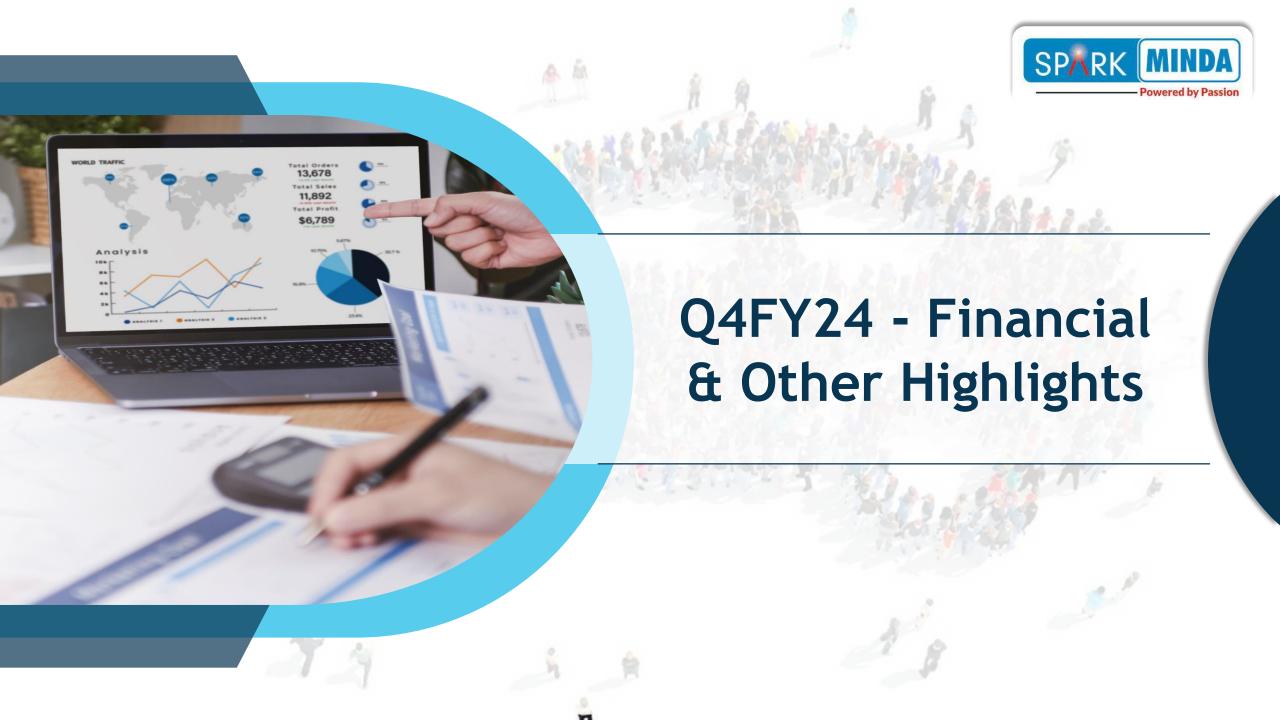


Advanced Engineering Centre of
Electronics & Mechatronics in Pune
(SMIT) and multiple specialized
R&D Centre across India

| | | | | • • |
|-------------------|-------|-------|-------|-------|
| Particulars | FY21 | FY22 | FY23 | FY24 |
| Revenue | 2,368 | 2,976 | 4,300 | 4,651 |
| EBITDA | 217 | 295 | 461 | 514 |
| Margin% | 9.2% | 9.9% | 10.7% | 11.1% |
| Normalized PAT | 53 | 137 | 219 | 227 |
| Margin% | 2.2% | 4.6% | 5.1% | 4.9% |

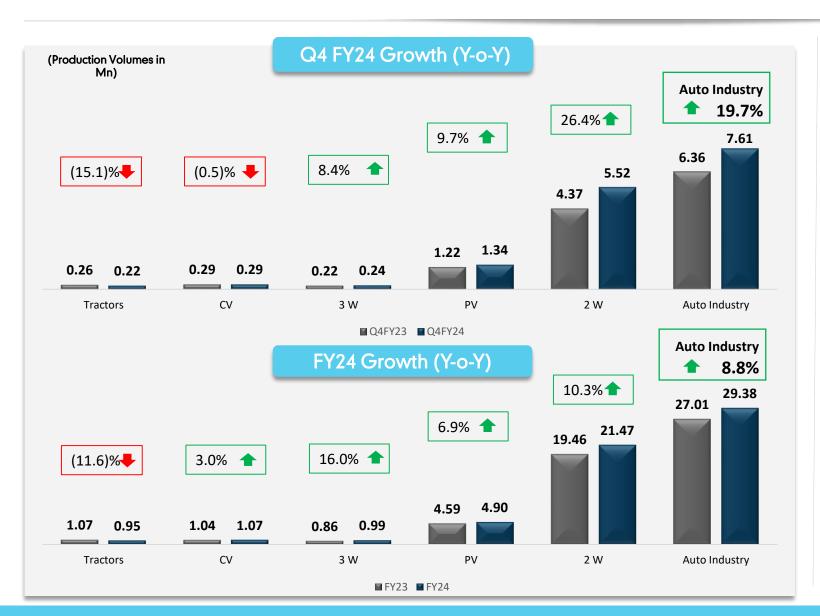


Diversified product portfolio, global customers, strong manufacturing and advanced R&D with six decades of automotive experience



Indian Automotive Industry Performance - Q4 and FY2024





Commentary

- In the two-wheeler segment volume growth was driven by consistent demand in domestic market and continued demand for entry level motorcycles
- Growth in PV volumes was driven by mainly due to consistent saliency in SUVs and new launches.
- 3W volume remained in growth trajectory, however, the pace of growth seems to have moderated due to the high base effect
- CV volume declined on YOY owing to slower implementation of government projects ahead of elections and high base. Volumes grew on QoQ mainly due to seasonality and some pre-buying ahead of price hikes
- Tractor industry volume declined due to erratic monsoon and low water reservoir levels affected agricultural sentiments in central and southern regions dampening the overall sales

Upcoming Monsoon season, festive season, stable pricing environment across segments, improving sentiments in rural and urban markets will drive the growth in FY25

Highlights of Q4 & FY24 Performance



Q4 FY2024

D24 FY2024

Highest ever quarterly revenue of Rs 1,215 Cr growth by 13.1% YoY



Revenue growth of 8.2% YoY despite challenging macro-economic scenario

Highest ever quarterly EBITDA of INR 139 Cr with EBITDA margin of 11.4%, growth of 52 bps YoY



Highest ever annual EBITDA Margin of 11.1%, growth of 33 bps YoY

Total Lifetime Order Book booked stood at ~2,000 Cr Exports constituting more than 30% of the orders win



Total Lifetime Order Book exceeded 10,000 Cr, with EV constituting more than 30% of the orders win

Net Debt decreased by INR 235 Cr, lowering the Net Debt Ratio to 0.08x from 0.25x



2 New strategic partnership, for Automotive Sunroof, Power Lift Gate and Smart Vehicle Access System

Enhanced the production capabilities and capacities at Wiring Harness and Die Casting divisions



26 New Patents filed, taking the total patents filed to 270+. Company received 69 grants during FY 24, the highest ever in one Financial year.

7 of 27

Superior Financial Performance





Consolidated Performance - Q4 & FY2024



| Particulars (Rs. Crores) | Q4FY24 | Q4FY23 | Y-o-Y (%) | Q3FY24 | Q-o-Q (%) | FY24 | FY23 | Y-o-Y (%) |
|-----------------------------------|--------|--------|-----------|--------|-----------|-------|-------|-----------|
| Operating Revenue | 1,215 | 1,075 | 13.1% | 1,166 | 4.2% | 4,651 | 4,300 | 8.2% |
| | | | | | | | | |
| EBITDA | 139 | 117 | 18.5% | 130 | 6.7% | 514 | 461 | 11.5% |
| Margin (%) | 11.4% | 10.9% | 52 bps | 11.1% | 26 bps | 11.1% | 10.7% | 33 bps |
| | | | | | | | | |
| Profit Before Tax (PBT) | 92 | 69 | 33.9% | 76 | 21.7% | 308 | 298 | 3.4% |
| Margin (%) | 7.5% | 6.4% | 114 bps | 6.5% | 104 bps | 6.6% | 6.9% | (31) bps |
| | | | | | | | | |
| Reported Profit After Tax (PAT) | 71 | 122 | (42.0)% | 52 | 34.8% | 227 | 285 | (20.1)% |
| Margin (%) | 5.8% | 11.3% | (555) bps | 4.5% | 128 bps | 4.9% | 6.6% | (172) bps |
| | | | | | | | | |
| Normalized Profit After Tax (PAT) | 71 | 56 | 26.3% | 52 | 34.8% | 227 | 219 | 4.0% |
| Margin (%) | 5.8% | 5.2% | 58 bps | 4.5% | 128 bps | 4.9% | 5.1% | (19) bps |

Q4 FY2024 - Consolidated Revenue of Rs. 1,215 crores for the quarter up by 13.1% YoY

- On the domestic front Minda Corp. grew by 20% led by strong industry growth
- However, growth was partially offset by subdued exports and lower demand in ASEAN Market

Highest ever EBITDA Margin of 11.4% in Q4 FY24:

• Delivering margins on the back of increasing efficiencies via low cost automation and component localization initiatives

Board of Directors declared Final Dividend of 45% i.e. INR 0.90 per Equity Share

Consolidated Leverage Position - FY2024

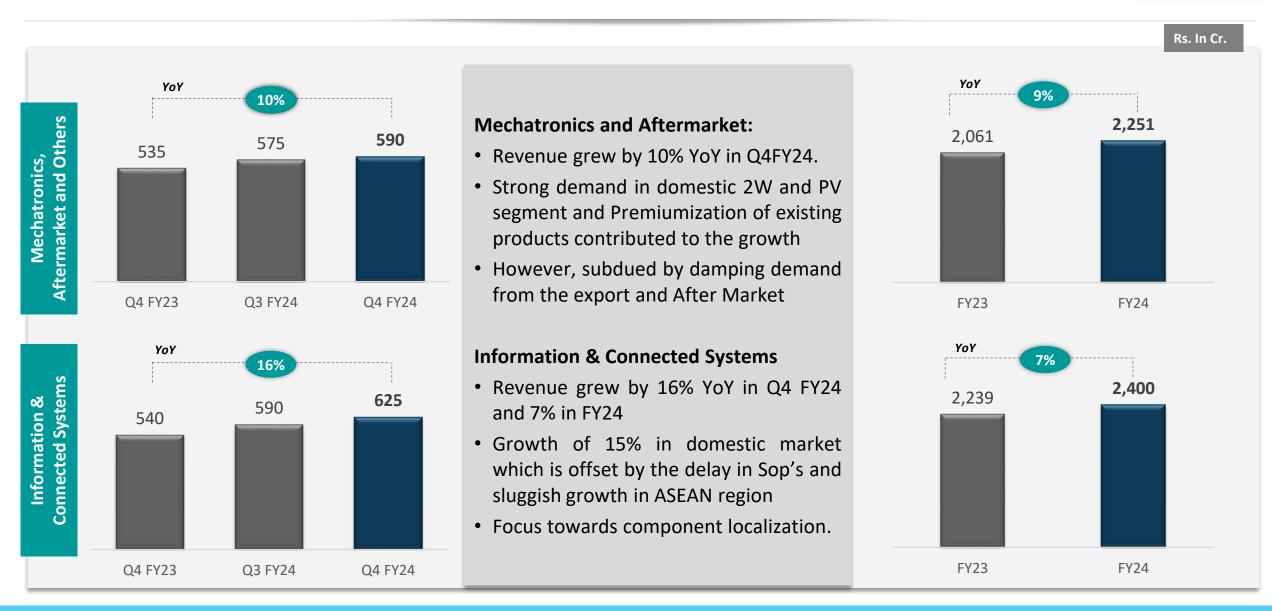


| Particulars (Rs. Cr) | Mar 31 st , 2023 | Mar 31 st , 2024 | |
|-------------------------------|-----------------------------|-----------------------------|--|
| Net Worth | 1,591 | 1,981 | |
| Long Term Borrowings | 235 | 203 | |
| Short Term Borrowings | 318 | 145 | |
| Gross Debt | 553 | 348 | |
| Less: Cash & Cash Equivalents | 162 | 192 | |
| Net Debt | 391 | 156 | |
| Net Debt / Net Worth | 0.25x | 0.08x | |
| Capital Employed | 1,530 | 1,789 | |
| ROCE | 20.8% | 20.0% | |

| | Instrument | Rating | |
|--------------------------|--|--------------------------|--|
| India Datings & Dasaarah | Term Loan | IND AA- / Positive | |
| India Ratings & Research | Working capital limits (Fund-based and Non-fund-based) | IND AA-/Positive/IND A1+ | |
| CRISIL | Long Term | CRISIL AA-/Stable | |
| | Short Term | CRISIL A1+ | |

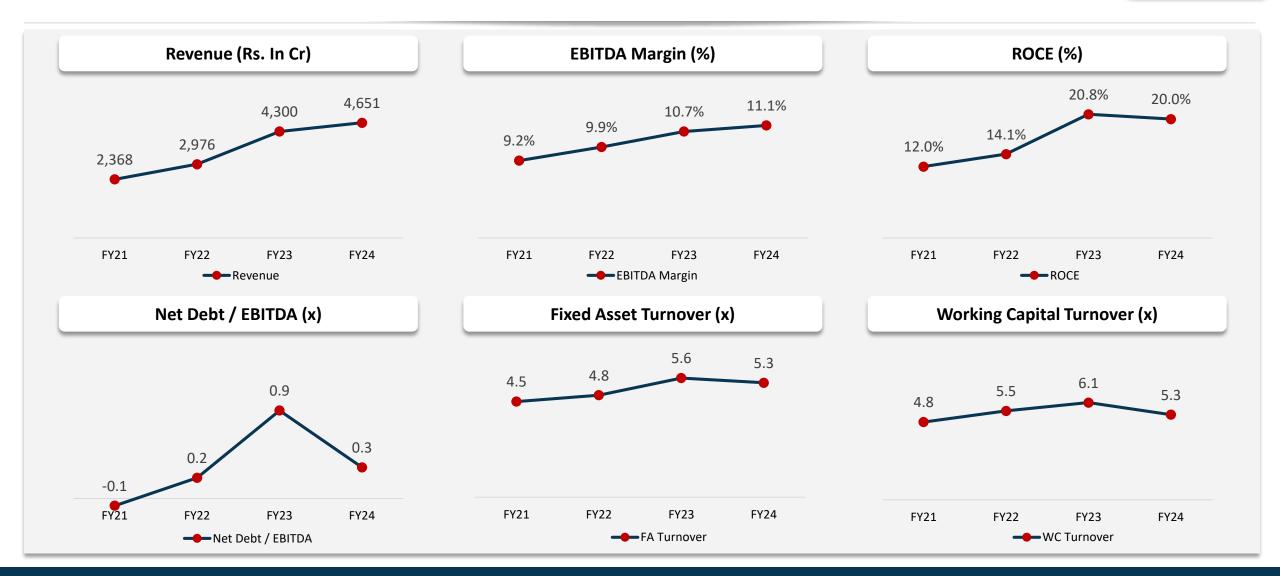
Business Verticals Performance - Q4 & FY2024





Key Financial Metrics

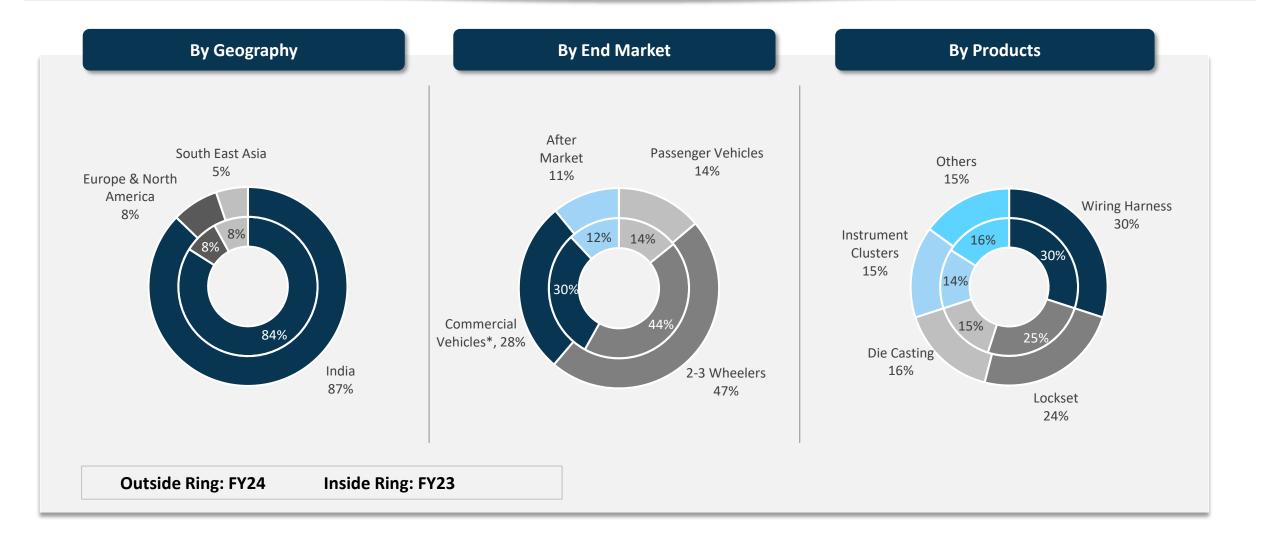




Minda Corp registered a Revenue CAGR of 25.2%, underscoring our dedication to consistent growth

Truly Diversified Revenue Model





www.sparkminda.com 13 of 27



Strategic Pillars of Growth



Strategic Pillars of Growth

Focus on Enhancing the Core

Safety Security System | Wiring Harness | Instrument Cluster | Die Casting



Innovation and Technology

In House R&D | JV's with Global Players



Electric Vehicle Growth Opportunity

EV Agnostic Products | Increase Content Per Vehicle



Strengthening Passenger Vehicle Offerings

Control Systems | Sensors | Interior Solutions



Outcome

- ✓ Transform and become **complete solution provider and partner** of OEM's
- ✓ Cost leadership in manufacturing and Thought leadership position in Technology
- ✓ **Premiumization and product innovation** in all business segments to drive content per vehicle
- ✓ Deliver better than industry growth and continue to improve margin profile

Engineering Capabilities - Securing the future through Innovation





700+

Engineering Headcount



270+

Total IPs / Patents Filed



3%

R&D Spend / Revenue



2 Advanced Technical Centres

9 Engineering Centres

Spark Minda Technical Centre, Pune & Bangalore



E&E, WH Connection Systems & digitization



100+ Engineers | WH Design | E&E Architecture



140+ Engineers | Digital Clusters / Connected Mobility

Power Electronics & Vehicle Access



40+ Engineers | Power Electronics | ADAS



120+ Engineers | Vehicle Access solutions

Engineering Capabilities

Electronics Hardware





Embedded Software





Testing, HIL, SIL, EMI/EMC, CAE





Mechatronics Engineering





Transforming Current Business Lines as per Technology Trends







Wiring Harness & **Connectors**



Clusters, ADAS & Sensors



Light weight die casting & interior plastic



EV Power Electronics



Intelligent & Smart



Smart PEPS



Powered Lift Gate System



Flush Door Systems

Cyber Security & E/E Architecture

Electrical Distribution Systems



PDU & BDU **EV HV Wiring Harness**





Smart Junction Box

EV HV Connection System

Connected & Safe Mobility





Telematics

Large size TFT & Conn.Clusters



Sensors for Safety, ADAS and EVs

ADAS Systems

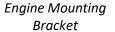
Light weighting & Plastic solution














Centre

Console

Battery Tray

EV Drive Train





Motor & Motor Controller system





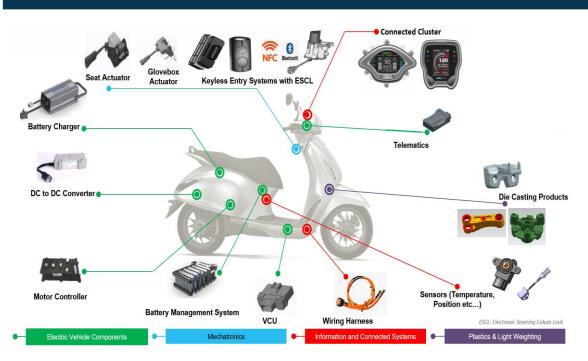
Onboard Chargers

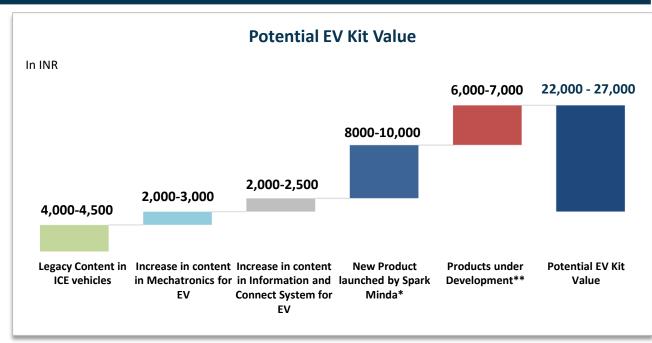
DC-DC Converter

Minda Corp is well Poised to Capture the EV Trend



Most of our Products are Electric Vehicle Agnostic













































Board of Directors

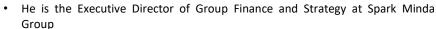




Mr. Ashok Minda
Chairman & GCEO

- Mr. Ashok Minda brings more than 38 years of expertise in the automotive component sector
- As a visionary, he created a sustainable and humanity driven business of future and made Spark Minda life time partners with its customers
- He has an excellent record of collaborations with key global auto component companies from the United States, Germany, Japan, and France. Mr. Minda has also been instrumental in the development of greenfield projects in Indonesia, Vietnam, and various parts of India to create smart mobility solutions





- Aakash Minda graduated with honours from the Cox School of Business in France and the Indian School of Business
- With strong business aacumen, he led various important function such as Group Marketing, Strategy and Finance



Mr. N. K Modi Executive Director

- Mr. Modi holds a Company Secretary and Chartered Accountant
- He holds more than 34 years of overall experience in automotive sector
- He led multiple critical businesses at Minda Corp for the past 25 years creating meaningful value for customers



- Ex. Chief Executive Officer, Country Head & M&A head, SBI Capital Markets
- Presently on the Board of Cadila Pharmaceuticals, Manappuram Home Finance Limited, Moneyline Credit Limited, Avaali Solutions Private Limited, MIL etc



Mr. Ashok Kumar Jha Independent Director

- Ex. IAS officer, holding crucial positions in India's State & Central Government Ex-Finance Secretary, GOI
- A renowned expert in handling policy issues of key ministries. Presently,
 On the Board of Setco Automotive. Xpro India



Mr. Gajanan V. Gandhe Independent Director

- Master of Business Administration from Oakland University and Master of Science in Engineering Mechanics from Virginia Tech
- He holds more than 34 years of experience in the automotive industry in the U.S, India and China



Mr. Ravi Sud Independent Director

- Mr. Ravi Sud holds an MBA from IIM Ahmedabad. Additionally, he is FCS and AICWA certified
- He holds over 40 years of experience working in the automotive industry with expertise in strategy and financial management



Leadership Team





Ashok Minda

Chairman & GCEO

Over 38 years of expertise in the automotive component sector



Sumit Doseja

CEO, SSD

Over 27 years of experience in Auto Component Industry



Ashim Vohra

CEO, Die Casting Division

30+ years of experience in Auto Component Industry



Deepak Arora

CEO, Wiring Hareness
Division

26+ years of experience in electronics & semiconductors Industry



N. K. Modi

ED & CEO – MCL SMAD & Uzbekistan business

35 years of experience in Auto Component Industry



Arun Nagpal

CEO, Aftermarket

30+ years of experience in the Auto & Electronics Industry



Vinod Raheja

Group Chief Finance Officer

Over 30 years of global experience as CFO in pharmaceuticals and industrial manufacturing



Neeraj Sharma

Group Marketing Head

30 years in India and overseas with OEMs and Auto Components



D. Suresh

Group Chief Technological Officer

Over 27 Years of Global and domestic experience in R & D of Auto Industry



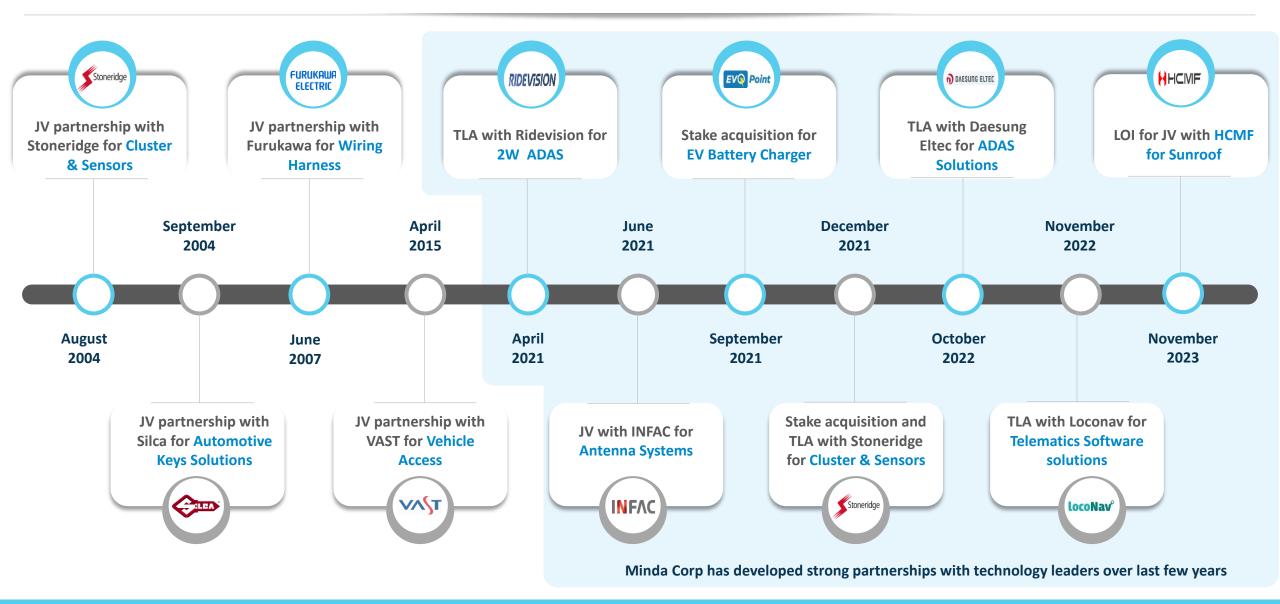
Ajay Singhroha

Group Human Resource Head

24+ years of industry experience

Forging new technological alliances to drive future growth







Transforming Towards Sustainable Mobility



Sustainable Operations

Care for People

Ethical Business

Inclusive Growth

Responsible Value Chain



Formation of carbon team

Formation of water team

Scope 1- 7848.40 MT C02eq

Scope 2-39136.95 MT C02eq

Scope 3 calculation in progress

Total Scope 1 and Scope 2 emissions per rupee of turnover- 1.22*10⁻⁶

Water intensity per rupee of turnover – 6.16*10⁻⁶



2352 youth trained on various skill development programs

Awareness and accessibility on menstrual hygiene management to 1021 women in all prisons of Uttarakhand

2921 people benefited through eye camps



Grievance redressal policy

BRSR reporting to SEBI

Stakeholder management policy

Equal opportunity policy

Human rights policy



5021 accessible and assistive aid to people with disability

Manufacturing facility installation for prisoners in Sitarganj Uttarakhand

Employed 535 person with disabilities

More than 2% spending on CSR initiatives



Total energy consumed from renewable sources - 63,139.30 GJ

Introduction of EV products

Carbon emission reduction drives with value chain partners

Total recycle and reused 431 MT



Corporate Social Responsibility - Q4 FY2024





The team was able to assist PwDs with assistive aids - artificial limbs, calipers etc were provided on the spot, under Saksham Scheme



Inclusive and Diverse Workforce By Government of Tamil Nadu



CII ITC Sustainability Awards 2023



Ms. Sarika Minda bestowed upon- Mahatma Award 2023 for Leadership in Social Responsibility, Social Good and Impact



Mahatma Award 2023 for Program "Saksham – Empowerment of People with Disabilities"



Sign Language Training Session
By DCD Pune

Lives Impacted - FY24

- ➤ 15,000+ Trained under Aakarshan Skill Development Programme and 70% achieved employment
- 21,000+ Fitments like artificial limbs, wheelchairs, hearing aids, auxiliary crutches, walkers, elbow crutches etc. distributed under Saksham scheme
- 150+ Business Integrated Prison Program for livelihood to inmates

Awards & Achievement - Q4 FY2024













- QCFI 36 Awards
- CII 21 Awards
- ACMA 1 Award
- Others 10 Awards
- Customers 2 Awards











- QCFI 61 Awards
- CII 5 Awards
- ACMA 1 Award
- Others 5 Awards





- QCFI 8 Awards
- Others 4 Awards
- Customers 2 Awards

Total 156 External Awards received in Q4FY24 with 4 customer awards at various forum like QCFI, ACMA & CII

Disclaimer



This presentation contains statements that contain "forward looking statements" including, but without limitation, statements relating to the implementation of strategic initiatives, and other statements relating to Minda Corporation Limited ("Minda Corp" or the Company) future business developments and economic performance.

While these forward looking statements indicate our assessment and future expectations concerning the development of our business, a number of risks, uncertainties and other unknown factors could cause actual developments and results to differ materially from our expectations.

These factors include, but are not limited to, general market, macro-economic, governmental and regulatory trends, movements in currency exchange and interest rates, competitive pressures, technological developments, changes in the financial conditions of third parties dealing with us, legislative developments, and other key factors that could affect our business and financial performance.

Minda Corp undertakes no obligation to publicly revise any forward looking statements to reflect future / likely events or circumstances.



Corporate Office:

D-6-11, Sector – 59, Noida,

Uttar Pradesh - 201301

Tel: +91 120-4442500 • Fax: +91 120 4787201

Registered Office:

A–15, Ashok Vihar, Phase – 1, Delhi – 110 052

Sameer Sharma

Senior VP and Group Head -Strategy & M&A Minda Corporation Limited

 $\underline{sameers harma@mindacorporation.com}$

+91 120 444 2513

INVESTOR RELATIONS CONTACT

Nitesh Jain

Lead- Investor Relations

Minda Corporation Limited

nitesh.jain@mindacorporation.com

+91 96491 31472

Atul Modi / Simran Malhotra

Investor Relations Advisor Churchgate Partners

minda@churchgatepartners.com

+91 22 6169 5988