

Regd. Office:

1, Golf Avenue, Adjoining KGA Golf Course, HAL Airport Road, Kodihalli, Bangalore - 560 008, India.

T+91 80 41783000, F:+91 80 252 03366 www.rovalorchidhotels.com

CIN: L55101KA1986PLC007392 email: investors@royalorchidhotels.com

Date: February 10, 2024

To. The Manager, Department of Corporate Services, **Bombay Stock Exchange Limited** Floor 25, P. J. Towers, Dalal Street, Mumbai - 400 001 BSE Scrip Code: 532699

To. The Manager, Department of Corporate Services, National Stock Exchange of India Limited, Exchange Plaza, Plot no. C/1, G Block Bandra Kurla Complex, Bandra (E) Mumbai - 400 051

NSE Scrip Symbol: ROHLTD

Dear Sir/Madam,

Sub: Investors Presentation

Pursuant to Regulation 30 of the SEBI (Listing Obligations and Disclosure Requirements) Regulations, 2015, and in continuation to our letters dated February 08, 2024 and February 07, 2024 regarding to the intimation of schedule of Analyst Meeting/ Call, please find enclosed herewith Investors Presentation.

The aforesaid presentation is also available at the website of the Company at http://www.royalorchidhotels.com/investors.

You are requested to take the above on record.

Thanking you,

Yours Sincerely,

For ROYAL ORCHID HOTELS LIMITED

AMIT JAISWAL CHIÉF FINANCIAL OFFICER

Encl: As above







Royal Orchid Hotels Ltd. Q3 & 9 Months Ended 2023-24

Disclaimer

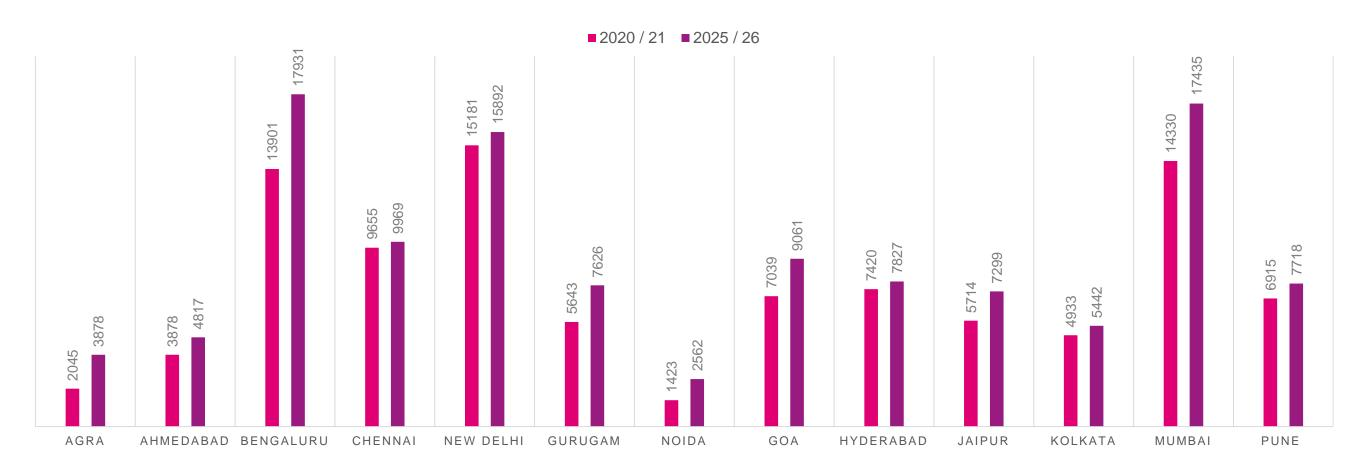
Statements made in this Presentation describing the Company's objectives, projections, estimates, predictions and expectations may be 'forward-looking statements', within the meaning of applicable securities laws and regulations. As 'forward-looking statements' are based on certain assumptions and expectations of future events over which the Company exercises no control, the Company cannot guarantee their accuracy nor can it warrant that the same will be realized by the Company. The Company assumes no responsibility to publicly amend, modify or revise any forward looking statements on the basis of any subsequent developments or events or for any loss any investor may incur by investing in the shares of the Company based on the 'forward-looking statements'.

Table of Contents



Industry Outlook

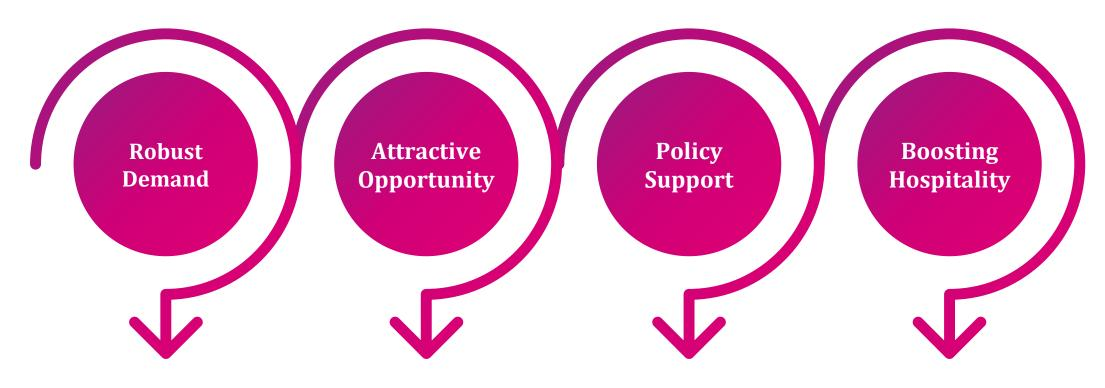
PROPOSED BRANDED HOTEL ROOMS ACROSS MAJOR CITIES



Source: India Hospitality Trends & Opportunity report by Hotelivate

A report by hospitality consulting firm Hotelivate shows expected rise in branded hotel rooms by 2025/26 given the increasing trend in the per capita income.

Key Growth Divers

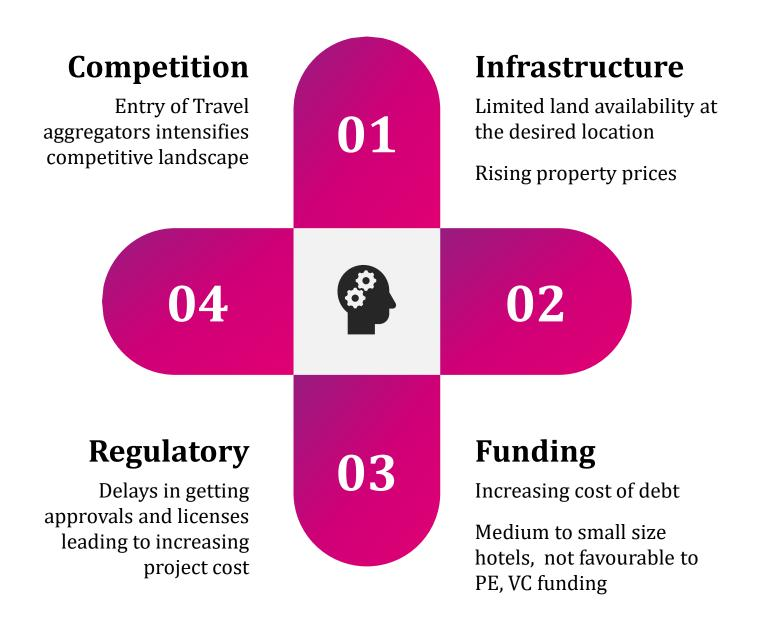


International tourist arrivals in India expected to reach 30.5 million by 2028.

Diverse portfolio of with focus on niche tourism products – cruises, adventure medical, wellness, sports, MICE, eco-tourism, films, rural & religious tourism Government has allocated 100% FDI in Tourism & Hospitality sector under automated route.

Swadesh Darshan scheme has 13 thematic circuits across the country selected for development of tourism infrastructure Under the Budget 2022-23, the government has allotted Rs. 2400 crore (US \$ 309.13 million) for development of tourism infrastructure under Swadesh Darshan Scheme for the growth of tourism infrastructure in India

Key Industry Challenges



Company Overview



Who we are?

- Royal Orchid Hotel Ltd (ROHL) was incorporated in 1986 under the name of Universal Resorts Ltd.
- Promoted by Mr. Chander K Baljee

65+

Locations

14

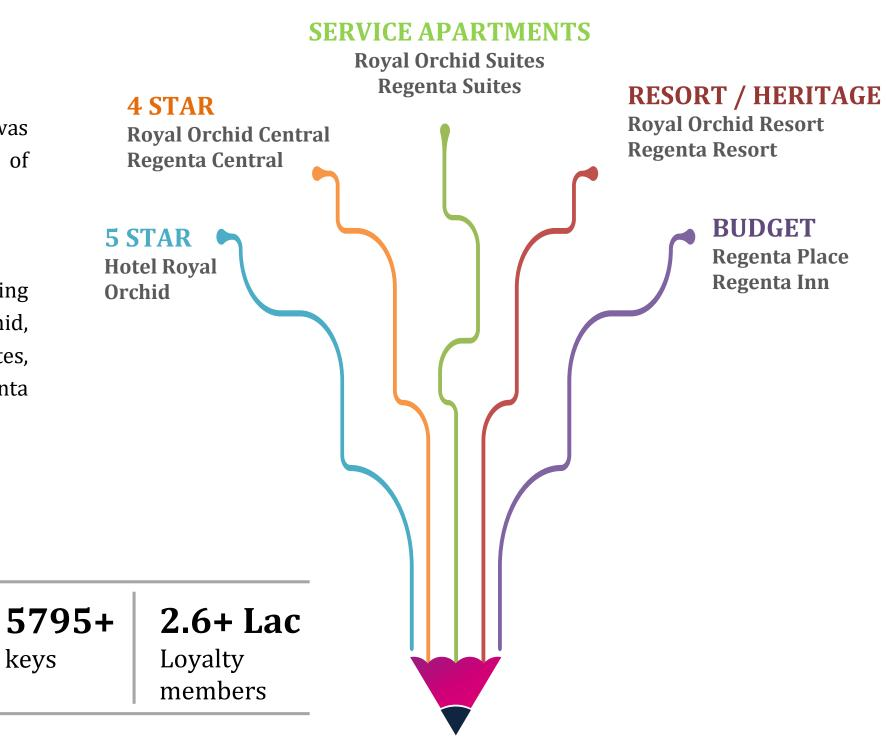
States

99+

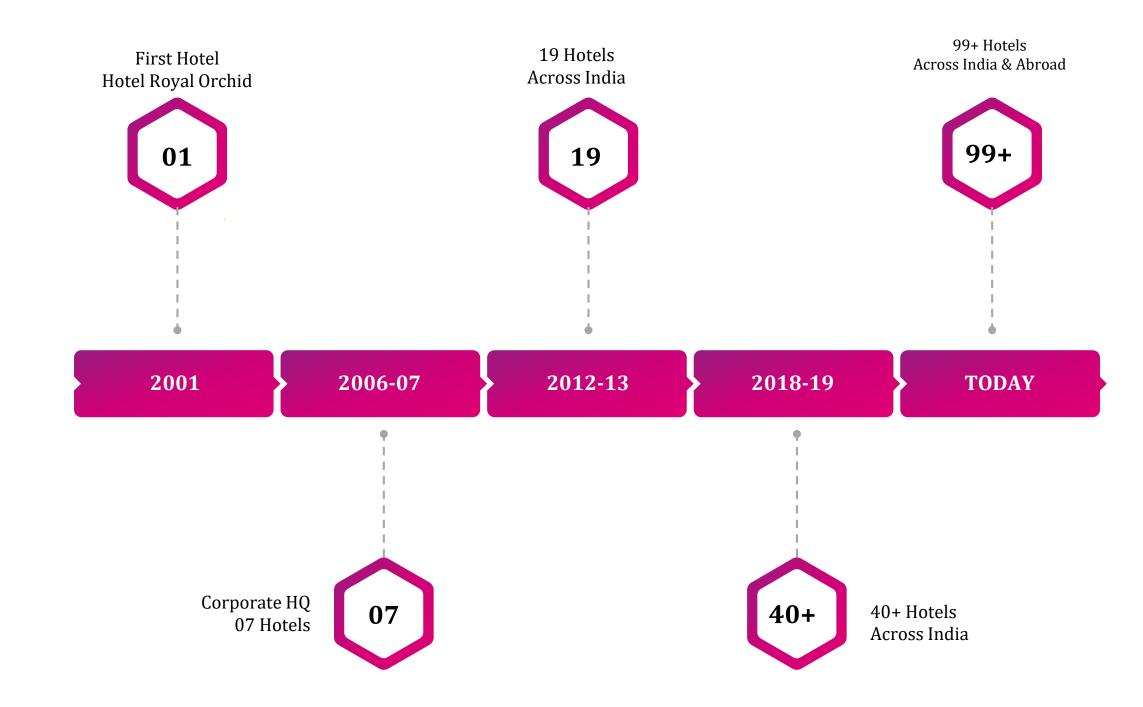
Hotels &

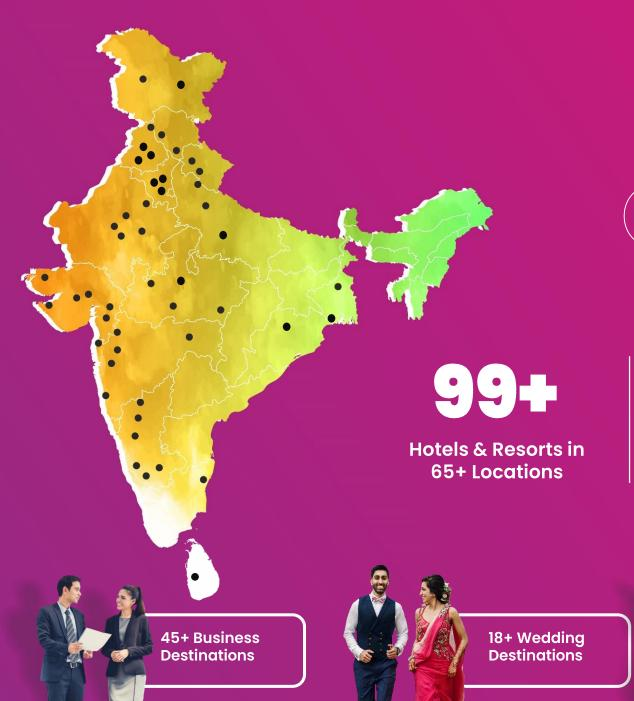
Resorts

 ROHL is engaged in business of managing hotels under flagship brands – Royal Orchid, Royal Orchid Central, Royal Orchid Suites, Regenta Central, Regenta Resort, Regenta Place & Regenta Inn



Our Journey





Today Our Presence

5795+

Luxury Rooms, Villas & Premium Suites 170+

Specialty & All day Dining Restaurants



4+ Wildlife
Destinations



35+ Leisure Destinations

Board of Directors



Mr. Chander Baljee, Chairman & Managing Director

Royal Orchid Hotels is promoted by **Mr. Chander K Baljee**, a P.G Graduate from **Indian Institute of Management (Ahmedabad)** with over 5 decades of experience in the hospitality industry

Non-Executive Directors



Mr. Sunil Sikka

Managing Partner of Houzz N Dezins a leading Floor covering sourcing solutions provider.



Mr. Keshav Baljee

Co-promoter of Royal Orchid Hotels Limited also founder of Spree Hotels, which is one of India's fastest growing and most loved midmarket hotel brand.

Independent Directors



Mr. Ashutosh Chandra

Joined the Indian Revenue Service in 1982 - Held various positions in the Income tax Department under Ministry of Finance, Govt. of India also as Director of Investigation, Assessment, Audit, Appellate Commissioner, Director in CBDT & Principal Commissioner 1 Bangalore



Mr. Rajkumar Thakardas Khatri

Served as a member of Indian Administrative Service (IAS) for over 33 years. Worked as Additional Chief Secretary (ACS) Commerce & Industries Department, ACS Education Department, as well as ACS Labour Department, Karnataka Cadre.



Ms. Leena S Pirgal

An Marketing & Communications expert and comes with 15 years of experience. She was Senior Territory Head (South) at Zee Enterprises leading content integration & Business Director at Rephrase.ai

Management



Mr. Philip Logan
Chief Operating Officer (COO)
Over 25+ years exp in Operational Excellence
with brands like Voyages Indigenous
Australia, Sofitel Sydney & Other Accor Hotels.



Mr. Amit Jaiswal
Chief Financial Officer
Over 30+ years of exp in Finance
with Manufacturing & Hotel Industry



Mr. Perkin Rocha Sr. VP Operations (North) Over 25+ years experience with Lemon Tree Hotels & Duet Hotels



Mr. Vikas Passi
VP Operations (West)
Over 22+ years of vast experience in hotel operations and sales.



Mr. Shiwam Verma
VP Operations (Goa)
Over 25 years of experience with Pride
Hotels & Sarovar Hotels



Mr. Pavan Kumar
VP – Marketing & Sales
Over 23+ years experience with Accor
Group, Pullman and Novotel Aerocity, Park
Hotels and Sarovar Hotels



Dr. Ranabir Sanyal - Com Secretary & Compliance Officer A qualified Company Secretary & Law Graduate with 20+ years experience in DHFL Group & Reliance Retail Group





Mr. Chander Baljee, was inducted into

HOTELIER INDIA'S CEO POWERLIST, 2021





'LIFETIME ACHIEVEMENT AWARD'

conferred by International Hospitality Council in Association with IIHM Bangalore, 2019

The group has bagged many awards including The National Tourism Award 2008-09 organized by the Ministry of Tourism, Top 50 Brands for 2014 and 2015 by Paul Writer and most recently, the following:

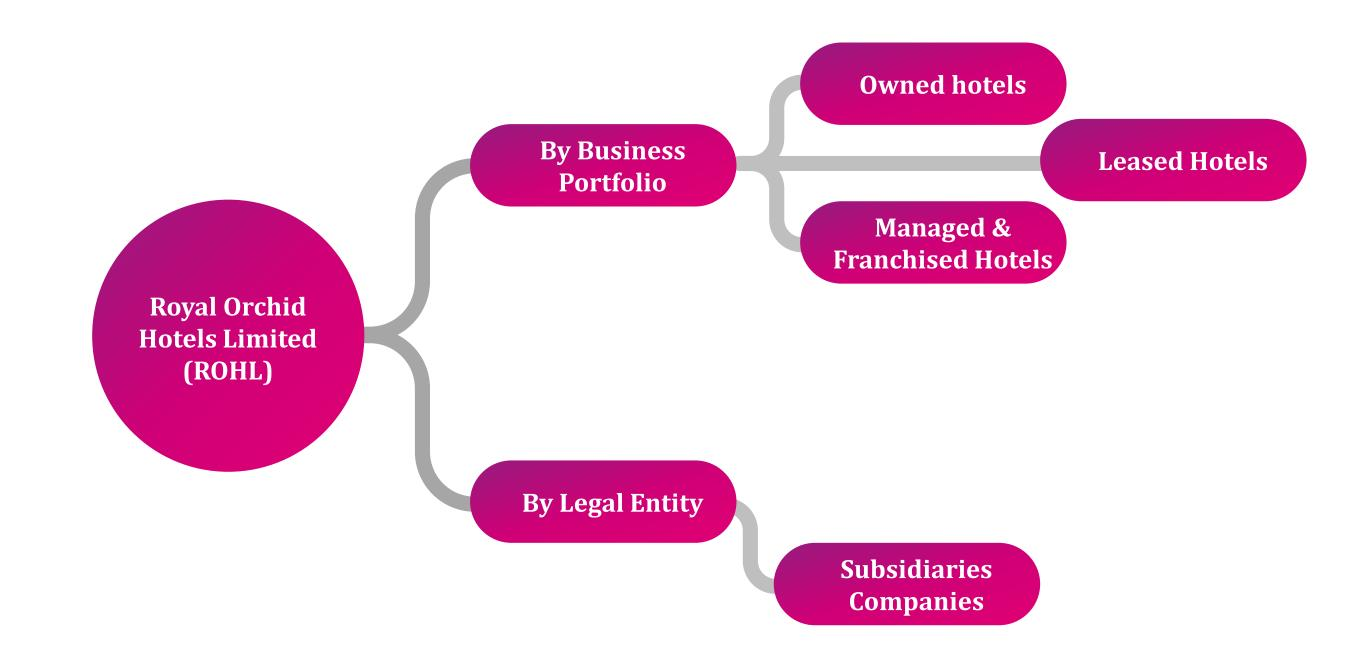
- Mr Chander Baljee was honored with Lifetime Achievement Award from Hospitality Horizon Awards 2023
- Mr Chander Baljee was honored with Lifetime Achievement Award from SKAL INDIA
- Mr Chander Baljee was honored with Lifetime Achievement Award by EazyDiner Foodie Awards 2023 for his Remarkable Contributions to the Hospitality Industry.
- Regenta Arie Lagoon, Sri Lanka has been awarded Best Offshore Resort for MICE and Weddings at India Travel Awards 2023.
- Mr Chander Baljee awarded Best Contribution to the Hospitality Industry by the South India Hotel and Restaurant Association (SIHRA) at Annual Convention 2022 in South India
- Mr Chander Baljee was featured into the India Today's 10 successful business leaders from India to look out for in 2022
- Mr Chander Baljee has been honored Super Star of the Hospitality Industry by AHPWI at Indian Hospitality Leadership Award 2022.
- General Manager of Hotel Royal Orchid Bangalore awarded as UPSCALE GM OF THE YEAR at the BW HOTELIER Indian Hospitality Award 2022.
- Jeff's awarded the Best Pub 2022 by Time Food & Nightlife awards 2022



Business Overview



Our Business Structure

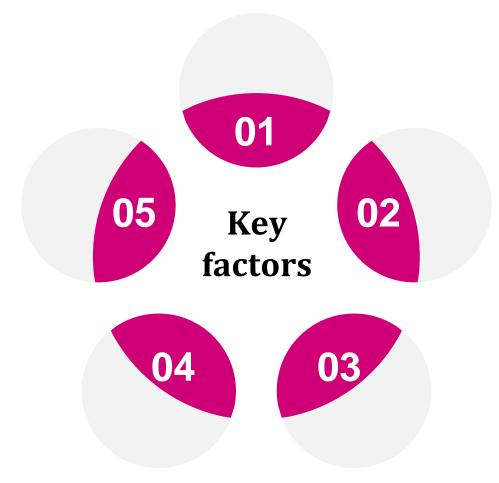


Our Business Model -Asset Light Model

Steadily gaining strong foothold through focus on Management contracts which will lead to high growth

Facilitates expansion plans and ramping up presence

Creates brand visibility at a faster rate



No upfront requirement of capex

Maintenance Capex required - Minimal

Break even of Operating profit in just 1 year

Segment Wise Occupancy, ARR & Keys

No of Keys	FY22-23	Q3 of FY22-23	Q3 of FY23-24*	9M of FY23-24*
Management / Franchisee Contracts	3,775	185	121	871
Leased	575	73	41	113
Owned (Domestic)	268	-	-	-
Management (Overseas)	-	-	-	55
JV	323	-	-	-
Total KEYS	4,941	258	162	1039
Average Occupancy (JLO)	77%	76%	76%	75%
Average Room Rate (JLO) (Rs)	5,370	5,914	5,656	5,015
Average Occupancy (Managed)	63%	67%	63%	62%
Average Room Rate (Managed) (Rs)	3,795	4,106	4,184	4,012

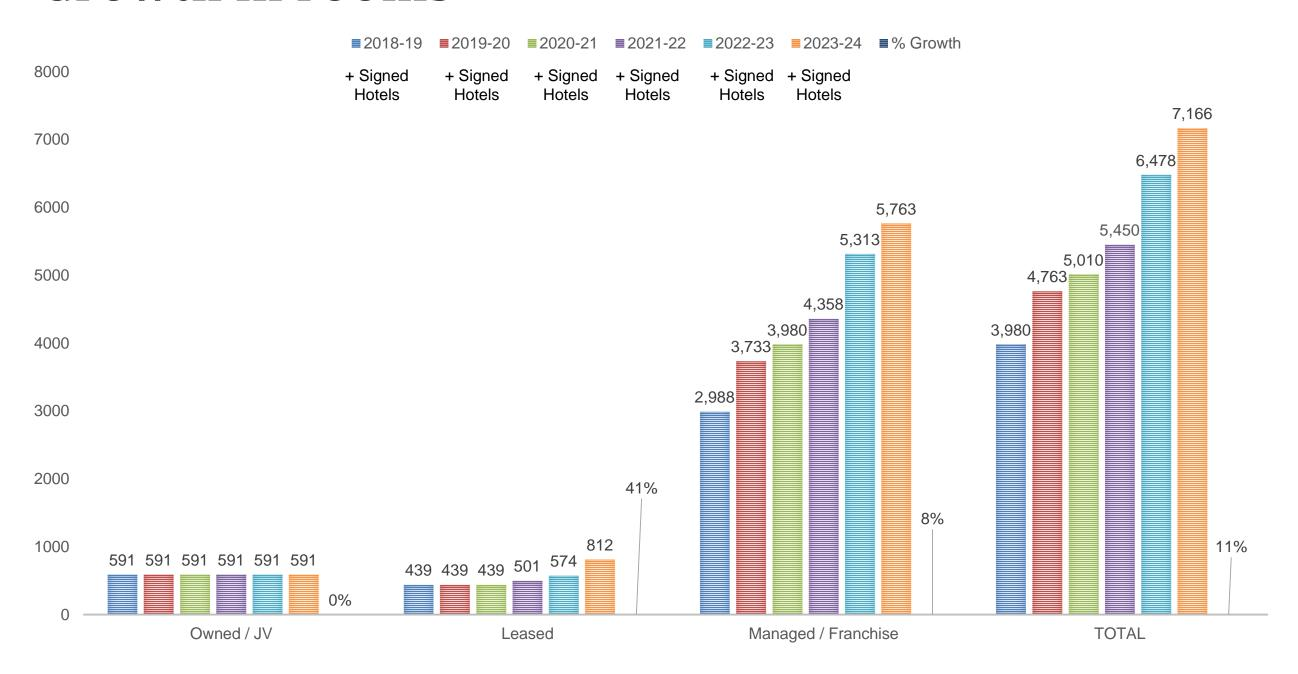
^{*}Addition in the period

Revenue Model

Operational as on Date

Category	Owned	Leased	JV	Managed / Franchise	Total
5 Star	268	-	139	-	407
4 Star	130	396	-	2147	2673
Service Apartment	-	67	-	71	138
Resort/Heritage/MICE	-	142	54	753	949
3 Star / Budget	_	83	-	1545	1628
Total Keys	398	688	193	4516	5795

Growth in rooms



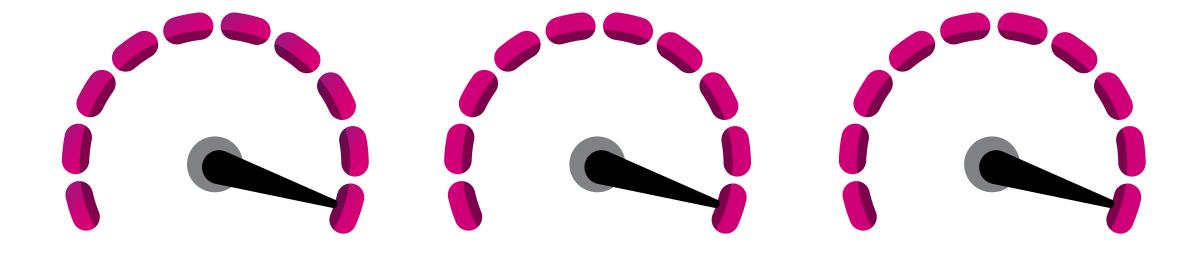
Upcoming Hotels

SI No	Name of the Hotel	City / Location
1	Regenta Inn	HRBR, Bangalore
2	Regenta Resort	Gulbarga
3	Regenta Central	Tirupati
4	Regenta Central	Puri-Orissa
5	Regenta Inn	Tezpur Assam
6	Regenta Place, MorniHills	Panchkula, Haryana
7	Regenta Place	Agra
8	Regenta Inn	Gurgaon, Sector 47
9	Regenta Inn	Raipur
10	Regenta Inn	Gwalior
11	Regenta Resort (Velmore)	Kasauli
12	Regenta Resort	Pushkar
13	Regenta Inn	Jaipur
14	Regenta Central	Varanasi
15	Regenta Place / Central	Bhadohi
16	Regenta Central	Gurgaon Sector 70
17	Regenta Place	Vrindavan, Uttarpradesh
18	Regenta Place	Vasco, Goa
19	Regenta Resort	Dapoli
20	Regenta Inn	Dhule
21	Regenta Central	Solapur
22	Regenta Central	Nanded
23	Regenta Resort	Gir
24	Regenta Central	Rajkot
25	Regenta Resort	Bhavnagar
26	Regenta Place Kathmandu	Nepal
27	Regenta Resort Chitwan	Nepal
28	Regenta Central Lalitpur	Nepal

28+
Hotels

1600+ Keys

Competitive Advantage

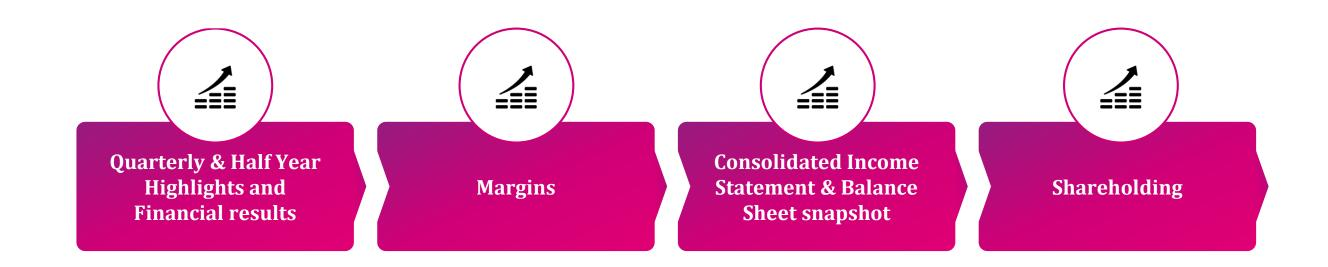


Balanced portfolio having presence in over 58 locations and 11 states

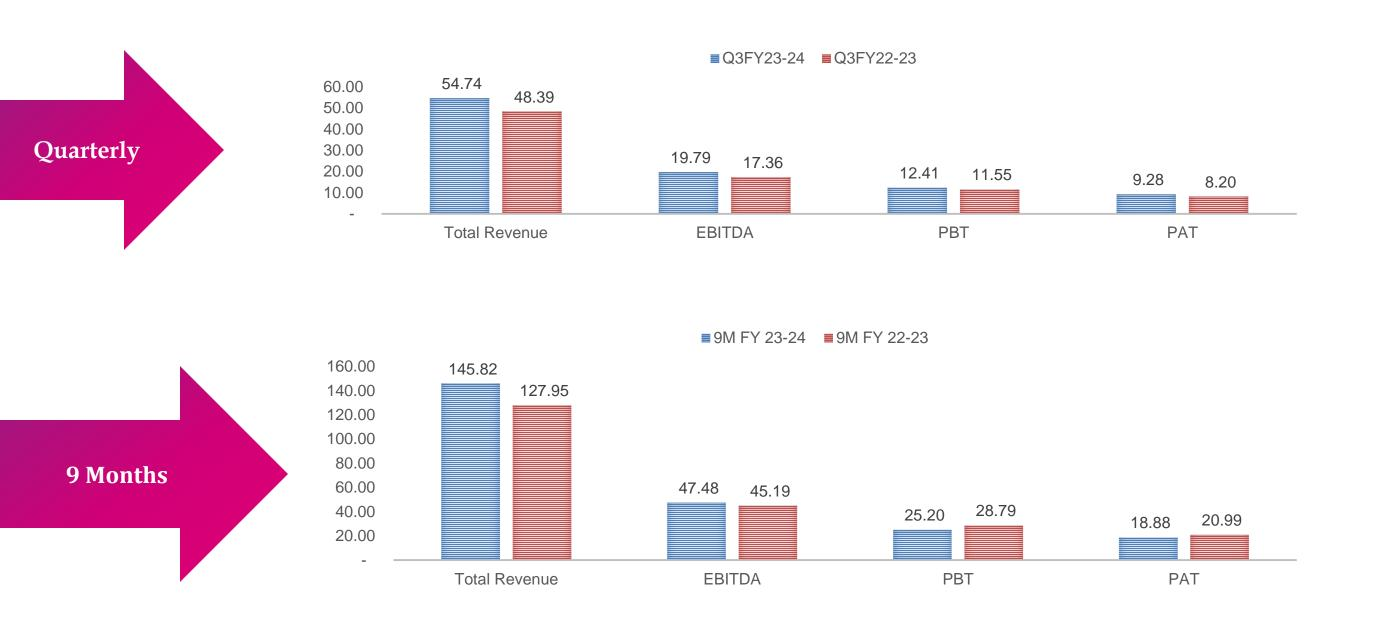
Strong sales presence across major source markets in India

Affordable luxury having plethora of options for modern travelers

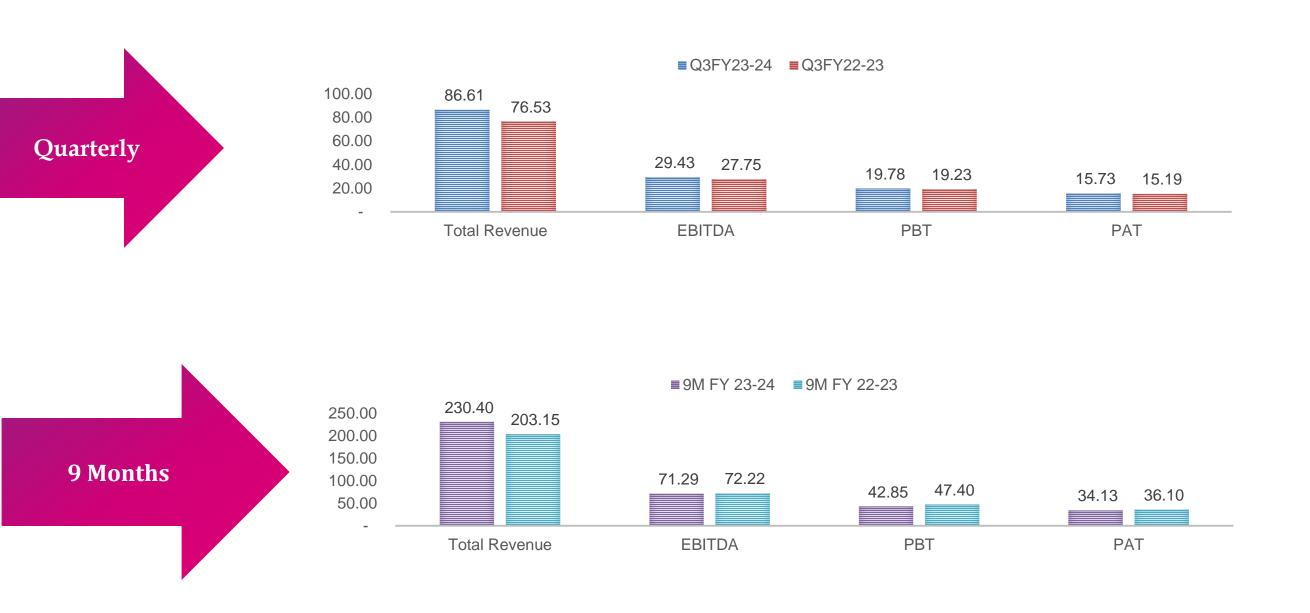
Financial Overview



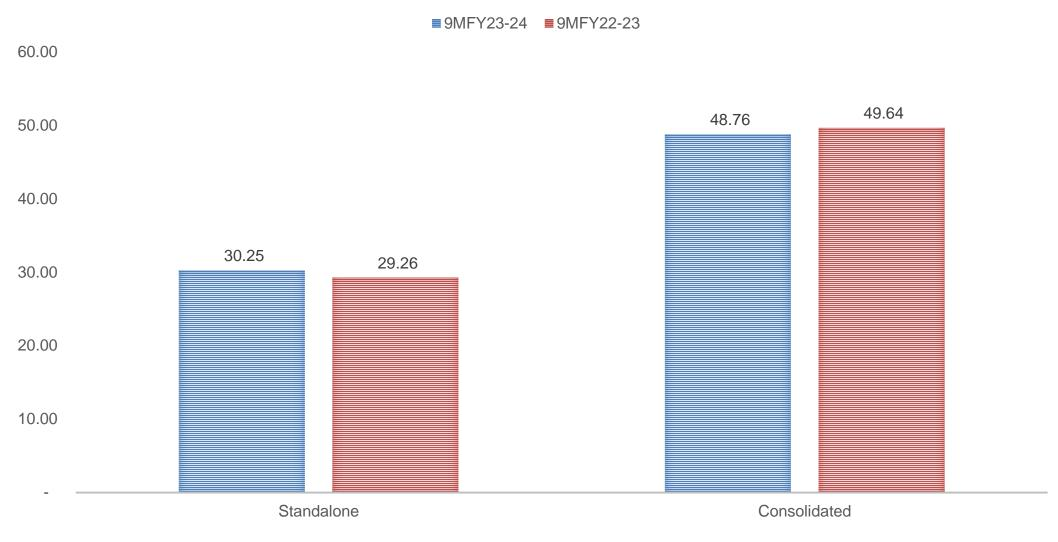
Standalone Quarter and 9 Months ended 2023 - 24



Consolidated Quarter and 9 Months Ended 2023 -24

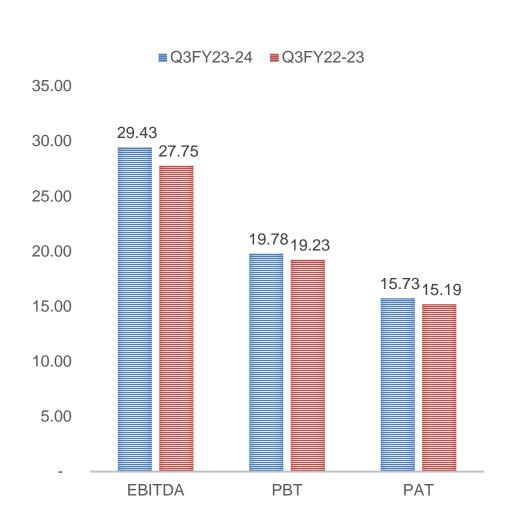


Standalone & Consolidated Cash Profit 9 Months ended - 2023-24 ₹ In Crore

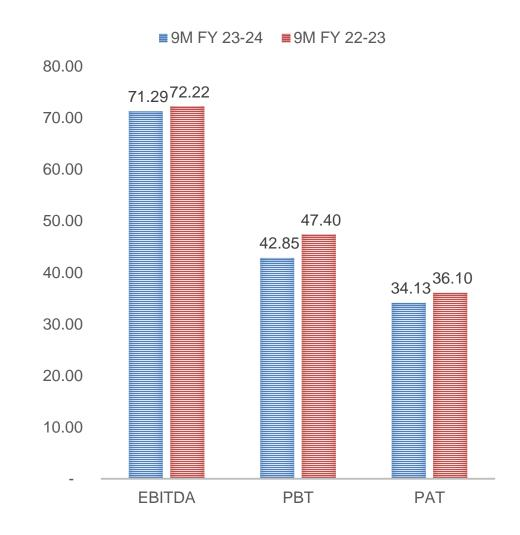


Cash Profit

Consolidated Quarterly Profits

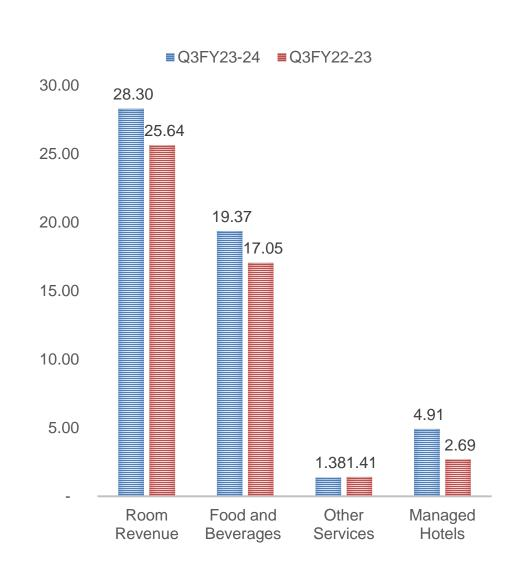


Consolidated Profits 9 Months

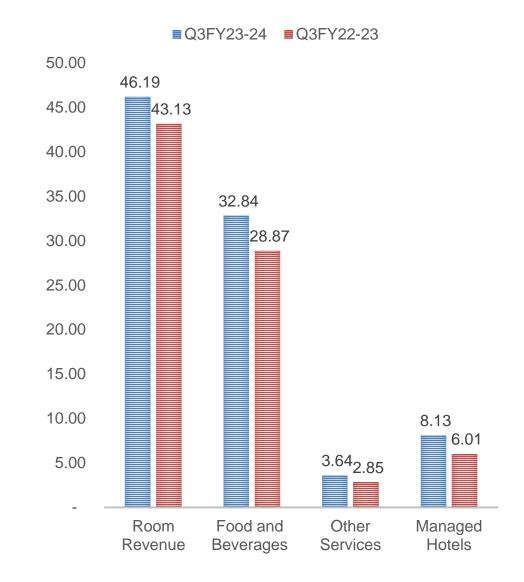


Revenue Breakup including Associate

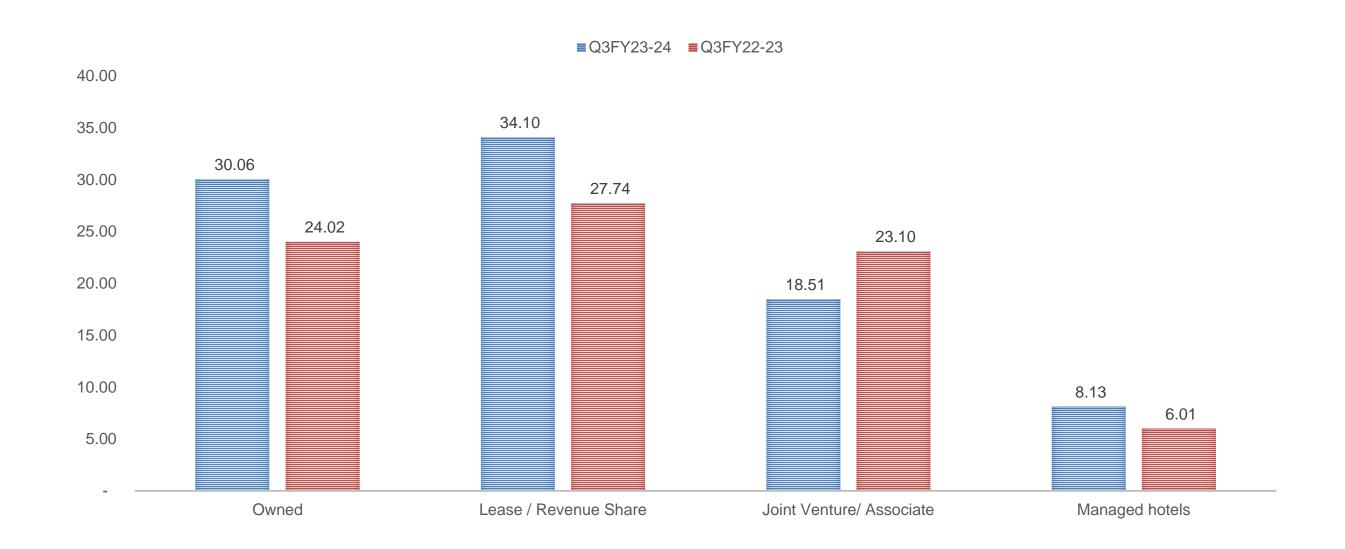
Standalone



Consolidated



Consolidated Revenue Breakup including Associate - Segment Wise



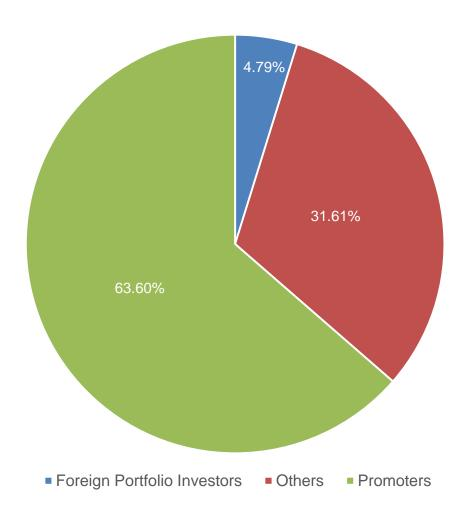
Consolidated Q3 & 9 Months Ended FY2023-24 Financial Results

Particulars (Rs in Crs)	Q3FY23-24	Q2FY23-24	Q3FY22-23	9M FY 23-24	9M FY 22-23
- Room nights	40.68	35.10	38.38	111.47	103.21
- Food and beverages	29.61	22.97	25.47	76.60	65.28
- Other services	13.12	8.53	8.64	30.84	22.51
Income from Operations	81.91	66.60	72.49	217.41	191.00
Other Income	4.70	3.47	4.04	13.00	12.15
Total Income	86.61	70.07	76.53	230.40	203.15
Cost of Material Consumed	8.39	6.62	7.46	21.96	19.81
Employee Benefits Expense	18.22	17.86	14.78	53.16	40.29
Power and fuel Expense	5.24	5.41	4.27	16.20	13.47
Rent Expense	4.09	2.87	3.99	10.00	9.49
Other Expenses	21.24	18.37	18.29	57.80	47.87
Total Expense	57.18	51.14	48.79	159.11	130.93
EBITDA	29.43	18.94	27.75	71.29	72.22
EBITDA Margin (%)	34%	27%	36%	31%	36%
Depreciation	4.99	4.89	4.85	14.63	13.54
EBIT	24.44	14.05	22.90	56.66	58.68
Finance Cost	4.66	4.52	3.68	13.81	11.29
РВТ	19.78	9.53	19.23	42.85	47.40
Tax expense	5.26	2.06	5.23	10.67	12.49
Exceptional Items	-	-	-	-	-
PAT	14.52	7.47	14.00	32.18	34.90
Share of Profit of associate	1.22	0.20	1.19	1.95	1.19
Net Profit/(Loss) for the period and Share of Profit of associate	15.73	7.67	15.19	34.13	36.10
Other Comprehensive Income/(Loss)	(0.09)	(0.46)	0.14	(0.58)	0.91
Total Comprehensive Income	15.64	7.21	15.32	33.55	37.00
Net Profit Margin (%)	18%	10%	20%	15%	18%
EPS (In Rs)	5.60	2.49	5.27	11.62	12.52

Standalone Q3 & 9 Months Ended FY2023-24 Financial Results

Particulars	Q3FY23-24	Q2FY23-24	Q3FY22-23	9M FY 23-24	9M FY 22-23
- Room nights	28.30	25.29	26.41	78.01	70.69
- Food and beverages	19.37	15.35	16.27	50.73	41.61
- Other services	6.29	3.87	4.10	14.36	10.13
Income from Operations	53.97	44.51	46.79	143.09	122.43
Other Income	0.78	0.99	1.60	2.73	5.52
Total Income	54.74	45.50	48.39	145.82	127.95
Cost of Material Consumed	5.55	4.41	4.94	14.62	13.16
Employee Benefits Expense	9.19	9.26	7.62	27.20	20.73
Power and fuel Expense	4.05	4.24	3.23	12.70	10.29
Rent Expense	3.89	2.72	3.72	9.52	9.03
Other Expenses	12.28	10.85	11.52	34.29	29.54
Total Expense	34.95	31.48	31.03	98.33	82.75
EBITDA	19.79	14.02	17.36	47.48	45.19
EBITDA Margin (%)	36%	31%	36%	33%	35%
Depreciation	3.84	3.82	3.06	11.37	8.27
EBIT	15.95	10.20	14.30	36.11	36.92
Finance Cost	3.55	3.57	2.76	10.91	8.13
PBT	12.41	6.63	11.55	25.20	28.79
Tax expense	3.13	1.69	3.35	6.32	7.80
PAT	9.28	4.94	8.20	18.88	20.99
Other Comprehensive Income/(Loss)	-	_	-	-	
Total Comprehensive Income	9.28	4.94	8.20	18.88	20.99
Net Profit Margin (%)	17%	11%	17%	13%	16%
EPS (In Rs)	3.38	1.80	2.99	6.88	7.66

Shareholding Pattern as on 31st Dec, 2023



Promoter	63.60%
Foreign Portfolio Investors	4.79%
Others	31.61%
Total	100%



Our Holiday Destinations

Goa • Bangalore • Mysore
Hampi • Belagavi • Nashik
Bharatpur • Bhuj Jaipur
Lonavala • Mahabaleshwar
Mussoorie • Manali • Pushkar
Ranthambore • Srinagar
Rishikesh • Shimla • Haridwar
Udaipur



Our Wedding Destinations

Goa • Bangalore Ranthambore • Jaipur Mussoorie • Mahabaleshwar Nagpur • Pushkar Bharatpur • Bhuj Sri Lanka



Our Business Destinations

Ahmedabad • Bangalore
Bharuch • Chandigarh • Chennai
Dahej • Indore • Jaipur • Kolkata
Kanpur • Ludhiana • Mysore
Noida • Navi Mumbai • Nashik
Nagpur • Pune • Rajkot • Shimoga
• Vadodara • Vapi



Our Wildlife Destinations

Ranthambore Pench National Park Kabini

CONTACT

Royal Orchid Hotels Ltd.,

Mr. Chander Baljee

Chairman & Managing Director

Mr. Amit Jaiswal

Chief Financial Officer

M: +91 99020 00110

E: cfo@royalorchidhotels.com

W: www.royalorchidhotels.com

KAPTIFY Consulting

Investor Relations / Consulting

T: +91 8452886099

E: contact@kaptify.in

W: www.kaptify.in

