#### DATAMATICS

January 20, 2022

To,

Corporate Communication Department BSE Limited Phiroze Jeejeeboy Towers, Dalal street, Mumbai - 400 001. BSE Scrip Code : 532528

Listing Department National Stock Exchange of India Limited Exchange Plaza, Bandra Kurla Complex, Bandra (East), Mumbai - 400 051. Symbol: DATAMATICS

#### Sub.: Investor Presentation on unaudited Financial Results for Q3 FY22.

#### <u>Ref.:</u> <u>Regulation 30 (2) of the SEBI (Listing Obligations and Disclosure Requirements)</u> <u>Regulations, 2015.</u>

With reference to the captioned regulation, please find attached presentation on the unaudited Financial Results of the Company for the quarter and nine month ended December 31, 2021.

The presentation will also be hosted on website of the Company *<u>www.datamatics.com</u>*.

Kindly take the above on your record.

Thanking you,

#### For Datamatics Global Services Limited

DIVYA KUMAT ES55:21 +05'30'

Divya Kumat EVP, Chief Legal Officer and Company Secretary (FCS: 4611) Encl.: As above.

# DATAMATICS

210.95

# **Investor Presentation - Q3FY22**

20<sup>th</sup> January 2022

M

Datamatics Global Services Limited BSE: 532528 | NSE: DATAMATICS | ISIN: INE365B01017 | CIN: L72200MH1987PLC045205

#### DISCLAIMER



This presentation and the following discussion may contain "forward looking statements" by Datamatics Global Services ("DGS" or the Company) that are not historical in nature. These forward looking statements, which may include statements relating to future results of operations, financial condition, business prospects, plans and objectives, are based on the current beliefs, assumptions, expectations, estimates, and projections of the management of DGS about the business, industry and markets in which DGS operates.

These statements are not guarantees of future performance, and are subject to known and unknown risks, uncertainties, and other factors, some of which are beyond DGS' control and difficult to predict, that could cause actual results, performance or achievements to differ materially from those in the forward looking statements. Such statements are not, and should not be construed, as a representation as to future performance or achievements of DGS.

In particular, such statements should not be regarded as a projection of future performance of DGS. It should be noted that the actual performance or achievements of DGS may vary significantly from such statements.





#### **About Datamatics**



Growth Strategy & Investment Rationale



**Financial Performance** 



Awards & Recognition





#### **About Datamatics**



Growth Strategy & Investment Rationale



**Financial Performance** 



Awards & Recognition

#### **Datamatics At Glance**



We build intelligent solutions for data-driven businesses to enhance their productivity and customer experience



## **Our Portfolio**



#### **Technology Solutions**

- Application Development & Management
- Cloud Services
- Digital Experiences & Consulting
- Robotic Test Automation
- Implementation Services (Enterprise Content Mgmt. & Workflow Solutions)
- Intelligent Process Automation
- Hyperautomation Services

#### **Big Data & Analytics**

- Research & Analytics
- Advanced Analytics & Data Sciences
- Business Intelligence & Data Visualization
- Big Data and Data Lakes
- Enterprise Data Management



#### **Business Process Management**

- Finance & Accounting
- Customer Management
- Banking Process Management
- Insurance Process Management
- Publishing
- Retail /e-Commerce
- BPaaS

R

TruCap<sup>\*</sup> TruBot iPM

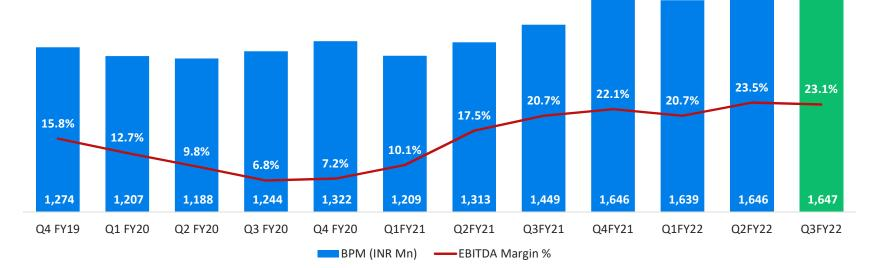
A.I.

#### Engineering Services

- Automated Fare Collection
- Internet of Things
- Point of Sale & ATM Solutions
- Self Service Terminals

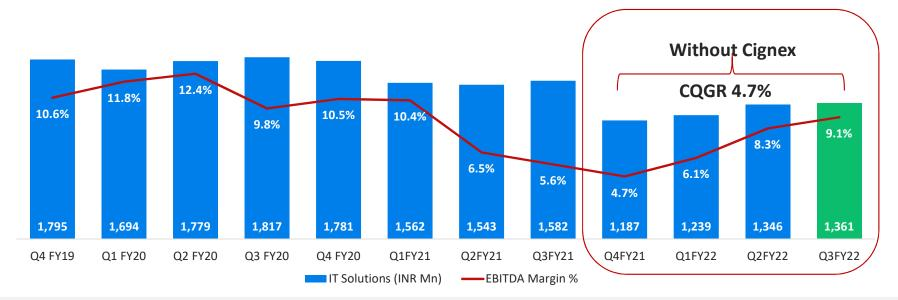
#### Tru**Fare**

# Business Process Management (BPM) (Figures in INR Million)



Strong and Consistent Growth in BPM business

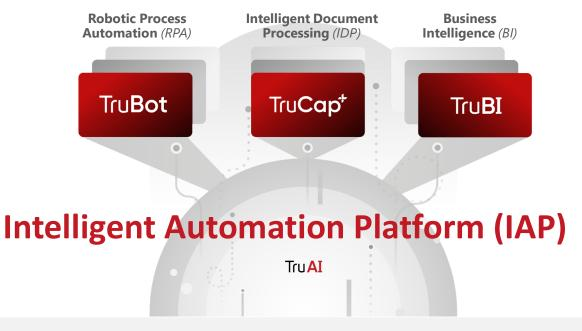
- 23.1% EBITDA margin in Q3FY22, up 237 bps YoY
- 55% of total revenue contribution
- 13.7% YoY Growth
- Global BPM market is expected to grow from US\$ 254 billion in 2021 to US\$ 336 billion by 2025. BPM industry is poised for accelerated growth spurred by covid-19 pandemic and is expected to witness highest volume of new work in the next five years (*Source: Nasscom*)




#### IT Solutions (Figures in INR Million)

- 9.1% EBITDA margin in Q3FY22. Adjusted EBITDA margin of 13.4% without considering investment in products
- 45% of total revenue contribution
- IT Solutions growth impacted over last few quarters due to -
  - ✓ Cignex divestment which contributed ~14% to total revenue
- Leading Indian company to have highly evolved Automatic Fare Collection (AFC) service offerings
- See significant demand traction for our IT services, especially Cloud, Digital consulting, Automation and AFC
- Worldwide IT spending is projected to total US\$ 4.5 trillion in 2022, a growth of 5.5% from 2021. Digital tech initiatives remain a top strategic business priority for companies as they continue to reinvent the future of work (Source: Gartner Oct'21, Spending Forecast Release)

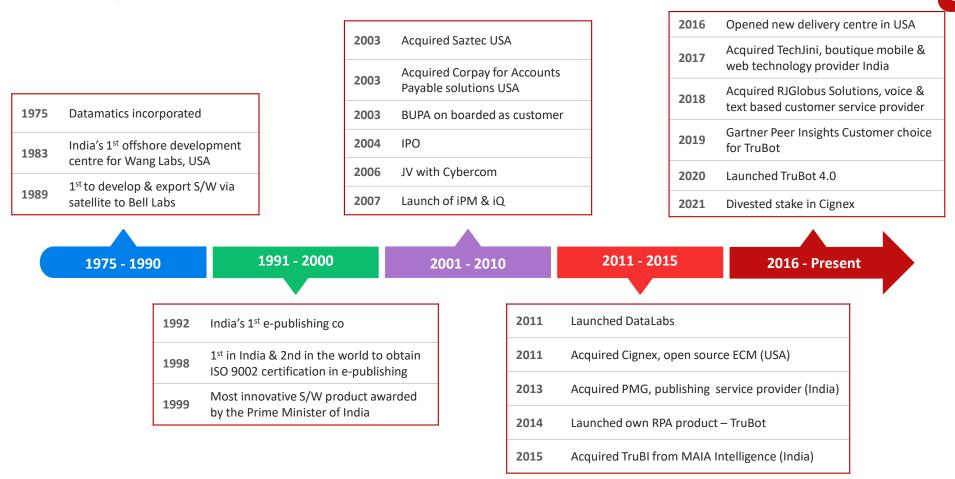
# **Intelligent Automation Platform (IAP)**



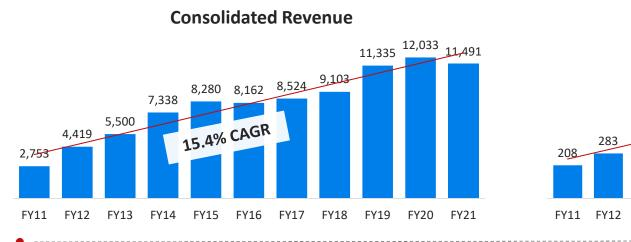
- Datamatics Intelligent Automation Platform combines the capabilities of Datamatics TruBot RPA and TruCap+ IDP products along with AI, ML and NLP models developed by Datamatics Datalabs
- The market for process-agnostic software enabling hyperautomation is forecasted to grow at a CAGR of 18.8% over the period 2020-2025, thereby amounting to over \$46 Billion by end of 2025



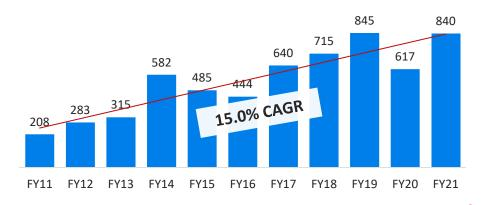
#### Journey So Far...



#### Our Growth Performance (Figures in INR Million)



#### **Consolidated PAT**



#### **Revenue by Business** 41% 42% 42% 40% 43% 44% 46% 48% 55% 58% 57% 55% 60% 59% 58% 58% 57% 56% 54% 52% 45% 45% 42% 43% Q4 FY19 Q1 FY20 Q2 FY20 Q3 FY20 Q4 FY20 Q1FY21 Q2FY21 Q3FY21 Q4FY21 Q1FY22 Q2FY22 Q3FY22 Q3FY22 Business Process Management (BPM) IT Solutions

 Revenue mix changed from Q4FY21 mainly due to divestment of Cignex





#### **About Datamatics**



Growth Strategy & Investment Rationale



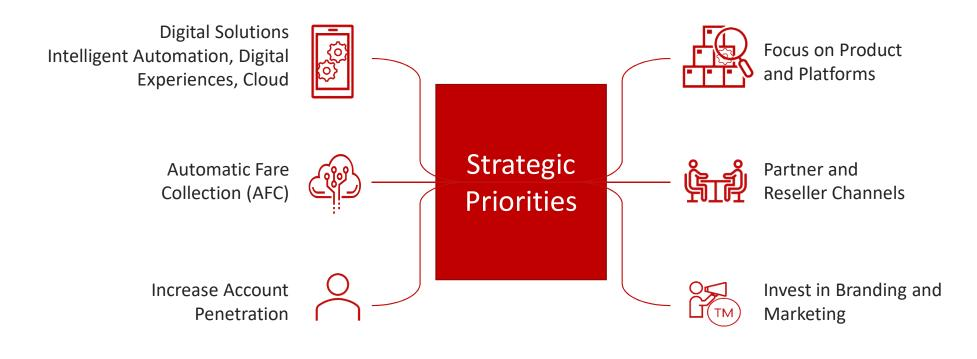
**Financial Performance** 



Awards & Recognition

**Growth Strategy** 







## **Investment Rationale: Business**





#### **About Datamatics**



Growth Strategy & Investment Rationale

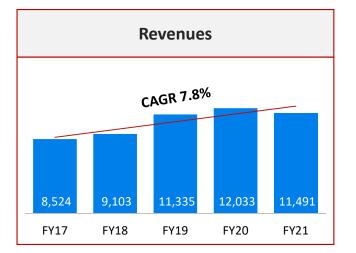


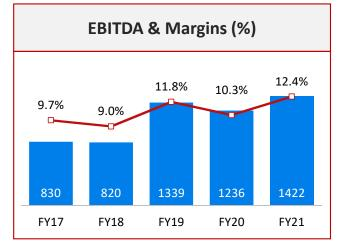
#### **Financial Performance**

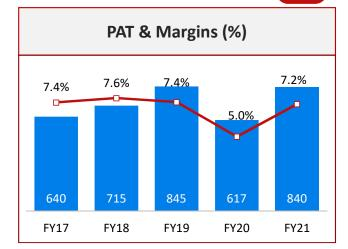
0	4

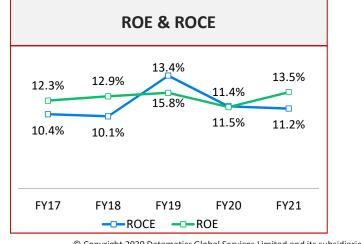
#### Awards & Recognition

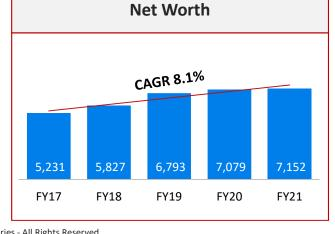
## Key Performance Indicators (Figures in INR Million)

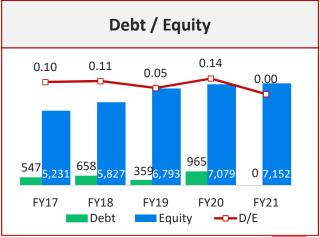












© Copyright 2020 Datamatics Global Services Limited and its subsidiaries - All Rights Reserved

# **Consolidated Financial Summary – Q3FY22**



# (Financials excluding Cignex Datamatics divested in Q4FY21)

Particulars (in INR Mn)	Q3FY22	Q2FY22	QoQ Growth	Q3FY21	YoY Growth	9MFY22	9MFY21	YoY Growth
Revenue from Operations	3,007.7	2,992.3	0.5%	2,619.4	14.8%	8,877.5	7,396.9	20.0%
Other Income	56.7	44.7	26.8%	27.0	110.0%	141.9	61.0	132.6%
Total Revenue	3,064.4	3,037.0	0.9%	2,646.4	15.8%	9,019.4	7,457.9	20.9%
EBITDA	505.1	498.7	1.3%	319.4	58.1%	1,418.0	808.0	75.5%
EBITDA Margin (%)	16.8%	16.7%	13bps	12.2%	460bps	16.0%	10.9%	505bps
PBT (Before Exceptional Item)	476.0	460.8	3.3%	252.1	88.8%	1,303.8	557.5	133.9%
PBT *	476.0	460.8	3.3%	252.1	88.8%	1,405.5	557.5	152.1%
PAT (After non-controlling interest)	369.7	353.0	4.7%	191.2	93.4%	1,118.7	429.2	160.7%
PAT Margin (%)	12.1%	11.6%	44bps	7.2%	484bps	12.4%	5.8%	665bps
Basic EPS (INR)	6.27	5.99	4.7%	3.24	93.4%	18.98	7.28	160.7%
Diluted EPS (INR)	6.27	5.99	4.7%	3.24	93.4%	18.98	7.28	160.7%

\*9mFY22 PBT includes exceptional item on account of one-time exchange gains of INR 101.7 Mn, arising from buy back of equity share capital and redemption of preference share capital held in overseas subsidiaries

© Copyright 2020 Datamatics Global Services Limited and its subsidiaries - All Rights Reserved

# **Consolidated Financial Summary – Q3FY22**



# (Financials including Cignex Datamatics divested in Q4FY21)

Particulars (in INR Mn)	Q3FY22	Q2FY22	QoQ Growth	Q3FY21	YoY Growth	9MFY22	9MFY21	YoY Growth
Revenue from Operations	3,007.7	2,992.3	0.5%	3,030.6	-0.8%	8,877.5	8,657.6	2.5%
Other Income	56.7	44.7	26.8%	28.3	100.1%	141.9	63.0	125.4%
Total Revenue	3,064.4	3,037.0	0.9%	3,058.9	0.2%	9,019.4	8,720.6	3.4%
EBITDA	505.1	498.7	1.3%	389.0	29.9%	1,418.0	1,003.9	41.2%
EBITDA Margin (%)	16.8%	16.7%	13bps	12.8%	396bps	16.0%	11.6%	438bps
PBT (Before Exceptional Item)	476.0	460.8	3.3%	320.9	48.3%	1,303.8	747.9	74.3%
PBT *	476.0	460.8	3.3%	320.9	48.3%	1,405.5	747.9	87.9%
PAT (After non-controlling interest)	369.7	353.0	4.7%	221.6	66.9%	1,118.7	510.9	119.0%
PAT Margin (%)	12.1%	11.6%	44bps	7.2%	482bps	12.4%	5.9%	654bps
Basic EPS (INR)	6.27	5.99	4.7%	3.76	66.9%	18.98	8.67	119.0%
Diluted EPS (INR)	6.27	5.99	4.7%	3.76	66.9%	18.98	8.67	119.0%

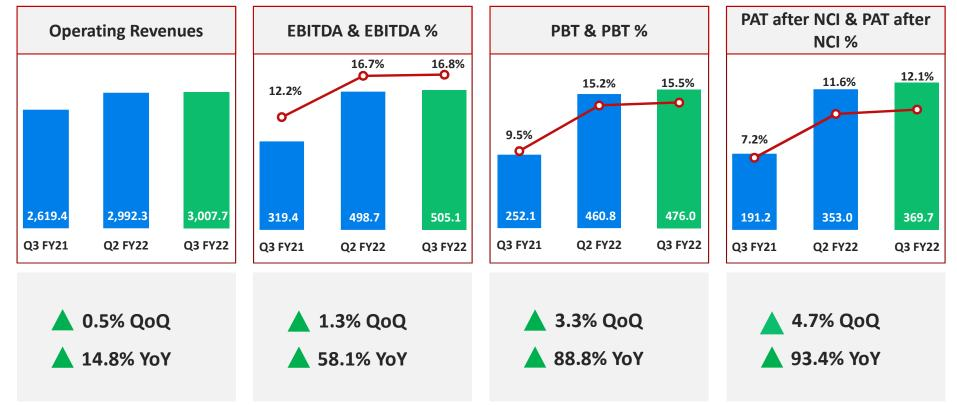
\*9mFY22 PBT includes exceptional item on account of one-time exchange gains of INR 101.7 Mn, arising from buy back of equity share capital and redemption of preference share capital held in overseas subsidiaries

© Copyright 2020 Datamatics Global Services Limited and its subsidiaries - All Rights Reserved

# **Consolidated Financial Highlights Q3FY22**

# (Financials excluding Cignex Datamatics divested in Q4FY21)

(Figures in INR Million)

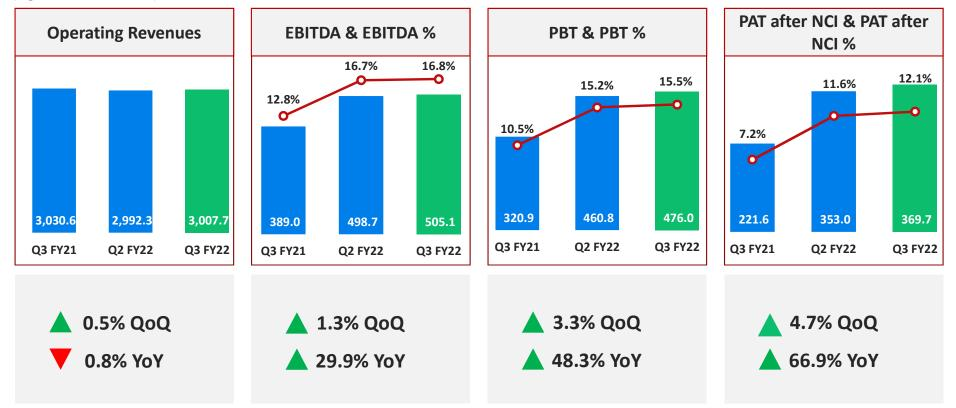




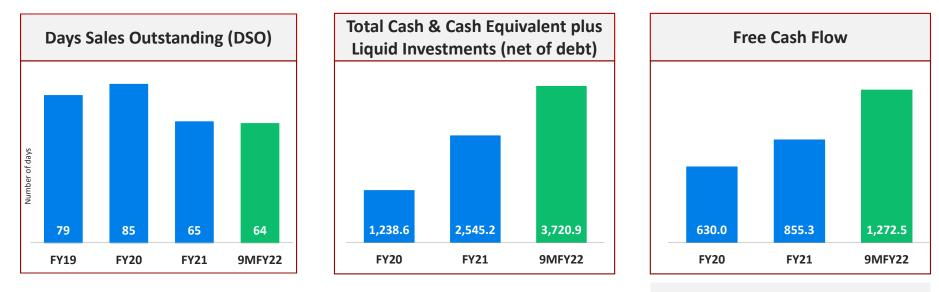
# **Consolidated Financial Highlights Q3FY22**

# (Financials including Cignex Datamatics divested in Q4FY21)

(Figures in INR Million)



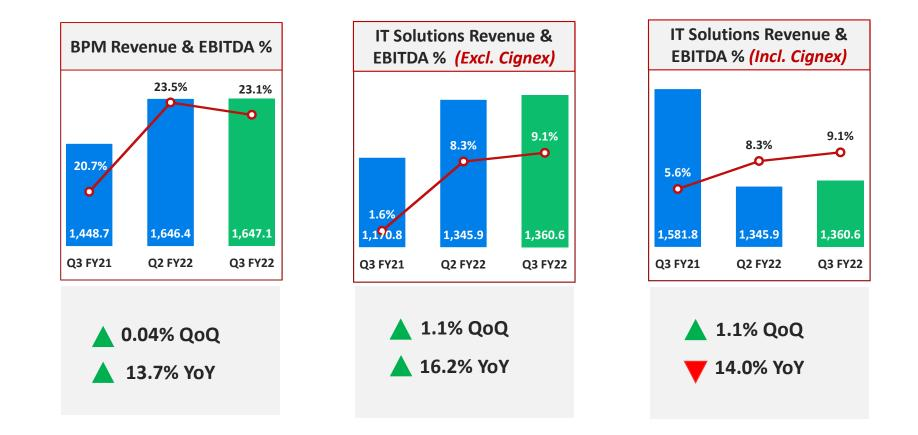
#### Balance Sheet Metrices – 9MFY22 – Consolidated (Figures in INR Million)



FCF to PAT after NCI: 9MFY22: 113.8% FY21: 107.2% FY20: 98.8%

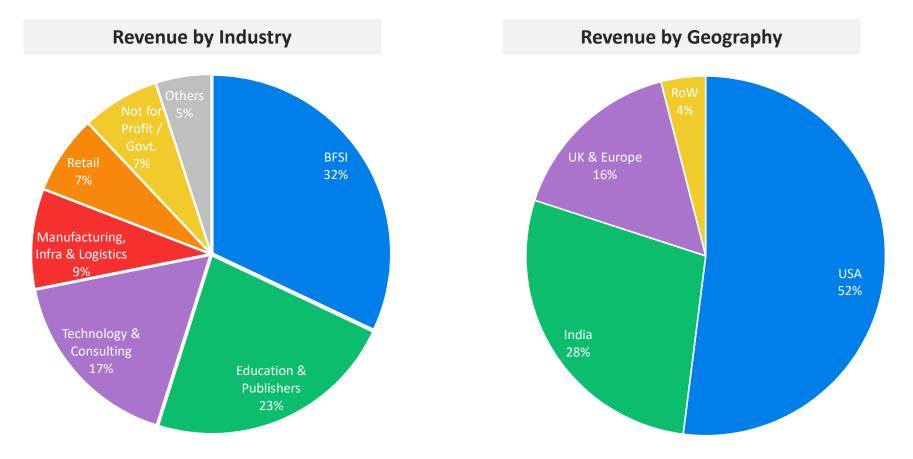


## Revenue Segment Analysis – Q3FY22 (Figures in INR Million)



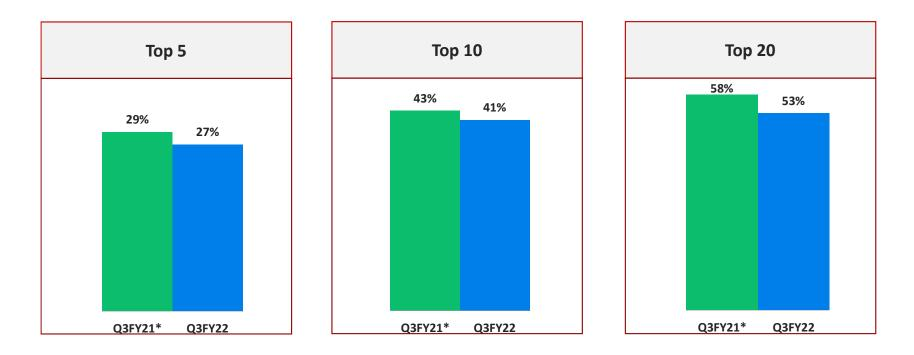
## **Revenue Segment Analysis – Q3FY22**





## **Client Concentration – Q3FY22**

#### Client concentration maintained at a comfortable level



\* Q3FY21 figures are excluding Cignex

#### **Key Deal Wins**



National Capital Region Transport Corporation (NCRTC) awarded Automatic Fare Collection contract for Delhi - Meerut RRTS Corridor

Rail Vikas Nigam Limited awarded Automatic Fare Collection contract for Kolkata Metro A US based global leader in workforce solutions for Customer Management solutions through nextgeneration digital technology

Expanded relationship with a large bank for developing cutting edge Digital Experiences through a dedicated offshore delivery centre

A large Middle East bank for digital transformation of their legacy applications through an offshore delivery centre A global leader in technology and supply chain services for digital transformation of Finance & Accounting processes using Datamatics IDP product TruCap+

A US based leading mortgage lender to digitally transform their legacy applications

A US based not for profit historical society for media simulation work





#### **About Datamatics**



Growth Strategy & Investment Rationale



**Financial Performance** 



#### Awards & Recognition

## **Key Analyst Coverage**

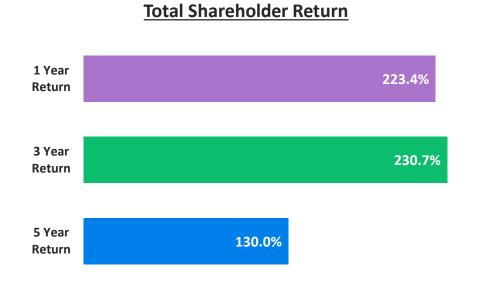


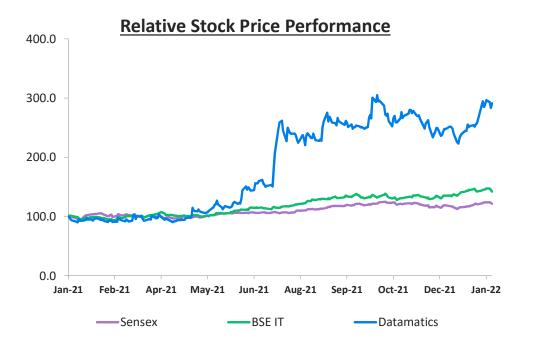
#### **Recognition: Key Awards**



## **Shareholder Value Creation**

D









# **Thank You!**

# **For Further Queries Contact:**

#### Mr. Sandeep Mantri

Chief Financial Officer

investorrelations@datamatics.com

#### Diwakar Pingle / Asha Gupta

- ⊠ dpingle@christensenir.com
- ⊠ agupta@christensenir.com