

January 28, 2023

To,

**National Stock Exchange of India Limited** 

Exchange Plaza, 5<sup>th</sup> Floor, Plot No. C-1, Bandra Kurla Complex, Bandra (E), Mumbai – 400051

**NSE Symbol: MANYAVAR** 

To, **BSE Limited** 

Phiroze Jeejeebhoy Towers Dalal Street, Fort, Mumbai – 400001

**BSE Scrip Code: 543463** 

Sir / Madam,

<u>Sub</u>: <u>Disclosure under Regulation 30 of the Securities and Exchange Board of India</u>
(<u>Listing Obligations and Disclosure Requirements</u>) Regulations, 2015 - Copy of
Investor's Presentation January 2023 of Vedant Fashions Limited ('the Company')

In accordance with Regulation 30 read with Schedule III of SEBI (Listing Obligations and Disclosure Requirements) Regulations, 2015 ("Listing Regulations"), please find enclosed a copy of 'Investor Presentation' in connection with the Unaudited Standalone and Consolidated Financial Results of the Company for the quarter and nine-months ended December 31, 2022.

The aforesaid information is being uploaded on the Company's website (www.vedantfashions.com).

We request you to kindly take the aforesaid information on record and disseminate the same on your respective websites.

Thanking you.

For, Vedant Fashions Limited

**Navin Pareek** 

Company Secretary and Compliance Officer

ICSI Memb. No.: F10672

Encl - As above





















**Vedant Fashions Limited** 

#### Disclaimer

This presentation and the accompanying slides (the "Presentation"), which have been prepared by **Vedant Fashions Limited** (the "Company"), have been prepared solely for information purposes and do not constitute any offer, recommendation or invitation to purchase or subscribe for any securities, and shall not form the basis or be relied on in connection with any contract or binding commitment whatsoever. No offering of securities of the Company will be made except by means of a statutory offering document containing detailed information about the Company.

This Presentation has been prepared by the Company based on information and data which the Company considers reliable, but the Company makes no representation or warranty, express or implied, whatsoever, and no reliance shall be placed on, the truth, accuracy, completeness, fairness and reasonableness of the contents of this Presentation. This Presentation may not be all inclusive and may not contain all of the information that you may consider material. Any liability in respect of the contents of, or any omission from, this Presentation is expressly excluded

Certain matters discussed in this Presentation may contain statements regarding the Company's market opportunity and business prospects that are individually and collectively forward-looking statements. Such forward-looking statements are not guarantees of future performance and are subject to known and unknown risks, uncertainties and assumptions that are difficult to predict. These risks and uncertainties include, but are not limited to, the performance of the Indian economy and of the economies of various international markets, the performance of the industry in India and world-wide, competition, the company's ability to successfully implement its strategy, the Company's future levels of growth and expansion, technological implementation, changes and advancements, changes in revenue, income or cash flows, the Company's market preferences and its exposure to market risks, as well as other risks. The Company's actual results, levels of activity, performance or achievements could differ materially and adversely from results expressed in or implied by this Presentation. The Company assumes no obligation to update any forward-looking information contained in this Presentation. Any forward-looking statements and projections made by third parties included in this Presentation are not adopted by the Company and the Company is not responsible for such third-party statements and projections. All Maps used in the presentation are not to scale. All data, information, and maps are provided "as is" without warranty or any representation of accuracy, timeliness or completeness.



<b>About Vedant I</b>	ashions	of o						05	
Key Investmen	t Highlig	ghts/ 0	ur Stre	ngths			5 %	09	
Our Growth Str	rategy						- F	12	
Q3 & YTD Dec F Performance	Y23 Key	Highl	ights, U	Ipdate a	nd Fina	ncial	<u>~~</u> ~~~~	14	
Financial Sum	mary						<del>-</del>	21	

Abo	ut Ved	ant Fa	ashion	S							<u> </u>	05
Key	Invest	ment	Highli	ghts	Qur S	treng	ths					0.9
Our	Growt	h Stra	ategy									12
Q3 8	YTD I	Dec F	Y23 Ke	y Hig	hlight	s, Upo	date a	nd Fi	nancia	al 🥌		14
Perf	orman	ce										
Fina	ncial S	Sumn	nary 🍣									21

#### **Introduction to Vedant Fashions**

#### **Indian Wedding and Celebration Wear Brands**

Headquartered in Kolkata, incorporated in 2002 by Mr. Ravi Modi, Vedant Fashions offers Indian wedding & celebration wear for men, women & kids

Largest company in India in men's Indian wedding & celebration wear by Revenue, OPBDIT<sup>1</sup> & PAT\*. Commands dominant position in conventionally unorganized market

Manyavar brand is category leader in branded Indian wedding & celebration wear market with pan-India presence\*

Growing presence in women's Indian wedding & celebration wear with Mohey - Largest brand by number of stores with pan-India presence\*











One-stop destination with wide product portfolio for every celebratory occasion; aspirational yet value-for-money offering

Omni-channel network of EBOs. MBOs, LFS & Online (own website, mobile app & leading lateral e-commerce platforms)

Delivers aristocratic & seamless customer experience via aesthetic franchiseeowned EBOs

Retail footprint (Q3 FY23) of 1.4 mn sq. ft. across India (626 EBOs<sup>2</sup> in 242 cities & towns in India) and Overseas (14 EBOs in USA, Canada & UAE)



### What makes Manyavar Special

#### **Aspirational Yet Value for Money**



- Aspirational Brand with Aristocratic & seamless customer experience
- Uniform pricing across online & offline channels in India
- No discounts/ end-of-season sales for Manyavar brand
- Multi Decade growth Opportunity for the Category from here

#### **Multi-brand Product Portfolio**



- One-stop destination with wide product portfolio for men, women & kids catering to all celebratory occasions across price points
- Low level of obsolete & dead stock
- 52 Week Design collection Model

#### **Strong Control Over Entire Ecosystem**



- Strong design capabilities with data-driven/ AI backed decision-making and demand forecasting
- Tech-driven unique supply chain & inventory mgmt.
   with Automated Replenishment System at pin code level
- Integrated secondary sales network with full visibility of products sold at our stores
- Having First mover advantage, VFL scaled up and organized highly unorganized and fragmented category

## **Curated Marketing Strategy with Multi Channel Presence**



- Emotional connect with theme-based campaigns
- Celebrity brand ambassadors
- Omni-channel network with pan-India presence

#### **Industry Leading Economics**



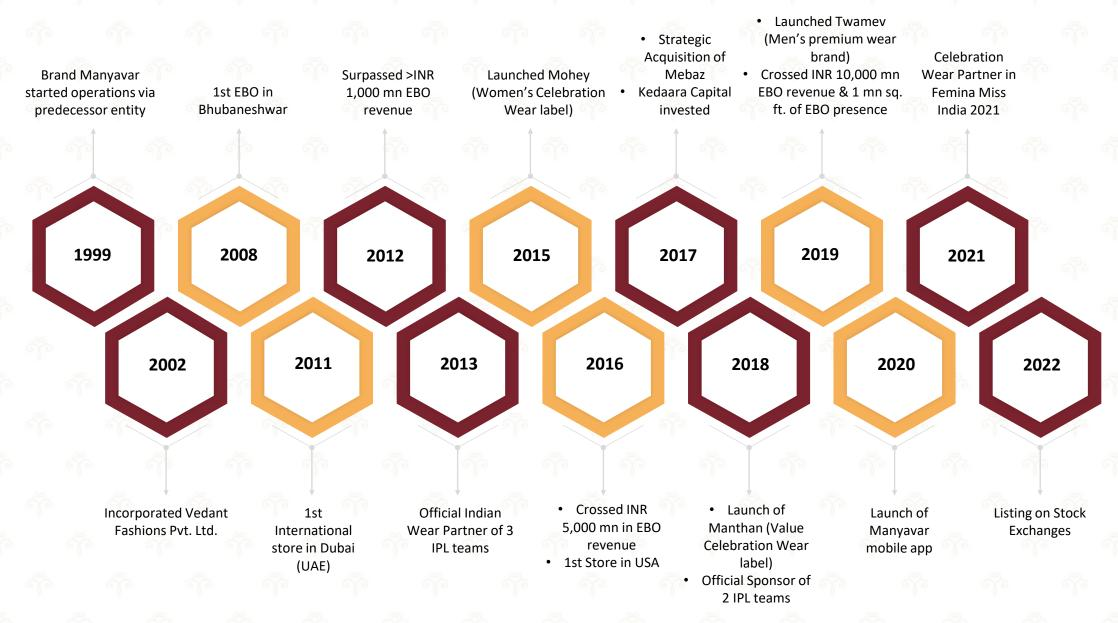
- World Class Financial Matrix in apparel retail being largest company in India in men's Indian wedding & celebration wear by Revenue, OPBDIT & PAT\*
- Asset light & franchisee-led EBO distribution model with high cash conversion ratio
- Leads the peer set in terms of financial & operational metrics

#### **Strong Corporate Governance**



- Experienced management with rich functional expertise
- Big 4 statutory auditor coupled with eminent Board of Directors
- Embraces ESG & promotes CSR

#### **Evolution Over the Years**





Abo	ut Veda	nt Fas	hions										05		
Key	Investr	nent H	Iighlig	hts/C	ur St	treng	ths				6	9	09		
Our	Growth		egy										12		
Q3 8	k YTD D	ec FY2	23 Key	Highl	ights	, Upd	ate ai	nd F	inar	icial	_		<b>14</b>		
	ormano														
Fina	ancial S	umma	ry										21		

## **Key Investment Highlights/Our Strengths**

Large & growing Indian wedding & celebration wear market driven by an increased spending on such wear

Market leader in Indian celebration wear market with diversified brand portfolio across value spectrum for entire family

Unique business model combining asset-light brand play along with seamless purchase experience; no end of season sales/ discounts for Manyavar brand

Attractive marketing initiatives of creating connections through emotions


Widespread pan-India multi-channel presence through EBO network with scalable franchisee model

Technology-based supply chain network with strong processes in place

Experienced & professional leadership team

Experienced Board of Directors aided by professional partners

Strong growth trajectory with industry leading margins, return metrics & healthy cash generation





## **Diversified Brand Portfolio Catering to Aspirations of Entire Family**

Brands	(Manyavar	(Mohey	twamev	Mebaz	MANTHAN
Year	1999 <sup>1</sup>	2015	2019	20172	2018 <sup>3</sup>
Target Group	Men, Boys	Women	Men 🧬	Men, Women, Kids	Men 🥎
Price Spectrum	Mid-Premium	Mid-Premium	Premium	Mid-Premium to Premium	Value
Distribution	EBOs, MBOs, LFS, E-commerce	EBOs & E-commerce	EBO's	EBO's	MBOs, LFS, E-commerce
Product Portfolio	<ul> <li>Men: Kurta, Indo-western, Sherwani, jacket, accessories</li> <li>Kids: Kurta set, jacket set, Indo-western, accessories</li> </ul>	<ul><li>Lehenga</li><li>Saree</li><li>Gown</li><li>Accessories</li></ul>	<ul> <li>Kurta set</li> <li>Sherwani</li> <li>Indo-western</li> <li>Suit</li> <li>Accessories</li> </ul>	<ul> <li>Men: Kurta, Indo-western, Sherwani, Jacket, Suit, Accessories</li> <li>Women: Lehenga, Saree, Suit, Kurti</li> <li>Kids: Lehenga, Gown, Frock, Kurta, Suit, Accessories</li> </ul>	<b>❖</b> Kurta
Key Attributes	<ul> <li>Category leader in branded Indian wedding &amp; celebration wear market with a pan-India presence*</li> <li>Other brands in the category only 1/7th the size of Manyavar</li> <li>No end of season sales or discounts for Manyavar brand</li> </ul>	<ul> <li>Largest brand by number of stores, with pan-India presence focusing women's Indian wedding &amp; celebration wear*</li> <li>Benefit from Manyavar's leadership position &amp; pan-India EBO footprint</li> <li>Celebrity brand ambassador &amp; campaigns like "#Dulhan wali feeling"</li> </ul>	<ul> <li>Upscale consumer experience</li> <li>Cross-sell premium offering to Manyavar customers</li> <li>Priced between Manyavar &amp; luxury boutique brands</li> </ul>	<ul> <li>South India focused regional brand; strong presence in AP &amp; Telangana</li> <li>One-stop shop for ethnic celebration need of entire family</li> <li>Rich heritage brand with strong legacy</li> </ul>	<ul> <li>Large blend of product designs at value prices</li> <li>Aims to cater to sizable number of mid-market weddings &amp; other celebrations</li> </ul>



Ab	out V	edant F	ashions	5 %								05		
Ke	y Invo	estmen	t Highli	ghts/(	Our St	treng	ths					0.9		
Ou	ır Gro	wth Str	ategy						ক <u>ৃ</u>	8	V	12		
		D Dec F				s, Upd	ate a	inanc	ial –			<b>14</b>		
Fin	nancia	al Sumn	nary 🥎									21		

## **Our Growth Strategy**



Retail Expansion within and outside India



**Up-selling and cross-selling initiatives** 



**Enhancement of brand appeal through targeted marketing initiatives** 



Significant potential and space for growth of our emerging brands



Disciplined approach towards acquisitions









<b>About Vedan</b>	t Fashions	SP					05	
Key Investme	ent Highli	ghts/O	ur Strei	ngths			0.9	
Our Growth S	Strategy						12	
Q3 & YTD Dec Performance				pdate a	iiciai	<u>~</u>	14	
φ φ								
Financial Sur	nmary						21.	

## **Company key Performance Highlights**

Revenue from Operations (Y-o-Y Growth) 9M: 36.1 % Q3: 14.7 %

Gross Margin % 9M: 67.8 % Q3: 67.8 %

EBITDA Margin % 9M: 50.0 % Q3: 51.2 %

PAT Margin % 9M: 31.6 % Q3: 34.1 %

PAT (Y-o-Y Growth) 9M: 41.6 % Q3: 17.6 %

- Company expanded its retail footprint presence by adding ~58 k sq. ft. retail area in Q3FY23 and 1.29 lacs sq. ft. retail area in 9MFY23, with total retail presence of 13.9 lakhs sq. ft. as of Dec 2022;
- ❖ Company recorded Retail growth (Sale of our Customers) of 47.6% in 9MFY23 compared to pre covid period of 9MFY20, and retail growth of 28.2% in 9MFY23 over 9MFY22;
- Company witnessed Retail growth (Sale of our Customers) of +29.6% in Q3FY23 compared to pre covid period of Q3FY20;
- Company recorded SSSG growth of 16.9% in 9MFY23 compared to pre covid period of 9MFY20, and SSSG growth of 19% in 9MFY23 over 9MFY22;
- Q3 FY23 had **significantly lower wedding dates** nationally; Company has witnessed very sharp recovery since January and business is progressing in line with the expectations of management;



### Wide Pan-India Reach and Presence including International Markets

Presence (As of Dec'22)

1.4 mn Sq. ft.

EBO's Area\*
(Including 31K area of Intl. Stores in 3 Countries)

640

EBO's\* (Including 14 Intl. EBO's)

242

Cities and towns in India

Net Rollout (Q3 FY23)

58 k Sq. ft.

EBO's Area

14

EBO's

**Net Rollout (YTD Dec '22)** 

129 k Sq. ft.

EBO's Area (Including 6.5k area of Intl. EBO's)

45

EBO's (Including 2 Intl. EBO's)





## **Key Financial Highlights (Consolidated)**

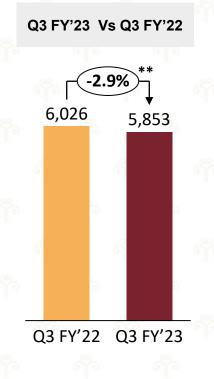
INR in mn





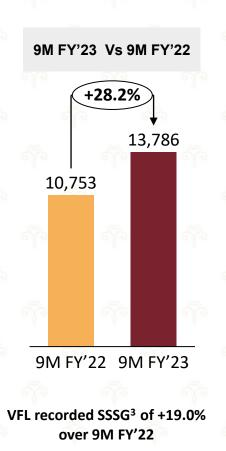
Note: (1) Gross Profit = Revenue from Operations - Cost of Goods Sold; Cost of Goods Sold = Cost of Material Consumed + Changes in Inventories of finished goods & Work-in-progress + Purchase of stock-in-trade + Job Charges; Gross Margin = Gross Profit ÷ Revenue from Operations (2) Note for EBITDA = PBT + Finance cost + Depreciation - Interest Income on fixed deposits, bonds & debentures - Dividend Income - Profit on sale of investments - Profit on fair valuation of investments carried at FVTPL

#### **Retail Performance Vs FY22** (Sale of our Customers<sup>1</sup>) across Channels

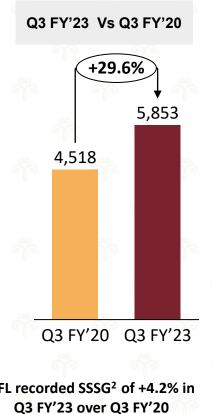


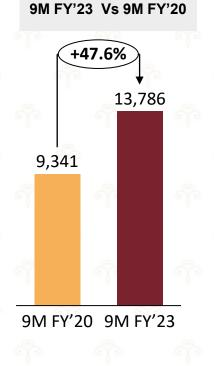
VFL recorded SSSG<sup>2</sup> of -8.7% \*\*

in Q3 FY'23 over Q3 FY'22



#### **Retail Performance Vs FY20** (Sale of our Customers<sup>1</sup>) across Channels





VFL recorded SSSG<sup>2</sup> of +4.2% in

VFL recorded SSSG<sup>3</sup> of +16.9% over 9M FY'20



<sup>\*\*</sup> Significant Lower Wedding Dates in Q3 FY23

## Profit and Loss Statement Q3 and YTD Dec FY23 (Consolidated)

INR in mn

		Quarte	r ended	Nine Mon	Nine Month ended				
	Particulars	Dec 31, 2022	Dec 31, 2021	Dec 31, 2022	Dec 31, 2021	31-Mar-22			
		(Unaudited)	(Unaudited)	(Unaudited)	(Unaudited)	(Audited)			
Sr.no	Income:	G X o	els els	GY O	Lo elo	e lo			
L	Revenue from operations	4,414	3,847	10,133	7,446	10,408			
II .	Other income	100	114	268	388	499			
	Total income (I + II)	4,514	3,961	10,401	7,834	10,908			
IV	Expenses:		U.						
	Cost of materials used		~~~~~~~~~~~~~~~~~~~~~~~~~~~~~~~~~~~~~~						
	- Raw materials	385	352	1,130	772	1,152			
	- Accessories & packing materials	52	54	146	121	176			
	Purchases of stock-in-trade	721	592	1,715	1,174	1,706			
	Changes in inventories of finished goods, work-in-progress and stock-in-trade	16	22	(435)	(142)	(366)			
9	Employee benefits expense	153	179	418	409	575			
	Finance costs	75	76	230	198	284			
	Depreciation and amortisation expense	251	244	763	675	944			
	Other expenses	843	734	2,130	1,593	2,206			
	Total expenses	2,495	2,252	6,097	4,800	6,678			
			<u>~</u>						
V	Profit before tax (III-IV)	2,019	1,710	4,304	3,034	4,230			
	~ ~ ~ ~ ~ ~ ~ ~ ~ ~ ~ ~ ~ ~ ~ ~ ~ ~ ~		6°3						
VI	Tax expense/(credit):		V						
	- Current tax	511	429	1,097	749	1,057			
	- Deferred tax charge/(credit)	5	3	5	23	24			
VII	Profit for the period / year (V-VI)	1,504	1,278	3,202	2,262	3,149			



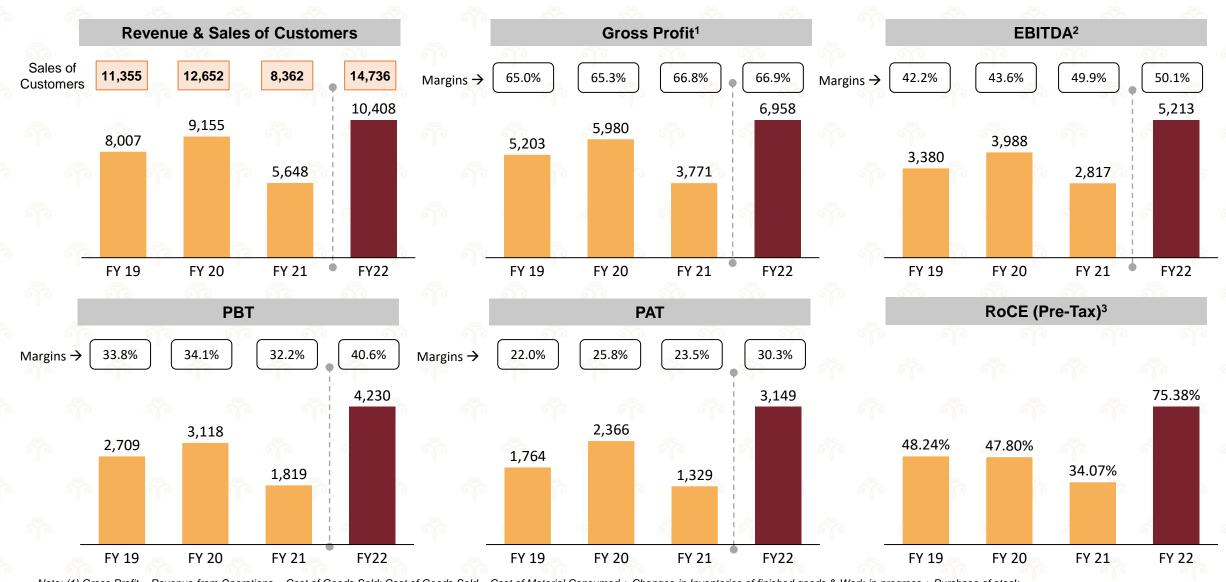
## **Marketing Campaign**



Abo	ut Ve	dan	t Fash	ions										05	5	
Key	Inve	stme	ent Hi	ghlig	ghts	<b>60</b> 1	ur S	tren	ngth	S				0.9	6	
Our		vth S	Strate	<b>) \</b>										12		
Q3 & Perfe			c FY23											<b>1</b> 4	l P	
Fina	ncia	l Sur	nmary	y								€ O	9	21	6	

## **Long Track Record of Strong Growth Trajectory**

INR in mn





Note: (1) Gross Profit = Revenue from Operations - Cost of Goods Sold; Cost of Goods Sold = Cost of Material Consumed + Changes in Inventories of finished goods & Work-in-progress + Purchase of stockin-trade + Job Charges; Gross Margin = Gross Profit - Revenue from Operations (2) EBITDA = PAT + Finance costs + Total tax expense + Depreciation - Other finance income (3) ROCE = Numerator = PBT + Finance cost – (Interest income on fixed deposits, debentures + Profit on sale of investments + Profit on fair valuation of investments carried at FVTPL + Dividend income from mutual funds) Denominator = Net worth – (Current investment + Non current investment + Other bank balance)

#### **Awards and Accolades**



"Dream Employer of the Year"
World HRD Congress

"The Best of Bharat" Awards
E4M Pride of India

"Most Admired Fashion Brand of the year: Men's Indianwear" Images Fashion Award



"Most Admired Retailer of the year Marketing and Advertising campaign" Mapic India

"Best Employer Branding Award"
World HRD Congress and Stars Group



"Men's Indianwear"
Images Excellence Award

"Retail Marketing Campaign of the Year #TaiyaarHokarAaiye" ET Now

"Excellence in Business Performance – Turnover between INR 300 Crore and 1,000 Crore" ET Bengal Corporate Award



"Transformational Contribution to Indian Apparel and Retail Industry" Ministry of Textiles and the Clothing Manufacturers Association of India

Times Business Award for 
"Best Men's Ethnic Wear Brand (East)"
Times Group

"Retail Marketing Campaign of the Year" ET Now



"Most Admired Retailer of the Year Marketing & Promotions Campaign" Images Retail Award



"Most Admired Fashion Brand of the year: Men's Indian Wear" Images Fashion Award



"National Retailer of the Year"
4th Annual Indian Retail & Indian eRetail
Awards

"Excellence in Supply Chain Management & Fulfillment"
Images Retail Tech Award

"Highest Job Creator - above INR 300 crore to INR 1000 crore"

ET Bengal Corporate Award



"Fastest Growing Company-maximum turnover INR 300 crore" ET Bengal Corporate Award

"Pioneer in Ethnic Retail Business"
ABP News



"Iconic Men's Ethnic Brand"
Central Icons



"Best Men's Ethnic Wear Brand"
Central Icons



## Glossary

Term	Description
Company	Vedant Fashions Limited
Crisil Report	The report titled "Assessment of the apparel industry with a special focus on Indian wedding and celebration wear market in India" dated Sep-2021 as updated by the addendum dated December 2021 prepared by CRISIL
ЕВО	Exclusive brand outlets of a brand or company
ERP	Enterprise resource planning system
Indian wedding & celebration wear	Apparel worn on special occasions such as weddings; close-knit family functions like puja, house warming, etc.; festivals such as Diwali, Eid, Holi and Rakshabandhan; and other events such as Independence Day and Republic Day
Indo-western	Combination of traditional Indian ethnic apparel & western wear
LFS	Large format stores
МВО	Multi-brand outlets
Men's ethnic wear or apparel	Apparel including Kurtas, Indo-westerns, Sherwanis, jackets & other accessories
OPBDIT	Operating profit before depreciation, interest & tax
Ready-to-wear	Apparel made for general market & sold through shops rather than made to order for an individual customer
RSP	Retail selling price
Sales of Customers	Includes sales of products of Company's brands (a) made by Company's EBOs, LFSs & online channel customers, & (b) made by Company to MBOs (including shop-in-shops) & certain lateral e-commerce platforms customers at RSP
SIS (Shop-in-shops)	An arrangement where a separate retail space is allocated in stores for retailing Company's products
Women's ethnic wear or apparel	Apparel such as lehengas, sarees & stitched suits



# Thank You

#### **Company:**



Vedant Fashions Limited CIN: L51311WB2002PLC094677

**Investor Relations Team** 

investor.relations@manyavar.com

www.vedantfashions.com

#### **Investor Relations Advisors:**



Orient Capital (a division of Link Group)
Mr. Rajesh Agrawal
+91 99674 91495

rajesh.agrawal@linkintime.co.in

Ms. Rasika Sawant +91 95944 57518 rasika.sawant@linkintime.co.in