

January 31, 2023

BSE Limited	National Stock Exchange of India Limited
Corporate Relationship Department,	Exchange Plaza, 5 th Floor,
1 st Floor, New Trading Ring,	Plot No. C/1, G Block
Rotunda Building, P J Towers,	Bandra-Kurla Complex, Bandra (E),
Dalal Street, Fort, Mumbai – 400 001	Mumbai-400051
corp.relations@bseindia.com	<u>cmlist@nse.co.in</u>
<u>Scrip Code: 532286</u>	Symbol: JINDALSTEL

Dear Sir / Madam,

<u>Subject</u>: <u>Intimation under Regulation 30 of the Securities and Exchange Board of India</u> (Listing Obligations and Disclosure Requirements) Regulations, 2015 – Investor <u>Presentation</u>

Please find enclosed herewith the Earnings Presentation for 3rd quarter ended on December 31, 2022, of Financial Year 2022-23.

The intimation will also be uploaded on the website of the Company at <u>www.jindalsteelpower.com</u>.

This is for your information and record purposes.

Thanking you.

Yours faithfully, For **Jindal Steel & Power Limited**

Anoop Singh Juneja Company Secretary

Encl: as above

Jindal Steel & Power Limited

3QFY23 Earnings Presentation January 31, 2023



Safe Harbour Statement



This presentation may contain certain forward looking statements concerning steel sector, economy and JSP's future business prospects and business profitability, which are subject to a number of risks and uncertainties and the actual results could materially differ from those in such forward looking statements. The risks and uncertainties relating to these statements include, but are not limited to, risks and uncertainties regarding fluctuations in earnings, our ability to manage growth, competition (both domestic and international), economic growth in India and the target countries for exports, ability to attract and retain highly skilled professionals, time and cost over runs on contracts, our ability to manage our international operations, government policies and actions with respect to investments, fiscal deficits, regulations, etc., interest and other fiscal costs generally prevailing in the economy. Past performance may not be indicative of future performance. We do not undertake to update our forward-looking statements. This presentation is not intended, and does not, constitute or form part of any offer, invitation or the solicitation of an offer to purchase, otherwise acquire, subscribe for, sell or otherwise dispose of, any securities in JSP or any of it's subsidiary undertakings or any other invitation or inducement to engage in investment activities, neither shall this presentation are purely indicative & provisional and could change later. Estimates regarding economy, steel & power sector, company and related areas are purely indicative and could change with market conditions and host of other factors.

Building a nation of our dreams

OVER 3 DECADES OF EXCELLENCE

JSP is focused towards building world-class capabilities to make India self-reliant and a global economic powerhouse





Company Snapshot

Macro and Sectoral Update

Business Update

Social Initiatives

3QFY23 Results





MISSION

Building Nations, Empowering Communities.

VISION

An ever-flourishing company focused on nation building, value creation and sustainable development.

VALUES

- Extreme Ownership
- Better Than Before
- Respect For People
- Sustainability

JSP at a Glance



Growth Focussed	Scaling up world-class, integrated steel production capacity	Innovative, value-added products to support India's infrastructure creation	High performance, customer-centric culture
Strong Balance Sheet	Net Debt/EBITDA at 0.66x	Expansion programme to boost FCF	Targeting Net Debt / EBITDA < 1.50x across commodity cycle
Sustainability Driven	World's first and largest coal gasification plant for steel- making	200 km eco-friendly slurry pipeline	Positively impacting 2.5 million lives



Company Snapshot

Macro and Sectoral Update

Business Update

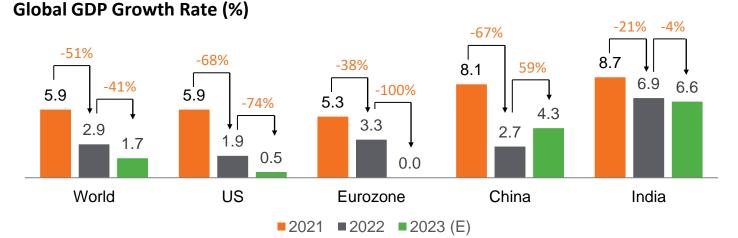
Social Initiatives

3QFY23 Results



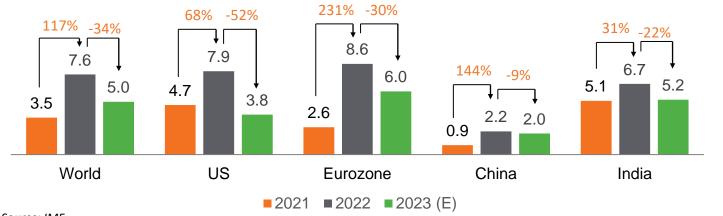
World Economic Outlook

Macro and Sectoral Update



Source: World Bank





- Global central banks have increased policy rates to fight inflation
- Ongoing Russia Ukraine conflict continues to pressurize global demand supply balance
- Concerns remain over recession in the EU and the US
- Global GDP growth forecast for CY23E revised down to 1.7% from 3%
- Correction in India's GDP growth forecast for CY23E is lowest among the large economies
- China's Covid situation likely to peak out in next 2-3 months
- Opening of Chinese economy is positive for commodities

Global Steel Scenario



World Steel Production

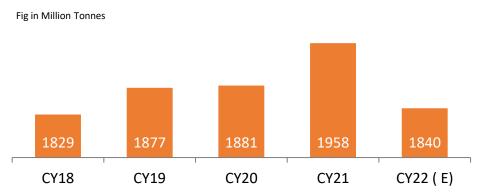


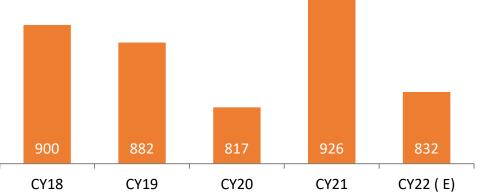
Fig in Million Tonnes

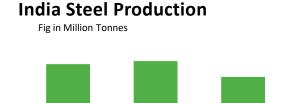
CY20

CY21

CY22 (E)



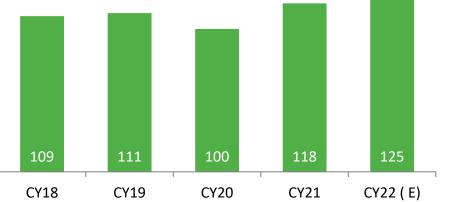




CY19

China Steel Production

CY18



Global crude steel production is expected to decline 6% YoY in CY22 driven by a 10% decline in World ex-China production mainly in CIS & EU.

٠

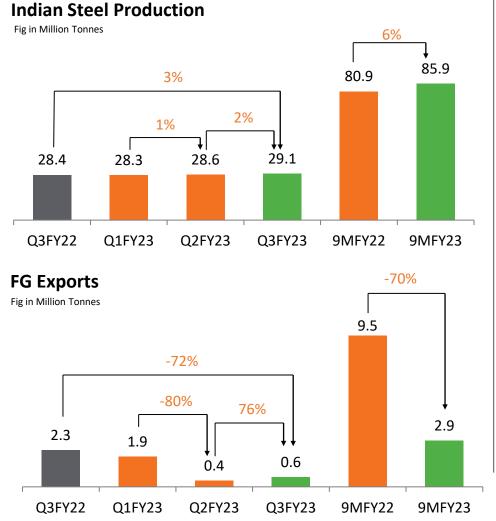
- We expect steel production in China to decline 2.4% YoY in C22.
- While global and Chinese steel production have been declining, Indian steel production has been steadily rising driven by strong domestic consumption

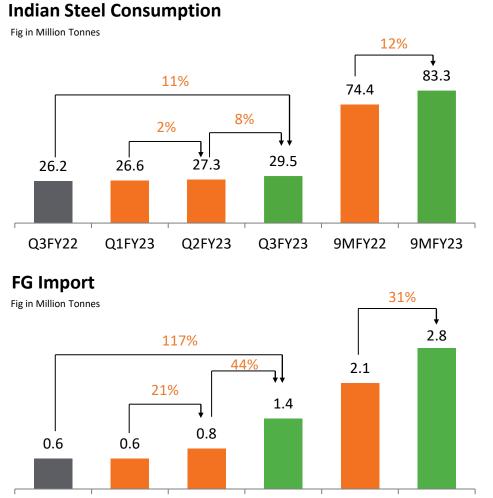
Source: WSA & Internal research

Jindal Steel & Power



India Steel Scenario





Q1FY23

*Numbers are excluding stainless steel

Q3FY22

Q2FY23

Q3FY23

9MFY22

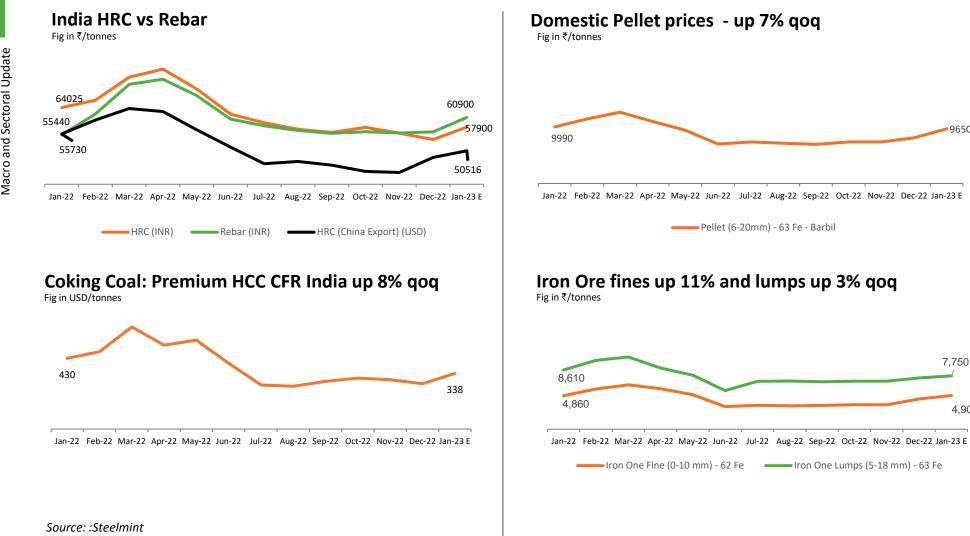
9MFY23

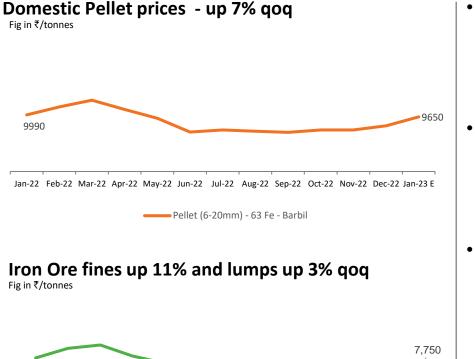
Source: JPC

- Indian steel production grew 3% YoY and 2% QoQ during 3QFY23
- Consumption during the quarter grew at a robust pace of 11% YoY and 8% QoQ
- For 9MFY23, India was a marginal net exporter by 0.1mt due to imposition of export duty compared to 7.4mt net exports in 9MFY22

Key Steel and RM Prices Trend







Iron One Fine (0-10 mm) - 62 Fe Iron One Lumps (5-18 mm) - 63 Fe

- Rising COVID cases in China led to weakness in steel prices in the beginning of 3QFY23
- However, China reopening resulted in uptick in steel demand and consequently prices
- Rebar prices did not correct in line with HRC and bounced sharply and is now trading at a premium to HRC
- JSP being more focused on long steel products benefited from this trend

4.900

Jindal Steel & Power



Company Snapshot

Macro and Sectoral Update


Business Update

Social Initiatives

3QFY23 Results



Growth Drivers



Business Update

World-class Assets



Mining		Iron Making (10.42 MTPA)	Liquid Steel (9.60 MTPA)	Finished Steel (6.65 MTPA)
Iron-ore: Tensa 3.11 MTPA Kasia 7.5 MTPA	Coal: Utkal-C 3.37 MTPA Utkal-B1 & B2 8 MTPA Gare Palma IV/6 4 MTPA Mozambique 5 MTPA South Africa 1.2 MTPA Australia 1.2 MTPA	Direct Reduce Iron (DRI) 3.12 MTPA Blast Furnace (BF) 7.30 MTPA	Steel Melting Shop (SMS) 9.60 MTPA	Wire Rod Mill (WRM) 0.60 MTPA Rail Mill 0.75 MTPA Beam & Structure Mill (BSM) 0.70 MTPA Plate Mill 2.20 MTPA Bar Rod Mill (BRM) 2.40 MTPA
Raigarh (Chhattisgarh)		Angul (Odisha)	Barbil (Odisha)	Patratu (Jharkhand)
BF 3.05 MTPA DRI 1.32 MTPA SMS 3.6MTPA Plate Mill 1.00 MT Rail Mill 0.75 MTPA BSM 0.70 MTPA	PA A	CGP 225,000 Nm3/Hr BF 4.25 MTPA DRI 1.8 MTPA SMS 6 MTPA BRM 1.4 MTPA Plate Mill 1.2 MTPA	Pellet Plant 9 MTPA	WRM 0.60 MTPA BRM 1.0 MTPA
CPP 824 MW Power		CPP 810 MW CPP- 1050 MW# .iquid Steel Finished Steel		

• CMDPA for all three Coal Mines was signed on August 17, 2022

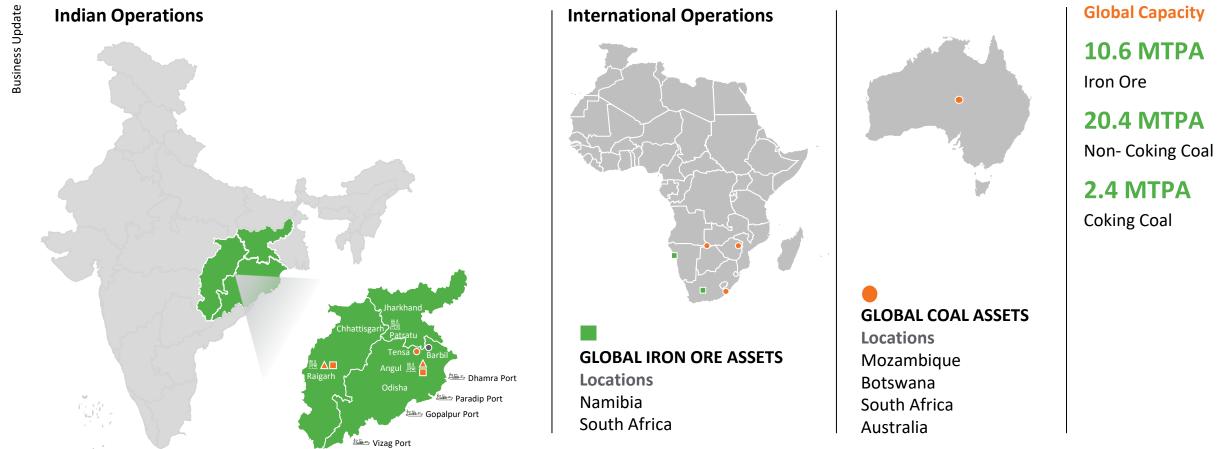
• (#) Acquired 1050MW thermal power plant under construction in slump sale under IBC

Jindal Steel & Power

Integrated Value Chain



Strategically Located Operations



● Pellet plant ● Iron ore mine 📕 Thermal Coal Mine 🔺 CPP 🚈 Port 💾 Steel plant

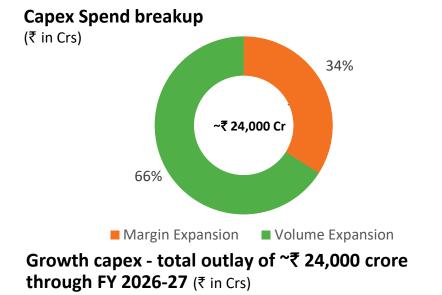
Jindal Steel & Power

Note: Map is for illustrative purpose only and not to scale

Focused Capacity Expansion

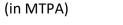


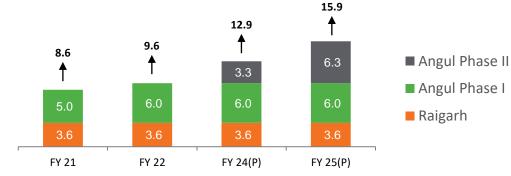
Scaling-up for Market Leadership





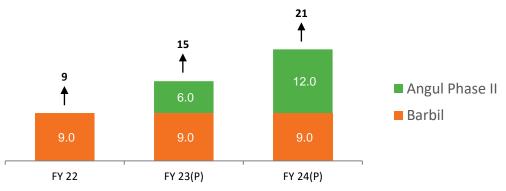
Crude Steel Capacity





Pellet Capacity






Doubling Capacity at Angul by FY25

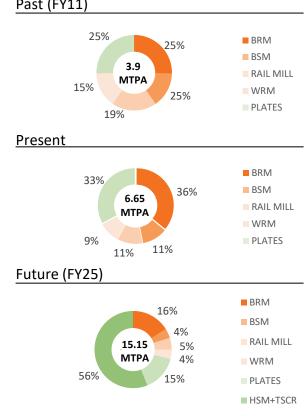


EXPANSION PLANS TO BOOST VOLUMES & EARNINGS

Angul Phase-II : Timeline



FINISHED STEEL CAPACITY



| DRI- Direct Reduced Iron | BF- Blast Furnace | WRM- Wire rod mill | BSM- Beam & structure mill | BRM- Bar rod mill (rebar) | HSM- Hot Strip Mill TSCR – Thin Slab Caster & Rolling |

* Acquired 1050MW thermal power plant under construction in slump sale under IBC.

Innovating to Meet 'Significant Unmet Needs' of Customers



Initiatives	Customer group	Result
Smart and innovative construction solution including speed floor, cut & bend rebars, weldmesh, fabricated building and light gauge structures	Construction industry	Faster construction with zero wastage
Special profiles such as triple grouser track shoe	Excavator and mining equipment	Import substitution Sole producer in India
High strength and ultra-high strength plates and rolled structures	Steel based building and infrastructure project	Cost savings of >15% Steel usage saving of > 20% 30% reduction in carbon footprint

Innovating to Meet 'Significant Unmet Needs' of Customers





Initiatives

Largest domestic supplier of quenched & tempered plates for applications that withstand severe impact and abrasion

60E1 1175 HT rails suitable for high-speed and high axle load applications

Head hardened grade 1080 HH rails for critical railway application

Customer group

Yellow goods and Construction equipment

High-speed corridors, bullet trains and heavy haul routes of Indian Railways

Baramulla-Udhampur and Sivok-Rangpo rail project

Result

Import substitution Value added exports under Make in India

Import substitution Critical for infrastructure development in India

Import substitution Critical for infrastructure development in India

Rail profile ZU-1-60 as per IRS-T-12 and 60E1A1 as per EN-13674 for asymmetric rails

Indian Railways

Import substitution Critical for infrastructure development in India

Jindal Steel & Power

Delighting Customer through Seamless Experience





Retail transformation initiatives undertaken with a focus on end consumers and influencers

'Mill to Market' Digital push for improved service delivery and enhanced value creation

Recognition by key customers such as BHEL

41 distributors nationwide with more than 5,000 dealers

Contributing to 'Building the Nation'



Product development for critical and prestigious projects



AIIMS Avantipura Pulwama, Kashmir High strength fabricated structures AIIMS Bilaspur, HP High strength fabricated structures

Chenab Bridge

E410C high strength steel plates and HH 1080 rail

Kolkata Metro

Head hardened rails for Joka-Taratala stretch of Kolkata Metro



Enhancing Brand Equity and Consumer Connect





TVC campaign "Hamesha ke liye" showcases our high product quality

Reach

- **1.6 million** views on You Tube
- Significant traction on social media #HameshaKeLiye campaign



Platinum sponsorship of Indian Super League's **Odisha FC**

Reach 130 million viewers













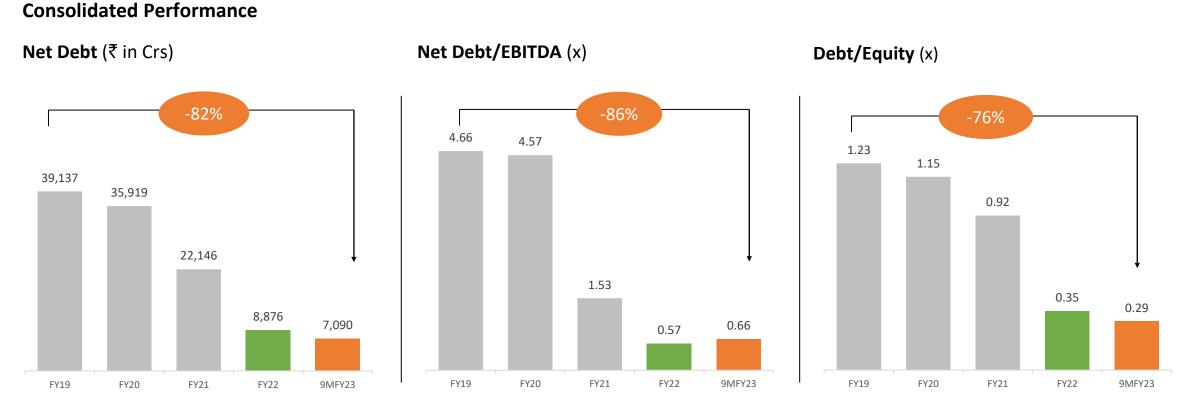
Sponsors of Pro Kabbadi League

Reach 222 million viewers



Strengthening Fundamentals to Drive Sustainable Growth

Business Update





Company Snapshot

Macro and Sectoral Update

Business Update

Social Initiatives

3QFY23 Results



Empowering Our Communities



HEALTH & NUTRITION

VATSALYA aims to reduce Infant Mortality Rate and Maternal Mortality Rate

 Benefitted 33,227 women and children in 3QFY23 (5 lakh women & children so far)

KISHORI EXPRESS addresses adolescent anemia among girls

Benefitted 12,019

 adolescent girls in 3QFY23
 (2.8 lakh girls so far)



EDUCATION

YASHASVI aims to educate on professional, technical & skillbased courses for women and girls from an underprivileged background

 5,630 girls and women enrolled in more than 350 educational institutes across 10 states

ASHA: THE HOPE is a program for the rehabilitation and empowerment of children with special needs and differentlyabled persons

 Special education for ~5,000+ differently-abled children



SKILL EDUCATION

O.P. JINDAL COMMUNITY COLLEGES are open-access college established

at Angul, Punjipathara, and Patratu that impart skills to rural and underprivileged youths in 14 various trades

 Contributed 1.5 lakh+ youths to national skill pool and 2,000+ trainers and assessors

JINDAL LIGHT HOUSE CENTRES

empowers and educates young boys and girls in a participative, inclusive, and expressive manner

 1,000+ youth from rural, semi rural background are imparted customised industry specific skills



RURAL INFRASTRUCTURE

- Construction and renovation of 12+ kms roads in 3QFY23 and 250+ kms road
- Electrification of more than **50** villages so far
- Construction of culverts and major bridges

PROJECT AASHIANA aims to provide financial assistance to homeless people for building houses for their families

 529 homeless people from 13 Indian states are benefitted



SOCIAL INCLUSION

JINDAL PRAYAS CENTRE OF EXCELLENCE provides state-ofart facility for holistic care and nourishment for

 200 abandoned and impoverished children

JINDAL SHEOWS ELDERLY CARE AND WELLNESS CENTER

center-based nourishment, clothing, physical, spiritual, mental health, and rehabilitation facilities to old age persons

 450+ senior citizens are provided nourishment care

National Accolades and Recognitions





National CSR Award, by Ministry of Corporate Affair, Gol (announced in Aug'22)

- CSR in Aspirational Districts/Difficult Terrains in Eastern India
- Contribution in National Priority Areas and support to differently-abled

FICCI CSR Award 2022 for fight against COVID-19

Golden Peacock Award 2022 for Corporate Social Responsibility by Institute of Directors Best Social Impact Award during COVID-19 by World Sustainability Federation

Best Women Empowerment Initiative by Interview Times

Times Business Award for Sustainable Rural Health Care by Times of India



Company Snapshot

Macro and Sectoral Update

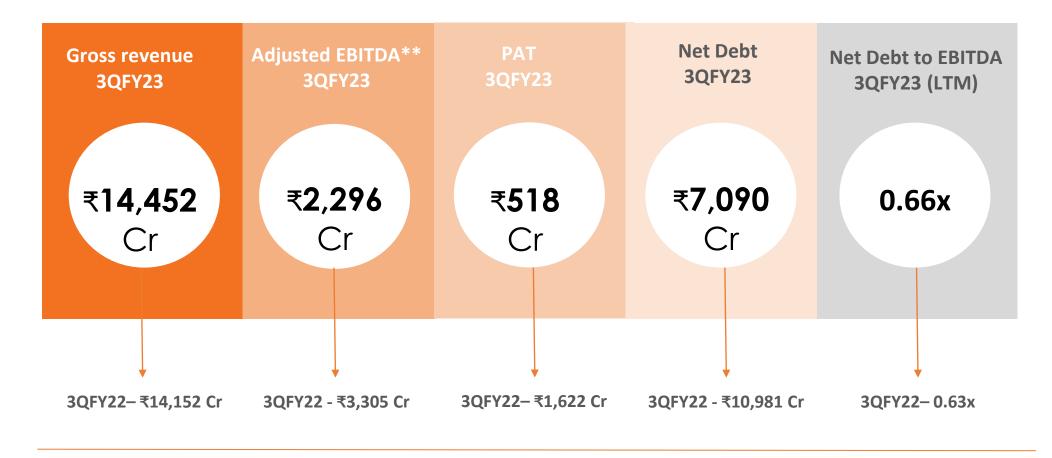
Business Update

Social Initiatives

3QFY23 Results



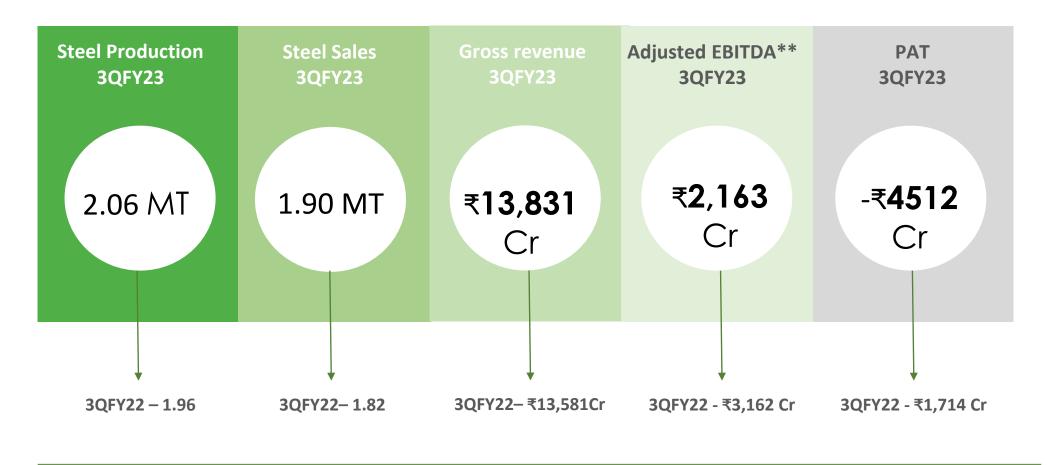
3QFY23 Highlights - Consolidated



** Adjusted for one-off FX gain of INR 82Cr in 3QFY23, INR412Cr in 2QFY23, INR 5Cr in 3QFY22, INR 980 Cr in 9MFY23 & INR 101 Cr in 9MFY22



3QFY23 Highlights - Standalone



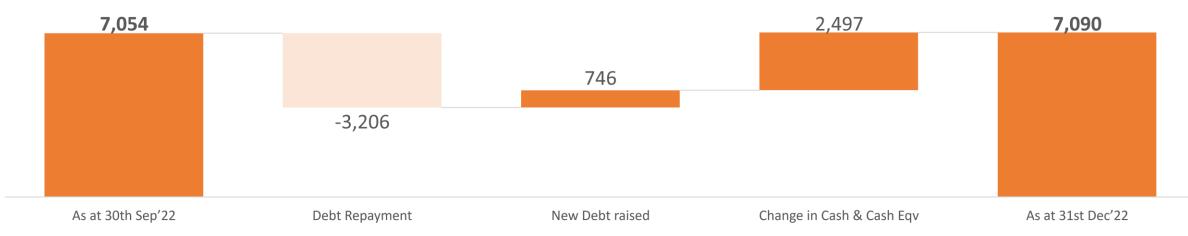
** Adjusted for one-off FX gain of INR 82Cr in 3QFY23, INR412Cr in 2QFY23, INR 5Cr in 3QFY22, INR 980 Cr in 9MFY23 & INR 101 Cr in 9MFY22



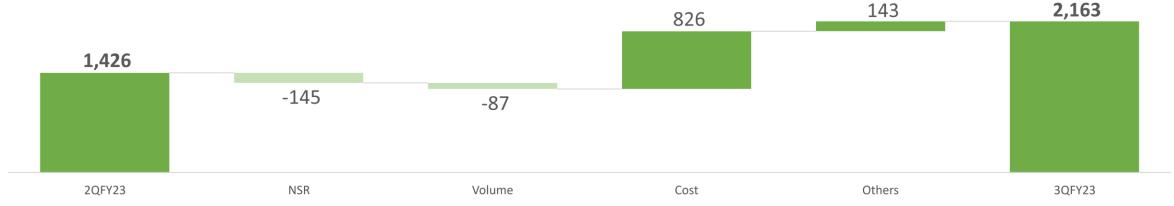
Net Debt and EBITDA bridge



Consolidated Net Debt Movement (QoQ) (₹ in Crs)



Standalone Adjusted EBITDA Movement (QoQ) (₹ in Crs)





3QFY23 Highlights

Augmenting Captive Power

3QFY23 Result

JSP acquired 1,050 MW under construction thermal power plant under IBC

Asset acquired via slump sale Acquisition cost of ₹ 410 Cr. Additional Capex of ~₹ 1,500 Cr. Reduction in carbon footprint due to lower coal consumption

Improving Productivity

JSP Angul tapped highest ever 54 nos. of heats (13,201 MT) from single BOF in a day on 20th Oct 2022, a world record

JSP broke its own record of 52 heats in a single day

Green Initiative

MoU with Greenko for 1,000 MW carbon-free energy Potential reduction of approximately 7 million tonnes of CO_2 annually

Capturing ~2,500 TPD carbon at our Angul Plant



Financial Performance - Standalone

Result		Rs Crore
3QFY23	,	Particulars
30	Gross Revenue*	

Rs Crore	Quarterly performance			YTD performance	
Particulars	3QFY23	2QFY23	3QFY22	9MFY23	9MFY22
Gross Revenue*	13,831	15,118	13,581	43,489	39,605
Net Revenue	11,832	13,107	11,955	37,788	35,601
Adjusted EBITDA**	2,163	1,426	3,162	6,413	12,110
Depreciation + Amortization	544	544	563	1,628	1,682
Finance Cost(net)	343	320	325	921	1,120
PBT (before Exceptional)	1,366	982	2,303	4,882	9,482
Exceptional Gain/(loss)	(7,253)	(1,664)	-	(3,112)	-
PAT (before exceptional)	836	935	1,714	3,843	7,086
Reported PAT /(Loss)	(4,512)	(473)	1,714	1,638	7,086

*Incl. GST (goods and service tax) ** Adjusted for one-off FX gain of INR 82Cr in 3QFY23, INR412Cr in 2QFY23, INR 5Cr in 3QFY22, INR 980 Cr in 9MFY23 & INR 101 Cr in 9MFY22



Financial Performance - Consolidated

Rs Crore	Quarterly performance			YTD performance	
Particulars	3QFY23	2QFY23	3QFY22	9MFY23	9MFY22
Gross Revenue*	14,452	15,534	14,152	44,723	40,752
Net Revenue	12,452	13,521	12,525	39,019	36,746
Adjusted EBITDA**	2,296	1,519	3,305	6,767	12,343
Depreciation + Amortization	608	614	613	1,818	1,825
Finance Cost(net)	346	365	472	1,075	1,514
PBT (before Exceptional)	1,441	953	2,236	4,896	9,152
Exceptional Gain/(loss)	(378)	(898)	-	(1,216)	-
PAT (before exceptional)	897	1,118	1,622	3,717	6,721
Reported PAT /(Loss)	518	219	1,622	2,728	6,721

*Incl. GST (goods and service tax) ** Adjusted for one-off FX gain of INR 82Cr in 3QFY23, INR412Cr in 2QFY23, INR 5Cr in 3QFY22, INR 980 Cr in 9MFY23 & INR 101 Cr in 9MFY22

Well-Positioned to Deliver Value





Stable demand outlook across our diverse product portfolio

Continuously innovating to meet emerging consumer needs with agility

Accelerating our sustainability efforts to achieve carbon neutrality

Strong balance sheet and disciplined capital allocation to deliver growth and value across the commodity cycle



Thank you