CIN: L99999MH1949PLC007039

November 11, 2022

To,

BSE Limited

PhirozeJeejeebhoy Towers, Dalal Street, Mumbai - 400 001

SCRIP CODE: 531120

Security: Equity

The National Stock Exchange of India Limited

Exchange Plaza, Bandra - Kurla Complex,

Mumbai - 400 051

SYMBOL: PATELENG

Security: Equity Shares / Debentures

Dear Sir/Mam,

Subject: Submission of Investor/ Analysts Presentation

Please find enclosed herewith the Investor/ Analysts presentation on the Financial Results of Patel Engineering Limited for the quarter and half year ended September 30, 2022.

This presentation is being submitted in compliance with Regulation 30(6) of the SEBI (Listing Obligations and Disclosure Requirements), Regulations, 2015.

The same is also being made available on the Company's website www.pateleng.com

You are requested to take the same in your records.

Thanking you,

Yours truly,

For Patel Engineering Ltd.

Shobha Shetty Company Secretary Membership No. F10047





PATEL ENGINEERING LIMITED

Disclaimer



This presentation and the accompanying slides have been prepared by Patel Engineering Ltd. (the "Company"), and have been prepared solely for information purposes and do not constitute any offer, recommendation or invitation to purchase or subscribe for any securities, and shall not form the basis or be relied on in connection with any contract or binding commitment whatsoever. No offering of securities of the Company will be made except by means of a statutory offering document containing detailed information about the Company.

This Presentation has been prepared by the Company based on information and data which the Company considers reliable, but the Company makes no representation or warranty, express or implied, whatsoever, and no reliance shall be placed on, the truth, accuracy, completeness, fairness and reasonableness of the contents of this Presentation. This Presentation may not be all inclusive and may not contain all of the information that you may consider material. Any liability in respect of the contents of, or any omission from, this Presentation is expressly excluded.

This presentation contains certain forward-looking statements concerning the Company's future business prospects and business profitability, which are subject to a number of risks and uncertainties and the actual results could materially differ from those in such forward looking statements. The risks and uncertainties relating to these statements include, but are not limited to, risks and uncertainties regarding fluctuations in earnings, our ability to manage growth, competition (both domestic and international), economic growth in India and abroad, ability to attract and retain highly skilled professionals, time and cost over runs on contracts, our ability to manage our international operations, government policies and actions regulations, interest and other fiscal costs generally prevailing in the economy. The Company does not undertake to make any announcement in case any of these forward-looking statements become materially incorrect in future or update any forward-looking statements made from time to time by or on behalf of the Company.





Result Highlights - Q2 FY23

Standalone Profitability Highlights



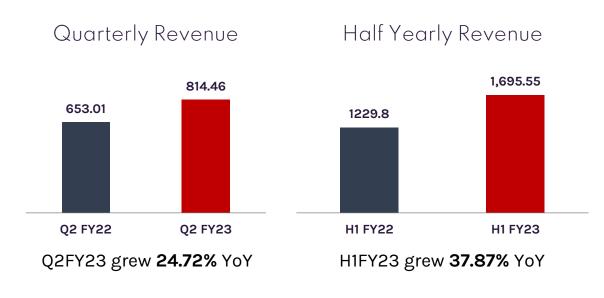
In ₹ Cr

00 5/00		Standalone				
00 EV00						
Q2 FY23	Q2 FY22	Y-O-Y %	H1 FY23	H1 FY22	Y-O-Y %	FY22
814.46	653.01	24.72%	1,695.55	1,229.80	37.87%	3,029.85
703.52	555.75		1,461.79	1,044.49		2,572.31
110.94	97.26	14.07%	233.76	185.31	26.15%	457.54
13.62%	14.89%		13.79%	15.07%		15.10%
(20.13)	(16.95)		(39.34)	(33.60)		(68.34)
(100.55)	(95.74)		(196.17)	(194.38)		(393.37)
37.45	24.75		81.76	62.94		134.93
27.71	9.32	197.32%	80.01	20.27	294.72%	130.76
(0.98)	-		(0.98)	-		(42.41)
(11.16)	(3.35)		(29.06)	(11.12)		(32.80)
15.57	5.97	160.76%	49.97	9.15	445.93%	55.55
1.91%	0.91%		2.95%	0.74%		1.83%
	814.46 703.52 110.94 13.62% (20.13) (100.55) 37.45 27.71 (0.98) (11.16) 15.57	814.46 653.01 703.52 555.75 110.94 97.26 13.62% 14.89% (20.13) (16.95) (100.55) (95.74) 37.45 24.75 27.71 9.32 (0.98) - (11.16) (3.35) 15.57 5.97	814.46 653.01 24.72% 703.52 555.75 110.94 97.26 14.07% 13.62% 14.89% (20.13) (16.95) (100.55) (95.74) 37.45 24.75 27.71 9.32 197.32% (0.98) - (11.16) (3.35) 15.57 5.97 160.76%	814.46 653.01 24.72% 1,695.55 703.52 555.75 1,461.79 110.94 97.26 14.07% 233.76 13.62% 14.89% 13.79% (20.13) (16.95) (39.34) (100.55) (95.74) (196.17) 37.45 24.75 81.76 27.71 9.32 197.32% 80.01 (0.98) - (0.98) (11.16) (3.35) (29.06) 15.57 5.97 160.76% 49.97	814.46 653.01 24.72% 1,695.55 1,229.80 703.52 555.75 1,461.79 1,044.49 110.94 97.26 14.07% 233.76 185.31 13.62% 14.89% 13.79% 15.07% (20.13) (16.95) (39.34) (33.60) (100.55) (95.74) (196.17) (194.38) 37.45 24.75 81.76 62.94 27.71 9.32 197.32% 80.01 20.27 (0.98) - (0.98) - (11.16) (3.35) (29.06) (11.12) 15.57 5.97 160.76% 49.97 9.15	814.46 653.01 24.72% 1,695.55 1,229.80 37.87% 703.52 555.75 1,461.79 1,044.49 110.94 97.26 14.07% 233.76 185.31 26.15% 13.62% 14.89% 13.79% 15.07% (20.13) (16.95) (39.34) (33.60) (100.55) (95.74) (196.17) (194.38) 37.45 24.75 81.76 62.94 27.71 9.32 197.32% 80.01 20.27 294.72% (0.98) - (0.98) - (11.16) (3.35) (29.06) (11.12) 15.57 5.97 160.76% 49.97 9.15 445.93%

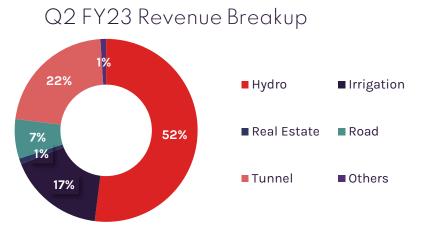
Note – Restated Financial Numbers for FY22 after Merger of Subsidiaries

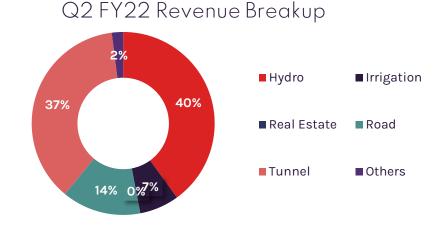
Standalone Revenue From Operations







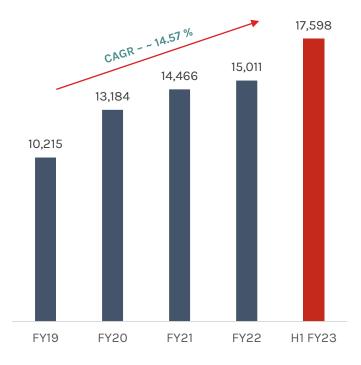




Strong Order Book



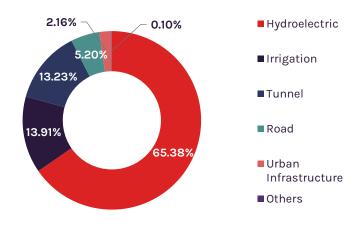
Yearly Order Book



Total Order Book as on 30th September 2022 stands at ~ ₹ 17,598 Crore.

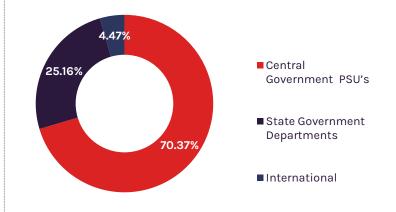
Segment Wise Order Book





Segment	No. of Projects	Order Book Value
Hydroelectric	17	11,506
Irrigation	10	2,329
Tunnel	6	2,329
Road	6	916
Urban Infrastructure	7	381
Others	2	18
	48	17,598

Client Wise Order Book



Client	No Of Projects	Order Book Value
Central Government / PSU's	21	12,384.
State Government Departments	25	4,427.
International	2	787.
	48	17,598.

New orders received In H1 FY23







Hydroelectric Project



Tunnel Project



Tunnel Project

Project Name: Kwar HEP.

Project Location: District Kishtwar, Jammu & Kashmir.

Client: CVPP [Chenab Valley Power Projects (P) Ltd], a Joint Venture of NHPC (51%) & JKSPDC (49%)

Brief Description: Construction of Diversion Tunnel, Concrete Gravity Dam, Intake, Pressure Shafts, Underground Power House & Tailrace Tunnels"

Contract Value: 2461 cr.

Project Name: PVPG Tunnel Project.

Project Location: Mumbai, Maharashtra.

Client: MCGM.

Brief Description: Construction of Tunnel from Powai to Ghatkoper High Level Reservior and further upto Ghatkooper Low Level Low Level Reservior (Remaining Work)"

Contract Value: 420 cr.

Project Name: Kohima Tunnel Project.

Project Location: Kohima, Manipur.

Client: NF Railway Construction, Guwahati.

Brief Description: Construction of Single Line BG Tunnel No. 10 (Approx. total length 5520 m) including Escape Tunnel (5540 m) and other protection and ancillary works, etc.

Contract Value: 823 cr., our share - 420 cr. (51% share in JV).

Merger Of Subsidiaries



Pursuant to restructuring exercise, **14 subsidiaries** of **Patel Engineering Limited ("the Company")** has been merged with the Company with effect from the Appointed Date of April 1, 2021 pursuant to the Scheme under Section 230 to Section 232 of the Companies Act, 2013.

The Scheme has been sanctioned by the National Company Law Tribunal ('NCLT'), Mumbai Bench on 16th June 2022 and Hyderabad Bench on 22nd July 2022 & the same is effective from 2nd September 2022.

Sr.No.	Name of Transferee	Registered Office
1	Patel Energy Resources Limited	Hyderabad
2	PEL Power Limited	Hyderabad
3	PEL Port Private Limited	Hyderabad
4	Patel Energy Projects Private Limited	Hyderabad
5	Patel Energy Assignment Private Limited	Hyderabad
6	Patel Energy Operations Private Limited	Hyderabad
7	Jayshe Gas Power Private Limited	Hyderabad
8	Patel Thermal Energy Private Limited	Hyderabad
9	Patel Hydro Power Private Limited	Mumbai
10	Zeus Minerals Trading Private Limited	Mumbai
11	Patel Concrete & Quarries Private Limited	Mumbai
12	Patel Lands Limited	Mumbai
13	Patel Engineers Private Limited	Mumbai
14	Phedra Projects Private Limited	Mumbai

Transferor entities which is part of merger scheme are controlled by the Company - Both before and after the business combination. Therefore this merger falls under common control business combination and shall be accounted for using the "Pooling of interest method".

Diversly Spread Works De Risking Business







Domestic

Sr.No.	State	No. of Projects	Project Value
1	Jammu and Kashmir	9	6,612
2	Himachal Pradesh	3	2,466
3	Madhya Pradesh	6	2,007
4	Maharashtra	8	1,349
5	Sikkim	1	1,271
6	Assam and Arunachal Pradesh	1	1,028
7	West Bengal & Sikkim	1	385
8	Manipur	1	419
9	Tamil Nadu	2	279
10	Rajasthan	1	253
11	Karnataka	1	295
12	Arunachal Pradesh	1	218
13	Bihar	4	114
14	Meghalaya	4	65
15	Chhattisgarh	1	40
16	Telangana	1	7
17	Uttarakhand	1	3
	Total	46	16,811

International

Sr.No.	Country	No. of Projects	Project Value
1	Nepal – International Presence	2	787

Strong Client Base – Some Major Clients



















Consolidated Profitability Highlights



In ₹	Cr	
		-

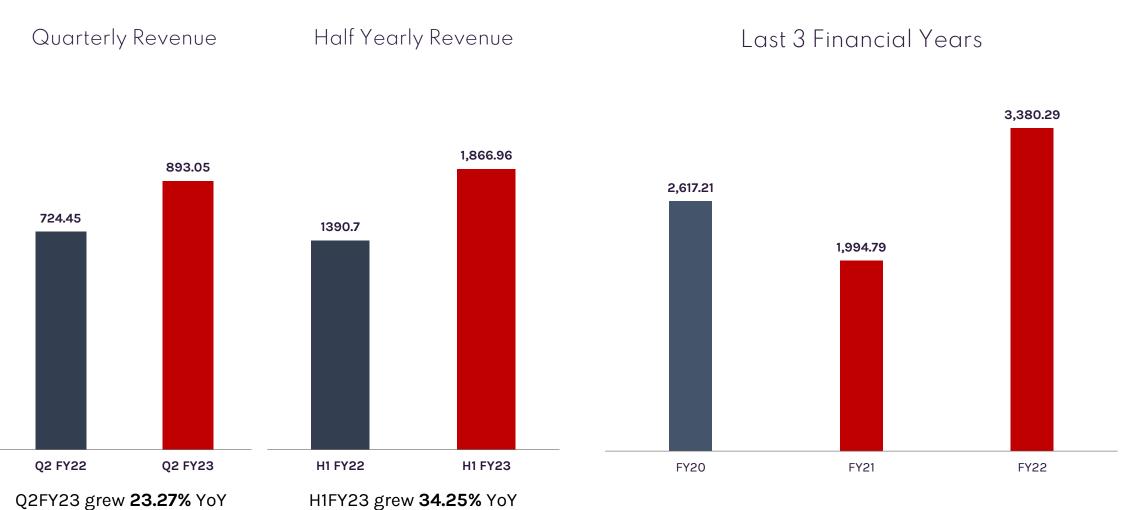
Consolidated							
Narration	Q2 FY23	Q2 FY22	Y-O-Y %	H1 FY23	H1 FY22	Y-O-Y %	FY22
Sales	893.05	724.45	23.27%	1,866.96	1,390.70	34.25%	3380.29
Expenses	762.32	602.00		1,586.40	1,164.16		2852.57
Operating EBITDA	130.73	122.45	6.76%	280.56	226.54	23.85%	527.72
EBITDA Margin	14.64%	16.90%		15.03%	16.29%		15.61%
Depreciation	(23.26)	(20.33)		(45.29)	(40.26)		(81.90)
Interest	(105.63)	(103.80)		(205.70)	(209.52)		(419.53)
Other Income	29.90	15.64		65.42	45.76		116.21
Profit Before Tax & Exceptional Items	31.74	13.96	127.4%	94.99	22.52	321.80%	142.50
Exceptional Items	(0.97)	-		(0.97)	-		(30.49)
Share in profit/loss in associates	10.12	(1.67)		9.47	0.34		3.22
Тах	(14.74)	(5.45)		(36.00)	(16.47)		(43.14)
Other Comprehensive Income	(3.67)	(1.86)		(9.58)	3.28		(7.25)
Non Controlling Interest	(2.76)	(2.65)		(6.94)	(5.60)		(9.85)
Net Profit	19.72	2.33	746.35%	50.97	4.07	1,152.33%	54.99
Net Profit Margin	2.21%	0.32%		2.73%	0.29%		1.63%

Note – Restated Financial Numbers for FY22 after Merger of Subsidiaries

Consolidated Revenue From Operations











Company Overview

About Patel Engineering Ltd.



One of the most integrated infrastructure and construction services conglomerates in India

Incorporated in 1949, Headquartered in Mumbai, a leading player in the civil engineering construction segment with more than seven decade track record of constructing dams, bridges, tunnels, roads, piling works, industrial structures and other heavy civil engineering works.

A strong presence in various high margin, technology intensive areas like hydro, tunnelling, irrigation & water supply, urban infrastructure & transport and others.

A phenomenal track record in execution of projects. The Company has successfully completed more than 250 projects.

Company commands strong position in hydro power & tunneling segment.

Shares are listed in the Indian Stock Exchanges (BSE/NSE). Presence of land assets that could be substantially valuable.

The Company's order book currently stands at about ₹ 17,598 Cr.

Key Facts and Figures



















```
₹17,598 Cr
 Order book
```



Q2 FY23 ₹ 893.05Cr :Revenue ₹ 130.73 Cr :Op. EBITDA ₹ 19.72 Cr :PAT

Vision and Mission



Patel Engineering Ltd., is one of the major Infrastructure and Construction Company



MISSION

To be the pioneers in the industry and a market-driven organization known for its commitment towards excellence, quality, performance and reliability.



VISION

Deliver comprehensive and effective solutions to clients through our profound experience and technological prowess, while continuously creating opportunities and possibilities for employees, stake-holders and society.

Key Highlights Of Q2 FY23



At our Luhri Hydroelectric Project located in Himachal Pradesh, we successfully completed Diversion Tunnel Works with a total length of 617m having a 10.5m diameter and a Horse Shoe Shape.

The Company achieved breakthrough at Surge Shaft, Vertical Pressure Shaft – 1 and Vertical Pressure Shaft – 2 at our Arun – III Project located in Nepal. At out Subansiri Lower
Hydroelectric Project located in
Arunachal Pradesh, we achieved a
breakthrough at Surge Tunnel No.5.
We excavated a total length of
78m.

At our Kundah Pumped Storage Hydro Electric Project (500 MW) -Package-1 & 2., we successfully achieved "Breakthrough of Unit Draft Tube Tunnel – 03 in September this year.

Our Subansiri Hydroelectric Project was covered by National Geographic in their film titled "EXTREME TECH: PATEL ENGINEERING, MARVEL ON THE SUBANSIRI." Our CFO & Whole Time Director, Ms. Kavita Shirvaikar was featured in the Construction World Magazine (August Edition) where she shares her views and future outlook for the Company.

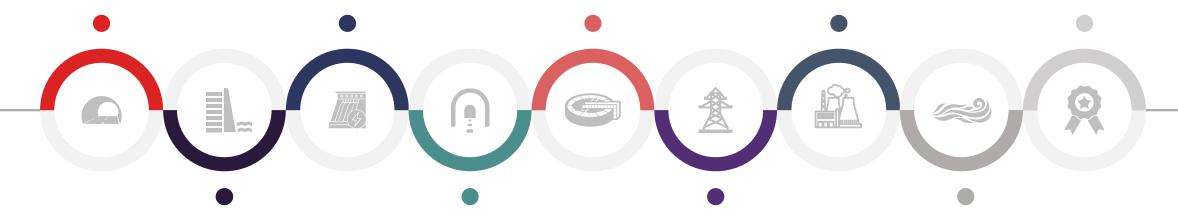
The Company continued its focus on debt reduction and LIC NCD instalment of Rs.50 Cr was paid in September.

The Company raised fresh equity from a FPI of Rs.31.84 Cr and also got infusion from Promoter of Rs.70 Cr.

Our Major Achievements



World record holder for fastest conventional tunneling Only Indian Company to have Commissioned 85 Dams More than 4,000 m shaft boring completed Largest underground power house cavern – Srisailam HE Project Recipient of many national and international awards



World record holder for 10th fastest dam concreting – Ghatghar Dam More than 300 Km Tunnelling completed Largest surge shaft in Asia – 38 m dia – Rampur Project First Double lake tapping in Asia – Koyna Project

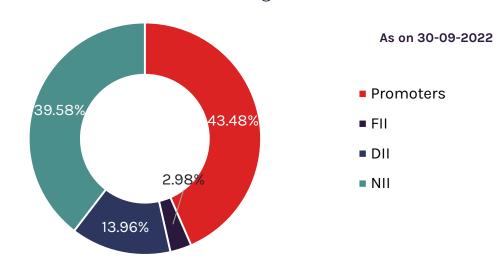
Stock Data



NSE: PATELENG BSE: 531120 | ISIN: INE244B01030

Share Holding Pattern

	As on 10-11-20
Share Price (₹)	22.00
Market Capitalization (₹ Cr)	1,134
No. of Shares Outstanding	51,57,44,819
Face Value (₹)	1
52 week High-Low (₹)	34.95 - 19.35
Mcap - Net Worth	0.46



Share Performance From 1st April 2020



Source - NSE





Business Overview

Major completed projects





Hydro Power/ Tunneling

- Srisailam Left Bank Hydro Power Station (900 MW)
- Teesta Hydro Electro Project Stage V (510 MW)
- Ghatghar Hydro Electric Project (250 MW)
- Koyna HEP Stage I.II,III,IV (1880 MW)
- Kameng HEP (600 MW)
- Parbati HEP
- Turial HEP, Mizoram (60MW)

Irrigation

- Koshallia Dam, Haryana
- Polavaram Project (Right Main Canal), Andhra Pradesh
- Kalwakurty Lift Irrigation Project, Andhra Pradesh
- Indira Sagar Project, Andhra Pradesh
- Vamsudhara Project Phase-I, Andhra Pradesh
- SRSP Flood Flow Canal Project, Andhra Pradesh

Transportation

- Hathipali Hosur (NH-7), Tamil Nadu
- Nellore Kaveli NH-5, Andhra Pradesh
- Surat Manor NH-8, Gujarat
- Krishnagiri Vaniyambadi NH-46, Tamil Nadu
- Road from Ramwadi to New PMC Limit under JNNURM Project
- 4 laning of NH-37, Nagaon to Dharamtul
 & Nagaon Bypass, Assam
- 4 laning NH-7 from Madurai to Kanyakumari, Tamilnadu

Urban Infrastructure

- Construction of various water tunneling projects, Maharashtra
- Dam for Shillong Water Supply,
 Meghalaya
- Sewage Treatment Plant, Maharashtra
- Indoor Sports Stadium, Surat Gujarat
- Microtunneling & Pipe Jacking for Water Supply & Sewerage Maharashtra


Major Project Under Execution

Pa 2 Since 1949

PAN INDIA PRESENCE




48 Ongoing projects worth 17,598 Cr



- Subansiri HEP
- IRCON T2 & T15 (Railway Tunnel)
- Kiru HEP
- Luhri HE Project
- Arun HE Project
- Teesta HEP
- Kwar HEP



- Gond Irrigation Project
- Sleemanabad Carrier Canal
- · Morand & Ganjal Dam
- Khalwa Micro Lift Irrigation



- Shivane to Mhatre bridge
- Selapass Road and Tunnel
- Katraj Kondwa Road



- Amarmahal to Trombay Tunnel
- Hindoli Nainwa Water Supply Project
- RVNL Project
- PVPG Tunnel

Technology oriented





2





Roller Compacted Concrete (RCC)

- Micro-tunneling is the only non invasive solution for urban areas
- We are one of the largest Micro-tunneling Contractors
- A unique technology for connecting water to powerhouse, to augment capacity to existing power plant
- Patel Engineering is only company in Asia to do Double Lake Tap
- · Adopted this technology for the first time in Asia for Koyna Maharashtra
- Resulted in repeat orders from clients

- We are the only Indian Company with experience in Construction of RCC Dams
- Completed over 40 RCC dams across the globe
- Built the first three RCC Dams in India for Ghatghar Project in Maharashtra

First Lake Tapping in Asia

First Micro-tunneling technology in India

First RCC Dam in India

Asia's largest Surge Shaft with a dia of 38 m

Few Landmark Projects That Set Us Apart







First Lake Tapping in Asia.











Management Overview

Promoter





Mr. Rupen Patel

Chairman & Managing Director

A third generation entrepreneur, Mr. Rupen Patel, holds an MBA from Babson College, USA.

He began his career as an Advisor to the Board of Patel Engineering Limited in 1993. Appointed as Executive Director in 1996, he was elevated to the position of Managing Director in 1999 and subsequently Chairman and Managing Director and continues to hold the post since then. He has been trained under the supervision of his visionary father, Mr. Pravin Patel, one of the Promoters.

He is a very active member of the Board supervising all the sites in a planned and periodical manner and also identifying and improving on the core competencies.

"Infrastructure Person of the Year" 2015 by Builder Association of India

Under his stewardship, the Company became one of the leading players in the Infrastructure sector, especially in the Hydro Power and under-ground Tunnelling. He is instrumental in motivating the employees through formulation of the ESOP plan and General Benefit plan for welfare/wellbeing of the employees


Professional & Experienced Board Of Directors





Rupen Patel

Chairman & Managing Director



K. Ramasubramanian

Independent Director



Kavita Shirvaikar

Whole Time Director & CFO



Sunanda Rajendran

Independent Director



Sunil D. Sapre

Whole Time Director



Dr. Barendra Kumar Bhoi

Independent Director





Detailed Financials - Last 5 Years

Standalone Profit & Loss Statement



In ₹ Cr

Particulars Particulars	FY18	FY19	FY20	FY21	FY22
Net Sales	2,038.90	2,069.89	2,333.06	1,719.12	3,029.85
Other Income	381.35	286.21	349.51	143.31	134.93
Total Income	2,420.25	2,356.10	2,682.57	1,862.43	3,164.78
Expenses					
Costs of Material Consumed	207.19	216.30	412.54	308.48	782.71
Cost of Construction	1,061.04	1,282.56	1,498.33	954.32	1,401.89
Employee Cost	138.70	155.10	181.86	187.60	250.23
Other Expenses	176.05	138.91	139.11	99.87	137.48
Total Expenditure	1,582.98	1,792.87	2,231.84	1,550.28	2,572.31
EBIDTA	455.92	277.02	101.22	168.84	457.54
EBIDTA(%)	22.36%	13.38%	4.33%	9.82%	15.10%
nterest	(536.24)	(322.52)	(330.91)	(369.38)	(393.37)
Depreciation	(44.47)	(40.93)	(58.63)	(63.91)	(68.34)
PBE&EI&T	256.56	199.78	61.19	(121.13)	130.76
Exceptional Items - Income/(Loss) (Net)	(204.30)	(84.43)	-	(93.91)	(42.41)
РВТ	52.26	115.35	61.19	(215.04)	88.35
AX Expense (Including Deferred Tax)	6.82	(32.48)	(24.03)	76.65	(32.80)
Reported Net Profit	59.08	82.87	37.16	(138.39)	55.55
NPM(%)	2.89%	4.00%	1.59%	(8.05%)	1.83%

Note – Restated Financial Numbers for FY22 after Merger of Subsidiaries

Standalone Balance Sheet



ln.	₹	Cr	
	`	OI.	

Equities & Liabilities	FY18	FY19	FY20	FY21	FY22
Equity	15.69	16.42	40.82	46.55	47.92
Reserves	2,210.44	2,287.46	2,529.27	2,445.80	2,304.61
Net Worth	2,226.13	2,303.88	2,570.09	2,492.35	2,352.53
Non-current Liabilities					
Long-term borrowing	920.95	909.54	627.96	535.20	590.43
Other long terms Liabilities	581.04	980.27	903.37	1,417.69	1,454.86
Long-term provision	6.07	5.90	15.25	11.04	13.68
Total Non Current Liabilities	1,508.06	1,895.71	1,546.58	1,963.93	2,058.97
Current Liabilities					
Short-term borrowings	1,455.61	1,274.15	1,240.91	1,383.54	1,400.28
Trade payables	662.78	883.94	1,304.60	1,122.55	1,256.06
Other current liabilities	885.19	926.62	1,010.75	500.14	662.71
Short-term provision	1.60	1.19	2.20	6.18	5.85
Total Current Liabilities	3,005.18	3,085.90	3,558.46	3,012.41	3,324.90
Total Liabilities	6,739.37	7,285.49	7,675.13	7,468.69	7,736.40

Assets	FY18	FY19	FY20	FY21	FY22
Non Current Assets					
Fixed assets	250.25	272.89	311.87	365.56	1,075.39
Non-current investments	494.89	600.50	669.22	653.99	257.82
Other Non-Current Financial Assets	1,627.75	1,562.71	1,723.53	1,510.64	1,292.67
Other non-current assets	529.74	586.29	691.43	571.58	532.98
Deferred Tax Assets	63.92	125.35	109.99	192.34	188.42
Total Non Current Assets	2,966.55	3,147.74	3,506.04	3,294.11	3,347.28
Current Assets					
Inventories	2,685.23	2,874.05	2,824.17	2,852.32	2,921.87
Trade receivables	198.56	210.74	311.06	335.89	382.62
Cash & Bank Balance	117.71	109.86	106.63	113.93	191.55
Other Current Financial Assets	184.32	284.28	196.76	204.34	103.91
Other current assets	587.01	658.82	730.46	668.10	789.17
Total Current Assets	3,772.83	4,137.75	4,169.08	4,174.58	4,389.12
Total Assets	6,739.37	7,285.49	7,675.12	7,468.69	7,736.40

Consolidated Profit & Loss Statement



In ₹ Cr

Particulars	FY18	FY19	FY20	FY21	FY22
Net Sales	2,274.55	2,362.21	2,617.21	1,994.79	3,380.29
Other Income	242.60	175.10	205.73	109.14	116.21
Total Income	2,517.15	2,537.31	2,822.94	2,103.93	3,496.50
Expenses					
Cost of Materials Consumed	255.49	256.04	459.18	365.04	852.63
Cost of Construction	1,159.45	1,406.45	1,651.79	1,093.96	1,591.42
Employee Cost	150.97	167.63	194.35	201.33	266.52
Other Expenses	176.52	171.97	126.57	99.83	142.00
Total Expenditure	1,742.45	2,002.09	2,431.88	1,760.16	2,852.57
EBIDTA	774.70	535.22	391.06	343.77	527.72
EBIDTA(%)	34.06%	22.66%	14.94%	17.23%	15.61%
nterest	(489.43)	(370.26)	(266.27)	(401.39)	(419.53)
Depreciation	(54.27)	(50.20)	(66.19)	(72.03)	(81.90)
PBE&EI&T	231.00	114.76	58.60	(129.65)	142.50
Exceptional Items - Income/(Loss) (Net)	(136.17)	89.15	(3.89)	(214.17)	(30.49)
PBT	94.83	203.91	54.72	(343.82)	112.01
AX Expense (Including Deferred Tax)	11.27	(44.49)	(23.42)	70.88	(43.14)
PAT	106.10	159.42	31.30	(272.94)	68.87
Profit / loss from associate companies	(1.31)	(5.27)	(20.17)	(17.82)	3.22
Inority interest	(6.67)	(5.71)	(3.93)	(11.99)	(9.85)
othr comprehensive income	(2.21)	0.29	(2.76)	4.53	(7.25)
eported Net Profit	95.91	148.73	4.44	(298.22)	54.99
NPM(%)	4.22%	6.30%	0.17%	-14.95%	1.63%

Note – Restated Financial Numbers for FY22 after Merger of Subsidiaries

Consolidated Balance Sheet



In ₹ Cr

Equities & Liabilities	FY18	FY19	FY20	FY21	FY22
Equity	15.70	16.42	40.82	46.55	47.92
Reserves	2,144.11	2,260.29	2,506.18	2,273.02	2,335.78
Net Worth	2,159.80	2,276.71	2,547.00	2,319.57	2,383.70
Minority Interest	55.75	56.59	33.1	61.29	71.41
Total Equity	2,215.55	2,333.31	2,580.09	2,380.86	2,455.11
Non-current Liabilities					
Long Term Borrowing	1,333.03	1,304.80	919.38	779.41	760.71
Other long terms Liabilities	331.39	447.68	571.19	752.02	885.26
Contractee Advances	104.23	308.06	259.43	653.29	590.94
Long-term provision	7.03	6.89	10.24	12	14.85
Total Non Current Liabilities	1,775.68	2,067.43	1,760.23	2,196.72	2,251.76
Current Liabilities					
Short Term Borrowing	1,577.21	1,393.21	1,376.45	1,513.05	1,500.90
Trade payables	1,094.83	1,092.78	1,369.87	1,209.66	1,323.81
Other Current Financial Liabilities	98.66	104.79	126.17	28.82	33.05
Other current liabilities	126.1	706.34	581.95	191.65	185.40
Contractee Advances	524.28	501.08	722.95	559.97	754.20
Short-term provision	2.17	1.67	2.72	6.38	5.96
Total Current Liabilities	3,423.25	3,799.85	4,180.10	3,509.52	3,803.32
Total Liabilities	7,414.48	8,200.59	8,520.42	8,087.10	8,510.19

Assets	FY18	FY19	FY20	FY21	FY22
Non Current Assets					
Fixed assets	1,348.42	1,641.24	1,748.08	1,361.15	1,463.14
Non-current investments	141.13	116.44	78.98	67.89	81.61
Other Non-Current Financial Assets	620.61	736.93	798.98	649.26	760.43
Other non-current assets	902.5	865.9	903.95	875.2	846.53
Total Non Current Assets	3,012.66	3,360.52	3,529.98	2,953.49	3,151.71
Current Assets					
Inventories	3,161.57	3,546.34	3,566.24	3,630.28	3,590.60
Trade receivables	241.16	229.6	327.51	433.64	561.92
Cash & Bank Balance	131.68	124.5	113.25	196.01	260.57
Other Current Financial Assets	83.65	91.69	175.85	107.24	83.21
Current Tax Assets (Net)	14.63	14.64	1.33	12.04	12.55
Other current assets	769.14	833.31	806.27	754.4	849.63
Total Current Assets	4,401.82	4,840.07	4,990.45	5,133.61	5,358.48
Total Assets	7,414.48	8,200.59	8,520.42	8,087.10	8,510.19

Note – Restated Financial Numbers for FY22 after Merger of Subsidiaries

FY22 Key Standalone Ratios





Note – Restated Financial Numbers for FY22 after Merger of Subsidiaries







Patel Engineering Limited

Contact: Rahul Agarwal Phone: +91 22 2676 7500

Website: www.pateleng.com

E-mail: investors@pateleng.com



Kirin Advisors Private Limited

Contact: Vastupal Shah Phone: +91 22 4100 2455

Website: www.kirinadvisors.com **E-mail:** vastupal@kirinadvisors.com