

To

The General Manager,	The Manager,
Listing Department,	Listing Department,
BSE Limited,	National Stock Exchange of India Ltd,
1 st Floor, New Trading Wing,	Exchange Plaza,
Rotunda Building, P.J. Towers,	Bandra Kurla Complex, Bandra (East),
Dalal Street Fort,	Mumbai – 400051
Mumbai-400001	
Scrip Code: 519602	Scrip Code: KELLTONTEC

Dear Sir/Madam,

Sub: <u>Earning Presentation on Audited Financial Results of the Company for the Quarter and Year ended</u> <u>March 31, 2024.</u>

Pursuant to Regulation 30 of the SEBI (Listing Obligations and Disclosure Requirements) Regulations, 2015, we are enclosing Earning Presentation on the Audited Financial Results of the Company for the quarter and Financial year ended March 31, 2024.

This Information is also made available at the website of Company at www.kellton.com

This is for your information and record

Kindly take the same on record.

For and on behalf of Kellton Tech Solutions Limited

Rahul Jain Company Secretary and Compliance Officer ICSI M. No- A62949



Earnings Presentation & Fact Sheet: FY24/Q4 FY 24

March 2024

Executive Summary



Kellton Tech is a CMMI Level-5 company and ISO 9001:2015 certified technology consulting and services company founded on the belief of 'Infinite Possibilities of Technology', a global leader in Digital Experience Innovations and Technology Solutions.

With nearly two decades of experience in driving business excellence for over 300+ clients, our core strength lies in scalable engineering that helps prioritize the enablement of change and take the lead in today's digital era.



Digital Transformation - (82.1%)



Enterprise Solutions - (14.0%)



Other Services - (3.9%)

Company Overview



Curated Team Footprint Engagement US, APAC, Middle East, Time and material, turnkey, 1800+ and expanding Europe team augmentation and Product Development 宣 屾 **Core Strength Expertise Foundation** Digital Transformation, Product 2009, 13+ years of ISO: 9001-015 CMMi Level 5 Development, AR/VR, AI/ML, web3, experience Data Analytics, Product Design and Strategy, Cloud & Devops













Snapshot Q4 FY 24/FY24



Total Revenue

INR 2,484 Mn up 1.1 % YoY EBITDA

INR 327 Mn

Net Profit

INR 239 Mn

Q4 FY24

Margins

EBITDA Margin at 13.2% PAT Margin at 9.6%

EPS

Rs 2.5

Total Revenue

INR 9,847 Mn up 7.1 % YoY **EBITDA**

INR 1,063 Mn

Net Profit

INR 640 Mn

FY24

Margins

EBITDA Margin at 10.8% PAT Margin at 6.5%

EPS

Rs 6.58

Operational Highlights





Kellton has been recognized as a Leader in Zinnov Zones Digital Engineering and ER&D Services Ratings, 2023 for Small & Medium Service Providers, showcasing its expertise in Digital Engineering and Experience Engineering. Zinnov also featured Kellton as a noteworthy player in the Consumer Software segment, highlighting its advancements in platforms and frameworks.

Kellton was recognized as a 'Challenger' in Avasant's SAP S/4HANA Services 2023-2024 RadarView™, further validating its strong capabilities in the SAP domain. This accolade adds to Kellton's previous recognition in the ISG Provider Lens™ SAP Ecosystem Report, solidifying its expertise in the SAP ecosystem.

Client Win Performance





Kellton partners with a Broadcast Media Production client to build a robust system for real-time TV viewership tracking using IoT devices.

Kellton Tech is developing a comprehensive app integrating restaurant reservations, movie ticketing, and in-mall navigation for a privately-owned prominent player in the commercial sector. This app will help them transform the way customers interact with their shopping destination and set new industry benchmarks.

Kellton partners with a leading
Motor Vehicle Manufacturer to
develop an Engineering Data
Security and Communication App.

Kellton Tech is developing a comprehensive app integrating restaurant reservations, movie ticketing, and in-mall navigation for a privately-owned prominent player in the commercial sector. This app will help them transform the way customers interact with their shopping destination and set new industry benchmarks.

Client Win Performance



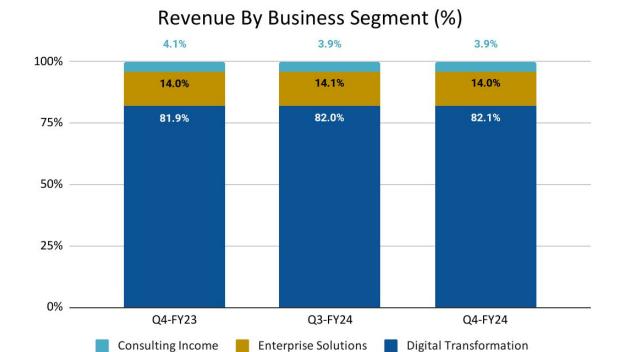


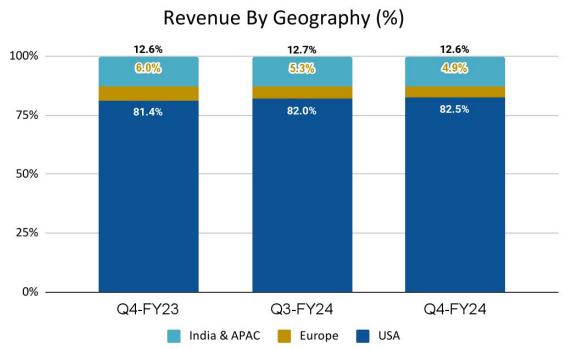
Kellton is providing managed services support in the SAP space to a global leader in blood component, therapeutic apheresis and cellular technologies. Kellton Tech is developing a comprehensive app integrating restaurant reservations, movie ticketing, and in-mall navigation for a privately-owned prominent player in the commercial sector. This app will help them transform the way customers interact with their shopping destination and set new industry benchmarks.

Kellton is revolutionizing federal grant processing by developing a tailored solution that harnesses the power of advanced Al models for a leading consulting firm.

Q4FY24: Key Metrics




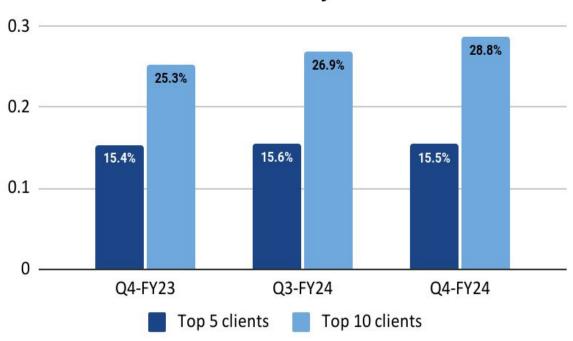




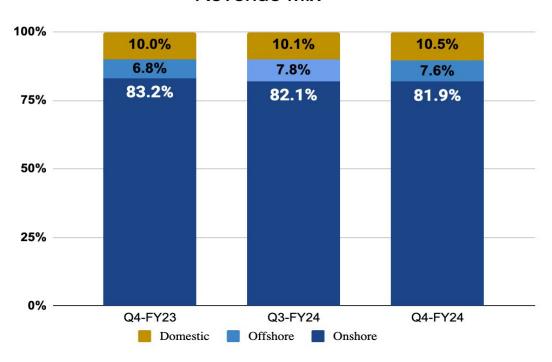
Q4FY24: Key Metrics







Revenue Mix



Q4 FY24 and FY24: Consolidated Summary



Particulars	Metrics	31-Mar-2024	31-Dec-2023	Q-o-Q	31-Mar-2023	Y-o-Y	31-Mar-2024	31-Mar-2023	Y-o-Y	
		Q4FY24	Q3FY24	u- 0-u	Q4FY23	1-0-1	FY24	FY23		
Revenue	Total Revenue (INR Mn)	2,484	2,458	1.1%	2,434	2.1%	9,847	9,196	7.1%	
	Net Revenue (INR Mn)	2,478	2,454	1.0%	2,427	2.1%	9,829	9,173	7.2%	
Profit	EBITDA (INR Mn)	327	188		174		1,063	957	11.1%	
	PBT (INR Mn)	241	95		97		719	698	3.0%	
	PAT (INR Mn)	239	81		77		640	573	11.7%	
Margin (%)	EBITDA	13.2%	7.6%		7.2%		10.8%	10.4%		
	PBT	9.7%	3.9%		4.0%		7.3%	7.6%		
	PAT	9.6%	3.3%		3.2%		6.5%	6.2%		
EPS	Basic (Rs.)	2.5	0.8		0.1		6.6	5.5		
	Diluted (Rs.)	2.5	0.8		0.1		6.6	5.5		



Historical Financial Overview



Historical Consolidated Income Statement



INCOME STATEMENT (INR Mn)	FY 24	FY23	FY22	FY21	FY20
Revenue from operations	9,829	9,173	8,427	7,756	7,707
Other Income	18	22	12	47	39
Total Income	9,847	9,195	8,439	7,803	7,746
Total Expenses	8,785	8,238	7,380	6,678	6,583
EBITDA	1,063	957	1,059	1,125	1,163
EBITDA Margin	10.8%	10.4%	12.6%	14.5%	15.1%
Depreciation	160	145	109	129	128
Finance Cost	184	114	116	128	164
PBT	719	698	834	868	871
Tax	79	125	130	156	165
Profit After Tax	640	573	704	712	706
PAT Margins	6.5%	6.2%	8.4%	9.2%	9.2%
Other Comprehensive Income	1	-41	9	-4	37
Total Comprehensive Income (After Tax)	641	532	713	708	743
EPS (INR)	6.6	5.5	7.4	7.3	7.7

^{*}FY23 Figures are without exceptional items

Historical Consolidated Balance Sheet



Equity and Liabilities (INR Mn)	FY24	FY23
Shareholder Funds		
(A) Equity Share Capital	487	483
(B) Other Equity	3,947	3,248
Total - Shareholder Funds	4,434	3,730
Non-Current Liabilities		
Financial Liabilities		
(I) Borrowings	330	384
(ii) Other Financial Liabilities	3	2
(iii)Other non-current Liabilities	-	4
Provisions	62	45
Lease Liabilities	91	124
Deferred Tax Liabilities	12	18
Total - Non-Current Liabilities	498	577
Current Liabilities		
Financial Liabilities		
(I) Borrowings	960	969
(ii) Trade Payables	182	201
(iii) Other Financial Liabilities	179	143
Other Current Liabilities	117	118
Provisions	235	227
Current Tax Liabilities (Net)	-	-
Total - Current Liabilities	1,673	1,658
GRAND TOTAL - EQUITIES & LIABILITIES	6,605	5,965

Assets (INR Mn)	FY24	FY23
Non-Current Assets		
Property, Plant & Equipment	128	97
Capital Work in Progress	182	-
Right to use assets	82	113
Goodwill	115	115
Other Intangible Assets	369	313
Financial Assets		
Investments	-	-
(II) Loans	-	-
Other Financial Assets	15	9
Other Non-Current Assets	94	103
Total - Non-Current Assets	985	750
Current Assets		
Inventories	0	0
Financial Assets		
(I) Trade Receivables	2,689	2,566
(II) Cash & Cash Equivalents	277	298
(III) Loans	-	-
(IV) Other Financial Assets	2,100	1,785
Current Tax Assets (Net)	50	49
Other current assets	504	517
Total - Current Assets	5,620	5,215
GRAND TOTAL - ASSETS	6,605	5,965

Disclaimer



Kellton Tech Solutions Limited Disclaimer:

The information contained in this presentation is only current as of its date. All actions and statements made herein or otherwise shall be subject to the applicable laws and regulations as amended from time to time. There is no representation that all information relating to the context has been taken care off in the presentation and neither we undertake any obligation as to the regular updating of the information as a result of new information, future events or otherwise. We will accept no liability whatsoever for any loss arising directly or indirectly from the use of, reliance of any information contained in this presentation or for any omission of the information. The information shall not be distributed or used by any person or entity in any jurisdiction or countries were such distribution or use would be contrary to the applicable laws or Regulations. It is advised that prior to acting upon this presentation independent consultation / advice may be obtained and necessary due diligence, investigation etc may be done at your end. You may also contact us directly for any questions or clarifications at our end. This presentation contain certain statements of future expectations and other forward-looking statements, including those relating to our general business plans and strategy, our future financial condition and growth prospects, and future developments in our industry and our competitive and regulatory environment. In addition to statements which are forward looking by reason of context, the words 'may, will, should, expects, plans, intends, anticipates, believes, estimates, predicts, potential or continue and similar expressions identify forward looking statements. Actual results, performances or events may differ materially from these forward-looking statements including the plans, objectives, expectations, estimates and intentions expressed in forward looking statements due to a number of factors, including without limitation future changes or developments in our business, our competitive environmen

For further details, please feel free to contact our Investor Relations Representative:

Mr. Rahul Jain

E-mail: rahul.jain1@kellton.com



Thank you

www.kellton.com ask@kellton.com

Company Confidential | Copyright © 2024 Kellton Tech. All rights reserved