



Dated: 12th February, 2024

Place: Hyderabad

BSE Limited Phiroze Jeejeebhoy Towers Dalal Street, Fort, Mumbai-400 001 The National Stock Exchange of India Limited Bandra Kurla Complex Bandra East Mumbai - 400 051

Dear Sir/Madam,

Sub: Investor Presentation - reg.

Ref: SEBI (Listing Obligations and Disclosure Requirements) Regulations, 2015

BSE Scrip code: 513228 / NSE Symbol: PENIND

With reference to the subject cited above, we hereby submit you the Investor Presentation for Q3FY'24. The aforesaid information is also being hosted on the website of the Company viz., www.pennarindia.com.

Kindly take the same in your records.

Thanking you

Yours faithfully,

for Pennar Industries Limited

Mirza
Mohammed Ali
Baig
Digitally signed by Mirza
Mohammed Ali
Date: 2024.02.12
Date: 2024.02.12
Date: 2024.02.12

Mirza Mohammed Ali Baig Company Secretary & Compliance Officer

ACS 29058

PENNAR INDUSTRIES LIMITED



PENNAR INDUSTRIES LIMITED

Q3 FY'24 INVESTOR PRESENTATION



Disclaimer

This presentation and the accompanying slides (the "Presentation") have been prepared by Pennar Industries Limited ("Pennar" or the "Company") solely for information purposes and do not constitute an offer to sell or, recommendation or solicitation of an offer to subscribe for or purchase any securities and nothing contained herein shall form the basis of any contract or commitment whatsoever.

The information contained in this Presentation should be considered in the context of the circumstances prevailing at the time and has not been, and will not be, updated to reflect material developments which may occur after the date of the Presentation. The information set out herein may be subject to updating, completion, revision, verification and amendment and such information may change materially. This presentation is based on the economic, regulatory, market and other conditions as in effect on the date hereof. It should be understood that subsequent developments may affect the information contained in this presentation, which neither the Company nor its affiliates, advisors or representatives are under an obligation to update, revise or affirm.

You acknowledge and agree that the Company and/or its affiliated companies and/or their respective employees and/or agents have no responsibility or liability (express or implied) whatsoever and howsoever arising (including, without limitation for any claim, proceedings, action, suits, losses, expenses, damages or costs) which may be brought against or suffered by any person as a result of acting in reliance upon the whole or any part of the contents of this Presentation and neither the Company, its affiliated companies nor their respective employees or agents accepts any liability for any error, omission or misstatement, negligent or otherwise, in this Presentation and any liability in respect of the Presentation or any inaccuracy therein or omission therefrom which might otherwise arise is hereby expressly disclaimed.

Certain statements contained in this Presentation may be statements of the Company's beliefs, plans and expectations about the future and other forward looking statements that are based on management's current expectations or beliefs as well as a number of assumptions about the Company's operations and factors beyond the Company's control or third party sources and involve known and unknown risks and uncertainties that could cause actual results to differ materially from those contemplated by the relevant forward looking statements. Forward looking statements contained in this Presentation regarding past trends or activities should not be taken as a representation that such trends or activities will continue in the future. There is no obligation to update or revise any forward looking statements, whether as a result of new information, future events or otherwise. You should not place undue reliance on forward looking statements, which speak only as of the date of this Presentation.

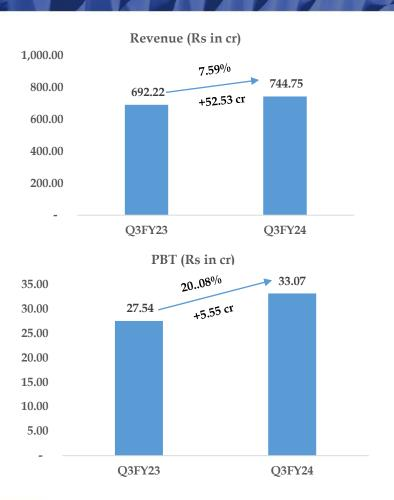


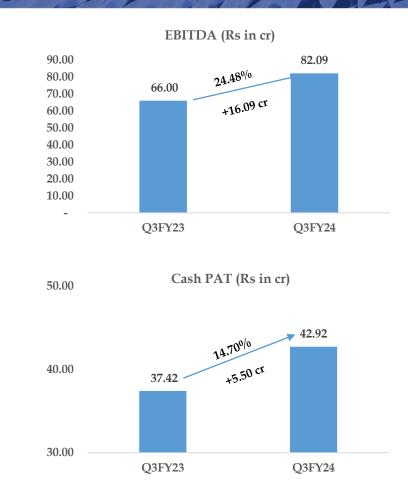
Discussion Summary

- Key metrics
- Results Update
- ❖ Diversified Engineering Company With End-To-End Capabilities
- ❖ NME FY24 Business Highlights segment wise
- Robust Manufacturing Facilities & Strong Sales Network
- Shareholding Structure



Key Metrics – Consolidated Financials







Results Update

Particulars (Rs. in Crs)

Revenue From Operations (Net of Taxes)	744.75	692.22	7.59%	2307.77	2226.19	3.66%
Other Income	6.13	7.91	-22.50%	23.83	34.55	-31.03%
Total Income	750.88	700.13	7.25%	2331.6	2260.74	3.13%
COGS	452.14	417.73	8.24%	1419.44	1396.37	1.65%
Gross Profit	298.74	282.40	5.79%	912.16	864.37	5.53%
Employee Expenses	71.63	70.28	1.92%	229.82	228.47	0.59%
Other Expenses	145.02	146.12	-0.75 %	450.37	452.04	-0.37%
EBITDA	82.09	66.00	24.38%	231.97	183.86	26.17%
Depreciation	17.55	16.3	7.67%	50.53	47.71	5.91%
Finance Cost	31.47	22.16	42.01%	89.19	68.34	30.51%
PBT	33.07	27.54	20.08%	92.25	67.81	36.04%
Tax expense	7.7	6.42	19.94%	22.71	16.23	39.93%

21.12

3.05%

Q3 FY23

YoY%

20.12%

36bps

NME FY24

69.54

3.01%

NME FY23

Q3 FY24

25.37

3.41%

34.82%

51.58

2.32%

YoY%

PAT

PAT Margin %

Diversified Engineering Company With End-To-End Capabilities

Wide Spectrum of Engineered Products & Customised Turnkey Engineering Solutions Across Diverse Industries

Strong Pedigree 1,000+ 500+ 13 40+ & Engineering **Engineered Customers Across Manufacturing Employee** Years of Excellence **Products Industries Plants** experience **Engineered Products* Engineering Solutions** Extensive Product** & Service Leading player in Pre-Engineered Buildings, Wide range of customised engineering Offerings Designing & Engineering Services with presence products catering to diverse sectors in USA Water Treatment Chemicals & Fuel Strong designing & manufacturing capabilities Additives Construction & **Exposure to High** Pre-**Railways Automobiles** White Goods Infrastructure **Growth Sectors Engineered Pennar Global Metals Enertech Pennar Defense and** Pennar GmbH **Pennar Global Subsidiaries Ascent Buildings Engineering Systems Private Ltd** Cadnum

Prominent Clientele From **Diverse Sectors**















Tubes

4,800+

Base

LARSEN & TOUBRO







Products NME FY24 Highlights

- ➤ Steel Products and Profiles
- Railways & Assembly sub parts
- Hydraulics & Industrial Comp
- Precision Tubes
- > BIW
- Boilers

- ✓ The revenue for the NME FY24 under the products is Rs 1,196.5 crore.
- ✓ Steel Products, Profiles and Boilers business unit have increased revenue.
- ✓ Precision Tubes and BIW revenue has remained flat.



Projects NME FY24 Highlights

Pre Engineered Buildings

Solar Structures

- ✓ The revenue for the NME FY24 under projects has increased from Rs. 1,027.4 crore to Rs. 1,115.5 crore , up by 8.6%.
- ✓ The order book of PEB India is Rs 580 Cr and Ascent is USD 37 Mio.
- ✓ Pre engineered Building revenue in India has increased during the year.

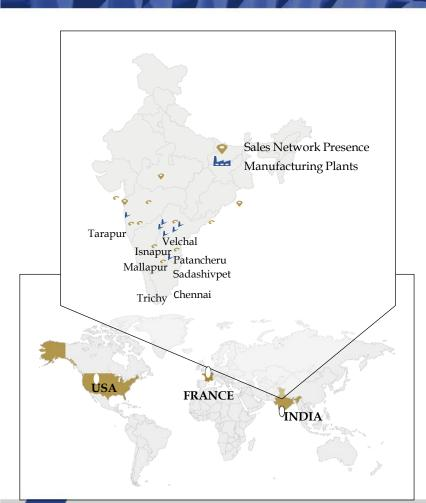


Engineering Services NME FY24 Highlights

- Metal / Structural Based Engineering Services
- ➤ BIM (Building Information Modelling), Plant-Product Engineering Services, Industrial Automation, Digital Consultancy & Value Added Solutions
- ✓ The revenue for NME FY24 under Services has increased from Rs. 62.3 crore to Rs 63.5 crore, up by 2.0%.
- ✓ Decrease on account of reduction in Metal Building Engineering Services is compensated by increase in Tech Pennar BU.



Robust Manufacturing Facilities & Strong Sales Network

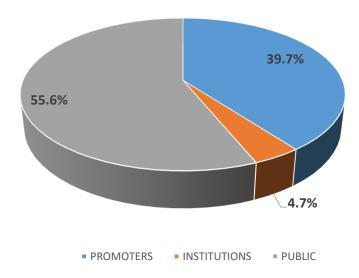


Major Location	Products				
Patancheru, Telangana	Press Components, Profiles, ESP / Building Products, Solar, Railway Components, CRSS, Fabrication				
Chennai , Tamil Nadu	Coaches, Auto Profiles, Components / Hydraulics, Building Products, Body in white				
Isnapur, Telangana	CRSS, ERW / CDW Tubes, Profiles, Solar				
Velchal , Telangana	Strip Galvanizing, Hot Dip Galvanizing, Pre engineered building systems				
Tarapur , Maharashtra	Solar, Building Products, Auto Profiles, ESP				
Sadashivpet,	Pre-Engineered Building Systems, Steel structures and				
Telangana	Photo voltaic Module				
Trichy, Tamil Nadu	Boilers				
Mallapur, Hyderabad	Fuel Additives, Water Treatment Chemicals & Solutions				
Tennessee, USA	Metal Buildings				
Chicago, USA	Tubes				
France	Auto & Aerospace				



Shareholding Structure

Shareholding % as on 31-12-2023



Source: BSE



