

(CIN: L70200MH2002PLC136849)

14th May, 2024

The Listing Department National Stock Exchange of India Limited Exchange Plaza, Bandra Kurla Complex, Bandra (E), Mumbai – 400 051, India

Symbol: MANINFRA

BSE Limited Phiroze Jeejeebhoy Towers, Dalal Street, Mumbai - 400 001

The Corporate Relationship Department

Scrip Code: 533169

Sub.: Man Infraconstruction Limited- "Investor Presentation - Q4 FY24".

Dear Sir/Madam,

Please find attached "Investor Presentation – Q4 FY24" for your information and records. The same shall also be uploaded on the Company's website.

Request you to take the same on your records.

Thanking you,

Yours faithfully, For Man Infraconstruction Limited



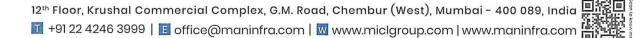
Durgesh Dingankar Company Secretary Membership No.: F7007

Ì

V

Ξ

Encl: As above



B

Ξ

T

T

Ξ

R



MAN INFRACONSTRUCTION LIMITED

INVESTOR PRESENTATION - Q4 FY24 May 2024

Safe Harbor

- This presentation has been prepared by and is the sole responsibility of **Man Infraconstruction Limited** (the "Company" / "MICL"). By accessing this presentation, you are agreeing to be bound by the trailing restrictions.
- This presentation does not constitute or form part of any offer or invitation or inducement to sell or issue, or any solicitation of any offer or recommendation to purchase or subscribe for, any securities of the Company, nor shall it or any part of it or the fact of its distribution form the basis of, or be relied on in connection with, any contract or commitment thereof. In particular, this presentation is not intended to be a prospectus or offer document under the applicable laws of any jurisdiction, including India. No representation or warranty, express or implied, is made as to, and no reliance should be placed on, the fairness, accuracy, completeness or correctness of the information or opinions contained in this presentation. Such information and opinions are in all events not current after the date of this presentation.
- Certain statements in this presentation describing the Company's objectives, projections, estimates, expectations or predictions may constitute "forward looking statements". Such statements are based on the current expectations and certain assumptions of the Company's Management, and are, therefore, subject to risks, uncertainties and other factors that may cause actual results to differ materially from those expressed or implied.
- This presentation is for general information purposes only, without regard to any specific objectives, financial situations or informational needs of any
 particular person. The Company neither intends, nor assumes any obligation to amend, modify, revise or update this communication including the forward
 looking statements, on the basis of any subsequent developments which differ from those anticipated. The Company may alter, modify or otherwise change
 in any manner the content of this presentation, without obligation to notify any person of such change or changes.



Index

Group Overview	04
Business Model	10
Performance Snapshot	20
Company Highlights	32
Project Portfolio	38
Annexure	44



MICL Group Overview

BUILT WITH ETHICS, LED WITH PASSION, FOCUSSED ON VALUE CREATION

Establishing Landmarks 50 + Years of experience in construction across the Country Mn Sq. Ft. of real estate and infra. construction delivered 25 mn + Sg. Ft. of 25 mn + Sq. Ft. residential & commercial of ports, infra. & industrial development development 10+Years of experience in Real Estate Development 3,420+ Happy Families 800+ Workforce Employment MAN INFRACONSTRUCTION LIMITED 5

Proven Execution Capabilities

EPC Business

- Over 50+ years of experience in infrastructure development and real estate
- Developed 8 major ports across India –
 Navi Mumbai, Chennai, Gujarat Pipava, Mundra and Kochi
- **Built over 200 hectares of ports**, with another 100+ hectares under execution
- Acted as EPC contractor for leading infrastructure companies and real estate developers
- **Specialized in engineering ports** infrastructure and other infrastructure projects
- Involved in building few of the India's high-rise residential towers, mass housing societies, and township projects

Real Estate Business

- Built a niche in the field of redevelopment projects
 - Cluster, Private society, MHADA and SRA
- Delivered high-rises in record time of < 3.5 4 years
 - Atmosphere O2, Mulund West (47 Storeys 2 towers)
 - Aaradhya Highpark, Nr. Dahisar (30 Storeys 6 towers)
 - Aaradhya EastWind, Vikroli (34 Storeys)
- **Established strong presence in MMR in a short span of 10 years**
 - Central, Eastern, western suburbs & now in South Mumbai
- Building India's one of the tallest Iconic residential towers Aaradhya Avaan, Tardeo (1,000+ Feet)
- Upcoming in Goregaon (W), Vile Parle (W), Pali Hill & near Marine Lines, focusing on luxury to Uber luxurious projects



MICL: Pioneering Excellence in Mumbai's Real Estate

Before Time Completion

Track record of delivering all 16 Projects comprising 2.4 mn sq. ft. of carpet area at least 6 months to 1 year before scheduled date

02

01

Negligible Inventory in Completed (OC received) Projects Nearly 90% of the inventory is sold out before receipt of OC in all the projects

03

Focus on Asset Light Model

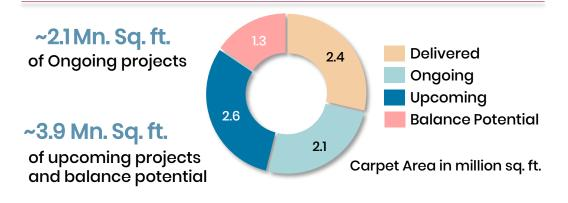
Strengthening Position in MMR with projects through Asset Light Model

Note: OC refers to Occupancy certificate
MAN INFRACONSTRUCTION LIMITED



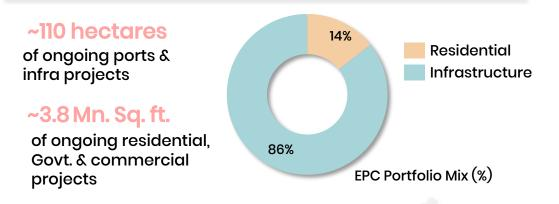
Diversified Business Verticals

6.0 Mn. Sq. ft. Projects - Real Estate Portfolio



- Rs. 6,750+[^] crore of total sales in last 10 years
- Delivered 16 projects, all before time
- Commitment to quality and timely delivery
- Partnering with leading architects and consultants
- In-house construction capabilities ensuring timely completion and maximizing returns

Rs. 823 Cr Order Book – EPC Portfolio



- Rich experience in civil construction of port infrastructure, Residential, Commercial, Industrial & Institutional Buildings
- Completed 200 hectares+ of ports & infra development
- Constructed 25 mn sq. ft of Residential & Commercial building
- Efficient project monitoring and cost control



^ Includes sales of all MICL group companies in real estate

Building - The Future in Mumbai


06

01 Tardeo

Aaradhya Avaan

Buildina one of India's tallest residential towers with height of over 1,000 ft.

- Carpet area: 6.5 lakh sq. ft
- Revenue Potential Rs. ~3,000 cr.



Developing first of its kind 12,000+ sq mt gated community, a cluster of 10 societies

- Carpet area: 4.2 lakh sq. ft
- Revenue Potential Rs. ~1,200 cr.



Developing one of the largest redevelopment projects on a 10 acre land parcel in western suburbs of Mumbai

- Carpet area: 17.5 lakh sq. ft
- Revenue Potential Rs. ~4,000 cr



Marine Lines

Building India's one of the tallest residential towers surpassing ~800 ft. of height, offering a sea-facing view to select few.

- Carpet area: ~5.3 lakh sq. ft
- Revenue Potential Rs. ~2,100 cr

Project at Dahisar

Aaradhya Parkwood

- Carpet area: 5.3 lakh sq. ft
- Revenue Potential Rs. ~900+ cr.

Dahisar Phase 3

05

- **Balance Potential**
- Carpet area: ~10.0 lakh sq. ft

- Aaradhya Evoq Juhu
- Carpet area: 0.6 lakh sq. ft
- Revenue Potential Rs. ~250+ cr.

Real Estate Portfolio: 6.0 Mn. Sq. ft.*

* Includes carpet area of ongoing, upcoming and balance potential

Project at Pali Hill 07 **Bandra West**

- Carpet area: ~0.5 lakh sq. ft
- Revenue Potential Rs. ~500 cr

Project at Vile Parle 08

Balance Potential ~3.0 lakh sq. ft

<u>~18.0 Mn. Sq. ft.</u>

Construction Area

Project at Nahur, Mulund West

Atmosphere O2

- Carpet area: ~7.2 lakh sq. ft*
- Revenue Potential Rs. ~1.650 cr

Atmosphere Tower G

- Carpet area: ~3.2 lakh sq. ft
- Revenue Potential Rs. ~750 cr

*Delivered 3.6 lakh sq. ft.

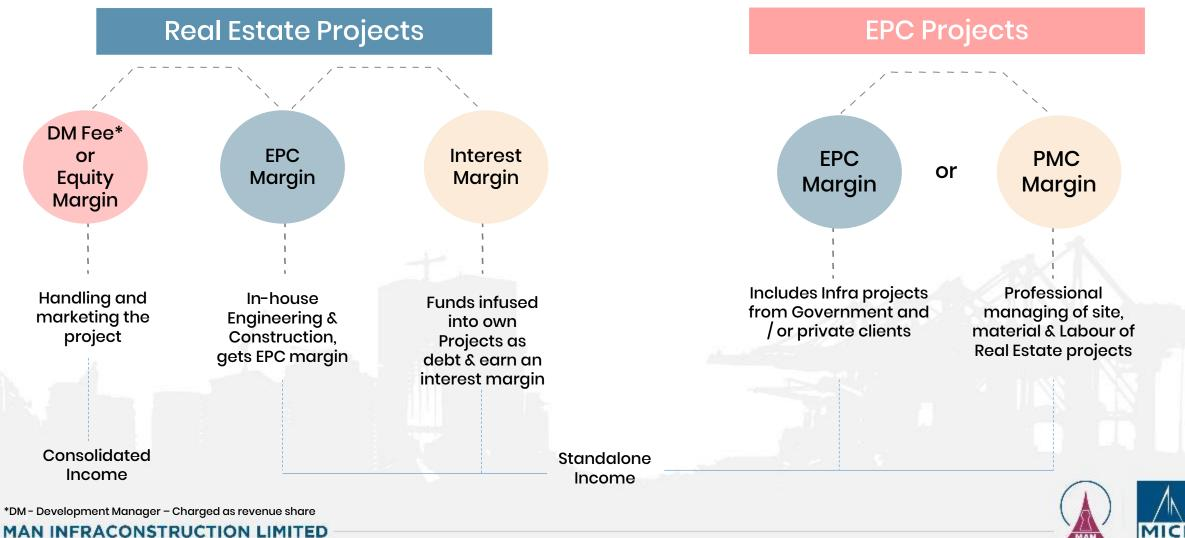


MAN INFRACONSTRUCTION LIMITED

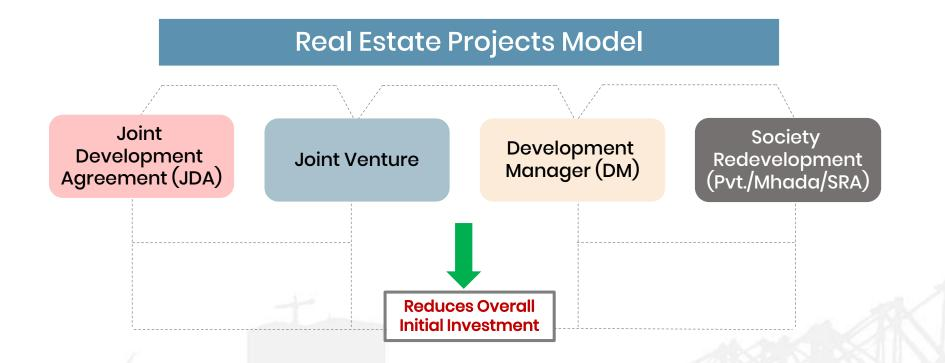
RERA Carpet Area



Business Model - Two Segments but Multiple streams of Income



Asset Light Business Model Explained



- 1. Development projects executed through subsidiaries, sales is reflected in consolidated Revenue
- 2. Projects under DM Model executed through subsidiaries, sales is not reflected in consolidated Revenue and only DM Fee adds to Topline and PBT
- 3. Projects executed through JV/Associates, sales is not reflected in consolidated Revenue and only share of profit adds to PAT

Currently, MICL's Portfolio has a higher share of projects being executed through JV / DM model



Real Estate Projects: Our Business Model

Project Name	Location	MICL's Stake	MICL's Model	Real Estate Projects Income Streams		EPC Income	Total Sales Potential	
			(JDA/JV/ DM)	DM Fee	Equity Margin	EPC Margin	PMC Margin	(Rs. Cr)
Aaradhya High Park Completed: (A,B,C,D, E & F and Primus)	Near Dahisar	99.99%	Own	-	\checkmark	\checkmark	-	~1,200+
Aaradhya One Earth Completed: (Towers: A,B,C,D, E, F, G, H, I)	Ghatkopar	63.93%	Own	-	\checkmark	-	-	~1,100+
Aaradhya Evoq Ongoing	Juhu	70.00%	Own	-	\checkmark	-	-	~250+
Aaradhya Parkwood Ongoing	Near Dahisar	99.99%	Own	-	\checkmark	-	-	~900+
Atmosphere O2 Ongoing: (Tower F &The Gateway) Completed: (Towers: D & E)	Mulund	30.00%	JV	-	\checkmark	\checkmark	~	~1,650+
Atmosphere Tower G Ongoing	Mulund	30.00%	JV	-	\checkmark		\checkmark	~750+
Aaradhya Avaan New Launch in Oct-23	Tardeo, Mumbai	99.99%	DM	\checkmark	-	-	\checkmark	~3,000+

Note: All projects are in Mumbai (MMR)

Real Estate Projects: Our Business Model

Project Name	Location	MICL's Stake	MICL's Model (JDA/JV/ DM)	Real Estate Income DM Fee		PMC Margin	Total Sales Potential (Rs. Cr)
Aaradhya OnePark New launch in Jan-24	Ghatkopar, East	60.00%	Own	-	\checkmark	-	~1,200+
Dahisar Phase 3 – Upcoming – Balance Potential	Near Dahisar	99.99%	Own	-	\checkmark	-	Not Disclosed
Royal Netra ^{\$} Upcoming	Goregaon West	33.32%	JV	-	\checkmark	\checkmark	~4000+
Pali Hill ^s Upcoming	Bandra West	34.00%	JV	-	\checkmark	\checkmark	~500+
Vile Parle Upcoming – Balance Potential	Vile Parle	50.00%	DM	\checkmark	-	1	Not Disclosed
Marine Lines Upcoming	Marine Lines	100.00%	DM	\checkmark	-	\checkmark	~2,100+

Note: All projects are in Mumbai (MMR) \$ Names of these projects are only for reference



Strong focus on Profitability

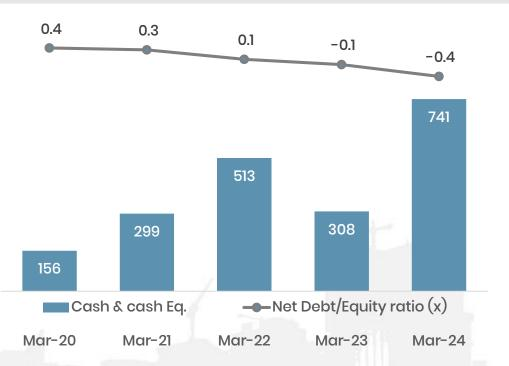
Consolidated financials - Amount in (Rs. Cr)



Maintaining Balance Sheet strength

Consolidated financials – Amount in (Rs. Cr)

Net Cash positive Balance Sheet



Consistently focused to reduce debt and increase liquidity

Significant Secured Debt Reduction

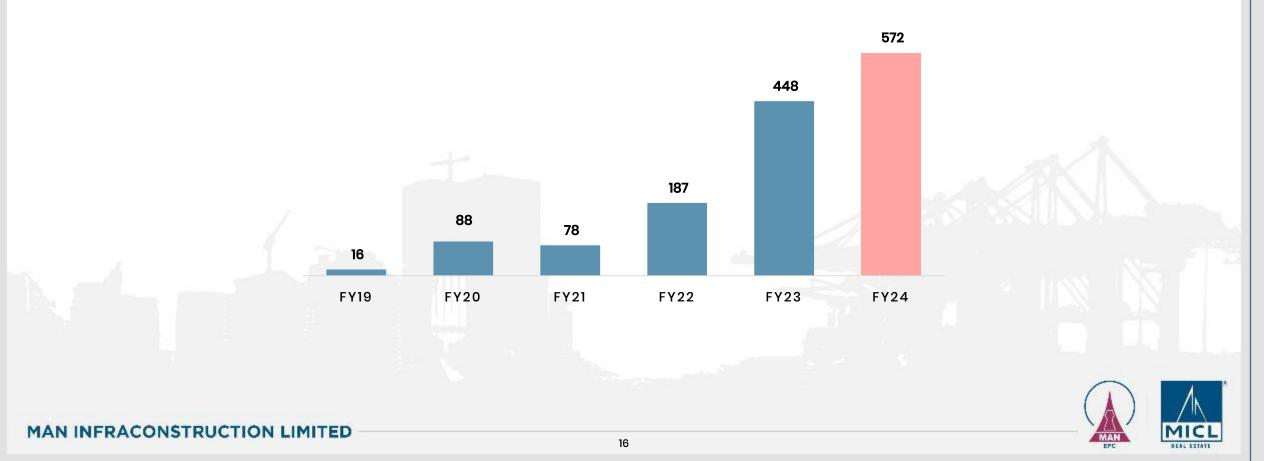


Secured debt as on date is very low compared to robust liquidity in company

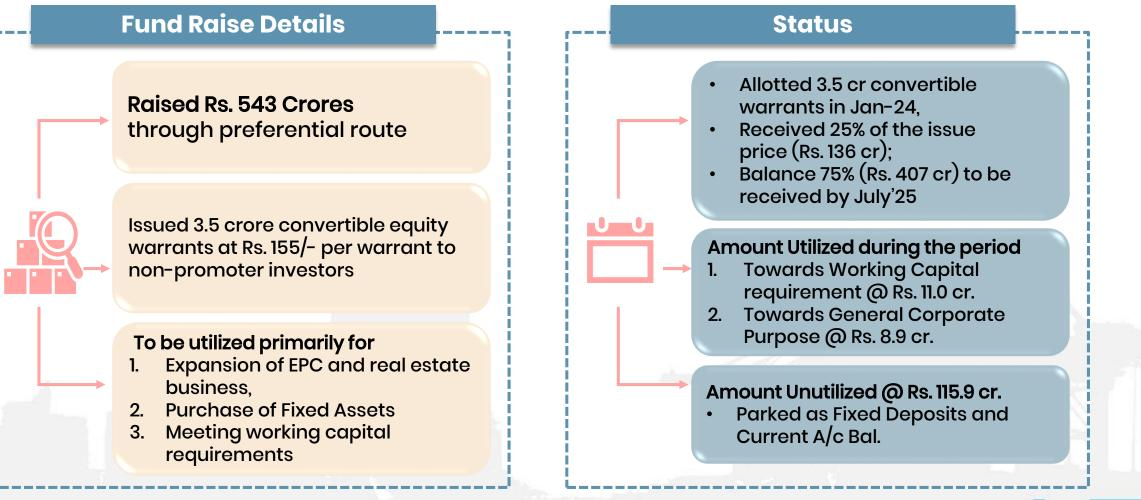


Generating Significant Cash Flow from Operations

Consolidated financials - Amount in (Rs. Cr)



Significant Move Towards Growth: Future Ready





Well-positioned for Future Growth



* Out of Rs. 543 crore of fund raise, company has received 25% of the allotment money in Jan-24, amounting to Rs. 136 crore **Includes estimated sales from Ongoing Inventory with new launches, Upcoming and Balance potential projects ^Includes investment by MICL in form of Equity & Loan in own real estate projects Note: All the nos. stated above are as on Mar-24



Way Forward



Expansion Strategy

<u>Real Estate</u>

- Establishing presence in western suburbs of Mumbai, MMR and South Mumbai
- Growth through Asset Light model JV / JDA / DM
- Expanding premium to ultra luxury portfolio
- Expand presence in USA markets
- EPC orders
 - Continue bidding in Infra & Govt. sect



Higher Revenue Visibility

- **Expecting potential increase in real estate revenue** from ongoing & upcoming projects
- Real Estate sales visibility of RS. 15,000 cr.
- Order book of Rs. 823 Cr as on Mar-24
- Launch of new real estate projects is likely to add PMC margin



Global (USA) Expansion

- Expanded Real Estate business in Miami, Florida, USA
- Strategic tie-up with local partners and reputed brand partners – 'Marriott' Group



Maintain strong liquidity & profitability

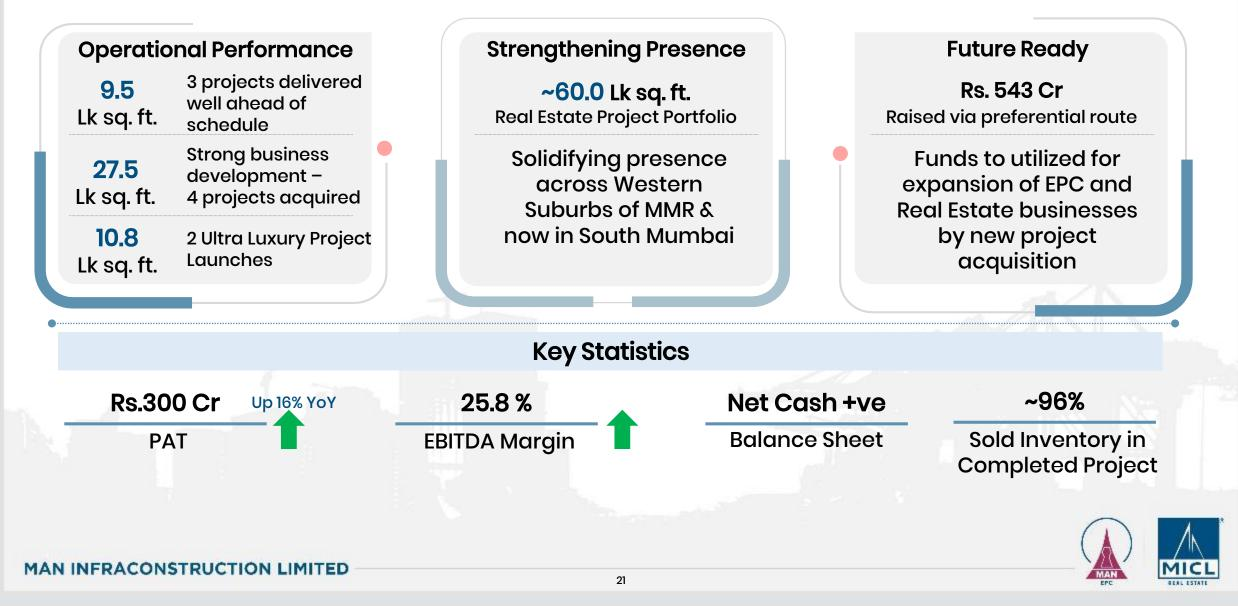
- Focus to be Net Cash positive & maintain high liquidity levels
- Focus on healthy bottom line



Performance Snapshot

......

FY24 Landmark Year: Delivering on Stated Strategies



Key Highlights Q4 & FY24

Q4 & FY24 - Operational Update

- Sales Performance FY24
 - ✓ Sales Volume: ~3.0 lakh sq. ft.
 - ✓ Sales Value: Rs. 744 crore
 - Key Drivers: New Launches (Aaradhya OnePark & Aaradhya Avaan), Mulund & Dahisar Project
- Sales Performance Q4FY24
 - ✓ Sales Volume: 1.5 lakh sq. ft.
 - ✓ Sales Value: Rs. 391 crore
 - ✓ Key Drivers: New Launches
- Collection Highlights
 - ✓ **FY24 Total:** Rs. 1,197 crore | **Q4FY24:** Rs. 376 crore
 - ✓ Main Contributors: Delivery of 3 Large Projects:
 - Atmosphere O2 (Tower D&E) at Mulund,
 - Aaradhya OneEarth (6 sale towers) at Ghatkopar
 - Aaradhya Highpark (Tower E&F) at Dahisar

- <u>Construction Highlights</u>
- Sets robust delivery record in FY24:
 - ✓ Delivers 3 large projects measuring:
 - ~9.5 lakh sq. ft. of carpet area &
 - ~21.0 lakh sq. ft. of construction area
 - ✓ Completed in <3-3.5 years, all before time
 - ✓ Over 1,260 apartments handed-over
- Expect to deliver 2 ongoing projects by Q2FY25:
 - ✓ Aaradhya Evoq at Juhu &
 - ✓ Atmosphere O2 (Tower F & Gateway) at Mulund
- New launches: Construction is at the initial stage
- BMCT: ~85% of phase 1 work is executed and phase 2 work is progressing as per schedule



Key Highlights Q4 & FY24

Q4 & FY24 - Business Update

- Business Development in FY24:
 - ✓ Acquired 4 new projects in Mumbai's Prime / Iconic locations
 - ✓ Comprising 27.5 L Sq. ft. of carpet Area
 - Marine Lines (5.3 L Sq. ft.), Pali Hill (0.5 L Sq. ft.), Goregaon West (17.5 L Sq. ft.) and Aaradhya One Park at Ghatkopar East (4.2 L Sq. ft.)
- Successful New Launches in FY24
 - ✓ 2 Ultra-Luxurious projects with ~10.8 lakh sq. ft. of carpet area
 - 'Aaradhya OnePark' project in Ghatkopar East acquired in Jun-23 was launched in <6 months in Jan-24
 - 'Aaradhya Avaan' (Tardeo): ~6.5 Lakh Sq. Ft.- Launched in Oct-23
- Equity Stake Increase:
 - ✓ MICL Increased Stake in 'Atmosphere Realty Private Limited' (ARPL) from 17.5% to 30%



3 large projects delivered in less than 4 years

Aaradhya OneEarth Ghatkopar East

- <u>Project Composition:</u>
 - ✓ ~14 lakh sq. ft. of construction area
 - \checkmark ~5 lakh sq. ft carpet area for sale
- Entire project is completed with all 9 sale towers + 5 Rehab towers all delivered before time
- Entire Project completed in <3.5 years of time since its launch in Sep-20
- Early Delivery: ~1 to 1.5 Years Ahead of Schedule
- ~90% sold out as on Mar-24
- MICL holds 63.9% stake in project entity

Atmosphere O2 Mulund West, Nahur

- Project Composition:
 - ✓ Carpet Area: 7.2 lakh sq. ft.
 - ✓ Construction area: ~18.6 lakh sq. ft
- 2 towers (D&E) comprising ~3.6 lakh sq.
 ft. of carpet area Delivered in Oct-23
- Achieves feat of completing both 47 storey towers in <4 years of time
- Delivery of balance 2 towers Tower 'F' residential and 'The Gateway' commercial tower is expected soon
- Project is ~90% sold out as on Mar-24
- MICL holds 30.0% stake in project entity

Aaradhya Highpark Near Dahisar

- Project Composition:
 - ✓ Carpet Area: 6.5 lakh sq. ft.
 - ✓ Construction area: ~16.5 lakh sq. ft
- Secured OC of balance 2 towers (E&F) in Mar-24
- Launched in Aug-21, both towers delivered 21 months ahead of RERA timeline
- Overall, delivered 1,300 apartments including shops in record time across 6 residential & 1 commercial tower
- Project is almost sold out as on date
- MICL holds 100.0% stake



Launched Uber-Luxurious Project at Ghatkopar East -'Aaradhya OnePark'

Achieved record sales of Rs. 333 crore upon launch

Launched in Jan-24

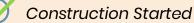


Aaradhya OnePark

Innovative Community Living Concept

- Ultra-Luxurious project in Ghatkopar East, launched in Jan-24
- Achieved nearly 25% of the total estimated sales potential of Rs. 1,200 Cr
- Saleable carpet area of ~4.2 lakh sq. ft.
- Configuration of 3, 4 and 5 BHK residences
- Boasts over 50 lifestyle amenities and thematic landscapes

All Approvals in place





Bookings commenced at India's most iconic residential tower in Mumbai



Aaradhya Avaan

One of the tallest towers of India

- Ultra-Luxury project with RERA carpet area of ~6.5 lakh sq. ft. for sale and total construction area of ~18 lakh sq. ft.
- Revenue potential of ~Rs. 3,000 cr.
- MICL will be earning PMC Margin, DM Fee and Interest Margin from this project.
- Project has been launched in October'23
- MICL will be executing the project

Approvals in place



Construction Commenced Y Architects & Engineers



New Acquisition: Project acquired Near Marine Lines

Acquired in Aug-23

Mumbai Marine Lines

٠



Project

5.3 L sq. ft. Indicative carpet saleable area

え

Rs. 2,100+ Cr Indicative Topline DM Model

Project Details:

- Iconic Location: South Mumbai, Sea-facing
- ✓ Development: Set to become one of the Tallest Residential Structure in India, Exceeding 800 Feet in height
- ✓ Launch: Expected in FY25
- ✓ **Delivery:** Expected in 5 Years from Launch
- ✓ Revenue Streams for MICL: DM Fees, PMC Fee on Construction, Interest Income
- ✓ Projected PBT: Rs. 400+ Crore





New Acquisition: Project acquired at Pali Hill, Bandra West

Acquired in Dec-23 ۲ 111 Mumbai **Ultra-Luxury** 0.5 L sq. ft. **Rs. 500 Cr** 34% Pali Hill, Redevelopment Indicative carpet Indicative Stake Bandra (W) saleable area Project Topline

Project Details:

- ✓ Coveted Location: Pali Hill, Bandra West
- ✓ **Configuration:** Ultra-Luxury Residences of 4 & 5 BHK
- ✓ Launch: Expected in FY25 during festive period
- ✓ Delivery: Expected in 3 Years from Launch
- ✓ Redevelopment Project of Virgo CHSL





New Acquisition: Project acquired at Goregaon West



Project Details:

- ✓ Location: Poised to become one of the largest redevelopments in western suburbs of Mumbai city
- ✓ Size: 10 Acres of Land Parcel
- ✓ Construction Scope: Exceeding 50 L sq. ft., to be executed by MICL
- ✓ **Project Entity:** Royal Netra Constructions Pvt. Ltd. where MICL holds 33.3% stake
- ✓ **Timeline:** Expected Completion within 5 to 6 Years from Launch
- Current Status: Initial Stage of Approvals





Real Estate Projects: Quarterly Synopsis

Sr.	No. Project Name Location MICL's Stake Mc		Location		MICL's	MICL's RERA Carpet	Q4FY24		FY	FY24	
No.		Model	area	Area sold	Units Sold	Area sold	Units Sold				
			(%)	(JDA/JV/ DM)	(sq. ft.)	(sq. ft.)	(nos.)				
1	Aaradhya Parkwood - Phase 1	Near Dahisar	99.99%	Own	3,01,329	7,113	14	36,294	68		
2	Aaradhya Evoq	Juhu	70.00%	Own	60,065	-	-	6,988	4		
3	Aaradhya OnePark	Ghatkopar	60.00%	Own	4,20,516	79,087	24	79,087	24		
	Sub-total				7,81,910	86,200	38	1,22,369	96		
3	Atmosphere O2	Mulund	30.00%	JV	3,57,231	6,544	11	25,111	55		
4	Atmosphere Tower – G	Mulund	30.00%	JV	3,17,390	16,114	23	55,672	80		
7	Aaradhya Avaan	Tardeo	99.99%	DM	6,55,396	10,355	6	10,355	6		
	Sub-total				13,30,017	33,013	40	91,138	141		
	Total				21,11,927	1,19,213	78	2,13,507	237		
	Completed Projects				23,99,208	35,453	35	81,604	100		
	Total				45,11,135	1,54,666	113	2,95,111	337		

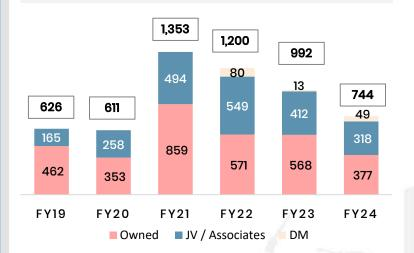
Note: All projects are based in Mumbai, MMR

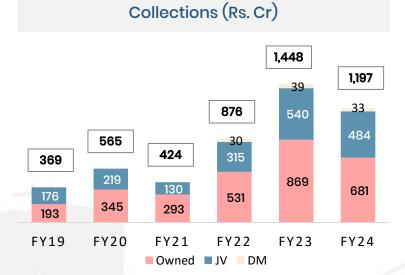




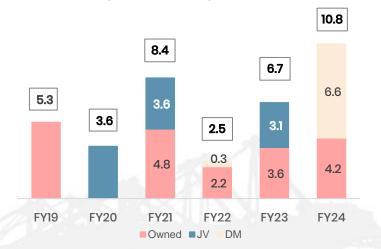
Performance Snapshot: Trend

Sales Performance (Rs. Cr)





Launch Trend (Carpet Area - Sq. ft. in lakhs')





FY24 Performance - Company Highlights

Consolidated financials - Amount in (Rs. Cr)



Q4 & FY24 Performance - Financial Highlights

Consolidated financials - Amount in (Rs. Cr)

Particulars	Q4FY24	Q4FY23	FY24	FY23
Revenue from operations	296.7	680.3	1,263.5	1,890.3
Real Estate	175.7	285.7	526.7	972.3
EPC	121.0	394.6	736.7	918.0
EBITDA	49.6	124.4	326.4	413.9
EBITDA Margin	16.7%	18.3%	25.8%	21.9%
PAT	65.3	81.6	300.4	258.6
PAT Margin	19.6%	11.8%	22.1%	13.3%



Q4 FY24 and FY24 Consolidated Financial Highlights

Particulars (Rs. Crs.)	Q4 FY24	Q4 FY23	Y-o-Y	Q3 FY24	Q-o-Q	FY24	FY23	Y-o-Y
Revenue from operations	296.7	680.3	-56%	241.8	23%	1,263.5	1,890.3	-33%
Other Income	35.5	12.3	189%	19.6	81%	96.8	47.9	102%
Total Income	332.3	692.5	-52%	261.3	27%	1,360.2	1,938.3	-30%
Total Expense	247.1	555.9	-56%	139.1	78%	937.1	1,476.4	
EBITDA excluding Other Income	49.6	124.4	-60%	102.7	-52%	326.4	413.9	-21%
EBITDA Margin (%)	16.7%	18.3%		42.5%		25.8%	21.9%	
Depreciation and Amortisation Expense	2.7	3.1		2.6		10.0	11.2	
Finance Cost	11.9	13.9		7.4		35.1	58.4	
Share of profit / (loss) of JV	6.7	2.7		11.1		19.2	4.8	
Profit before Tax	77.2	122.4		123.4		397.2	397.0	
Тах	12.6	30.9		36.9		93.9	108.1	
Profit After Tax	64.7	91.5	-29 %	86.5	-25%	303.3	289.0	5%
Non Controlling Interest	-0.6	10.0		3.5		2.9	30.4	
Profit After Tax after Non-Controlling Interest	65.3	81.6	-20%	83.0	-21%	300.4	258.6	16%
PAT Margins (%)	19.6%	11.8%		31.8%		22.1%	13.3%	



Historical Financial Highlights - Consolidated

Profit & Loss Statement (Rs. Crs.)	FY24	FY23	FY22	FY21	FY20	FY19
Revenue from Operations	1,263.5	1,890.3	961.5	427.2	267.0	371.4
Other Income	96.8	47.9	201.2	24.9	27.2	31.4
Total Income	1,360.2	1,938.3	1,162.7	452.1	294.2	402.8
Total Expense	937.1	1,476.4	714.0	330.6	269.7	271.6
EBITDA excluding Other Income	326.4	413.9	247.5	96.6	-2.7	99.8
EBITDA %	25.8%	21.9%	25.7%	22.6%	-	26.9%
Depreciation and Amortisation Expense	10.0	11.2	9.3	9.2	7.1	7.4
Finance Costs	35.1	58.4	61.8	58.4	56.9	53.4
Profit before Tax	397.2	397.0	378.9	55.1	-34.4	85.5
Тах	93.9	108.1	80.4	21.8	-22.2	42.9
Profit After Tax	303.3	289.0	298.5	33.3	-12.2	42.6
Non Controlling Interest	2.9	30.4	82.2	1.3	-5.1	0.8
Profit After Tax after Non-Controlling Interest	300.4	258.6	216.4	32.0	-7.1	41.8
PAT Margins (%)	22.1%	13.3%	18.61%	7.1%		10.4%

Particulars (Rs. Crs.)	As on Mar-24	As on Mar-23	As on Mar-22	As on Mar-21	As on Mar-20	As on Mar-19
Equity Share Capital	74.3	74.3	74.3	49.5	49.5	49.5
Other Equity	1,389.2	1,015.1	785.3	625.3	620.3	644.5
Equity attributable to owners of Man Infraconstruction Ltd.	1,463.4	1,089.4	859.6	674.8	669.8	694.0
Non Controlling Interest	53.2	55.8	70.2	18.7	19.1	42.5
Total Equity	1,516.7	1,145.2	929.8	693.5	688.8	736.5
Secured Borrowings	123.3	91.2	403.9	368.1	363.2	413.2
Other Borrowings	7.6	114.7	153.4	138.4	33.2	36.9
Total Borrowings	130.9	205.9	557.3	506.5	396.4	450.2

Particulars (Rs. Crs.)	As on Mar-24	As on Mar-23	As on Mar-22	As on Mar-21	As on Mar-20	As on Mar-19
Total Cash & Cash Equivalents	741.1	308.1	513.4	299.5	156.3	163.1



Q4 FY24 and FY24 Standalone Financial Highlights

Particulars (Rs. Crs.)	Q4 FY24	Q4 FY23	Y-o-Y	Q3 FY24	Q-o-Q	FY24	FY23	Y-o-Y
Revenue from operations	121.4	356.1	-66%	111.3	9%	708.3	797.8	-11%
Other Income	64.8	14.3	353%	13.0	400%	96.5	83.2	16%
Total Income	186.2	370.5	-50%	124.2	50%	804.8	881.0	-9%
Total Expense	111.3	328.3		92.6		548.5	660.9	
EBITDA excluding Other Income	10.1	27.9	-64%	18.6	-46%	159.8	136.9	17%
EBITDA Margin (%)	8.3%	7.8%		16.8%		22.6%	17.2%	
Depreciation and Amortisation Expense	2.0	2.0		1.8		7.0	6.7	
Finance Cost	1.6	1.9		1.4		5.0	4.6	1233
Profit before Tax	71.3	38.3	86%	28.4	151%	244.3	208.8	17%
Тах	4.8	8.5		7.7		48.8	42.8	8
Profit After Tax	66.5	29.8	123%	20.8	220%	195.5	166.0	18%
PAT Margins (%)	35.7%	8.0%		16.7%		24.3%	18.8%	



Historical Financial Highlights - Standalone

Profit & Loss Statement (Rs. Crs.)	FY24	FY23	FY22	FY21	FY20	FY19
Revenue from Operations	708.3	797.8	236.6	119.6	107.0	166.5
Other Income	96.5	83.2	75.3	113.8	96.3	107.5
Total Income	804.8	881.0	311.9	233.4	203.3	274.0
Total Expense	548.5	660.9	175.5	115.9	108.8	125.7
EBITDA excluding Other Income	159.8	136.9	61.1	3.7	-1.8	40.8
EBITDA %	22.6%	17.2%	25.8%	3.1%	-	24.5%
Depreciation and Amortisation Expense	7.0	6.7	4.8	6.5	4.8	4.0
Finance Costs	5.0	4.6	0.4	1.2	1.1	1.5
Profit before Tax	244.3	208.8	131.2	109.8	88.6	142.8
Тах	48.8	42.8	25.6	17.4	19.9	34.3
Profit After Tax	195.5	166.0	105.6	92.4	68.7	108.5
PAT Margins (%)	24.3%	18.8%	33.9%	39.6%	33.8%	39.6%

Particulars (Rs. Crs.)	As on Mar-24	As on Mar-23	As on Mar-22	As on Mar-21	As on Mar-20	As on Mar-19
Equity Share Capital	74.3	74.3	74.3	49.5	49.5	49.5
Other Equity	1,325.5	1,061.9	929.8	881.2	811.2	756.6
Total Equity	1,399.8	1,136.1	1,004.0	930.7	860.7	806.1
Secured Borrowings	8.6	10.8	0.0	0.0	0.0	10.4
Other Borrowings	0.0	0.0	0.0	0.0	0.0	0.0
Total Borrowings	8.6	10.8	0.0	0.0	0.0	10.4

Particulars (Rs. Crs.)	As on Mar-24	As on Mar-23	As on Mar-22	As on Mar-21	As on Mar-20	As on Mar-19
Total Cash & Cash Equivalents	487.9	173.8	171.8	191.4	61.0	60.3
Loans given and Equity investment in Real estate Projects	836.2	749.7	767.4	538.2	530.3	545.5



Project Portfolio Update

100 (A) 100 100 (A) 100

Real Estate: Ongoing Projects Portfolio

As on Mar-24

Sr. No.	Project Name	Developing entity	Location	MICL's Stake	Туре	MICL's Model	RERA Carpet area*	Area sold	Total Units	Units Sold	Completion Status	Date of Completion ^{\$}
				(%)		(JDA/JV/ DM)	(sq ft.)	(sq ft.)	(nos.)	(nos.)	(%)	
1	Aaradhya Parkwood - Phase 1	Man Vastucon LLP	Near Dahisar	99.99%	2 Residential towers	Own	3,01,329	1,89,889	546	355	~26%	Dec-28
2	Aaradhya Evoq	Man Infracontracts LLP	Juhu	70.00%	1 Residential tower	Own	60,065	46,650	29	23	~60%	Jun-26
3	Aaradhya One Park	MICL Creators	Ghatkopar East	60.00%	11 Residential towers	Own	4,20,516^	79,087	245	24	Initial Stage	Jul-28
	Sub-total						7,81,910	3,15,626	820	402		
4	Atmosphere O2	Atmosphere Realty P.L.	Mulund	30.00%	१ Residential Tower & १ Commercial	JV	3,57,231^	3,23,658	709^	646	~87%	Dec-26
5	Atmosphere Tower – G	Atmosphere Realty P.L.	Mulund	30.00%	1 Residential Tower	JV	3,17,390	1,26,936	436	176	~19%	Dec-26
	Sub-total						6,74,621	4,50,594	1,145	822		
6	Aaradhya Avaan	Man Vastucon LLP	Tardeo	99.99%	2 Residential towers	DM	6,55,396	10,355	325	6	Initial Stage	Dec-29
	Sub-total						6,55,396	10,355	325	6		
	Total						21,11,927	7,76,575	2,290	1,230		

Note: All projects are based in Mumbai, MMR

* Includes Balcony Area wherever applicable

^ Area and Units updated

\$ As per RERA



Real Estate: Upcoming Projects Portfolio

Sr. No.	Project Name	Developing entity	Location	MICL's Stake	Туре	MICL's Model	RERA Carpet area^	Total Units	Expected Launch Date*
				(%)		(JDA/JV/DM)	(sq ft.)	(nos.)	
1	Aaradhya Parkwood - Phase 2	Man Vastucon LLP	Near Dahisar	99.99%	2 Residential Towers	Own	2,30,136	455	FY25
2	Royal Netra ^{\$}	Royal Netra Construction P.L.	Goregaon West	33.32%	Mix	٧L	~17,50,000	-	-
3	Pali Hill ^{\$}	Atmosphere Homes LLP	Bandra West	34.00%	Residential	JV	~50,000		FY25
4	Marine Lines		Marine Lines	34.00%	Residential	DM	~5,30,000		FY25
5	Balance Potential**						~13,00,000		-
	Total						38,60,136		

* Subject to change as per market conditions and approvals from concerned authorities

^ Subject to change as per design and final approvals

\$ Names of these projects are only for reference

** Balance Potential includes:

Further Potential of approximately 10.0 Lakh Sq. Ft. of RERA Carpet Area in Dahisar Project (Phase 3) and ~3.0 lakh sq. ft. RERA Carpet Area in Vile Parle



Completed Projects: Synopsis

As on Mar-24

r. No.	Projects	Towers	Туре	Location	Model	Total Units	Units Sold	Total Carpet Area	Carpet Area Sold	Completed time before scheduled Date	Project Completion Timeline
1		Tower E, F, G, H & I	Residential	Ghatkopar east	Own	277	250	3,28,150	2,76,826	14 Months	Sep-20 - Jan-24
2		Tower D	Residential		Own	45	45	31,998	31,998	7 Months	Sep-20 - Aug-23
3	Aaradhya OneEarth	Tower A & C	Residential		Own	140	140	1,09,567	1,09,567	14 Months	Sep-20 - Jan-23
4		Aarahya Square (Tower B)	Commercial		Own	57	57	29,513	29,513	20 Months	Jan-21- Jan-23
					Sub-Total	519	492	4,99,228	4,47,904		
		(Tower E&F)	Residential		Own	468	411	2,21,460	1,96,231	21 months	Aug-21- Mar-24
5	Aaradhya Highpark	(Tower A,B,C & D)	Residential	Mira Road East (Near Dahisar)	Own	833	822	4,17,518	4,13,432	16 Months	Oct-18 - Nov-22
6		Aarahya Primus	Commercial	(,	Own	26	26	11,170	11,170	4 Months	Oct-18 - Nov-22
					Sub-Total	1,327	1,259	6,50,148	6,20,833		
7	Aaradhya Eastwind	-	Residential	Vikroli east	Own	164	164	1,02,484	1,02,484	17 Months	Mar-19 - Jul-22
8	Aaradhya Signature	-	Residential	Sion West	Own	27	27	32,590	32,590	9 Months	Oct-15 - Apr-18
9	Aaradhya Residency	-	Residential	Ghatkopar West	Own	46	46	30,210	30,210	6 Months	Oct-15 - May-17
10	Aaradhya Nalanda	-	Residential	Ghatkopar east	Own	10	10	8,405	8,405	9 Months	Aug-15 - Oct-16
11	Aaradhya Saphalya	-	Residential	Ghatkopar east	Own	5	5	4,244	4,244	10 Months	Feb-15 - May-16
					Sub-Total	252	252	1,77,933	1,77,933		
12	Atmosphere O2	Tower D & E	Residential	Mulund West (Nahur)	JV	474	456	3,64,152	3,49,135	39 Months	Nov-19 - Sep-23
13	Atmosphere	Tower A, B and C	Residential	Mulund West (Nahur)	JV	721	720	5,17,775	5,16,777	7 Months	Jan-15 - Feb-19
14	Insignia	-	Residential	Vile Parle West	JV + DM	41	41	33,916	33,916	19 Months	Feb-21- May-23
15	Aaradhya Nine	-	Residential	Ghatkopar east	JV	155	155	1,09,062	1,09,062	10 Months	Mar-17 - Dec-19
16	Aaradhya Tower	-	Residential	Ghatkopar east	JV	48	48	46,994	46,994	1 Months	Mar-13 - May-15
					Sub-Total	1,439	1,420	10,71,899	10,55,884		
					Total	3,537	3,423	23,99,208	23,02,554		

Negligible unsold inventory upon OC and Track Record Of Delivering All Projects Before Time



Building Our International Presence



Location: Coconut Grove, Florida

Type: Residential

Size: : Saleable area of ~6,000 sq. ft.

Project completed – Certificate of Occupancy received in the month of January 2024

551 Bayshore





Location: Coral Gables, Florida, USA

Type: Residential

Size: 87 Luxury condominium units with saleable area of ~2,52,000 sq. ft.

Initial stage of approvals



Location: Fort Lauderdale, Florida, USA

Type: Residential

Size: 81 Luxury residence units with saleable area of ~2,18,500 sq. ft.

Project launched in FY24

- 1st branded project of 'Marriott International'



Ongoing EPC Projects – 3.8 mn. Sq. ft.

01

Infrastructure

~0.8 Mn. sq. ft. of Construction Work

Govt. Residential: PCMC - Charholi



~110 Hectares - Ports - BMCT



Bmct Port - Phase 2, Nhava Sheva, Navi Mumvai

* Includes Tower F and 'Tower G' | Delivered 2 towers of 47 storeys in Sep-23 ** Includes PMC contract of Aaradhya Avaan

MAN INFRACONSTRUCTION LIMITED

02

Residential

- ~2.7 Mn. sq. ft. of Construction Work
- Atmosphere O2*
- Aaradhya Avaan^{**}



Atmosphere O2



Aaradhya Avaan



Commercial

~0.3 Mn. sq. ft. of Construction Work

• Gateway

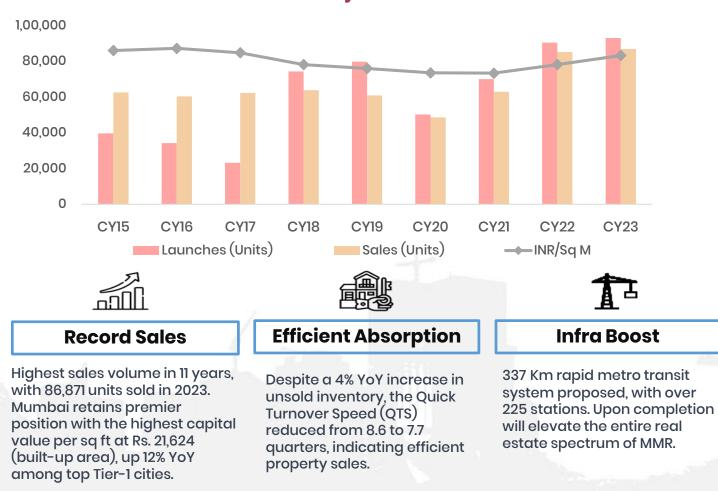


Gateway



Industry Overview

Mumbai Real Estate Surges: A Glance



Mumbai Residential Project Launch & Sales Trend Robust play of economic indicators

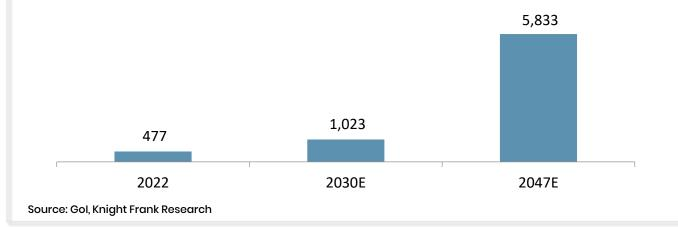
- GDP growth:
 - Progressive 6.5%; India continues to be the fastest growing major economy
 - GDP growth projection for FY2024-25 remains steady at 7%, amid sustained economic growth and renewed spending on infrastructure.
- Repo Rate: Steady 6.5%;
- **CPI Inflation:** At 4.85% maintained declining momentum during the first quarter of 2024
- Services and Manufacturing PMI: remained above 50



Source: Knight Fank, Colliers

Real Estate Market: Poised for multi-year growth cycle

Multifold growth in India's real estate market size(USD billion)



India Residential Project Launches & Sales Trend



Source: Knight Frank Research

Favorable Long-Term Factors

- Size of India's economy is estimated to reach USD 33 tn to USD 40 tn by 2047
- India's population set to hit 1.7 billion by 2047, with 51% in urban areas, driving a projected demand for 230 mn housing units.
- Government policies, including focus on affordable housing, smart city projects, and tax deductions on housing loans
- Rapid urbanization and rising disposable incomes fuel the escalating demand for residential properties



Robust Infrastructure Play

Large scale development initiatives by Government

Sagarmala Project

SAGARMALA

GatiShakti

आवास चोजना

Port Dovelopment and modernizati

- Significant Investment outlay of Rs. 5.5 trillion by 2035

PM Gatishakti Master Plan

Sustainable development of Mass Transport,
 Waterways, Railways, Roads, Airports, Ports, and
 Logistics Infrastructure

- Significant Investment outlay of Rs. 1 trillion

PMAY - 'Housing for All'

Promoting affordable housing to 122 lakh homes
 ₹48,000 cr. allocated for completion of 80 lakh houses in FY22 budget

Strong Macro-Drivers

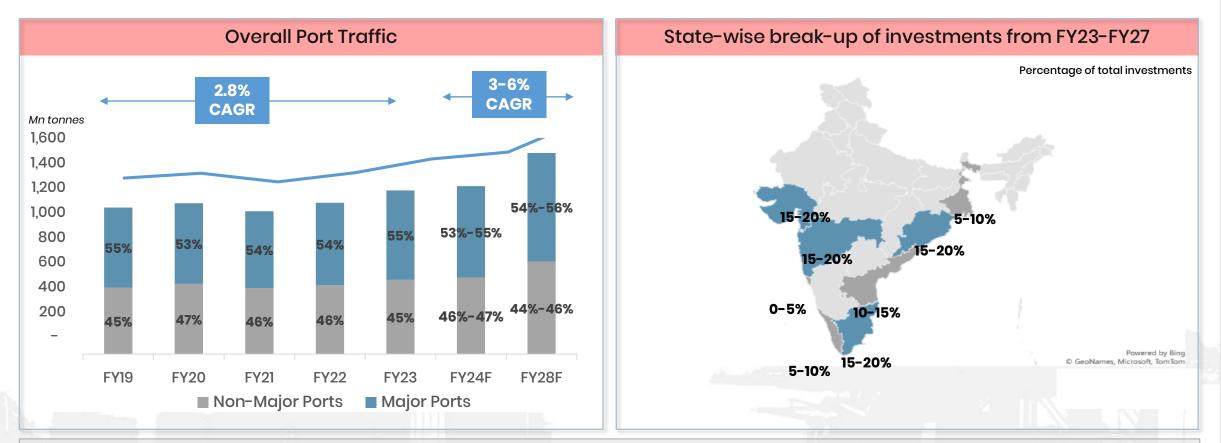
- Infrastructure led economic growth
- Strong emphasis laid on 'Make in India initiative'
- Intensifying 'China+1' Play

•

- Strong push for 'Free-Trade-Agreement' in key markets
- Counter-cyclical policies by foreign economies



Macro View: Port Sector in India



Investments ranging between Rs. 800-1,200 billion in the port sector is estimated from FY24-FY28. Within this investment landscape, Maharashtra, Gujarat, Odisha, Andhra Pradesh, and Tamil Nadu will collectively contribute a substantial share of 75-80%.

Source: Indian Ports Association (IPA), Ministry of Shipping, CRISIL MI&A

THANK YOU

INVESTOR RELATIONS

Company: MICL Name: Mr. Yashesh Parekh Tel: +91-8108321555 Email: <u>Yashesh@maninfra.com</u> Go India Advisors Name: Mrs. Sheetal Khanduja Tel: +91-9769364166 Email: sheetal@goindiaadvisors.com



MAN INFRACONSTRUCTION LIMITED