

### BIGBLOC CONSTRUCTION LIMITED

CIN NO.: L45200GJ2015PLC083577

908, 9th Floor, Rajhans Montessa, Dumas Road, Magdalla, Surat-395 007. (Ph.): +91-2463262, 2463263

E-mail: info@nxtbloc.in Visit us: www.nxtbloc.in



Date: 02/08/2023

To, BSE Limited, Phiroze Jeejeebhoy Towers, Dalal Street, Fort, Mumbai - 400001 Script Code: 540061

SCTIPT CODE: 540061 ISIN :INE412U01025

Dear Sir/Madam,

To, National Stock Exchange of India Limited, Exchange Plaza, C-1, BLOCK G, Bandra-Kurla Complex, Bandra (E), Mumbai - 400051

Symbol: BIGBLOC ISIN: INE412U01025

SUB: Investor Presentation pursuant to Regulation 30 of SEBI (Listing Obligations and Disclosure Requirements) Regulations, 2015

In accordance with Regulation 30 of the SEBI (Listing Obligation and Disclosure Requirements) Regulations, 2015, we are enclosing herewith the Investor Presentation on first quarter ended financial results as on June 30, 2023 and other business matters.

The above information will also be made available on the website of the Company www.nxtbloc.in.

Kindly take the same on your records.

Thanking you.

Yours Faithfully,

For BIGBLOC CONSTRUCTION LIMITED,

SURAT SURAT

ALPESH SOMJIBHAI MAKWANA (Company Secretary and Compliance Officer) ACS-46284

**Encl**: Investor Presentation



### At a Glance



One of the Largest AAC Blocks Early entrant in India Marquee Clientele of Supply Chain across Manufacturer in India for manufacturing 100+ Realtors with 8,25,000 9 Cities in 4 States **AAC Blocks** CBM p.a. Only Company Products sold under under AAC industry to 500+ 1,500+ reputed brand generate Carbon Team Strength **Projects Pipeline NXTBLOC** Credits

2,000+ Projects Executed

3 State-of-the-art

manufacturing

facilities

3 Year Revenue CAGR 19% 3 Year EBITDA CAGR 69%

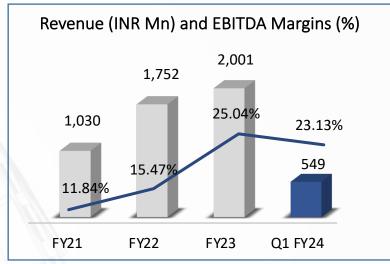
Net Debt To Equity 1.11x

Return on Capital Employed 31% Return on Equity 39%

### **Company Overview**



- BigBloc Construction Limited is one of the largest manufacturer of AAC (Aerated Autoclave Concrete) block in India and related products manufacturing company, with a total capacity of 8,25,000 m<sup>3</sup> p.a. capacity.
- AAC blocks are a superior quality building material which provide unparalleled blend of strength, light weight, thermal insulation, sound proof, unsurpassed fire resistance and highly proficient building capability. AAC is a natural and non-toxic construction material, saves energy, and are eco-friendly.
- These AAC Blocks of the company are marketed in the Brand name of NXTBLOC, which is a green Product for Construction Industry.
- BigBloc aims to become an unparalleled name in the industry, manufacturing quality building materials that focus on sustainability. It also hopes to aid the construction and infrastructure industry in adopting green and sustainable practices for a better future.
- BigBloc has three state-of-the-art manufacturing units located at Vapi and Ahmedabad, Gujarat, and Palghar, Maharashtra, making it the one of the largest AAC manufacturer in India. However, with the ongoing capacity expansion plans, the company will catapult to become the largest AAC manufacturer in India by FY24.





Indigenous Brands





## Manufacturing Prowess

Vapi





	Existing		Upcoming		
	Umargaon, Vapi	Kapadvanj, Ahmedabad	Wada, Maharashtra	Wada, Maharashtra	Kapadvanj, Ahmedabad (Joint- Venture)
Capacity (CBM/ P.A)	3,25,000	2,50,000	2,50,000	2,50,000	3,00,000
Carbon credit potential (Units/ P.A)	60,000 to 65,000	50,000 (registration under process)	Registration under process	1,00,000 (at full capacity)	50,000 to 60,000
Products Manufactured	AAC Blocks	AAC Fly Ash Blocks & Sand Based Blocks	AAC Blocks	AAC Blocks	AAC Blocks & Panels

### **Expansion Plans**

Capex INR 75 crore (mix of debt & equity)

60% subsidy from State Government

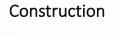
Post Expansion,
Bigbloc will be the
largest manufacturer
of AAC blocks in India

The plants together shall generate 2,75,000 tons of carbon credit every year

## Marquee Clientele across Residential, Commercial & Hospitality











OEM's





**Government Bodies** 

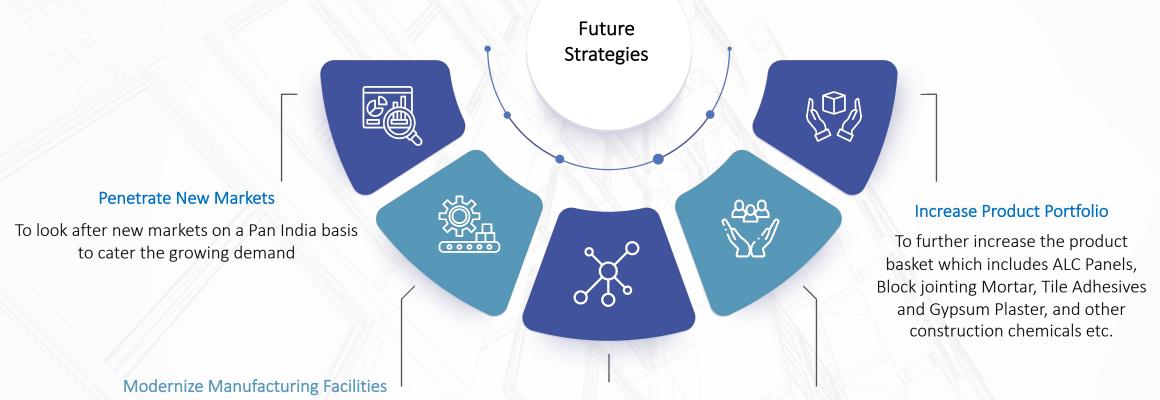






## **Future Growth Strategies**





- Overhaul manufacturing facilities at Ahmedabad and Umargaon Plant
- Strategic tie-up with SCG International brings in the required technological expertise at our new upcoming plant in Gujarat

### **Expanding networks**

To organize dealer meets for generating better product awareness and expanding our dealer network

#### **Expand Customer Base**

Enhance customer base in Western India, where Bigbloc leverages significant customer Relationships



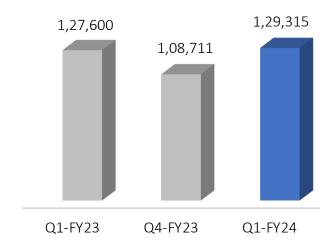
# **Consolidated Financial Highlights**



### Q1-FY24 Financial Performance

Revenue from Operations INR 549 Mn	<b>EBITDA</b> INR 127 Mn	EBITDA Margin 23.13%
<b>PAT</b>	PAT Margin	<b>Diluted EPS</b>
INR 59 Mn	10.75%	INR 0.85

### Quarterly Sales Volumes (CBM)



## Key Operational Highlights and Management Commentary



- Revenues for the quarter declined marginally due to labour shortage in post Holi period at construction sites, and also due to disruption caused by cyclone Biparjoy.
- Improvement in EBITDA margins was driven by decline in raw material prices.
- Capacity utilization for the quarter was around 75% due to lower capacity utilization at the newly commercialised Wada plant, which started trial production from 16th March 2023 and commercial production from 12th April 2023, and also due to pending ISI certification.
- The Company has started supplying to new projects of Adami and also added Reliance Life Sciences to its list of Esteemed Customers.
- The Company has placed the orders for supply of Machinery & Technical Services for manufacturing of AAC Blocks for its Joint Venture Company, M/s. Siam Cement Big Bloc Construction Technologies Private Limited.

# **Quarterly Consolidated Income Statement**



Particulars (INR in Mn)	Q1-FY24	Q4-FY23	Q-o-Q	Q1-FY23	Y-o-Y
Revenue from Operations	549	465	18.1%	555	(1.1)%
Operating Expenses	422	359	17.5%	433	(2.5)%
EBITDA	127	106	19.8%	122	4.1%
EBITDA Margins (%)	23.13%	22.80%	33 bps	21.98%	115 bps
Depreciation	24	16	50.0%	15	60.0%
Finance Cost	22	13	69.2%	7	NA
Other Income	1	7	(85.7)%	1	0.0%
PBT	82	84	(2.4)%	101	(18.8)%
Taxes	23	28	(17.9)%	17	35.3%
PAT	59	56	5.4%	84	(29.8)%
PAT Margins (%)	10.75%	12.04%	(129) bps	15.14%	(439) Bps
Earnings Per Share (EPS)	0.85	0.79	7.6%	1.19	(28.6)%

## Historical Consolidated Income Statement



Particulars (INR in Mn)	FY21	FY22	FY23	Q1 FY24
Revenue from Operations	1,030	1,752	2,001	549
Operating Expenses	908	1,481	1,500	422
EBITDA	122	271	501	127
EBITDA Margins (%)	11.84%	15.47%	25.04%	23.13%
Depreciation	52	59	61	24
Finance Cost	44	37	42	22
Other Income	1	6	8	1
PBT	27	181	406	82
Taxes	2	20	105	23
PAT	25	161	301	59
PAT Margins (%)	2.43%	9.19%	15.04%	10.75%
Earnings Per Share (EPS)	0.35	2.27	4.28	0.85

## **Historical Consolidated Balance Sheet**



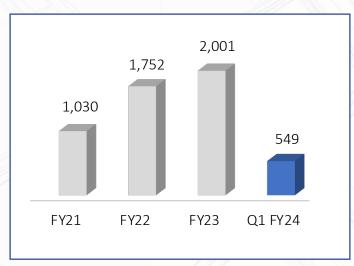
Particulars (INR Mn)	FY21	FY22	FY23
EQUITY AND LIABILITIES			
a) Equity Share Capital	142	142	142
o) Other Equity	178	328	612
c) Non-Controlling Interest	-	-	18
Shareholders Fund	320	470	771
Non-Current Liabilities			
a) Long-term Borrowings	368	301	645
o) Deferred tax liabilities (net)	28	27	31
c) Other long term liabilities	1	1	7
Total Non-current Liabilities	397	329	683
Current Liabilities			
a) Short-term Borrowings	242	125	228
b) Trade payables	159	162	179
c) Other financial liabilities	1	1	2
d) Other current liabilities	17	32	31
e) Current tax liabilities	2	21	99
Total Current Liabilities	421	341	537
Total Equity and Liabilities	1,138	1,140	1,991

			LIMIT
Particulars (INR Mn)	FY21	FY22	FY23
ASSETS			
Non-Current Assets			
a) Property, Plant and Equipment	654	647	806
b) Capital WIP		-	410
c) Goodwill	54	54	54
d) Other Intangible Assets	0	0	2
e) Investments	0	5	4
f) Other Financial Assets	5	5	10
g) Other Non-current Assets	3	1	21
Total non-current assets	716	711	1,306
Current Assets			
a) Inventories	88	63	110
b) Trade Receivables	239	263	311
c) Cash & Bank Balances	3	3	17
d) Loans	18	15	99
e) Other Current Assets	74	85	147
Total Current Assets	422	429	684
Total Assets	1,138	1,140	1,991

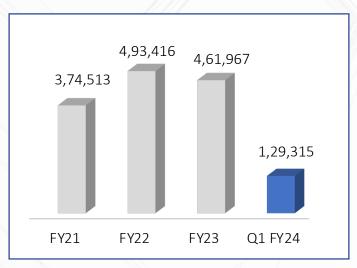
### Historical Consolidated Financial Performance



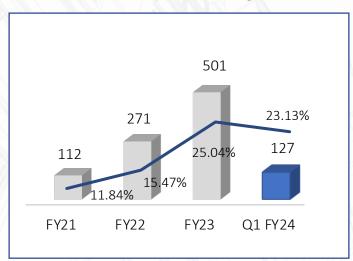
#### Revenue (INR Mn)



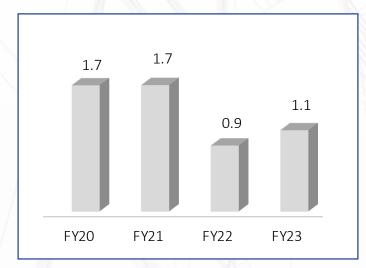
#### Sales Volumes (CBM)



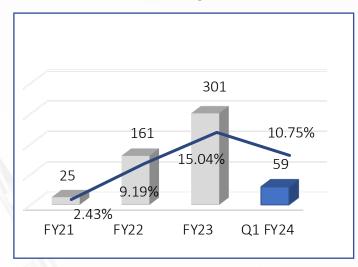
#### EBITDA (INR Mn) & EBITDA Margins (%)



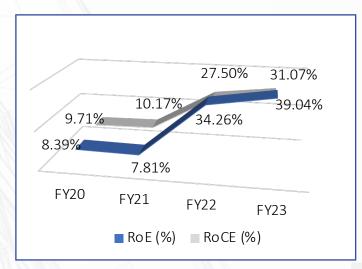
#### Net Debt to Equity (x)



#### PAT (INR Mn) & PAT Margins (%)

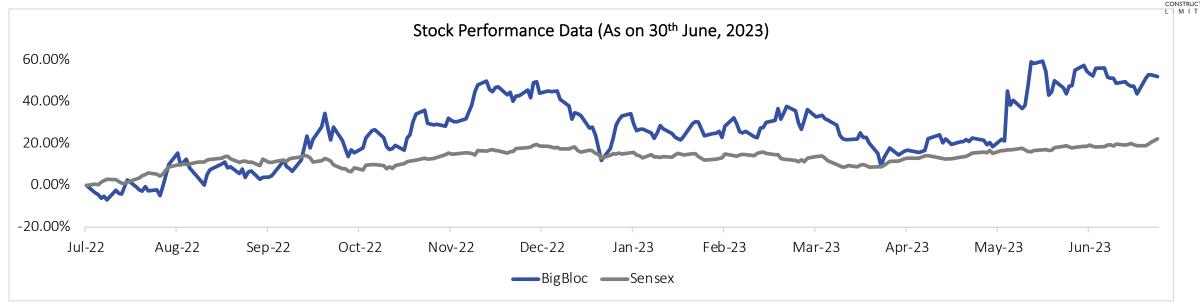


#### RoE & RoCE (%)

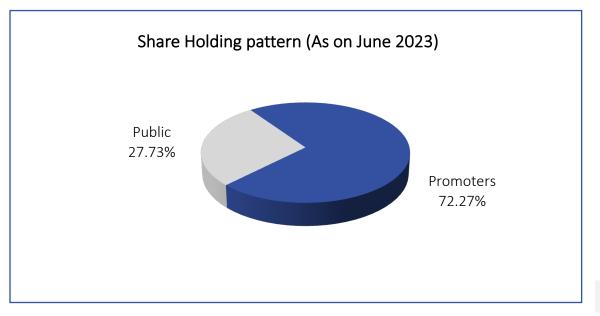


## Capital Market Information – Shareholding Pattern to be updated





Price Data (As on 30th June, 2023)	
Face Value	2.0
CMP	164.4
52 Week H/L	179.3 / 99.6
Market Cap (INR Mn)	11,637.5
No. of Share outstanding (Mn)	70.8
Avg. Trading Volume ('000)	94.0
Avg. Net Turnover (INR Mn)	13.6



### Disclaimer



#### BigBloc Construction Limited

No representation or warranty, express or implied, is made as to, and no reliance should be placed on, the fairness, accuracy, completeness or correctness of the information or opinions contained in this presentation. Such information and opinions are in all events not current after the date of this presentation. Certain statements made in this presentation may not be based on historical information or facts and may be "forward looking statements" based on the currently held beliefs and assumptions of the management of BigBloc Construction Limited ("BigBloc"), which are expressed in good faith and in their opinion reasonable, including those relating to the Company's general business plans and strategy, its future financial condition and growth prospects and future developments in its industry and its competitive and regulatory environment.

Forward-looking statements involve known and unknown risks, uncertainties and other factors, which may cause the actual results, financial condition, performance or achievements of the Company or industry results to differ materially from the results, financial condition, performance or achievements expressed or implied by such forward-looking statements, including future changes or developments in the Company's business, its competitive environment and political, economic, legal and social conditions. Further, past performance is not necessarily indicative of future results. Given these risks, uncertainties and other factors, viewers of this presentation are cautioned not to place undue reliance on these forward-looking statements. The Company disclaims any obligation to update these forward-looking statements to reflect future events or developments.

This presentation is for general information purposes only, without regard to any specific objectives, financial situations or informational needs of any particular person. This presentation does not constitute an offer or invitation to purchase or subscribe for any securities in any jurisdiction, including the United States. No part of it should form the basis of or be relied upon in connection with any investment decision or any contract or commitment to purchase or subscribe for any securities. None of our securities may be offered or sold in the United States, without registration under the U.S. Securities Act of 1933, as amended, or pursuant to an exemption from registration there from.

This presentation is confidential and may not be copied or disseminated, in whole or in part, and in any manner.

#### Valorem Advisors Disclaimer:

Valorem Advisors is an Independent Investor Relations Management Service company. This Presentation has been prepared by Valorem Advisors based on information and data which the Company considers reliable, but Valorem Advisors and the Company makes no representation or warranty, express or implied, whatsoever, and no reliance shall be placed on, the truth, accuracy, completeness, fairness and reasonableness of the contents of this Presentation. This Presentation may not be all inclusive and may not contain all of the information that you may consider material. Any liability in respect of the contents of, or any omission from, this Presentation is expressly excluded.

Valorem Advisors also hereby certifies that the directors or employees of Valorem Advisors do not own any stock in personal or company capacity of the Company under review.



For further details please contact our Investor Relations Representatives:

VALOREM ADVISORS Mr. Anuj Sonpal

Tel: +91-22-49039500

Email: bigbloc@valoremadvisors.com

