

October 14, 2021

BSE Limited

Phiroze Jeejeebhoy Towers

Dalal Street Mumbai-400 001

Scrip Code-533137

National Stock Exchange of India Limited

Exchange Plaza

Plot No. C/1, G Block Bandra- Kurla Complex

Bandra (East), Mumbai-400 051

Trading Symbol- DEN

Dear Sir(s),

Sub: Investors' Presentation

Please find enclosed Investors' Presentation on Unaudited Financial Results (Standalone and Consolidated) for the quarter and half year ended September 30, 2021, for you record.

Thanking You,

Yours faithfully,

For DEN NETWORKS LIMITED

Satyendra Jindal Chief Financial Officer

Encl: as above

DEN Networks Limited

CIN: L92490MH2007PLC344765




DEN Networks Limited

Investor Update

Q2 FY21-22

14th October, 2021



Disclaimer



The information in the presentation may contain "forward-looking statements" which are statements that refer to expectations and plans for the future and include, without limitation, statements regarding DEN's future results of operations, financial condition or business prospects as well as other statements based on projections, estimates and assumptions. In some cases, these statements can be identified by terms such as "expect," "intend," "plan," "believe," "estimate," "may," "will," "should" and comparable words (including the negative of such words). These forward-looking statements, reflect the current expectations and plans of the directors and management of DEN, which may not materialize or may change.

These forward-looking statements are not guarantees of future performance and you are cautioned not to place undue reliance on these statements. DEN undertakes no obligation to update any forward-looking statements, whether as a result of new information or any subsequent change, development or event. All forward-looking statements in above are qualified by reference to this paragraph.

Index



S. No	Particulars
1.	Business Overview
2.	Business Highlights
3.	Consolidated - Financials Highlights
4.	Consolidated Balance Sheet






Business Overview



Business Overview



5





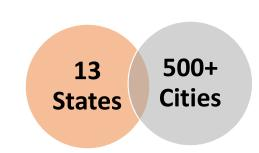
Investor Update Q2 FY21-22

Business Overview



Cable Business

- ❖ Incorporated in 2007 and having registered office in the State of Maharashtra, Den Networks is a leading Cable TV Distribution company in the country with a wide gamut of services.
- ❖ DEN's Cable operations covers over **500+ cities/towns** across **13 key states** (Delhi ,Uttar Pradesh, Karnataka, Maharashtra, Gujarat, Rajasthan, Haryana, Kerala, West Bengal, Jharkhand, Bihar, Madhya Pradesh and Uttarakhand) in India.



Broadband Business

- DEN Broadband Limited was incorporated in 2011. The Company is having its registered office in New Delhi.
- ❖ The Company is a category "A" ISP and wholly owned subsidiary of DEN Networks Limited.
- ❖ We have currently enabled Fixed Broadband services across 41 Cities/Towns in India.






Business Highlights



Financial Highlights: Q2 FY21-22





Investor Update Q2 FY21-22



Consolidated Financial Highlights



Consolidated Financial Highlights



Double of Colors					Growth %
Particulars (INR Cr)	2Q'22	1Q'22	2Q'21	Q-o-Q	Y-o-Y
Subscription	182	185	206	(2%)	(12%)
Placement/ Marketing income	98	91	96	8%	2%
Other Operating Income	25	6	7	285%	252%
Activation Revenues	21	21	28	0%	(26%)
Revenue	325	303	338	7%	(4%)
Content Costs	160	156	149	3%	7%
Personnel Costs	21	23	22	(5%)	(4%)
Other Opex	82	77	75	6%	9%
Provision for doubtful debts/Advances	12	0	29		
Total Cost	275	255	275	8%	(0%)
EBITDA	50	48	62	6%	(19%)
EBITDA %	16%	16%	19%		
Dep & Amort	39	40	62	(3%)	(37%)
Finance Costs	0	0	1		
Other Income	34	33	41	1%	(18%)
Share in (loss)/ profit of associates	(6)	0	(4)		
РВТ	39	41	37	(7%)	5%
Provisions for Tax	1	0	0		
PAT	38	41	37	(8%)	2%
Other Comprehensive Income	15	4	0		
TCI	53	45	37	19%	43%

Investor Update Q2 FY21-22

Consolidated Balance Sheet



INR Crore	30.09.2021	30.06.2021
Share Capital	477	477
Reserves & Surplus	2,395	2,340
Networth	2,872	2,817
Minority Interest	63	65
Defferred Revenue	162	171
Trade Payables	341	329
Other Liabilities	132	126
Total Equity & Liabilities	3,571	3,508
Fixed Assets, Net	425	430
Capital work-in-progress	36	35
Goodwill on consolidation	153	162
Fixed Assets	614	627
Non - Current Investment	63	62
Trade receivables	160	149
Cash and Cash Equivalents	2,500	2,441
Other Assets	234	230
Total Assets	3,571	3,508

Note: Previous figures have been reclassified wherever necessary.

Contact Information



Thank You

Investorrelations@denonline.in

+91 11 4052 2200

DEN Networks Ltd.

(CIN No. L92490MH2007PLC344765)