

Nila/Cs/2020/91 Date: August 28, 2020

To. The General Manager Department of Corporate Services **BSE Limited** Phiroze Jeejeebhoy Tower, Dalal Street, Mumbai - 400 001

Scrip Code: 530377

Dear Sir,

To, The Manager Listing Department National Stock Exchange of India Ltd. Exchange Plaza, C-1, Block G, Bandra Kurla Compelx, Mumbai - 400 051

Scrip Symbol: NILAINFRA

### Subject: Investor Presentation of Nila Infrastructures Limited - August 2020

We hereby submit a copy of Investor Presentation of Nila Infrastructures Limited - August 2020 and request the exchanges to take the same on record and disseminate for the information of the investors.

The same is also available at the website of the company at www.nilainfra.com which may please be noted.

Thanking you, Yours faithfully

For, Nila Infrastructures Limited

Dipen Y. Parikh **Company Secretary** Membership No.: A24031

Encl: a/a

Registered Office:

1st floor, Sambhaav House Opp. Chief Justice's Bungalow Bodakdev, Ahmedabad 380015 Tel.: +91 79 4003 6817 / 18, 2687 0258 Fax: +91 79 3012 6371 e-mail: Info@nllainfra.com

CIN: L45201GJ1990PLC013417 www.nilainfra.com





INVESTOR PRESENTATION | AUGUST 2020



## NILA INFRASTRUCTURES EXECUTIVE Summary



### **Company Overview**

- Nila Infrastructures Ltd. established in 1990, initially operating as a city-based realtor, has now transformed into a diversified Infrastructure entity operating in Gujarat and Rajasthan.
- It is listed on the BSE + NSE and has a market cap of ~INR 1859.2 Mn as on June 30, 2020.
- The company has since demerged its Real Estate business into a separate, independent entity viz. "Nila Spaces Ltd (BSE:542231, NSE:NILASPACES)".







### **Business Mix**

#### Infrastructure

- Main focus is on Affordable Housing projects.
- Diversified order book with Civic Urban Infrastructure projects such as Medical Colleges, Bus Ports, BRTS Stations, Multi-Level Parking Facilities, etc.
- In addition, the company also undertakes commercial and industrial construction orders for selected reputed corporate developers.

### **Key Projects**

- Slum Rehabilitation Project Construction of 609 residential units and 21 shops in Ahmedabad.
- Bus Rapid Transit System (BRTS) Stations 72% of total bus stations under the EPC model (104 nos).
- Medical College Campus and Residences at Barmer, Rajasthan for 100 MBBS admission annually.
- Romanovia Industrial and Logistics Park and Kent Residential & Industrial Park Industrial development spread across 300 acres near Becharaji, Gujarat.



### **FY2020 Financial Highlights (Consolidated)**

Operating Revenue	<b>EBITDA</b>	<b>PAT</b>
INR 2,435 Mn	INR 285 Mn	INR 165 Mn
<b>Y-o-Y Growth</b>	EBITDA Margins	PAT Margins
13.89%	11.70%	6.47%



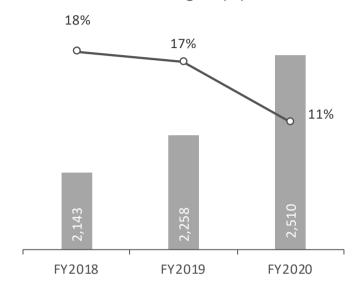


# Company Overview – Nila Infrastructures Ltd.

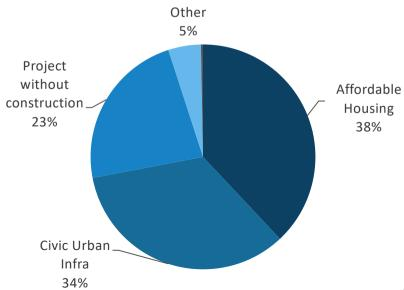


- A flagship unit of the Ahmedabad based Sambhaav Group, Nila Infrastructures Limited is one of Gujarat's leading companies engaged in turnkey civic urban infrastructure development.
- The Company forayed into the infrastructure space in 2008 with the award for fabricating and decorating 720 bus stops for AMTS in Ahmedabad.
- The Company has developed a unique business model of construction of Affordable Housing Projects, and development of various infrastructure.
- The latest initiative of the Company is at Becharaji, Gujarat, an emerging auto and industrial hub, where it is developing Industrial, Logistics Parks and Residential infrastructure on a land bank of 300 acres.
- The Company has an order book of INR 5,282.8 Mn at June 30, 2020.

# Operational Revenue (INR Mn) and EBITDA Margin\* (%)



### Revenue break-up for FY2020\*



### **Key Milestones**





1990 - 1995 Incorporated commenced Business

&

• IPO in 1995

in 1990

· Commenced building of land bank at economical rates for the development of real estate projects

2006 - 2009

• First Urban Development Project: order Repeat further 460

Designed 28 BRTS won further orders

 Launched first major Project "Asmaakam"



 Launched 3 major housing schemes Anvayaa, Anaahata and Atuulyam

 Won a project to construct Industrial at RJD Structures Textile Park in Surat

 Ventured into Private White Label EPC of townships



 AMC awarded contract for Affordable Housing under Mukhya Mantri Yojana, Multi Avas Level Parking, SRA

 Rajasthan Government, VUDA award projects for Affordable Housing, Civic Urban Infrastructure

Listing on NSE

 Infusion of further equity through Private Placement

 Demerger between Nila Spaces Ltd. (NSL) and Nila Infrastructures Limited

#### 6

### **Key Differentiators**





### **Project Diversity**

- Affordable Housing Projects, Slum Rehabilitation Projects, Multilevel Parking, Medical College Campus, BRTS Stations, Office/Commercial Complex.
- Diversified geographical mix across Gujarat and Rajasthan.
- Constructs low-complexity civil structures for meritorious civic authorities and reputed corporates.

### **Financial Strength**

- Superior margins that are above industry average.
- Well capitalized, consistently maintained debt-equity ratio below 1.
- Investment Grade Credit Rating -
  - Brickwork: BBB+ (Stable) / A2
- Healthy and well-diversified order book of INR 5,282.8 Mn.
- Had consistently paid dividend for last 9 years.

### **Execution Proficiency**

- The company has delivered 4,911 units under the Affordable Housing Scheme.
- Established track record in satisfactorily delivering real estate projects aggregating to 10+ Mn sq. ft.
- Constructed 72% of BRTS bus stations.
- Impeccable record of project execution and completion.

### **Professional Team**

- One of the most reputed Business Groups in Gujarat with Brand Goodwill of **30+** vears.
- An experienced professional senior management team and Board of Directors who are dedicated to Strong Corporate Governance with a deep understanding of the government and regulatory mechanism.
- Over the years built a passionate and well-trained managerial & technical work force.



### Awarded "The Redevelopment Project of the Year" at the Realty+ Awards 2019 for Giridharnagar Slum



### **Board of Directors**



### Mr. Manoj Vadodaria - CMD

- 40+ years of experience, knowledge, and insight in the construction industry; transformed Nila from a city-based realtor to a meaningful civic urban infrastructure player
- Tremendous spirit and execution capabilities are what distinguish him from others, and the driving force in taking Nila towards new horizons

### Mr. Dilip D. Patel - Director

- Has business consulting experience of 30+ years and is the Founder faculty of S.P. Jain Institute of Management Research
- Provided consultation services to a large number of Indian and multinational companies including training of senior managers

### Mr. Shyamal S. Joshi - Director

- 43+ years of senior level financial management experience in manufacturing and trading corporations
- Expansive experience in financial planning, funding, taxation and accounting and has served numerous renowned companies. Fellow member of the Institute of Chartered Accountants of India

#### Mr. Kiran Vadodaria - Director

- B.E. (Mechanical) from L.D. Engineering College, currently the Chairman and Managing Director of Sambhaav Media Ltd.
- Past experience includes being the non-executive part time Director of the United Bank of India , President of the Gujarat Daily Newspaper Association

#### Ms. Foram Mehta - Director

- Possesses wide knowledge in the field of brand conceptualization and marketing management; worked with Hindustan Unilever Ltd., Tata Teleservices Ltd., Atharva Telefilms Pvt. Ltd., JP Group and Tashee Group
- Holds an MDP degree from IIM, Ahmedabad and a BE Chemical degree from the Nirma University, Ahmedabad.

#### Mr. Ashok R. Bhandari - Director

- 35+ years of experience in the field of accountancy, auditing, investment banking and finance
- Possesses outstanding exposure as a practicing Chartered Accountant with various prominent groups

### Key Management Personnel



### **Deep Vadodaria - Chief Operating Officer**

- An original thinker with an immense reasoning power. With a problem-solving attitude, he addresses complex issues in his own distinctive manner with excellent operational and project execution skills.
- He has embedded a culture of review, responsibility and shared accountability to achieve high standards for all

### **Ravinder Kumar - President (Civil)**

- 30+ years experience in controlling and delivering large civil engineering projects and has worked with Reliance, Adani etc
- Specialties include Project and Construction Management services for Mega Civil Engineering projects

### Rajendra Sharma – President (Business Development)

 A law graduate with rich experience of 30+ years, in wide variety of professional areas e.g. business development, liaising, land & capital market related matters, finance & accounts, law, banking, etc.

### Prashant Sarkhedi - Chief Finance Officer

• A professional with more than 25 years of experience in finance, accounting, fund raising and general management

### **Jignesh Patel – President (Project Mgmt. & Strategies)**

- Project Management & Strategies
- A civil engineer with a vast experience of 25 years in the field of construction, project execution and project management

### **Ritesh Parikh - Industrial Projects Head**

 A civil engineer with 20+ years of experience in the field of industrial construction as well as project execution and management (Roads, Ports, etc.)

### **Dipen Parikh - Company Secretary**

 Has 10+ years of experience of secretarial practice, corporate laws and general legal affairs

### Himanshu Bavishi - Group President (Finance)

 20+ years of professional experience in retail and corporate finance, investment banking, debt syndication, M&A, Investor Relations



#### 11

### Area of Operations











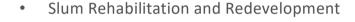
PPP

- **EPC**
- Affordable Housing
- Civic Urban infrastructure
- Private White Label Construction

The company generally operates on fixed price contracts, and accounts for costs and revenue on a milestone basis.

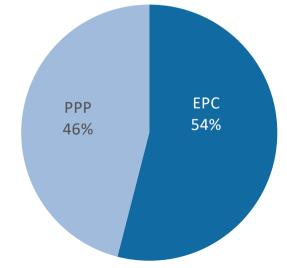
### At Rajasthan:

- The Company is paid for the cost of construction for EPC on a milestone basis, plus
- The added upside of free-ofcost Project land (25%) on completion of the Project



**Development of Bus Ports** 





The company pays for the cost of construction and gets remuneration in form of:

#### Slum Rehabilitation and **Redevelopment:**

- Transferable Development Rights (TDRs) and/or
- Balance Vacant Land

#### **Bus Port:**

- Commercial facility as a part of Bus Terminal
- Commercial facility over-andabove the Bus Terminal

## Projects and Geographic diversity





# Clientele













Ahmedabad Municipal Corporation

Applewoods Estate
Pvt Ltd

Engineering Projects
India Ltd (a *Mini Ratna*)

Venus Infra

Ahmedabad Urban Development Authority











Vadodara Urban Development Authority Adani Group

Gujarat State Road Transport Corporation Rajasthan Avas Vikas & Infrastructure Ltd

Vyapti Group



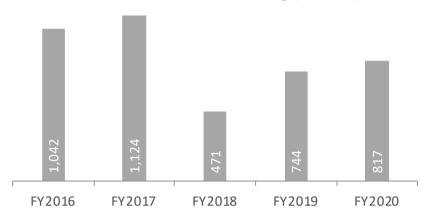
### Affordable Housing – Overview

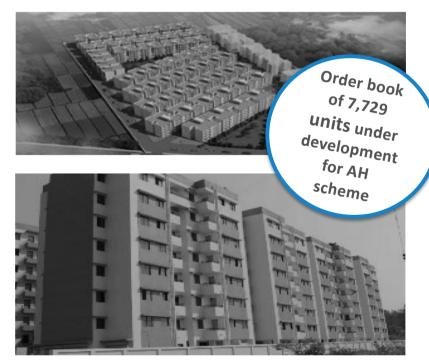


- The company was one of the first to venture into the Affordable Housing scheme in 2012 and is now a **specialist** in this segment.
- The company engages in the development of projects for EWS, LIG, and MIG sections in addition to participating in Slum Rehabilitation Projects.
- The company is leveraging its core competency and has built a significant PPP order book where the remuneration is superior for long term sustainable growth.
- GUJARAT: Execution of Affordable Housing projects for cash rich entities like AMC, AUDA, VUDA, Adani Group etc.:
  - Constructing ~1.5 Mn sq. ft. aggregating 3,441 units of Affordable Housing.
  - Delivered ~4,911 flats = 2.1 Mn sq. ft. Built Up Area.
- RAJASTHAN: Executed MoU with Government of Rajasthan under "Resurgent Rajasthan Partnership Summit – 2015":
  - Constructing ~1.8 Mn sq. ft. aggregating 4,288 units of Affordable Housing at Jodhpur (2 sites), Udaipur (4 sites), and Bhilwara.



### Revenue from Affordable Housing (INR Mn)



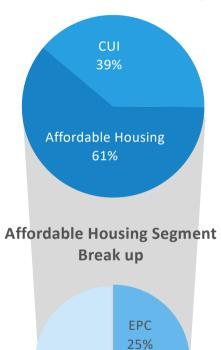


Total Affordable Housing undertaken 12,640 Units

# Order Book for Affordable Housing at 30th June 2020



### **Total Order-book break up**



PPP 75%

Name of the Project	Business Model	Location	Govt / Private	Total units to be constructed	Project Status	Total Value (INR Mn)	Completed	Balance (INR Mn)
Sabarmati (5) - AMC	PPP	Ahmedabad	GOVT	723	To be initiated	1,032.6	-	1,032.6
Sonaria - AMC	PPP	Ahmedabad	GOVT	858	To be initiated	778.5	-	778.5
Jodhpur – JoDA	EPC	Jodhpur	GOVT	1,216	WIP	509.4	31%	351.6
Gulbai-Tekra (4) – AMC	PPP	Ahmedabad	GOVT	89	To be initiated	288.1	-	288.1
Bapunagar SRA – Vyapti	EPC	Ahmedabad	PVT	552	WIP	441.6	67%	147.6
Paldi (11) – AMC	PPP	Ahmedabad	GOVT	91	To be initiated	101.9	-	101.9
Anant Sky	EPC	Ahmedabad	PVT	470	WIP	438.3	78%	95.3
Khodiyarnagar – AMC	PPP	Ahmedabad	GOVT	360	WIP	260.7	68%	84.4
Behrampura (3) – AMC	PPP	Ahmedabad	GOVT	105	To be initiated	72.6	-	72.6
Stadium (12) – AMC	PPP	Ahmedabad	GOVT	43	To be initiated	67.8	-	67.8
Bopal 241 - AUDA	EPC	Ahmedabad	GOVT	70	WIP	77.3	41%	45.8
Bhilwara – UIT	EPC	Bhilwara	GOVT	892	WIP	335.8	88%	41.9
Udaipur - UIT	EPC	Udaipur	GOVT	1,152	WIP	489.2	98%	10.2
Jodhpur – RUDSICO	EPC	Jodhpur	GOVT	1,072	Finishing stage	539.0	99%	5.7
Other / Miscellaneous	-	-	-	_	-	-	-	90.2
TOTAL				7,693		5,432.8		3,214.2

# Completed Projects under Affordable Housing





- Employer Adani Infrastructures and Developers Pvt. Ltd.
- Units 800 flats.



- Employer AMC.
- Units 608 LIG flats + 40 shops + 8 offices.



- Employer AMC.
- Units 609 flats + 21 shops



- Employer AMC.
- Units –1,992 flats.



- Employer VUDA.
- Units 820 flats +21 shops.

## Industry Overview for Affordable Housing



- The Government targets to build 20 Mn urban and 30 Mn rural houses by 2022.
- Since May 2017, the Gujarat Real Estate Regulatory Authority (GRERA) has approved a total of 4,691 real estate projects with an investment potential of Rs 1.42 lakh crore. while 1,542 are in the affordable housing category. The affordable sector will add 2.12 lakh housing units, worth Rs 30,966 crore, in the state.
- The two main drivers of Affordable Housing are improved affordability, through reduced mortgage rates and Government support, through various schemes and tax incentives.
- In Gujarat, beneficiaries pay INR 0.3 Mn, INR 0.6 Mn, and INR 2 Mn for  $30m^2$ ,  $40m^2$  and  $60m^2$  house sizes respectively i.e. a discount to prevailing market prices.
- Gujarat State Government pays subsidy upto INR 150,000 per unit over and above INR 150,000 per unit that the Central Government provides.
- Homes in the INR 2-3.5 Mn segment have become 10-15% cheaper since January 2017 due to central government's expanded interestsubsidy scheme and mortgage cut of 50bps.
- Total latent demand for housing of 10 Mn+ per year with steady income growth at 9-10% CAGR to improve affordability.

700,000+

slum
dwelling
families in
00 Slums in
hmedabad
ing category.
orth Rs 30,966

affordability,
et, through

Access to
Finance

Training &
Capacity
Building

Reducing
Cost

#### **Potential opportunities** 2017 2024 **Affordable** 0.5 Mn Houses: 1 Mn Houses; Housing -**INR 1.6 Tn** INR 4.6 Tn **INR 2-5 Mn** market market 5.7 Mn Houses: 9.5 Mn Houses; Social Housing **INR 2.1 Tn** - < INR 2 Mn market market

Demand for 25 Mn homes in LIG and MIG categories till FY2022

Source: Census of India, MoSPI, RBI, NHB

# Industry Overview for Affordable Housing



# Key Initiatives: Driving Progress

RERA	• Real Estate (Regulation and Development) Act, 2016 (RERA) for regulation and promotion of the Real Estate.
Infrastructure Status	• Infrastructure Status to Affordable Housing
NUHF	• National Urban Housing Fund (NUHF) - EBR of Rs. 60,000 for funding PMAY(U) projects
Reduction of GST	<ul> <li>8% to 1% in Affordable Housing Projects</li> <li>12% to 5% in other housing projects</li> </ul>
AHF	• Affordable Housing Fund (AHF) with initial corpus of Rs. 10,000 Cr. to reduce AHF interest burden on affordable housing.
Income Tax Benefits	• Widening the scope of Affordable Housing- for income tax benefits (Section 80-IBA) from 30 to 60 sqm for Metros & 60 to 90 sqm for Non-metros
AIF	• Alternate Investment Fund (AIF) of INR 25,000 Cr. for last mile funding of stalled Housing projects
EoDB	• Major jump in ease of doing business rank in Word Bank's Doing Business Report from 142nd to 63rd. In construction permit, India climbed from 52th to 27th place.



### Civic Urban Infrastructure – Overview



- The Company gained traction in Civic Urban Infrastructure, in 2006-07 as the flagship company of the Group Sambhaav Media Ltd was awarded construction of decorative AMTS Bus Stand in Ahmedabad.
- The Company has undertaken a variety of projects under Civic Urban Infrastructure ranging from Bus Shelters to Industrial Sheds.
- The opportunities in civic urban infrastructure are abound and there are several plausible avenues that the Company can participate in going forward e.g. sewerage, waste management, social infrastructure etc.



- Sole Contractor for first Urban Development Project of 720 decorative bus shelters completed for AMC.
- Sole Contractor for 100 Bus Shelters for Rajkot Municipal Corporation (RMC).



Niche Urban Infrastructure project for AMC on an EPC basis with 1,109 vehicle capacity; total construction area of 30,444 sq. mts.



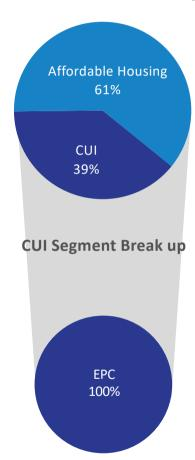
- Construction of a Commercial building for Daimler (a Mercedes Benz group company).
- Constructed customized warehouses for TVS Logistics and Nittsu Logistics as well as dormitories for Suzuki.
- Developed a medical college campus for 100 MBBS students intake college at Barmer, Rajasthan.

56 acres and 120 industrial sheds at RJD Textile Park

## Order book for Civic Urban Infrastructure at 30<sup>th</sup> June 2020



### Total Order-book break up



Name of the Project	Location	Govt / Private	Project Status	Total Value (INR Mn)	Completed	Balance (INR Mn)
Modasa Bus Port CF - Vyapnila	Modasa	GOVT	WIP	780.0	32%	527.0
Kalupur Veg Mkt – AMC	Ahmedabad	GOVT	To be initiated	503.2	-	503.2
Dholera ICDL	Ahmedabad	GOVT	To be initiated	462.1	-	462.1
Amreli Bus-Port CF	Amreli	GOVT	WIP	413.3	26%	307.3
Kent	Becharaji	PVT	WIP	245.5	33%	163.8
Arham	Ahmedabad	PVT	To be Initiated	38.9	-	38.9
Barmer – EPIL	Barmer	GOVT	WIP	854.6	99%	12.6
Other / Miscellaneous	-	-	-	-	-	53.7
TOTAL				5,349.1		2,068.6

Note: All the above mentioned projects are based on the EPC model

### BRTS – A Success Story

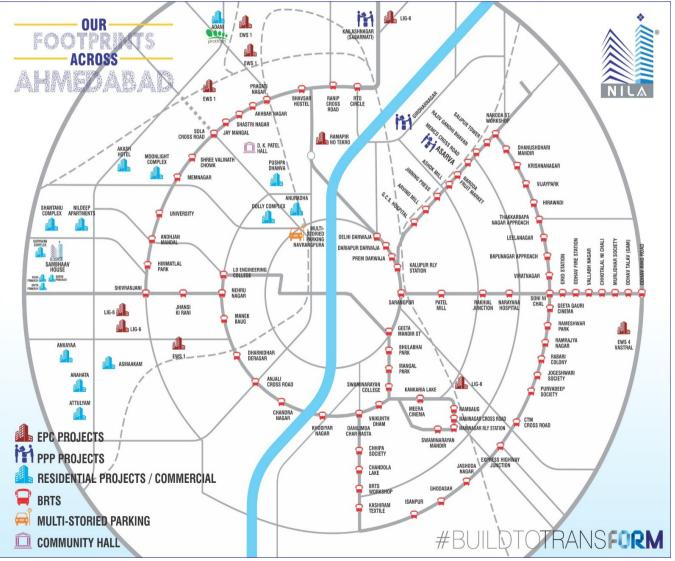




### **BRTS - A Success Story**

- Prime Contractor for Global Award Winning BRTS (Bus Rapid Transit System) project of AMC. 72% BRTS stations awarded to NILA (104 out of 144).
- Total value ~ INR 630 Mn.

### BRTS Bus Stations Built By NILA (104 of 144) - Ahmedabad

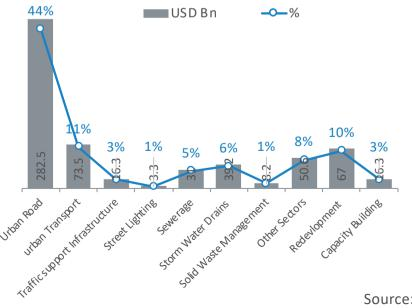


### Industry Overview for Civic Urban Infra



- USD 950 Bn financing in the next 20 years to effectively build and run the urban cities by providing civic amenities, employment opportunities, and creating social infrastructure.
- 28,360 MOUs signed, the maximum number of 21,889 were connected to the Micro, Small and Medium Enterprises (MSME) sector.
- In the backdrop of the announcement of GIFT, MEGA, Dholera SIR, Mega cities, Million plus cities, etc., the Company is favorably poised to replicate such experience across additional geographies / employers.
- Presently, India has 410 Mn urban dwellers. By 2050, 50% or 814 Mn people will reside in cities, making appropriate Civic Urban Infrastructure projects the need of the hour.
- Gujarat has been on the forefront of the Smart City Mission where 6 cities have been included in the project, which emphasizes the scope for investment in Civic Urban Infrastructure.

# FUTURE SCOPE FOR INVESTMENTS IN CIVIC URBAN INFRASTRUCTURE



#### **Urban Mobility**

- Smart Parking Facilities
- Intelligent Traffic Management
- Integrated Multi-Modal Transport

### **Waste Management**

- Waste to energy
- Waste to compost
- Waste water treatment
- Recycling and Reduction of C&D Waste

#### **Water Management**

- Smart Meters & Management
- Leakage Identification
   & Preventive
   Maintenance
- Water Quality Monitoring

Smart Cities Mission

Source: Policyforum.net



### White Label Construction



- Under White Label Construction, the company undertakes construction projects on an EPC/LSTK basis for reputed private developers.
- 800 Affordable Housing units' Residential complex project for Adani group.
- Office building project for Adani Ports and Special Economic Zone (APSEZ).
- The construction of Venus Ivy Residential Apartments 2 Towers (Basement plus Hollow Plinth and 12 floors).
- 60 bungalows for the prestigious Applewoods township project of the Sandesh Group.
- Inspire 1 and Inspire 1+ extension for Adani Group.



Strict adherence to time schedule

**USP** 

100% QA/QC









**Applewoods Township** 



**APSEZ Office Building** 



**Venus Ivy** 



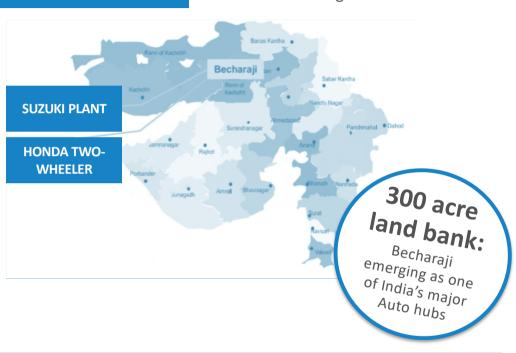
### 28

### Becharaji (Gujarat) – The next Auto-hub of India




### Becharaji, Gujarat

- Close proximity to Major all-weather ports viz., Kandla and Mundra, promise excellent access to global markets.
- This preempts huge long term investments by auto majors like Suzuki and Honda Motorcycles & Scooters in and around the region.







### **Location Advantage**

- Part of the Delhi Mumbai Industrial Corridor.
- Tier 2 and Tier 3 auto-component suppliers to set up their production facilities.
- Most suitable for Auto and Auto Ancillary, Engineering, Logistics and Warehousing.
- Has access to Western Dedicated Freight Corridor.

### **Major Players in vicinity**













# Becharaji (Gujarat) – The next Auto-hub of India



Particulars	Romanovia Industrial Park P	vt.Ltd.	Kent Residential and Industrial Park LLP				
Project Images	TVS Warehouse Nittsu Lo	gistics Warehouse	SMGPI	L Dormitory			
Ownership	50:50 Joint Venture between Nila Infrastructures Limited a	and the Kataria Group ( a pror	minent business house having major inter	rests in automobile dealership and logistics)			
Legal status	The entity is bonafide industrial user of land and eligible t	o obtain permission under G	iujarat Tenancy and Agriculture Land Act(	63 AA), can allot the plot/shed to industrial			
Regional Infrastructure	<ul> <li>Strategically located around 60-65 kms. from the WDF</li> <li>Within the DMIC influence regions, thus adding to the</li> <li>Under Western Railway Zone with excellent connective</li> <li>About 60-65 kms. from GIFT city, Gandhinagar.</li> </ul>	advantage of being the indus					
Infrastructure provision	Internal roads, water distribution network, sewerage netwo	rk, drainage treatment, efflue	ent treatment, power distribution network	, communication network, etc.			
Mode of ownership proposed to be transferred	For long term lease or by out-right sale on selective basis	For long term lease or by out-right sale on selective basis					
Update on Industrial park	These JVs are constructing total about 1.0 million sq fee established/highrated corporate clients.	eet bua comprising warehouse	e, dormitory, commercial center, etc. on Bu	uilt-To-Suit and/or Ready-To-Shift basis for the			
Industrial park approval	Received		Received				
	Received		Residential/Commercial:	Received for 10 acres			
Master plan approval	Conceptualized by VMS, a renowned firm			Rest under conceptualization			
Proposed development plan	Industrial: Post TP finalization  Industrial and logistics park - land available in requisite measure and dimensions with built-to-suit option  Residential development: 1/2/3 BHK, apartments, bungalows, dormitory  Commercial development: Shopping complex, Hotel, Food Plaza, Multiplex,  Hospital, School, etc.						
Status	Already Operational – dormitory, Commercial complex Residential – Sample house ready						
Existing clients	TVS Logistics Services Ltd. (60,350 sq. ft.), and Nittsu Log BUA for warehouses on Built-to-Suit basis	gistics (129,120 sq. ft.)	Suzuki Motors Gujarat Pvt Ltd for a 20 employees on Built-to-Suit Basis	8,250 sq. ft. BUA dormitories for 2,906			

## Way Forward – Infrastructure





- Affordable Housing has been granted "Infrastructure" status, serving as a stimulus to the segment.
- Central Government has targeted the construction of 10 Mn houses per annum with demand growing at 6 7 Mn per year due to population growth and nuclearisation of families.
- Potential addressable market may rise 4x in 7 years.
- In-situ rehabilitation of the slums situated on public land in urban areas of Gujarat and Rajasthan.
- Smart Cities Mission for the development of 100 cities all over the country, making them citizen friendly and sustainable.
- CUI opportunities across transportation infrastructure, sewerage, waste management, and other social infrastructure.



# Income Statement – Standalone (IND-AS)



Particulars (INR Mn)	FY2019	FY2020	Q1-FY2020
Income from Operations	2,258	2,510	65
Operating Expenses	1,878	2,223	96
EBITDA	380	287	(31)
EBITDA Margin (%)	16.83%	11.43%	NA
Finance Cost	130	169	38
Depreciation	19	17	4
Other Income	83	123	25
Profit Before Tax	314	224	(48)
Taxation	92	48	(12)
Profit After Tax	222	176	(36)
PAT Margin (%)	9.48%	6.68%	NA
Other Comprehensive Income	2	0	-
Total Comprehensive Income	224	176	(36)
Diluted EPS (INR)	0.56	0.44	(0.09)

# Balance Sheet – Standalone (IND-AS)



Equities & Liabilities (INR Mn)	FY2019	FY2020	Assets (INR Mn)	FY2019	FY2020
Shareholder Funds	1,250	1,433	Non Current Assets	1,103	1,313
(A) Equity Share Capital	394	394	(A) Property, Plant and Equipment	73	68
(B) Other Equity	856	1,039	(B) Investment Properties	244	238
			(C) Financial assets		
Non-current Liabilities	1,014	1,131	(i) Investment	155	154
(A) Financial Liabilities			(ii) Loans	597	797
(i) Borrowings	886	999	(iii) Other financial Assets	33	47
(ii) Trade payable	-	36	(D) Other Tax Assets	1	9
(iii) Other Financial Liabilities	21	2			
(B) Provisions	7	10			
(C) Deferred Tax Liabilities (net)	100	84			
Current Liabilities	993	917	Current Assets	2,154	2,168
(A) Financial Liabilities			(A)Inventories	745	352
(i) Borrowings	185	98	(B) Financial assets		
(ii) Trade payable	464	427	(i) Trade Receivables	340	683
(iii) Other Financial Liabilities	156	106	(ii) Cash & cash equivalents	8	7
(B) Other Current Liabilities	179	278	(iii) Bank Balances other than above	63	56
(C) Provisions	7	8	3 (iv) Loans 2		12
(D) Current Tax Liabilities (Net)	2	-	(v) Other Financial Assets	-	30
		(C) Other Current Assets 996 1,		1,028	
GRAND TOTAL - EQUITIES & LIABILITES	3,257	3,481	GRAND TOTAL – ASSETS	3,257	3,481

# Income Statement – Consolidated (IND-AS)



Particulars (INR Mn)	FY2019	FY2020	Q1-FY2021
Income from Operations	2,138	2,435	65
Operating Expenses	1,779	2,150	96
EBITDA	359	285	(31)
EBITDA Margin (%)	16.79%	11.70%	NA
Finance Cost	130	169	39
Depreciation	19	17	4
Other Income	60	116	23
Share in profit of joint venture and associate	10	(2)	(2)
Profit Before Tax	280	213	(53)
Taxation	80	48	(13)
Profit After Tax	200	165	(40)
PAT Margin (%)	9.10%	6.47%	NA
Other Comprehensive Income	3	0	-
Total Comprehensive Income	203	165	(40)
Diluted EPS (INR)	0.51	0.41	(0.10)

# Balance Sheet – Consolidated (IND-AS)

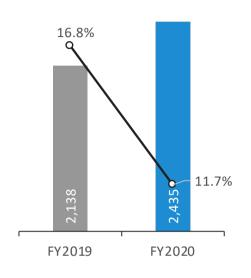


Equities & Liabilities (INR Mn)	FY2019	FY2020	Assets (INR Mn)	FY2019	FY2020
Shareholder Funds	1,184	1,355	Non Current Assets	972	1,175
(A) Equity Share Capital	394	394	(A) Property, Plant and Equipment	73	68
(B) Other Equity	790	961	(B) Investment Properties	244	238
			(C) Financial assets		
Non-current Liabilities	982	1,099	(i) Investment	47	61
(A) Financial Liabilities			(ii) Loans	570	748
(i) Borrowings	886	999	(iii) Other financial Assets	37	51
(ii) Trade payable	-	36	(D) Other Tax Assets	1	9
(iii) Other Financial Liabilities	21	1			
(B) Provisions	7	10			
(C) Deferred Tax Liabilities (net)	68	53			
Current Liabilities	996	994	<b>Current Assets</b>	2,190	2,273
(A) Financial Liabilities			(A)Inventories	800	485
(i) Borrowings	185	98	(B) Financial assets		
(ii) Trade payable	464	427	(i) Trade Receivables	318	641
(iii) Other Financial Liabilities	156	106	(ii) Cash & cash equivalents	8	7
(B) Other Current Liabilities	182	355	(iii) Bank Balances other than above	62	56
(C) Provisions	7	8	(iv) Loans	2	12
(D) Current Tax Liabilities (Net)	2	-	(v) Other financial assets	-	30
			(C) Other Current Assets	1,000	1,042
GRAND TOTAL - EQUITIES & LIABILITES	3,162	3,448	GRAND TOTAL – ASSETS	3,162	3,448

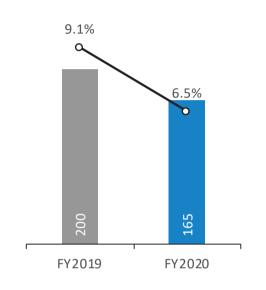
# Consolidated Financial Performance (IND-AS)



Revenue (INR Mn) and EBITDA Margin (%)



PAT (INR Mn) and PAT Margin (%)



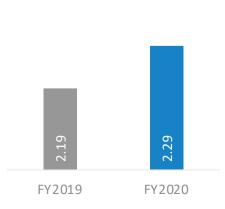
**Debt to Equity Ratio** 



**Interest Coverage Ratio** 



**Current Ratio** 



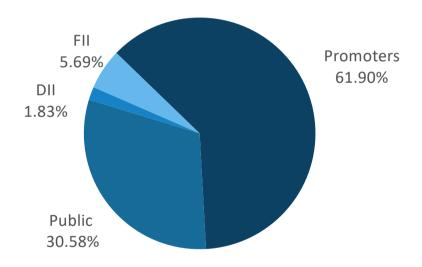


# Capital Market Information



Price Data as on 30 <sup>th</sup> June, 2020	
CMP	4.72
No. of Shares (Mn)	393.8
M.Cap (INR Mn)	1,859.2
Free Float (%)	38.1%
Free Float (Mn)	708.2
52 week H/L	7.51/2.19
Avg Total Vol. ('000)	372.0
Avg Net Turnover (Mn)	1.8

### Shareholding Pattern as on 30<sup>th</sup> June, 2020



### Disclaimer



No representation or warranty, express or implied, is made as to, and no reliance should be placed on, the fairness, accuracy, completeness or correctness of the information or opinions contained in this presentation. Such information and opinions are in all events not current after the date of this presentation. Certain statements made in this presentation may not be based on historical information or facts and may be "forward looking statements" based on the currently held beliefs and assumptions of the management Nila Infrastructures Limited ("Company" or "Nila Infrastructures Ltd."), which are expressed in good faith and in their opinion reasonable, including those relating to the Company's general business plans and strategy, its future financial condition and growth prospects and future developments in its industry and its competitive and regulatory environment.

Forward-looking statements involve known and unknown risks, uncertainties and other factors, which may cause the actual results, financial condition, performance or achievements of the Company or industry results to differ materially from the results, financial condition, performance or achievements expressed or implied by such forward-looking statements, including future changes or developments in the Company's business, its competitive environment and political, economic, legal and social conditions. Further, past performance is not necessarily indicative of future results. Given these risks, uncertainties and other factors, viewers of this presentation are cautioned not to place undue reliance on these forward-looking statements. The Company disclaims any obligation to update these forward-looking statements to reflect future events or developments.

This presentation is for general information purposes only, without regard to any specific objectives, financial situations or informational needs of any particular person. This presentation does not constitute an offer or invitation to purchase or subscribe for any securities in any jurisdiction, including the United States. No part of it should form the basis of or be relied upon in connection with any investment decision or any contract or commitment to purchase or subscribe for any securities. None of our securities may be offered or sold in the United States, without registration under the U.S. Securities Act of 1933, as amended, or pursuant to an exemption from registration there from.

This presentation is confidential and may not be copied or disseminated, in whole or in part, and in any manner.

#### Valorem Advisors Disclaimer:

Valorem Advisors is an Independent Investor Relations Management Service company. This Presentation has been prepared by Valorem Advisors based on information and data which the Company considers reliable, but Valorem Advisors and the Company makes no representation or warranty, express or implied, whatsoever, and no reliance shall be placed on, the truth, accuracy, completeness, fairness and reasonableness of the contents of this Presentation. This Presentation may not be all inclusive and may not contain all of the information that you may consider material. Any liability in respect of the contents of, or any omission from, this Presentation is expressly excluded. Valorem Advisors also hereby certifies that the directors or employees of Valorem Advisors do not own any stock in personal or company capacity of the Company under review.

#### For further information please contact our Investor Relations Representatives:



Nila Infrastructures Ltd. (CIN: L45201GJ1990PLC013417) Mr. Prashant Sarkhedi, CFO

Tel: +91-9978445566

Email: phsarkhedi@nilainfra.com



Valorem Advisors Mr. Anuj Sonpal, CEO

Tel: +91 22 4903 9500

Email: nilainfra@valoremadvisors.com