



STEELCAST LIMITED

REGD. OFFICE RUVAPARI ROAD & WORKS BHAVNAGAR, GU

BHAVNAGAR, GUJARAT INDIA 364 005

PHONE FAX E-MAIL WEBSITE CIN

(91) (278) 251 9062 (91) (278) 251 9831 info@steelcast.net www.steelcast.net L27310GJ1972PLC002033

AC/2079 30.05.2024

The Secretary, BSE Limited, Phiroze Jeejeebhoy Towers, Dalal Street, MUMBAI - 400 001

Scrip Code: 513517

National Stock Exchange of India Limited, Exchange Plaza, 5th Floor, Plot No.C/1, G Block, Bandra-Kurla Complex, Bandra (E), Mumbai - 400 051

Scrip Symbol: STEELCAS

Dear Sir/Madam,

Subject: Submission of Investor Presentation under Regulation 30 of the SEBI (Listing obligations and Disclosure Requirements) Regulations, 2015.

In accordance with Regulation 30 read with Schedule III of SEBI (Listing Obligations and Disclosure Requirements) Regulations, 2015, please find the Investor Presentation for the Quarter and Year ended 31st March, 2024 (Q4FY24) as an attachment. This is for the general information of the investors and public at large. This Investor Presentation may also be accessed on the website of the company at www.steelcast.net

We request you to take the same on record and disseminate on your respective websites.

Thanking you,

For STEELCAST LIMITED,

(Umesh V Bhatt) COMPANY SECRETARY

L:\AC\2079\COMPLIANCES\SECRETARIAL\NSE and BSE Announcements\Presentation\2024.05.30\Covering Letter.docx



Safe Harbor



This presentation has been prepared by and is the sole responsibility of **Steelcast Limited (the "Company")**. By accessing this presentation, you are agreeing to be bound by the trailing restrictions.

This presentation does not constitute or form part of any offer or invitation or inducement to sell or issue, or any solicitation of any offer or recommendation to purchase or subscribe for, any securities of the Company, nor shall it or any part of it or the fact of its distribution form the basis of, or be relied on in connection with, any contract or commitment thereof. In particular, this presentation is not intended to be a prospectus or offer document under the applicable laws of any jurisdiction, including India. No representation or warranty, express or implied, is made as to, and no reliance should be placed on, the fairness, accuracy, completeness or correctness of the information or opinions contained in this presentation. Such information and opinions are in all events not current after the date of this presentation. There is no obligation to update, modify or amend this communication or to otherwise notify the

recipient if the information, opinion, projection, forecast or estimate set forth herein, changes or subsequently becomes inaccurate.

Certain statements contained in this presentation that are not statements of historical fact constitute "forward-looking statements." You can generally identify forward-looking statements by terminology such as "aim", "anticipate", "believe", "continue", "could", "estimate", "expect", "intend", "may", "objective", "goal", "plan", "potential", "project", "pursue", "shall", "should", "will", "would", or other words or phrases of similar import. These forward-looking statements involve known and unknown risks, uncertainties, assumptions and other factors that may cause the Company's actual results, performance or achievements to be materially different from any future results, performance or achievements expressed or implied by such forward-looking statements or other projections. Important factors that could cause actual results, performance or achievements to differ materially include, among others: (a) our ability to successfully implement our strategy, (b) our growth and expansion plans, (c) changes in regulatory norms applicable to the Company, (d) technological changes, (e) investment income, (f) cash flow projections, and (g) other risks.

This presentation is for general information purposes only, without regard to any specific objectives, financial situations or informational needs of any particular person. The Company may alter, modify or otherwise change in any manner the content of this presentation, without obligation to notify any person of such change or changes.



Over 7 decades of legacy



One of the few companies in India and Globally manufacturing Steelcastings based on Sand and Shell Casting Process



Premier Position

Company enjoys a Premier Position in the steel Casting Industry in India



Diverse Industrial Sectors

Catering to diverse Industrial sectors like Earth Moving, Mining & Mineral Processing, Locomotives, Rail Road, construction



Wide Range of Casting Products

Wide range of casting products including Austenitic Manganese Steel and High Chromium ferro alloys



Caters to a host of OEMs

Catering to a host of Original Equipment Manufacturers (OEMs)



Highly Reputed Multinationals Clientele

Caters to highly reputed multinational clientele both in India and abroad including Fortune 500 companies



Recognitions & Certifications













Steelcast at a Glance



Manufacturing Experience

63 Years

Capacity
30,000 TPA

Varied Products
Weights

5 Kgs-2,500 Kgs

Manufacturing Process

Sand & Shell Casting

Machining Excellence

70% Castings shipped as fully machined

Sectors Catering

9

Renewable Power Plants Captive Power Supply

80%

Advanced Manufacturing Facility

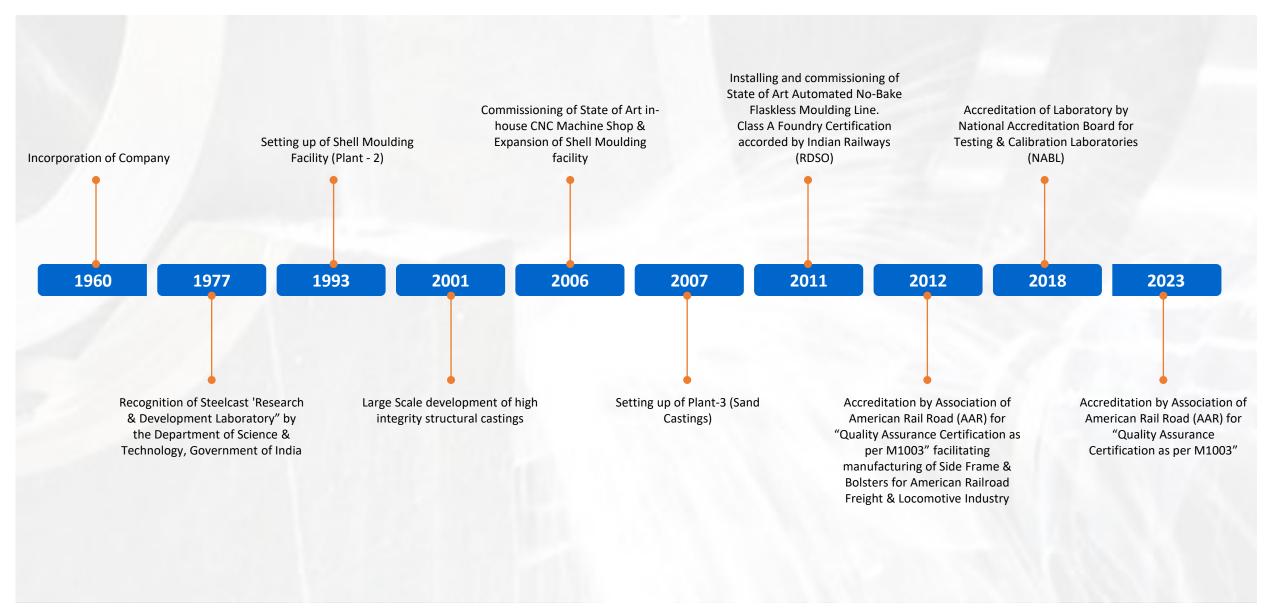
4 Production Plants including one Machine shop with latest State of Art Technology

Competes with Global players

Two Star Export House

We're growing steadily...





...With a focused approach





Vision

- To be a reputed global provider of reliable, ready to use high integrity castings, especially structural steel castings
- To offer customer delight and employee growth, together with fairness towards all stakeholders
- To focus on innovation and creativity for promoting organisational participation and continuous learning
- To diversify into different products and businesses by providing state-ofthe-art material



Mission

- To continuously interact with customers to understand their needs
- To offer best-in-class customer service and provide them value for money to earn complete customer loyalty and facilitate access to larger markets
- To continuously develop processes for delivering high quality, reliable and consistent products
- To create a transparent, principles and systems based organization that empowers employees at all levels to take initiative, innovative, learn and grow, while working with enthusiasm and commitment.
- To have a debt free company that offers excellent returns to shareholders, while at the same time amply rewarding employee performance and paying all fair dues to Government & Society.

Locational Advantage



Situated in Bhavnagar, Gujarat, which is a power surplus state

Scrap - the major raw material is available with high degree of purity and at competitive price from Bhavnagar & surroundings Rolling mills setup to use scrap from Alang. Asia's biggest Ship recycling yard, situated just 50 Kms away

01 02 3101

Company's own 66KV power transmission station with 10 MW power available 24*7

Well connected with major cities of Gujarat and other places through Rail and Road network

Skilled manpower is easily available with minimal labor cost

Connectivity to Pipavav Port, which is just 130 Kms away, is one of the most important locational advantages for the company

Availability of Natural Gas by Gujarat Gas Limited for all fuel requirements through pipeline

Connected through water ways with Hazira, Surat, cutting down distance of 370 Kms to 60 Kms. Having regular Ro-Pax ferry services from Ghogha, Bhavnagar to Hazira, Surat

Preferred choice of Customers – Steelcast





Strong presence amongst peers





Recognized player in steel castings business

- Leadership position in Domestic market
- ii. Recognized position in export market



Experienced Management Team & Board of Directors

- Strong Management and Board with balanced composition, vast experience and domain expertise
- ii. Localized experienced work force with greater loyalty and minimum attrition



State of the art manufacturing and R & D facilities

- i. Three manufacturing plants with one machine shop with state of the art plants at single strategic location which helps reduce logistic time & cost
- ii. Adequate capacities to take any ramping up opportunity



Significant product development capacity

- i. Developed ~ 600 products so far
- ii. Short Product Development Cycle ranging from 4 to 6 months.


Diversified Business Model catering to Varied OEMs in Different Industries...



Existing Segments


















Expanding our footprint to new segments



Foray into New Segments







Presence across the Globe





"Two-Star Export House Status holder"

We have presence in 15 countries and we expect to increase the same in

18+ countries

in the next 1 to 2 years

Disclaimer: Map not to scale. All data, information and maps are provided "as is" without warranty or any representation of accuracy, timeliness or completeness

Key Strengths



Well Experienced Team

Experienced Board back by a strong management team



Unique Business Model

Diversified Business Model, catering to varied sectors



5 MW Solar Power Plant & 4.5 MW Hybrid Power Plant for captive consumption



Technology and R&D

Strong R&D and Technological Capabilities. These also are entry barriers in the business



Supplies to Premium Customer Brands



Locational Advantage

Plant situated in Bhavnagar, Gujarat has great connectivity with Ports, major cities through road and rail and through water ways Proximity to raw material source



"Two-Star Export House Status holder"
Expected to increase the presence in18+ countries in
the next 1-2 years



Manufacturing Capabilities

Developed path breaking products and process which lead to Scale-up of Business, Reduction of cost which resulted in higher profitability





Certifications & Recognitions





An ISO: 9001-2015 Company certified by TUV NORD, Germany (for Quality Management).



An ISO:45001-2018
Company certified by TUV
NORD Germany (For
Occupational Health &
Safety Management System)



An ISO:14001-2015
Company certified by TUV
NORD, Germany (for
Environmental
Management).



An EN:9100:2018 D company certified by TUV NORD Germany (for supplying to Aero Space industries)



An NABL (National Accreditation Board for testing Laboratories) certified company for chemical and mechanical testing of parts for Defense application.



Certified by Transportation & Power Generation Equipment Program, USA for "Foundry, "Heat Treating" &"NDT Testing"



Supplier Excellence Recognition (SER)- Certified level certification by Caterpillar Inc. USA



Class A approved foundry by Ministry of Railways, India



सत्यमेव जयते

R&D Laboratory approved by The Department of Science & Technology, Government of India.



सत्यमेव जयते

Two-Star Export House Status holder



Authorized Economic Operator (AEO) Tier 1



Accreditation by Association of American Rail Road (AAR)



Q4 & FY24 Performance Highlights



Q4FY24	Revenue 98.4 Crs	EBITDA 28.8 Crs	PAT 18.7 Crs
FY24	Revenue 409.8 Crs	EBITDA 117.2 Crs	PAT 75.0 Crs

Highlights

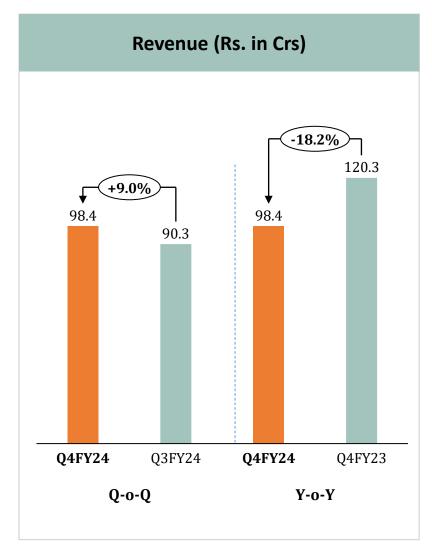
Revenue dropped year-on-year due to subdued economic activity in Western countries and the resulting inventory build-up of OEMs. We expect demand to revive starting from the second half of FY25.

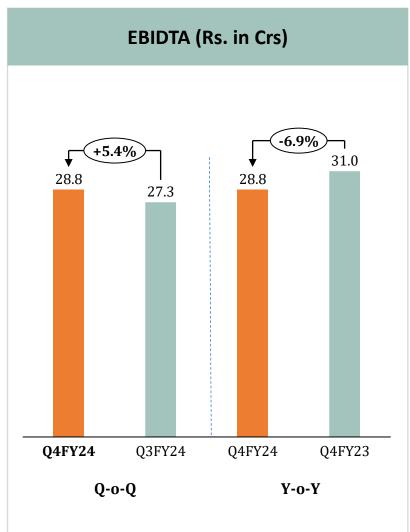
EBITDA and PAT margins showcased impressive growth in Q4 and FY24, attributed to reduced costs following the commissioning of the Solar & Hybrid power plants, leading to savings in power and fuel expenses, despite the decline in revenue

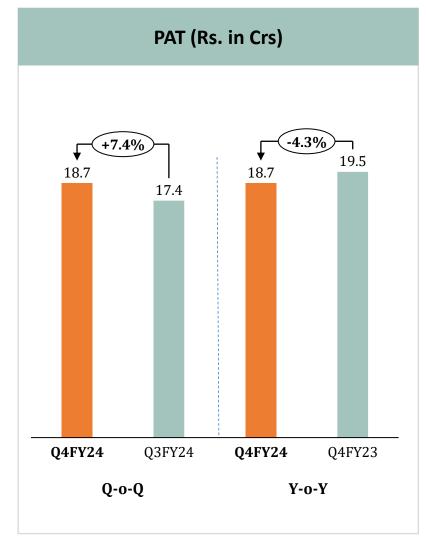
The company is in a strong position to expand its portfolio as a strategy to mitigate concerns related to cyclicality. It plans to venture into new sectors such as railroads, ground engaging tools and defense opportunities, anticipating a substantial contribution to its revenue in the coming years.

Q4 FY24 Consolidated Key Highlights



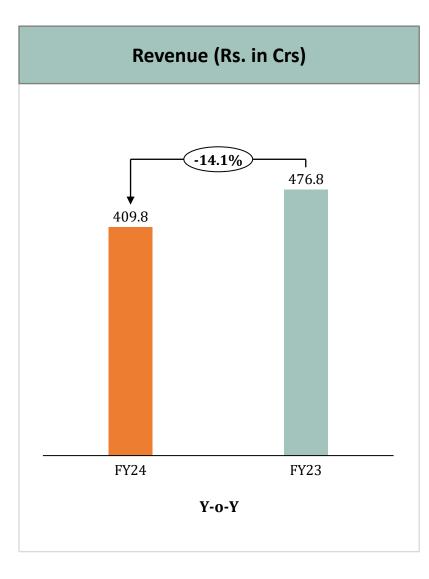


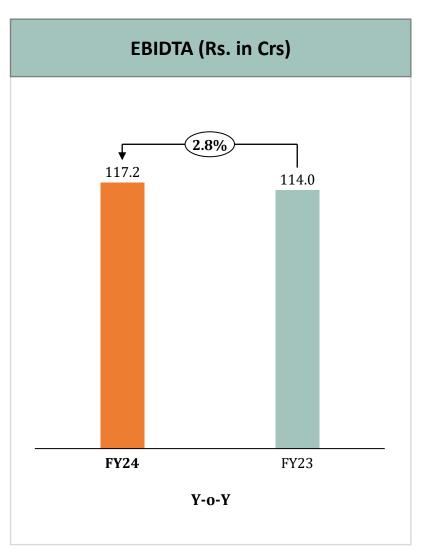


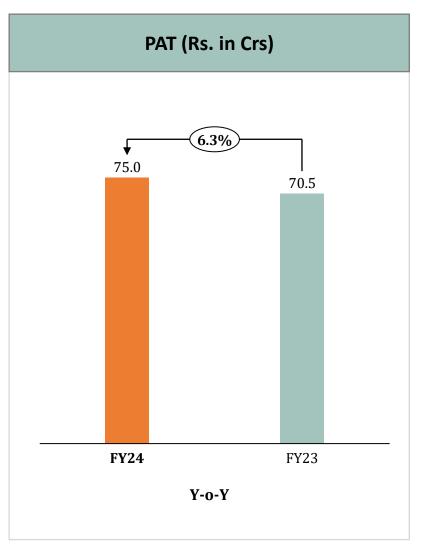


FY24 Consolidated Key Highlights



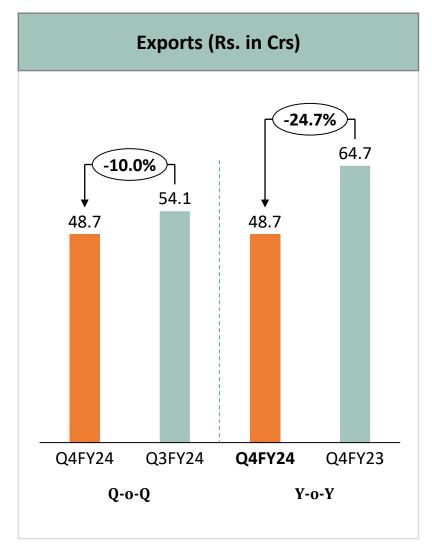


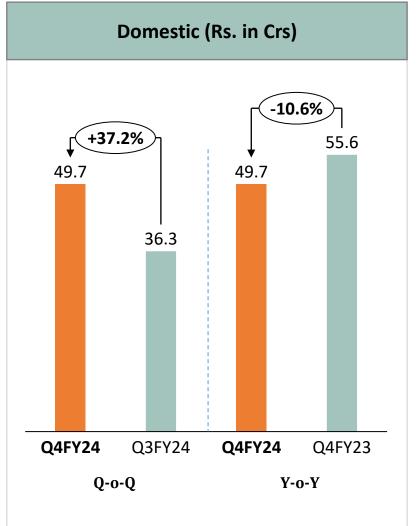




Geographical Revenue growth

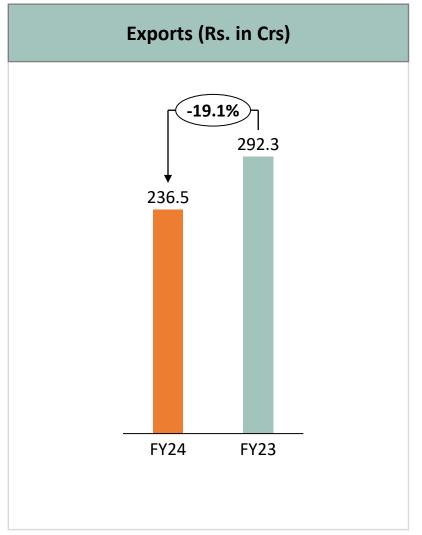


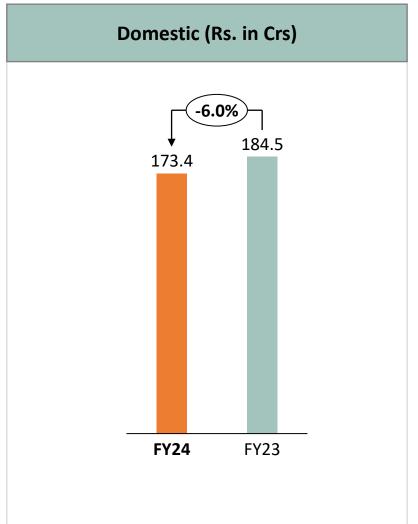




Geographical Revenue growth

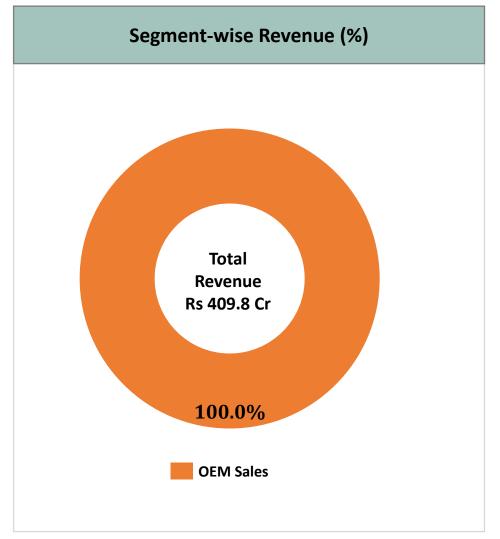


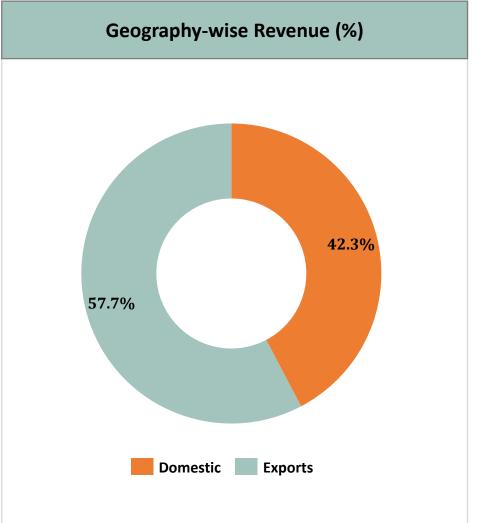




Revenue Breakup (FY24)







Quarterly Profit & Loss Statement



Particulars (Rs.Crs)	Q4 FY24	Q4 FY23	Y-o-Y	Q3 FY24	Q-o-Q	FY24	FY23	Y-o-Y
Revenue from Operations	98.4	120.3	-18.2%	90.3	9.0%	409.8	476.8	-14.1%
Cost of Materials consumed	18.6	29.4		18.9		86.3	121.4	
Changes in Inventories of finished goods & work in progress	1.7	0.5		1.6		15.3	11.9	
Manufacturing Expense	11.1	12.1		9.6		40.9	45.3	
Power, Fuel & Water Charges	9.6	15.9		7.7		42.9	65.2	
Consumption of Stores & Spares	14.1	18.4		11.4		51.1	64.9	
Total Raw Material	55.1	76.2		49.2		236.4	308.6	
Value Addition	43.3	44.1	-1.8%	41.1	5.3%	173.4	168.2	3.1%
Employee Expenses	10.7	9.9		10.3		41.2	37.0	
Other Expenses	3.8	3.2		3.6		15.0	17.2	
EBITDA	28.8	31.0	-6.9%	27.3	5.4%	117.2	114.0	2.8%
EBITDA %	29.3%	25.7%		30.3%		28.6%	23.9%	
Depreciation and Amortisation Expense	4.3	4.4		4.4		17.9	18.1	
Finance Costs	0.2	0.7		0.1		1.0	3.1	
Other Income	0.8	0.3		0.6		2.7	1.8	
PBT	25.1	26.2	-4.3%	23.4	7.3%	100.9	94.5	6.8%
PBT %	25.5%	21.8%		25.9%		24.6%	19.8%	
Tax Expenses	6.4	6.7		6.0		25.9	24.0	
PAT	18.7	19.5	-4.3%	17.4	7.4%	75.0	70.5	6.3%
PAT %	19.0%	16.2%		19.3%		18.3%	14.8%	
EPS (₹)	9.2	9.7		8.6		37.1	34.8	

Balance Sheet



Assets (Rs.Crs)	Mar-24	Mar-23
Non - Current Assets		
Property, plant and equipment	138.0	141.5
Capital work-in-progress	0.1	0.1
Intangible Assets	0.2	0.4
Financial Assets		
(i) Investments	4.5	4.5
(ii) Loans	0.2	0.5
(iii) Other Financial Assests	4.9	0.0
Non-Current Tax Assets (Net)	0.0	0.0
Other Non - Current Assets	10.1	10.1
Total Non - Current Assets	158.0	157.3
Current Assets		
Inventories	32.3	50.9
Financial Assets		
(i) Trade Receivables	16.9	77.5
(ii) Cash and cash equivalents	93.3	0.3
(iii) Bank balances other than (ii) above	0.0	3.2
(iv) Loans	12.5	1.5
(v) Other Financial Assets	1.3	6.2
Other Current Assets	0.4	8.3
Total Current Assets	165.7	147.7
Total Assets	323.6	305.0

Liabilities (Rs.Crs)	Mar-24	Mar-23
Equity		
Equity Share Capital	10.1	10.1
Other Equity	259.5	205.1
Total Equity	269.6	215.2
Liabilities		
Non-Current Liabilities		
Financial Liabilities		
Borrowings	0.0	0.0
Provisions	1.7	1.3
Deferred Tax Liabilities, (net)	7.9	6.9
Other Non Current Liabilities	0.0	0.0
Total Non - Current Liabilities	9.6	8.2
Current Liabilities		
Financial Liabilities		
(i) Borrowings	0.1	23.6
(ii) Trade Payables		
Total outstanding dues of micro enterprises & small enterprises	8.9	0.0
Total outstanding dues of creditors other than micro enterprises & small enterprises	15.8	43.6
(iii) Other Current Liabilities	16.0	11.9
Provisions	1.9	1.1
Other Current Liabilities	1.9	1.0
Current Tax Liabilities (Net)	0.0	0.4
Total Current Liabilities	44.4	81.6
Total Equity and Liabilities	323.6	305.0

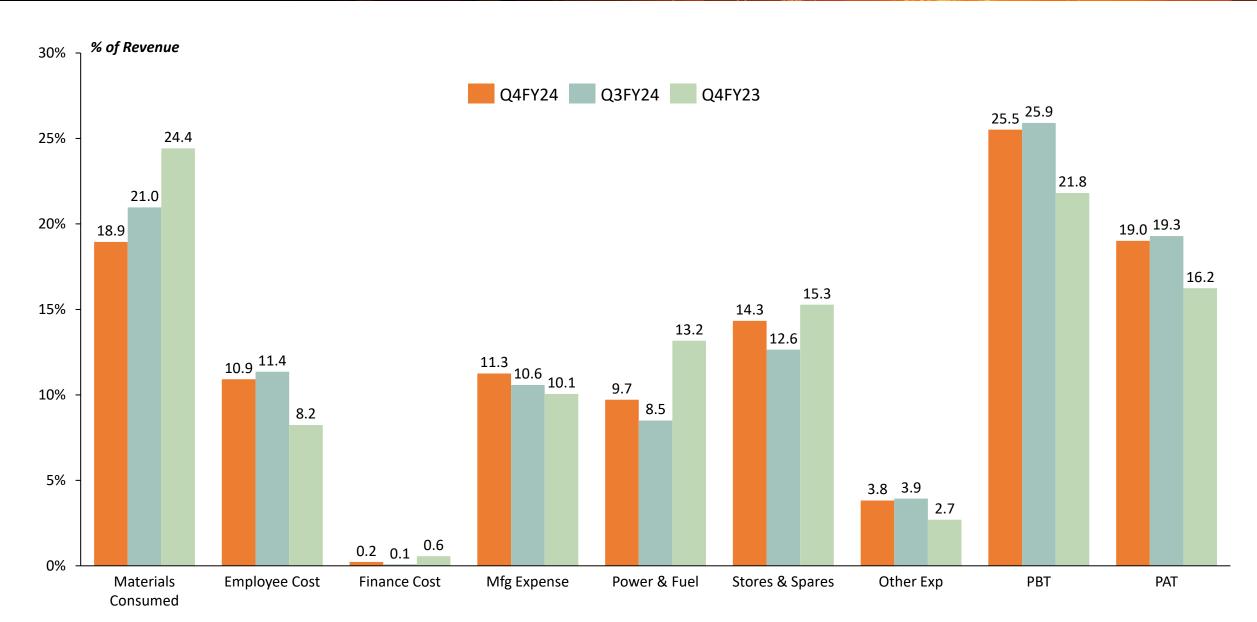
Cash Flow Statement



Cash Flow Statement (Rs. Crs)	Mar-24	Mar-23
Profit before Tax	100.9	94.5
Adjustment for Non-Operating Items	16.2	19.4
Operating Profit before Working Capital Changes	117.1	114.0
Changes in Working Capital	-23.8	17.0
Cash Generated from Operations	93.3	131.0
Less: Direct Taxes paid	-25.2	-23.7
Net Cash from Operating Activities	68.0	107.3
Cash Flow from Investing Activities	-23.7	-53.2
Cash Flow from Financing Activities	-44.6	-54.0
Net increase/ (decrease) in Cash & Cash equivalent	-0.2	0.1
Cash and Cash equivalents at the beginning of the year	0.3	0.1
Effect of exchange rate changes on Cash & Cash Equivalent	0.0	0.0
Cash and cash equivalents at the end of the year	0.0	0.3

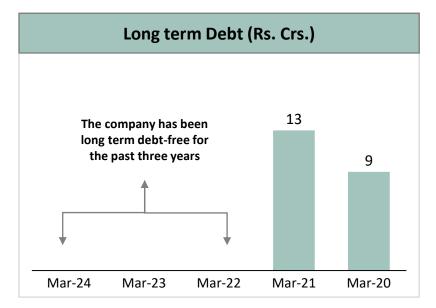
Q4 FY24 Result analysis

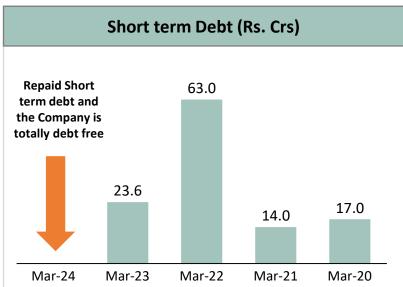





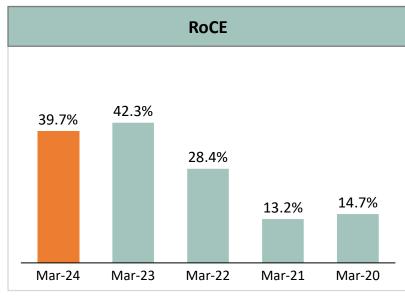
Balance Sheet Ratios

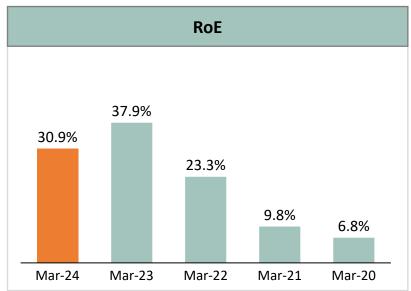


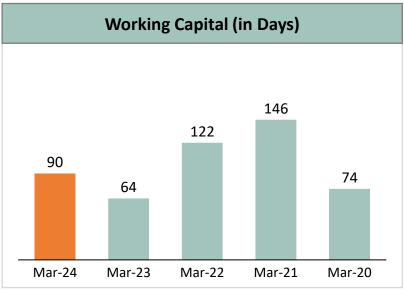














Building Excellence: Key Pillars of Steelcast's Enduring Success







Strategy to Explore Potential Growth Opportunities



Entry in New Geographies

Strengthening business relationship with the existing customers

Adding new sectors

Enhancing component basket through new product development

Provides ready to use/machined parts

Short Term

- Recovery from current slow-down expected by Q3 FY25
- Stable Commodity Prices at the current level
- Export demand to bounce back shortly

Future Growth
Outlook

Long Term

- Domestic demand to remain at an elevated level
- Exploring entry into replacement markets

Rationalization Measures





Company has set up 5 MW Solar Power Plant in Bhavnagar, Gujarat for captive consumption which brought annual savings in excess of Rs. 4 Cr in FY24.

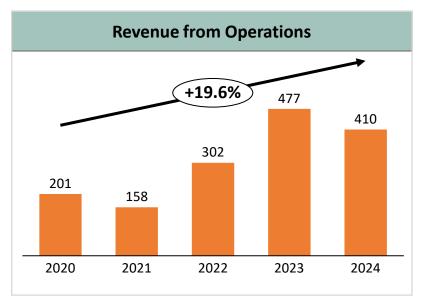
Hybrid power plant
has also been
commissioned in
July, 2023.
Annualised Savings
in excess of Rs. 8 Cr
has been realized in
FY24.

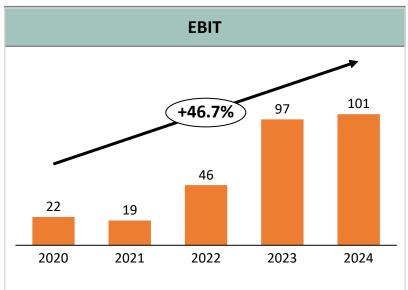
Both these plants will meet around 80% of the total power requirement at present capacity utilization and balance 20% will be met through the state electricity board.

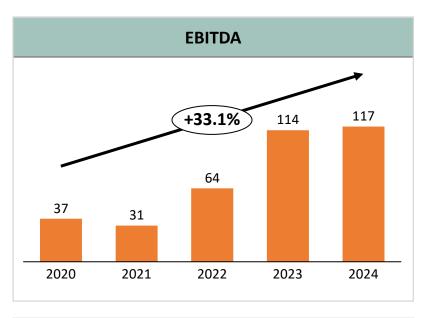
Reduction in throughput time for processing of castings – thus unlocking of capital from working capital needs As a result of our continuous efforts to be a one stop solution for our customers, about 70% of our turnover is in the form of machined castings.

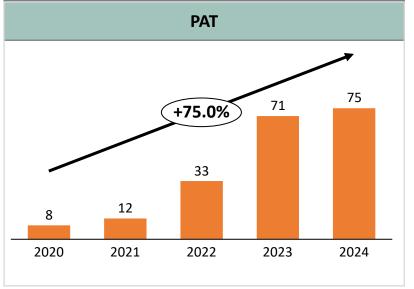
Five-Year CAGR Snapshot: Unveiling Business Growth Trends











Company:



CIN: L27310GJ1972PLC002033

Name: Mr. Subhash Sharma, ED & CFO

Email ID: ss@steelcast.net

Investor Relations Advisors:



Mr. Ronak Jain +91 9820950544 ronak.jain@linkintime.co.in Mr. Rajesh Agrawal +91 9967491495 rajesh.agrawal@linkintime.co.in

