CIN NO. L24231PB1975PLC047063

Regd. Office & Works

Milestone-18, Ambala-Kalka Road, Village & P.O. Bhankharpur, Derabassi, Distt SAS Nagar, Mohali (Punjab)-140201, INDIA Tele: 01762-280086, 522250, Fax: 01762-280070, E-mail: info@punjabchemicals.com, Website: www.punjabchemicals.com

Date: October 27, 2023

BY E FILING

The Manager

Department of Corporate Services

BSE Limited MUMBAI-400 001

Re: BSE Scrip Code: 506618

The Manager

Listing Department

National Stock Exchange of India Limited

MUMBAI-400 051

NSE Scrip Symbol: PUNJABCHEM

Sub: Investor Presentation - Financial Overview - Q2 & H1 of FY24

Dear Sir/Madam,

Pursuant to Regulation 30 of SEBI (Listing Obligations and Disclosure Requirements) Regulations, 2015, we are enclosing herewith the Investor Presentation of the Company for the second guarter and half year ended of FY24.

We request you to take the above information on records.

Thanking you,

Yours faithfully
For PUNJAB CHEMICALS AND
CROP PROTECTION LIMITED

RISHU CHATLEY COMPANY SECRETARY & COMPLIANCE OFFICER (ACS 19932)

Encls: a/a



Safe Harbour



This presentation and the accompanying slides (the "Presentation"), which have been prepared by **Punjab Chemicals and Crop Protection Ltd** (the "Company'), have been prepared solely for information purposes and do not constitute any offer, recommendation or invitation to purchase or subscribe for any securities, and shall not form the basis or be relied on in connection with any contract or binding commitment whatsoever. No offering of securities of the Company will be made except by means of a statutory offering document containing detailed information about the Company.

This Presentation has been prepared by the Company based on information and data which the Company considers reliable, but the Company makes no representation or warranty, express or implied, whatsoever, and no reliance shall be placed on, the truth, accuracy, completeness, fairness and reasonableness of the contents of this Presentation. This Presentation may not be all inclusive and may not contain all of the information that you may consider material. Any liability in respect of the contents of, or any omission from, this Presentation is expressly excluded.

Certain matters discussed in this Presentation may contain statements regarding the Company's market opportunity and business prospects that are individually and collectively forward-looking statements. Such forward-looking statements are not guarantees of future performance and are subject to known and unknown risks, uncertainties and assumptions that are difficult to predict. These risks and uncertainties include, but are not limited to, the performance of the Indian economy and of the economies of various international markets, the performance of the industry in India and world-wide, competition, the company's ability to successfully implement its strategy, the Company's future levels of growth and expansion, technological implementation, changes and advancements, changes in revenue, income or cashflows, the Company's market preferences and its exposure to market risks, as well as other risks. The Company's actual results, levels of activity, performance or achievements could differ materially and adversely from results expressed in or implied by this Presentation. The Company assumes no obligation to update any forward-looking information contained in this Presentation. Any forward-looking statements and projections made by third parties included in this Presentation are not adopted by the Company and the Company is not responsible for such third-party statements and projections.

All Maps used in the presentation are not to scale. All data, information, and maps are provided "as is" without warranty or any representation of accuracy, timeliness or completeness

Table of Contents





01 Result Highlights

02 Company Overview

03 Business Strategy

04 Agrochemicals Industry Overview

05 Performance Track Record

Result Highlights



Result Highlights

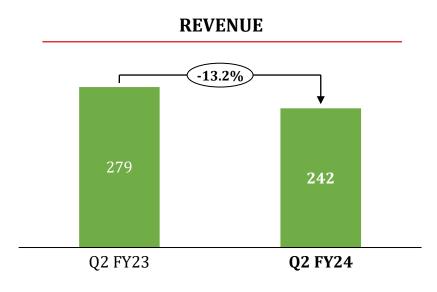




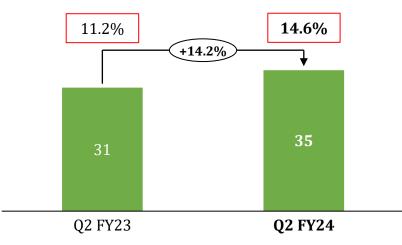
- Registered a Revenue of Rs 242 Cr in Q2 FY24 and for H1 FY24 at Rs 524 Cr; led by 12% YoY growth in domestic sales.
- **Gross Margin** at **41%** for the quarter increased by **350 bps YoY**, whereas for **H1 FY24** stood at **37.7%**, attributable to improved product mix.
- EBITDA for Q2 FY24 stands at Rs. 35 Cr, delivering a growth of 14.2% YoY, and for H1 FY24 at Rs. 73 Cr, delivering a growth 10% YoY. Change in product mix and initiatives for cost optimization led to the significant improvement.
- EBITDA Margin for quarter stands at 14.6%, an increase of 350 bps YoY; H1 FY24 Margin at 14%, increase of 190 bps YoY.
- PAT for the quarter stands at Rs 18 Cr, up by 3% YoY and for H1 FY24 at Rs. 40 Cr, registering an increase of 6% YoY.
- **PAT Margin** for Q2 FY24 stands at **7.5%**, and **7.6%** for H1 FY24.

Q2 FY24 Financial Performance

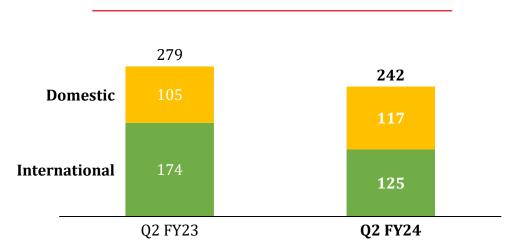




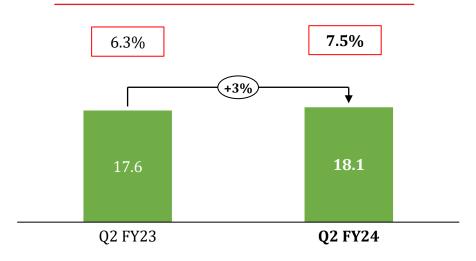




GEOGRAPHICAL SPLIT



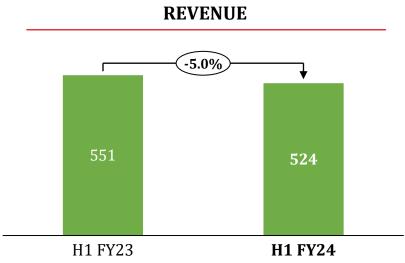
PAT & PAT MARGIN



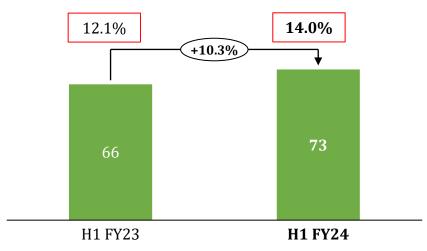
YoY Comparison (In ₹ cr, except margin)

H1 FY24 Financial Performance

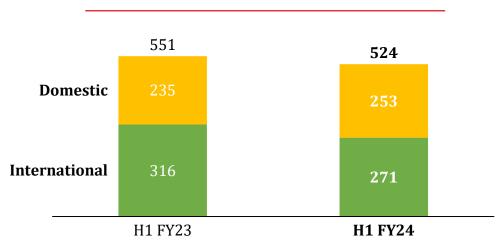




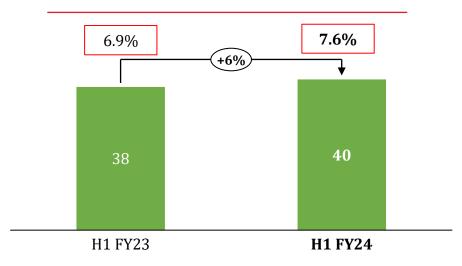




GEOGRAPHICAL SPLIT



PAT & PAT MARGIN



YoY Comparison (In ₹ cr, except margin)

Consolidated Profit & Loss Statement



Particulars (In Rs Cr)	Q2 FY24	Q2 FY23	YoY %	Q1 FY24	QoQ %	H1 FY24	H1 FY23	YoY%
Revenue	242.2	278.6	-13.1%	281.4	-13.9%	523.5	550.7	-4.9%
COGS	143.8	179.8		182.1		326.0	351.0	
Gross Profit	98.3	98.9		99.2		197.6	199.8	
Gross Profit Margin %	40.6%	35.5%	510 bps	35.3%	530 bps	37.7%	36.3%	140 bps
Employee Expenses	21.4	20.7		21.2		42.6	40.9	
Other Expenses	41.5	47.1		40.3		81.8	92.4	
EBITDA	35.4	31.1	14.2%	37.8	-6.3%	73.2	66.5	10.3%
EBITDA Margin %	14.6%	11.2%	340 bps	13.4%	120 bps	14.0%	12.1%	190 bps
Depreciation	5.5	4.7		5.1		10.7	9.3	
Finance Cost	6.6	3.9		3.6		10.2	7.4	
Other Income	1.6	1.7		0.3		1.8	1.9	
Profit before Tax	24.9	24.1	3.1%	29.4	-15.5%	54.2	51.7	5.1%
Tax Expense	6.7	6.5		7.5		14.2	13.9	
Profit after Tax	18.1	17.6	3.0%	21.9	-17.3%	40.0	37.8	6.0%
PAT Margin %	7.5%	6.3%	120 bps	7.8%	-30 bps	7.6%	6.9%	70 bps
EPS	14.8	14.3		17.8		32.6	30.9	

Consolidated Balance Sheet Statement



Particulars (In Rs Crs.)	Sept'23	Mar'23
EQUITY AND LIABLITIES		
Equity		
Equity Share Capital	12.3	12.3
Other Equity	304.7	268.4
Total Equity	316.9	280.6
Non-Current Liabilities		
Financial Liabilities		
Borrowings	58.4	61.6
Lease Liabilities	1.27	2.3
Provisions	19.30	19.3
Deferred Tax Liabilities	7.11	5.3
Other Non-Current Liabilities	2.07	2.:
Total Non-Current Liabilities	88.2	90.
Current Liabilities		
Financial Liabilities		
Borrowings	39.4	27.
Lease Liabilities	2.51	2.9
Trade Payables		
(i) Total Outstanding dues of MSME	10.6	8.6
(ii) Total Outstanding dues of Creditors other than MSME	134.8	130.4
Other Financial Liabilities	40.1	44.2
Other Current Liabilities	10.3	10.9
Provisions	5.57	4.3
Current Tax Liabilities (net)	9.53	16.
Total current Liabilities	252.9	244.9
Total Liabilities	341.0	335.4
Total Equity & Liabilities	658.0	616.0

Particulars (In Rs Crs.)	Sept'23	Mar'23
ASSETS		
Non-Current Assets		
Property, Plant and Equipment	233.1	216.6
Capital Work in Progress	4.81	18.6
Right of Use Assets	3.45	4.8
Intangible Assets	0.6	0.7
Intangible Assets Under Development	2.85	1.0
Financial Assets:		
Investments	1.4	1.4
Others	4.3	3.9
Income Tax Assets (net)	6.5	6.5
Other Non-Current Assets	0.9	0.5
Total Non-Current Assets	257.9	253.8
Current Assets		
Inventories	144.5	168.2
Financial Assets:		
Investments	6.2	1.1
Trade Receivables	204.6	143.3
Cash & Bank Balances	6.5	8.7
Bank balances other than iii. Above	2.9	2.7
Loans	0.1	0.1
Other Financial Assets	9.1	8.7
Other Current Assets	25.8	29.0
Total Current Assets	399.8	361.9
Assets held for Sale	0.3	0.3
Total Assets	658.0	616.0

Company Overview



Our Company



Established in 1975 as Punjab United Pesticides & Chemical Ltd (PUPCL), the company has now evolved into Punjab Chemicals and Crop Protection Ltd. We have separate synergistic Agrochemicals, Pharmaceuticals and Industrial chemical divisions with state-of-the-art manufacturing facilities across India.





Our Vision

To become a major player in the CRAMS segment with innovation and a preferred partner in Agrochemicals and Performance Chemicals.



Our Mission

- To meet and exceed customer expectation with quality and cost competitiveness.
- To focus on products and chemistries which ensure value addition for customers.
- To focus on community development in and around areas where we operate.
- To keep research & technology as the backbone for future growth

WE CARE, WE SHARE, WE DARE

Our multi-decade story of growth and value-creation





Manufacturing Process











2 Manufacturing facilities at Derabassi & Lalru in Punjab || 1 facility in Pune, Maharashtra with food grade certification.

Derabassi & Lalru plants are certified with ISO 9001:2015, ISO 14001:2015 and ISO 45001:2018.

Pune unit is certified with GMP & ISO 22000



Total Reactor Capacity: 2000 KL



Capability to process reactions under extreme conditions



All manufacturing sites have zero liquid discharge using advance Effluent Treatment plant with MVRE (Mechanical Vapor Recompression Evaporation technology)



Highest standards of safety adherence with regular audits & upgradations

Synergistic Product Portfolio



Divisions

Major chemistries

Product Category

Agrochemicals/Intermediates

Chlorination

- Hetrocyclic
- Bromination
- Methylation

- Hydrazine
- Oxidation
- Benzylation

Fungicide, Herbicide. Manufacturing patented products under long term agreement/in-house R&D

Performance/
Specialty Chemicals

- Halogenation
- Esterification
- Cynation
- POCL₃/ PCL₅

Multi-Step specialty chemical/intermediate for API

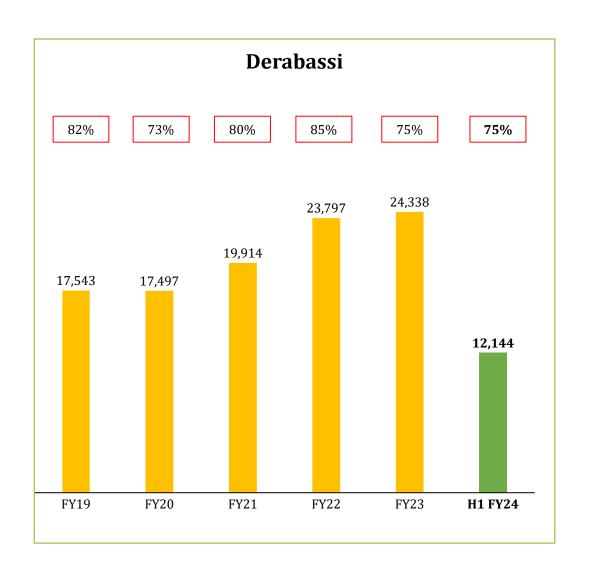
Industrial Chemicals

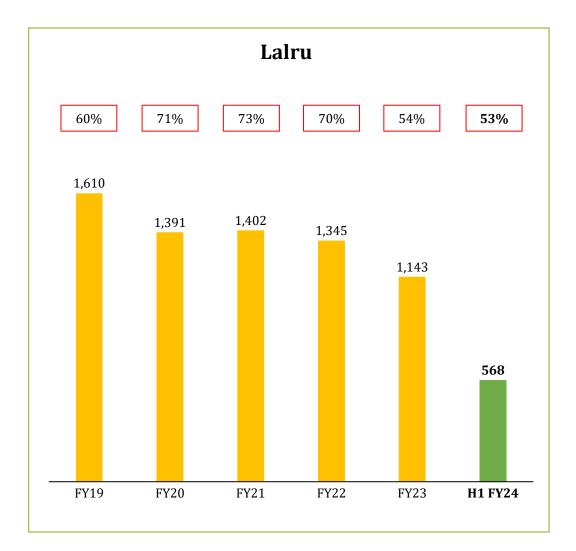
Phosphorous based products & chemistry

Special high purity phosphorous compound/ phosphates

Annual Production (MT) & Capacity Utilisation (%)



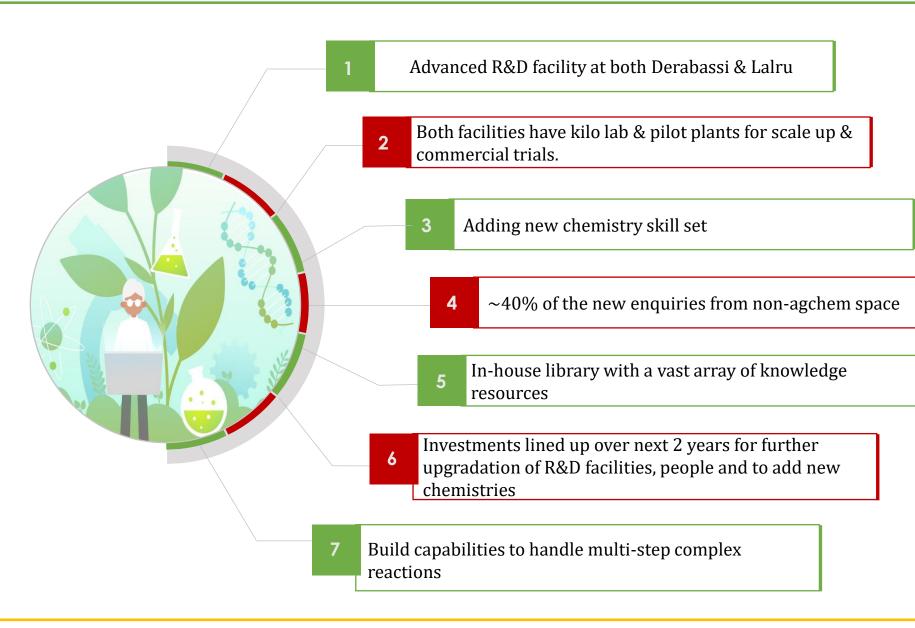




Note: New products have been commercialized and with improved market condition, scale up is expected resulting in improved utilization.

R&D Capabilities





Our R&D talent pool



30 Strength of R&D Team



35 Strength by FY24



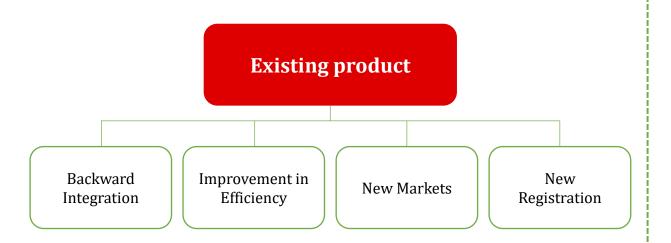
PhD in R&D Team

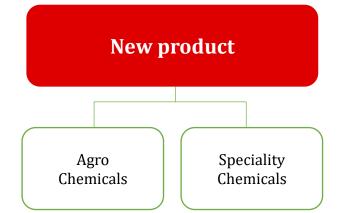


Tie-up with local universities

Growth Triggers







To increase market share / margin

- Certain products have reached commercial stage and orders have started flowing in.
- Some product samples are under approval.
- Balance products are under various stages of registrations and R&D.

Environment, Health & Safety Measure





Upgraded Effluent Treatment Plant at both Derabassi & Lalru.



Member of new Common Effluent Treatment Plant and also a member of Common Treatment & Disposal Facility for solid waste



Derabassi and Lalru units of the Company are Zero Liquid Discharge (ZLD) facilities.



Focusing on process safety management (PSM) principles



Plants equipped with occupational health facilities, professional trained staff and instituted practices.



Strong EHS systems, processes, inspection and training who enhance awareness and ensure practices.



Regular internal & external audits



Waste reduction exercise taken aggressively with a focus on enhanced recovery

Our Global Clientele





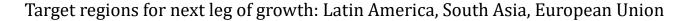


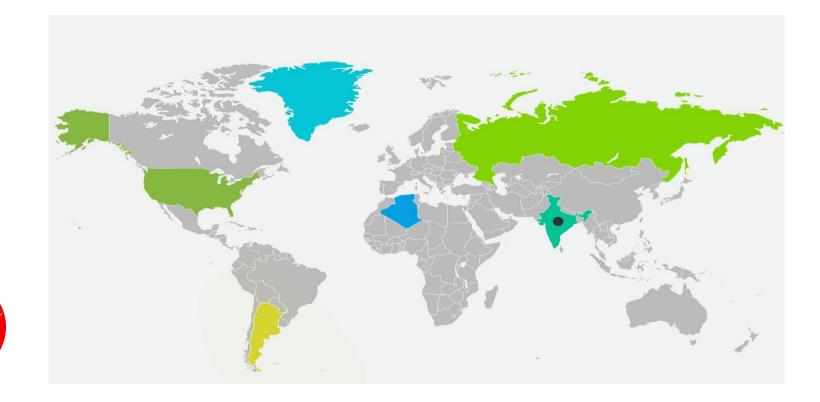


























The brand names /logos mentioned are the property of their respective owners and are used here for identification purpose only

Leadership Team: Board of Directors





Mr. Mukesh D. Patel Chairman & Independent Director



Mr. Shalil ShroffManaging
Director



Mr. Vijay Rai Independent Director



Ms. Tara
Subramaniam
Independent
Director



Ms. Aruna Bhinge Independent Director



Mr. Sheo Prasad Singh Independent Director



Capt Surjit Singh Chopra (Retd), Non-Executive Non- Independent Director



Mr. Avtar Singh Non-Executive Non-Independent Director



Mr. Shivshankar Shripal Tiwari Non-Executive Non-Independent Director



Board Composition



Chairman is an Independent Director & the role is separated from Managing Director

Committees chaired by Independent Directors:

- Audit Committee
 - committee
- Nomination & Remuneration Committee

CSR Committee

Stakeholders Relationship Committee

Leadership Team: Key Management Team





Mr. Vinod Gupta, Chief Executive Officer

- Chemical Engineer, IIT-B & PGPX, IIM-A
- 25+ experience with Reliance Industries Ltd
- Former CEO VVF Ltd & Archean Chemicals



Mr Ashish Nayak, Chief Financial Officer

- Chartered Accountant and has a bachelor degree of Commerce from Bombay University
- 26+ years of experience having worked in diverse sectors as chemicals, pharmaceuticals, engineering and retail
- Lead IPO listing in Pharma space
- Worked with Corporates/groups as Shroff Group, Shoppers Stop, Tommy Hilfiger, Malhotra Group, Supriya Lifescience Ltd



Ms. Rishu Chatley, Company Secretary

- Member of Institute of Company Secretaries of India, a Law Graduate and has a post Graduate degree in Commerce from Panjab University
- 17 years+ of experience in the Corporate Secretarial, Corporate Laws, SEBI Regulations & Compliances



Dr Vijay Kaushik, Assistant Vice President- R & D

- Ph.D and has done MSc (Organic Chemistry) from Meerut University
- He has around 30 years of experience in companies like Bayer Vapi Pvt Ltd, Meghmani Organics Ltd, PI Industries Ltd.



Mr. Paramjeet Singh, Assistant Vice President (Works)

- Chemical Engineer, NIT J & Business Management from IIM, Ahmedabad
- 20 years experience in the manufacturing, planning & operation in various manufacturing units of API's/Bulk drugs.
 He has worked as Director, Operations with GVK Bio.



Mr. Deepak Gill, General Manager - BD

- Master of Science in Agricultural Entomology from CSKHPAU, Palampur & PG Diploma in Management from Welingkar Institute of Management, Mumbai
- 16 years of experience in Sales in companies like Intech Organics Pvt Ltd, Saraswati Agro Life Science India Pvt Ltd, Sulphur Mills Ltd.



Mr. Girish Sharma General Manager (Works)

- Master in Chemistry from Hindu College, Delhi University and PGDM in Operations Management and PMP
 - He is pursuing CPIM (Certified production and inventory management) from Association for Supply Chain Management
- 22 years of experience in companies like Ajinomoto Bio-Pharma Pvt Ltd, Cipla Ltd and Sandoz Pvt Ltd.

Business Strategy



Business Model



Identify Niche Products/ Customers with Basket of Products

Target niche products with high growth potential.

Target clients - Global Agrochemical/ Specialty chemical leaders

Mid-sized companies with specific requirement

Modus Operandi

Dedicated R&D Team
Develop products as per customer requirement
Add new chemistry capabilities
Expertise in Scaling up : R&D - Pilot - Commercial
Production
Quick implementation of projects



Partner for Contract Manufacturing

Offer attractive and cost- effective solution

Long term engagement favorable for both parties

Faster turnaround

Growth Triggers

Diversification & expansion into new geographies

New Product launches

Expanding customer base in CRAMS

Strategic Advantage





Low-Cost Operator

Developed an efficient cost competitive process over the last decade and are maximising export potential



Changing Industry Dynamics

Global manufacturers are looking to decrease high dependency on China. Poised to benefit from the shift in supply chain

Prudent Capital Allocation driving growth in ROCE



Manufacturing and R&D Capability

Availability of technically trained manpower, extra production capacity to fulfil incremental demands



Consistent Track Record

Historical association with Domestic clients helped expand base to become a preferred partner of choice for MNC clients




Way Forward

- New Technologies & Integrated Supply chain
- Focus on R&D, Product Development
- Partner with more MNCs/ domestic players for healthy growth & sustainable EBITDA

Low Debt to Equity

Attractive End Market
Dynamics & Healthy
Growth

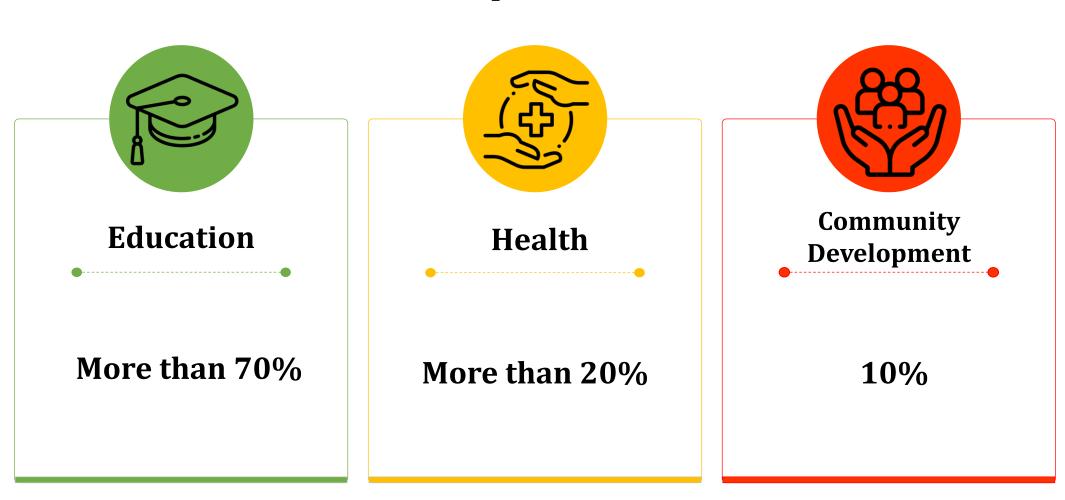


Corporate Social Responsibility





PCCPL CSR Initiatives are in below three areas to enhance Society Connect & ensures real impact on Beneficiaries



CSR Initiatives



EDUCATION











HEALTH























Agrochemicals Industry Overview

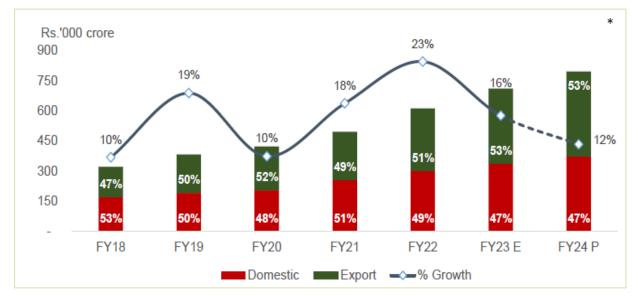


Indian Agrochemicals Industry - Long Term Perspective



India is the 4th largest producer and a net exporter of agrochemicals and has emerged as the 13th largest exporter of pesticides globally

Outlook of pesticides production for technical grade ('000 tonnes)#				
Segments	2021-22	2026-27P	CAGR	
Insecticides	109	~134	4%-4.5%	
Fungicides	121	~139	2%-3%	
Herbicides	54	~67	4.5%-5.5%	
Others	11	~14	5%-5.5%	
Total	295	~354	3.5%-4%	



Growth Drivers

Agrochem

By 2040, it is expected to account for almost 40 percent of India's overall chemicals exports. ^

Government support

The Indian government recognizes its agrochemical industry as one of its top 12 industries to achieve global leadership growing at 8% to 10% through 2025, according to the Federation of Indian Chambers of Commerce and Industry.

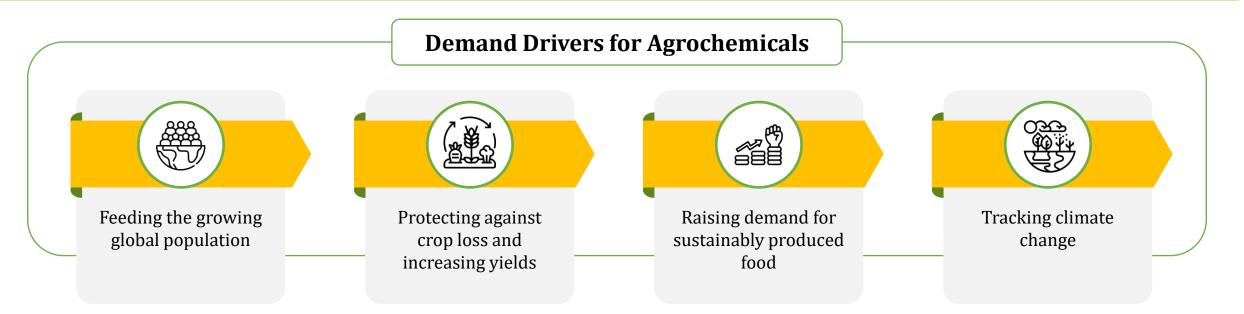
Increase in demand of horticulture and floriculture

Fruits & vegetables have a significant share of around 90% in the Indian horticulture output. With increase in consumption of healthy & nutritive food, demand of fruits & vegetables is likely to augment

Industry Opportunity



	Anticipated Growth 2018 → 2025	Opportunity size	Capitalising on Opportunity
Integrated Pest Management (IPM)	\$ 32 bil \rightarrow \$ 49 bil CAGR \sim 6.3%	Biologicals \$2.8 bil → \$7.1 bil CAGR ~ 14.4%	Improvements in formulation, ease of use, shelf life and spectrum
Patent expiry of agrochemical products	100+ agrochemicals to go off-patent till 2023	Sales of products while under patent valued at \$11 bil	Established players will likely reformulate the off-patent products and look for production partners
Substituting China as Global Agrochemical Hub	\$3 bil → \$ 5 bil	FY20 - China contributed 49% of India's total pesticide imports, valued at INR 9,096 crore	Indian companies are witnessing interest from multinational companies as they seek to diversify supply chains from China



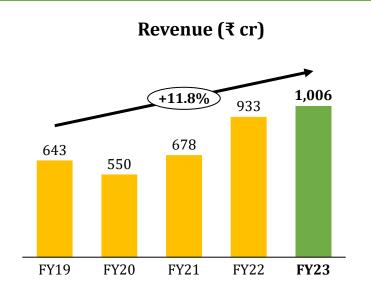
Source: Deloitte Industry Report

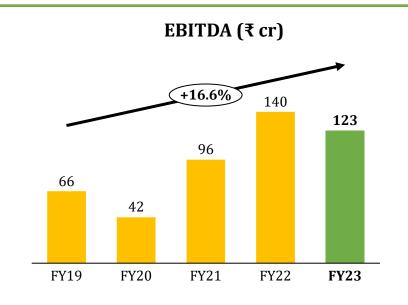
Performance Track Record

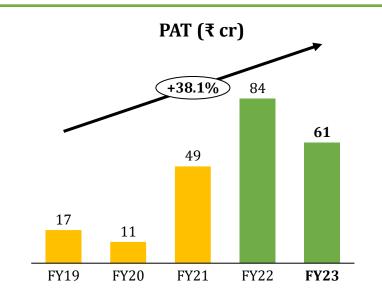


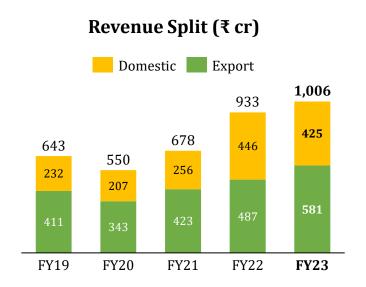
Performance Track Record

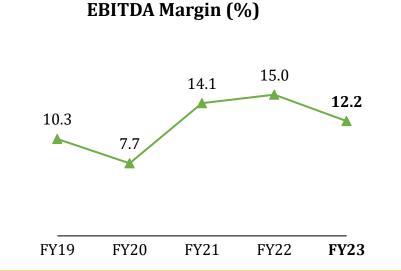










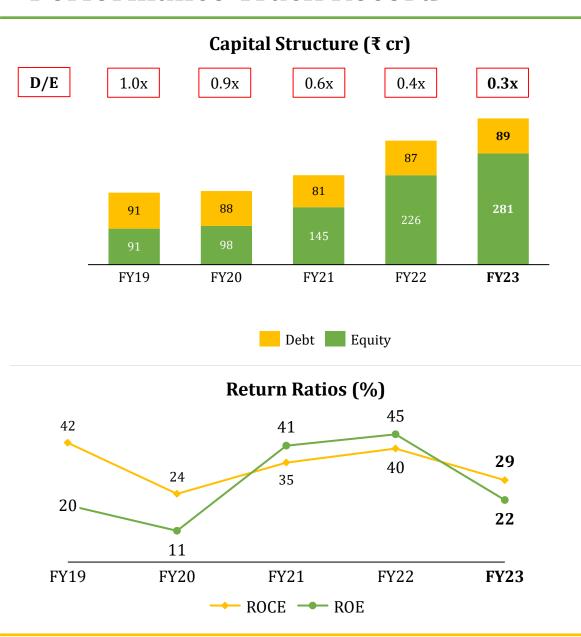


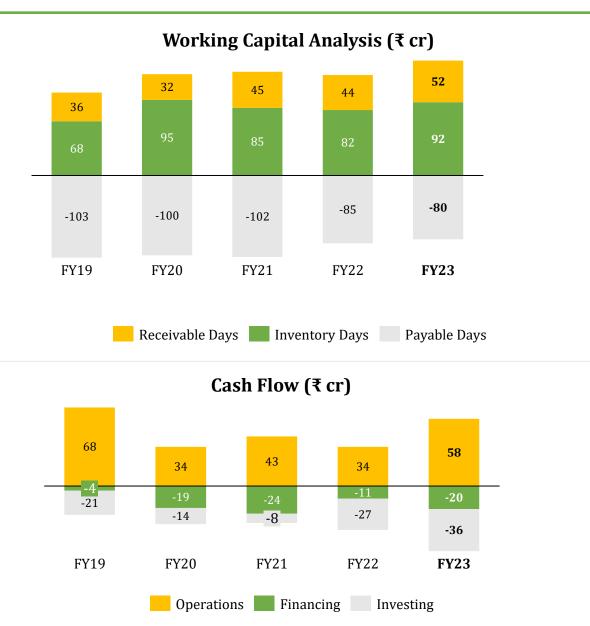


PAT Margin (%)

Performance Track Record









Mr. Ashish Nayak Chief Financial Officer

investorhelp@punjabchemicals.com

orientcapital

Mr. Sumeet Khaitan sumeet.khaitan@linkintime.co.in +91 70213 20701

Mr. Bhavya Shah bhavya.shah@linkintime.co.in +91 80827 48577

