#### **Dhampur Bio Organics Ltd.**



Date: July 26, 2023

To, The Manager - Listing Dept of Corp. Services, BSE Limited P.J. Towers, Dalal Street, Fort, Mumbai – 400 001 Scrip Code: 543593

The Manager – Listing National Stock Exchange of India Ltd. Exchange plaza, Bandra Kurla Complex Bandra East Mumbai – 400 051 Symbol: DBOL

Dear Sir/Mam,

#### Sub: Investor Presentation

Please find attached herewith Investor Presentation on the performance of the Company for the Quarter ended June 30, 2023.

The same is also being uploaded on the website of the Company i.e. www.dhampur.com.

You are requested to take the same on record.

Thanking you

Your Sincerely, For Dhampur Bio Organics Limited

Ashu Rawat Company Secretary & Compliance officer



**Dhampur Bio Organics Ltd.** 

**RESULTS PRESENTATION Q1 FY24** 



# Safe Harbour



This presentation is strictly confidential and may not be copied, published, distributed or transmitted. The information in this presentation is being provided by Dhampur Bio Organics Limited (also referred to as the 'Company'). By attending the meeting where this presentation is being made or by reading the presentation materials, you agree to be bound by following limitations:

The information in this presentation has been prepared for use in presentations by the Company for information purposes only and does not constitute, or should be regarded as, or form part of any offer, invitation, inducement or advertisement to sell or issue, or any solicitation or initiation of any offer to purchase or subscribe for, any securities of the Company in any jurisdiction, including the United States and India, nor shall it, or the fact of its distribution form the basis of, or be relied on in connection with, any investment decision or any contract or commitment to purchase or subscribe for any securities of the Company in any jurisdiction, including the United States and India. This presentation does not constitute a recommendation by the Company or any other party to sell or buy any securities of the Company.

This presentation and its contents are not and should not be construed as a prospectus or an offer document, including as defined under the Companies Act, 2013, to the extent notified and in force) or an offer document under the Securities and Exchange Board of India (Issue of Capital and Disclosure Requirements) Regulations, 2009 as amended.

This presentation and its contents are strictly confidential to the recipient and should not be further distributed, re-transmitted, published or reproduced, in whole or in part, or disclosed by recipients directly or indirectly to any other person or press, for any purposes. In particular, this presentation is not for publication or distribution or release in any country where such distribution may lead to a breach of any law or regulatory requirement. No person is authorized to give any information or to make any representation not contained in or inconsistent with this presentation or and if given or made, such information or representation must not be relied upon as having been authorized by us. Receipt of this presentation constitutes an express agreement to be bound by such confidentiality and the other terms set out herein. Any failure to comply with this restriction may constitute a violation of applicable securities laws.

No representation or warranty, express or implied, is made as to, and no reliance should be placed on, the fairness, accuracy, completeness or correctness of the information or opinions contained in this presentation. Neither the Company nor any of its affiliates, advisors or representatives shall have any responsibility or liability whatsoever (for negligence or otherwise) for any loss howsoever arising from any use of this presentation or its contents or otherwise arising in connection with this presentation. The information set out herein may be subject to updating, completion, revision, verification and amendment and such information may change materially. This presentation is based on the economic, regulatory, market and other conditions as in effect on the date hereof. It should be understood that subsequent developments may affect the information contained in this presentation, which neither the Company nor its affiliates, advisors or representatives are under an obligation to update, revise or affirm.

This presentation contains forward-looking statements based on the currently held beliefs and assumptions of the management of the Company, which are expressed in good faith and, in their opinion, reasonable. Forward-looking statements involve known and unknown risks, uncertainties and other factors, which may cause the actual results, financial condition, performance, or achievements of the Company or industry results, to differ materially from the results, financial condition, performance or achievements expressed or implied by such forward-looking statements. Unless otherwise indicated, the information contained herein is preliminary and indicative and is based on management information, current plans and estimates. Industry and market-related information is obtained or derived from industry publications and other sources and has not been independently verified by us. Given these risks, uncertainties and other factors, recipients of this document are cautioned not to place undue reliance on these forward-looking statements. The Company disclaims any obligation to update these forward-looking statements to reflect future events or developments.

THIS PRESENTATION IS NOT AN OFFER FOR SALE OF SECURITIES IN INDIA OR ELSEWHERE.

#### **Our Certifications**





#### ISO 9001:2015

Dhampur Bio Organics Limited, Units-Asmoli and Mansurpur has been certified with ISO 9001:2015 for manufacturing of Refined White Sugar.



**ISO 45001:2018** Dhampur Bio Organics Limited, Unit-Asmoli has been certified with ISO 45001:2018 for manufacturing of Refined White Sugar.



#### ISO 14001:2015

Dhampur Bio Organics Limited, Units-Asmoli and Mansurpur has been certified with ISO 14001:2015 for manufacturing of Refined White Sugar.



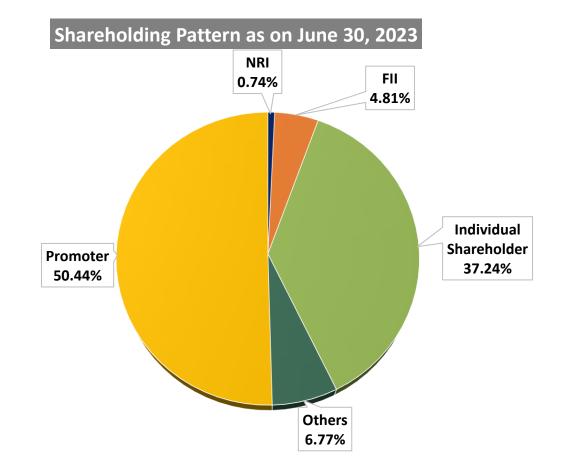
**Food Safety System Certification FSSC 22000** Dhampur Bio Organics Limited, Units-Asmoli and Mansurpur has been certified with FSSC 22000 for manufacturing of Refined Sugar.



**Certificate of Drug Formulation Approval** Dhampur Bio Organics Limited, Unit-Asmoli Division Sugar has been granted licence(s) to manufacture Pharmaceutical Grade Sugar Quality ICUMSA below 45 conforming to I.P / B.P / U.S.P specification.

# **Our shareholding pattern**





• No Material change in shareholding in comparison to previous quarter shareholding.



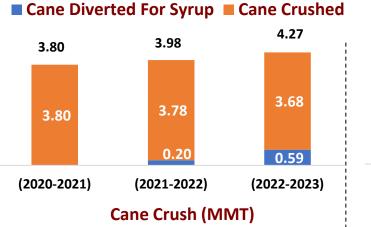
Capacity	<b>Asmoli Plant</b> (District Sambhal)	<b>Mansurpur Plant</b> (District Muzaffanagar)	<b>Meerganj Plant</b> (District Bareilly)	Consolidated
Sugarcane Crushing (TCD)	12,500*	8,000	9,000*	29,500*
Sugar Refinery (TPD)	1,100	900	_	2,000
Pharma Grade Sugar (TPD)	700	_	_	700
LQW Sugar (TPD)	_	_	800	800
Bio-Fuels & Spirits (LPD) on BH Molasses	3,12,500	_	2,50,000*	5,62,500
Renewable Energy (MW)	43.5	33	19	95.5
Domestic Spirits (Million cases per year)	4.2	-	-	4.2
Carbon Dioxide (CO2) (TPD)	80	-	_	80

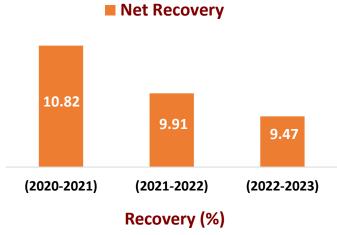
#### *Notes & Updates:*

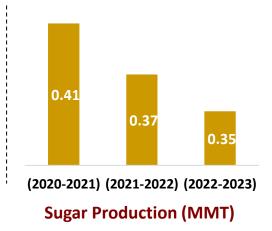
- Expanded capacity of Asmoli (9000 TCD to 12500 TCD) and Meerganj (5000 TCD to 9000 TCD) Units to be operational by Oct/Nov-23
- Installation of Dual Feed greenfield Distillery at Unit Meerganj having capacity (on BH Molasses) of 250,000 LPD (expandable upto 3,75,000 LPD) expected to be operational by Q2 FY26

# **Sugar Season Operational Highlights**









• The company saved 0.22 MMT of bagasse during SS-22-23 as compared to 0.17 MMT last SS21-22 due to various energy efficiency measures implanted during the off-season.

		Sugar Season				
Particulars	UOM	(2020-2021)	(2021-2022)	(2022-2023)		
Gross Cane Crushed	MMT	3.80	3.98	4.27		
Cane Diverted For Syrup	MMT	-	0.20	0.59		
Cane Crushed	MMT	3.80	3.78	3.68		
Net Recovery	%	10.82%	9.91%	9.47%		
Sugar Diverted towards BH Molasses	MMT	0.03	0.05	0.06		
Production	ММТ	0.41	0.37	0.35		

# **Key Operational Highlights**



Sugar	UOM	Q1 FY24	Q1 FY23	FY23	FY22
Sugar Production	Tons	49,916	51,995	350,578	396,604
Sugar Sales	Tons	97,968	98,964	453,144	329,516
Avg. Realisation	₹/Ton	37,621	35,687	36,684	35,134
Inventory	Tons	106,133	214,669	147,108	254,195
Valuation Rate	₹/Ton	34,682	33,953	33,929	33,914
Renewable Energy	UOM	Q1 FY24	Q1 FY23	FY23	FY22
Power Generation	In Mn Units	70.8	58.8	345.3	317.5
Power Export	In Mn Units	20.8	20.4	146.7	140.3
Avg. Realisation	₹/Unit	3.44	3.30	3.30	3.18
Bio Fuels & Spirits	UOM	Q1FY24	Q1 FY23	FY23	FY22
Ethanol Production	Mn BL	25.45	20.95	98.05	46.05
Ethanol Sale	Mn BL	23.87	20.89	88.52	43.66
Avg. Realisation	₹/BL	61.08	59.57	60.83	55.14
Ethanol Stock	Mn BL	4.99	0.43	5.54	0.39
Country Liquor	UOM	Q1 FY24	Q1 FY23	FY23	FY22
Sales	No. of Cases	5,93,156	-	11,62,009	-
Avg. Realisation (Net of Excise)	₹/Cases	283.31	-	250.14	-

# **Financial Performance**

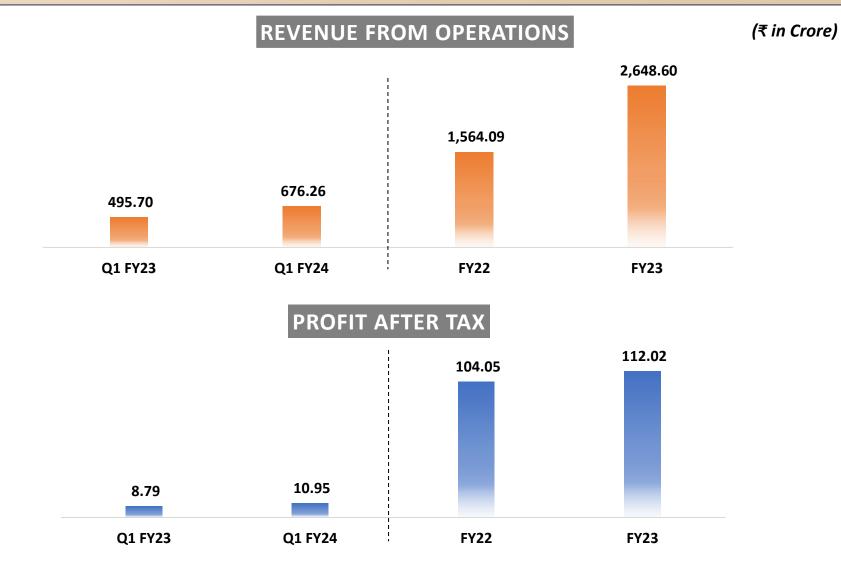


Particulars	Q1 FY24	Q1 FY23	FY23	FY22
Revenues	676.26	495.70	2,648.60	1,564.09
EBIDTA	41.14	35.15	212.91	194.20
Depreciation	11.08	8.43	40.32	30.79
EBIT	30.06	26.72	172.59	163.41
Interest	13.28	14.32	40.74	29.66
PBT (after Exceptional Items)	16.78	12.40	135.78	129.74
PAT	10.95	8.79	112.02	104.05
EPS (₹/Share)	1.65	1.32	16.87	15.67
				(₹ in Crore)

- The Revenue of the company increased by 36% to ₹676.26 crores (includes revenue from Country liquor ₹141.52 crore with EBIT of ₹1.94 Crore) in Q1 FY24 from ₹495.70 crores during Q1 FY23.
- PBT increased by 35% to `₹16.78 crores in Q1 FY24 from `₹ 12.40 Crores during Q1 FY23.
- PAT increased by 24% to ₹ 10.95 crores in Q1 FY24 from ₹ 8.79 crores during Q1 FY23.
- EPS stood at `₹1.65/share for Q1 FY24 as against `₹ 1.32/share for Q1 FY23.

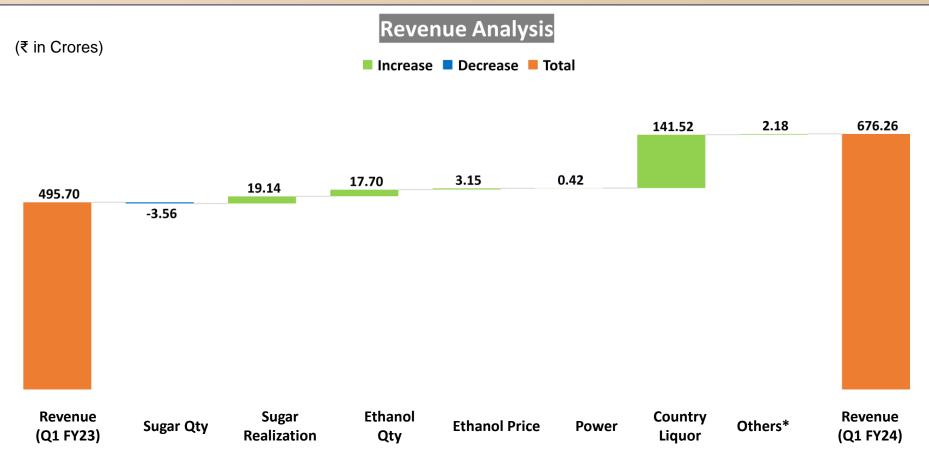
### **Financial Performance...Contd**





# Revenue Analysis (Q1 FY24 vs Q1 FY23)





\*Others includes other ancillary products

## **Balance Sheet Highlights**



Long Term Loans	<ul> <li>₹229.85 Crore as on June 30, 2023</li> <li>₹246.32 Crore as on Mar 31, 2023</li> </ul>				
Working Capital	<ul> <li>₹367.74 Crore as on June 30, 2023</li> <li>₹460 Crore as on Mar 31, 2023</li> </ul>				
Long Term Debt Equity Ratio	<ul> <li>0.23 times as on June 30, 2023</li> <li>0.25 times as on Mar 31, 2023</li> </ul>				

Long term and short-term ratings of the Company assigned at A+ (Outlook-Stable) by Care Ratings

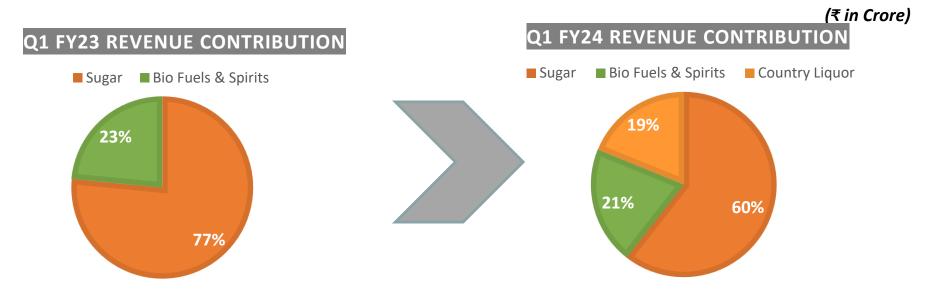
➤ The Company repaid long term loans of ₹16.47 crores during Q1 FY24.



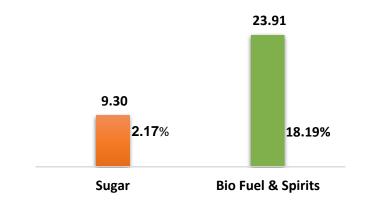


# Segment Performance Q1 FY24 Vs Q1 FY23

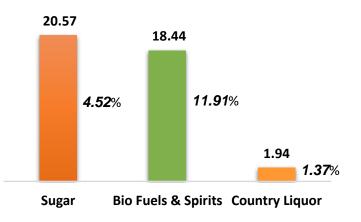




#### Q1 FY23 Segment PBIT & PBIT Margin %



#### Q1 FY24 Segment PBIT & PBIT Margin %



## **Segment Overview**



Revenues (₹ crore)	Q1 FY24	Q1 FY23	Change %	FY23	FY22	Change %
Sugar	455.43	428.93	6%	2,252.47	1,456.18	55%
Bio fuels & Spirits	154.88	131.47	18%	563.76	274.83	105%
<b>Country Liquor</b>	141.52	-	100%	275.63	-	100%

PBIT (₹ crore)	Q1 FY24	Q1 FY23	Change %	FY23	FY22	Change %
Sugar	20.57	9.30	121%	101.70	108.88	(7%)
Bio fuels & Spirits	18.44	23.91	(23%)	108.90	64.68	68%
<b>Country Liquor</b>	1.94	-	100%	1.31	-	100%

PBIT Margin (%)	Q1 FY24	Q1 FY23	Change %	FY23	FY22	Change %
Sugar	4.52%	2.17%	108%	4.52%	7.48%	(40%)
Bio fuels & Spirits	11.91%	18.19%	(35%)	19.32%	23.53%	(18%)
<b>Country Liquor</b>	1.37%	-	100%	0.48%	-	100%

# **Sugar Segment**



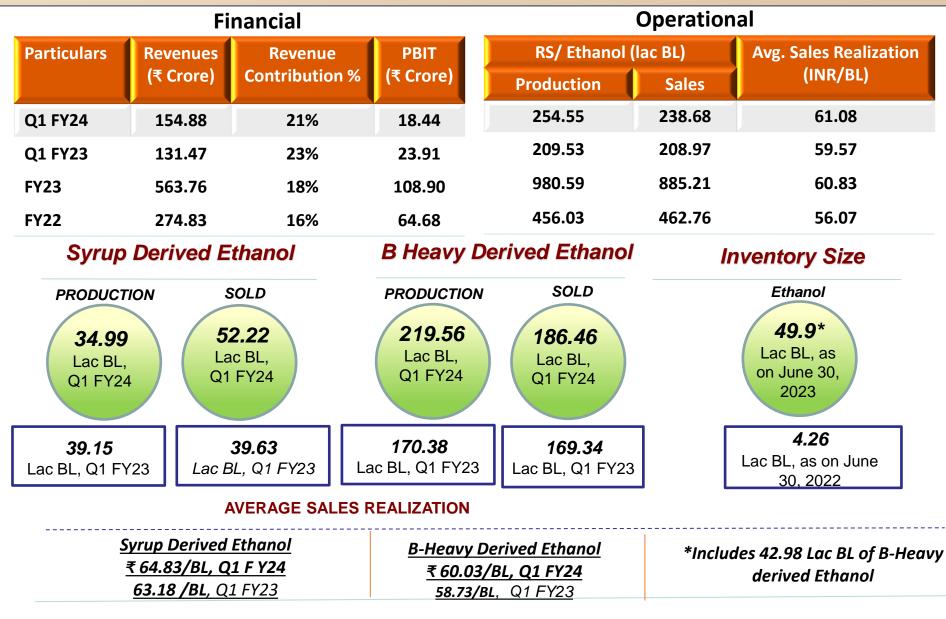
Financial			Operational					
Particulars	Revenues (₹ cr)	Revenue Contribution %	PBIT (₹ cr)	Cane Crushed <sup>#</sup>	Sugar Production #	Net Recovery (%)	Sugar Sales <sup>#</sup>	Sugar Realizations (₹/Ton)
Q1 FY24	455.43	61%	20.57	5.50	0.50	9.62%	0.98	37,621
Q1 FY23	428.93	77%	9.30	6.02	0.52	9.23%	0.99	35,687
FY23	2,252.47	73%	101.70	43.22	3.51	9.42%	4.53	36,684
FY22	1,456.18	84%	108.88	40.34	3.97	10.22%	3.63	35,480

<b>0.31 Lac tons</b> Cane diverted towards syrup derived ethanol in Q1 FY24	<b>0.09 Lac tons</b> sacrifice of sugar in BH Molasses in Q1 FY24	#Lac Tonnes <b>1.06 Lac tons</b> Sugar stock as on June 30, 2023 valued at ₹ 34.68/kg
<b>0.39 Lac tons</b> Cane diverted in Q1 FY23	<b>0.11 Lac tons</b> sacrifice of Sugar in BH Molasses in Q1 FY23	<b>2.15 Lac tons</b> sugar stock valued at ₹ 33.95 as on June 30, 2022

Sales for Q1 FY24 includes sugar export of 0.07 lac tonnes

## **Bio Fuels & Spirits**







,

	Fina	ancial			Operational		
Particulars	Revenues (₹ cr)	Revenue Contribution %	PBIT (₹ cr)	Particulars	Sales (Cases)	Average Realisation (₹/Cases)	
Q1 FY24	141.52	19%	1.94	Q1 FY24	5,93,156	283.31	
FY23	275.63	9%	1.31	FY23	11,62,009	250.14	

## **Domestic Sugar Scenario**

- The estimated sugar production in the country during the sugar season 2022-23 is likely to be about 32.8 MMT.
- Estimated Diversion of Sugar towards ethanol 4.1 MMT and exports about 6.35 MMT
- Sugar Stock balance is estimated to be about 6 MMT at the end of sugar year 22-23.

Statewise Sugar Production (MMT)	SS 22-23	SS 21-22
Uttar Pradesh	10.5	10.2
Maharashtra	10.5	13.7
Karnataka	5.6	5.9
Tamilnadu	1.3	1.05
Gujrat	1	1.2
Other States	3.5	3.35
All India	32.4	35.4

• State Wise Sugar Production till now :-

Fair and Remunerative Price" of sugarcane payable by sugar mills for 2023-24 sugar season as Rs.
 315 per quintal linked to a basic recovery rate of 10.25%, subject to a increase/decrease of Rs.
 3.07 per quintal for every 0.1 percentage increase/Decrease in recovery.

## **Bio Fuels Scenario**

- OMCs finalized 559.08 crore liters for the Ethanol Supply Year 2022-23 (Dec.-Oct.) against a total requirement of 600 crore liters. Contracts for 553.68 crore liters have been executed till 09th July, 2023.
- > Against the above, 351.15 crore liters have been lifted by the OMCs till 09th July, 2023.
- > The total lifted quantity is 63 % of the contracted quantity and 63% of the finalized quantity.
- **>** The average blending percentage is 11.75% till July 09, 2023.
- 122.59 crore liters (18.39 Lac metric tonnes of Sugar) have been supplied from Sugarcane Juice, and 158.46 crore liters (12.68 Lac metric tonnes of Sugar) have been supplied from B- Heavy Molasses.
- Based on the total allocated quantity of ethanol made from Sugarcane Juice and B-Heavy Molasses i.e.
   143.78 crore liters and 241.47 crore liters, respectively, estimated diversion of sugar translates to around
   40.89 lac tons.
- Grain (surplus rice, damaged food grains, maize) derived ethanol is expected to be 167 crore liters (30%) during ESY 22-23 against 18% last year.







Corp. Office: Second Floor, Plot No. 201, Okhla Industrial Estate, Phase III, New Delhi - 110 020, India, Tel: +91-11- 6905 5200, Email: corporateoffice@dhampur.com, Website: www.dhampur.com