

Date: 7th November, 2023

The Secretary, National Stock Exchange of India Ltd., Exchange Plazza, C-1, Block 'G', Bandra-Kurla Complex, Bandra (E),

Mumbai - 400 051

The Secretary, BSE Limited

Phiroze Jeejeebhoy Towers,

Dalal Street,

Mumbai - 400 001

Symbol - DOLLAR Scrip Code :541403

Dear Sir /Ma'am

Reg: Investor Presentation to be made at Analyst(s)/Institutional Investor(s) meeting i.e. "Earnings Call"

Pursuant to Regulation 30(6) of the SEBI (Listing Obligations and Disclosure Requirements) Regulations, 2015 and further to our intimation dated 1st November, 2023 regarding conference call viz Earnings Call, for the Analyst(s)/ Institutional Investor(s) scheduled to be held on Wednesday, 8th November, 2023 at 4:00 pm. (IST) as organized by ICICI Securities, we are hereby enclosing a copy of Investor Presentation on the financials and other matters for the quarter and half year ended on 30th September, 2023 at the aforesaid Earnings Call.

Please note that the schedule of the aforesaid Earnings Call is subject to change. The changes might happen due to exigencies on the part of the Company/ Analyst(s) / Investor(s).

This is for your information and record.

Thanking you, Yours sincerely,

For Dollar Industries Limited



Lalit Lohia Company Secretary and Compliance Officer

Encl: As above

DOLLAR INDUSTRIES LTD.

(AN ISO 9001:2015 CERTIFIED ORGANISATION)





YEARS STRONGER

Dollar Industries Limited

Q2 FY24 Earnings Presentation






Safe-harbour Statement

This presentation may contain certain forward-looking statements relating to Dollar Industries Limited and its future business, development and economic performance. These statements include descriptions regarding the intent, belief or current expectations of the Company, its subsidiaries, joint venture, and associates and their respective directors and officers with respect to the results of operations and financial condition of the Company, subsidiary, joint venture or associate, as the case may be. Such forward-looking statements are not guarantees of future performance and are subject to known and unknown risks, uncertainties and assumptions that are difficult to predict. Company assumes no obligation to update or alter forward-looking statements whether as a result of new information, future events or otherwise. Any forward-looking statements and projections made by third parties included in this presentation are not adopted by the Company and the Company is not responsible for such third-party statements and projections.

This presentation has been prepared by the Company based on information and data which the Company considers reliable, but the Company makes no representation or warranty, express or implied, whatsoever, and no reliance shall be placed on, the truth, accuracy, completeness, fairness and reasonableness of the contents of this presentation. This presentation may not be all inclusive and may not contain all of the information that you may consider material. Any liability in respect of the contents of, or any omission from, this presentation is expressly excluded.

This presentation and its contents are confidential and should not be distributed, published or reproduced, in whole or in part, or disclosed by recipients directly or indirectly to any other person.



The Warp and Weft of Memories and Learnings

Over a glittering function attended by the city glitterati, the Biography of Shri Din Dayal Gupta, Chairman Emeritus, Dollar Industries Limited, was launched amidst much fanfare. The book was launched by Shri Acharya Devrat, Hon'ble Governor of Gujarat

'A Million Dollar Smile' chronicles the journey of a young man with dreams in his eyes and a strong conviction in his beliefs who came to the city of joy from a small town of Manheru in Haryana way back in 1962 and started his hosiery business. Over 50 years, Dollar Industries under his leadership has created innumerable benchmarks in its field and graduated from being a hosiery to an apparel brand of international repute with their fibre to fashion methodology.

From a dream to the reality of creating a market-responsive, multi-brand company that continues to retain its leading position in its category, my life has largely evolved around Dollar Industries. However, there are other facets to it - the struggle, the learning lessons, the presence of human pillars who ensured that I don't crumble and fall on the way. This book touches upon all of it. At my age, I hope it will not only make for an interesting read but also serve as a reminder about how flexibility and openness to change is important as we carry on in life

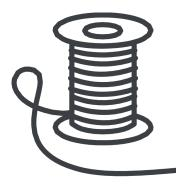
Mr. Dindayal Gupta

Chairman Emeritus & Founder

Agenda

1	About Dollar Industries	05-10
2	Quarterly Highlights	11-16
3	Operational Highlights	17-20
4	Growth Drivers	21-29
5	ESG	30-36
6	Financial Summary	37-41
7	Annexure	43-46





About Dollar Industries



A Leading Player in Branded Outerwear and Innerwear

Established in 1972, we have been able to solidify our presence as one of the leading players in the Indian hosiery space.

~210 million

Garment manufacturing capacity (pieces)

15 countries

Export presence

15%

04

Market share in the Indian hosiery space

Manufacturing units

2000+

Products across all segments of presence

1500+

Strong Pan-India dealer network

2300+

Total employees

900+


Presence across large format stores



DOLLAR

Mapping our Progress Over 50 Years





Started our journey as Bhawani Textiles, a proprietary firm, under the leadership of 1972-73 Shri Dindayal Gupta

2005 - 06

Roped in Bollywood actor Salman Khan as the brand ambassador of Dollar Club

2007-08

Rebranded ourselves as **Dollar Industries Limited**

2009-10 Roped in Bollywood actor Akshay Kumar as the brand ambassador of Dollar Bigboss

We established 80,000+ MBOs

innerwear brand in the Middle

East

2017-18

- Entered into a joint venture with Pepe Jeans Europe BV to manufacture premium range of men's innerwear and outerwear under the brand name 'Pepe Jeans

- Shares were listed
- London

on NSE

2022-23 women and innerwear for men

 Revamped our brand identity by introducing a new brand logo and

· Launched our new TVCs for men's and

Products featuring masks for men and

Launched a new range of Anti-Viral

architecture

women's sections

2020-21

- Opened a total of 14 EBO's
- · Launched Rainwear series under Dollar Protect
- Roped in Bollywood actor Saif Ali Khan as the Brand ambassador for Dollar Lehar

2016-17

- Secured 2% of overall revenues from Force NXT within a year of its launch
- Widened the reach of Missy and Bigboss Dollar range of products

2021-22

- First **EBO** launched in October 2021
- **G.O.A.T** Brands Pte enters as new partner in Pepe Jeans Innerfashion J.V
- Launched a complete bra range for women

2015-16

across India and emerged as the highest-selling Indian

2018-19

Shares were listed on BSE

2019-20

- Embarked on an election campaign #UngliUthanaFitHaiBoss
- Implemented Project Lakshya to increase reach and range in the market
- Shri Dindayal Gupta, Chairman Emeritus was conferred with WBHA "Hall of Fame" Award. 2020

Dollar Portfolio (1/2)


Big Boss | J-Class | Athleisure

Vests, Briefs, Trunks, Gym Vests,

Socks, Tank Tops, Crew Necks, Polos,

Henley, Bermudas, Capri, Track

Pants, Joggers



DOLLAR



Champion
T-shirts
Bermudas
Trousers
Socks

Missy | Athleisure

Leg Wears, Casual Wear, Brassiere, Camisoles, Panties, Socks, Kurti



s, Kurti

Lehar

Vests, Briefs, Trunks, Panties, Socks, Camisoles



DOLLAR





Ultra | Wintercare
Thermal V-necks


Thermal Trousers
Long Camisoles
Short Camisoles
Socks



Rainguard Raincoats Rainwear

Windcheaters Winter Jackets

Dollar Portfolio (2/2)













Jacket

Long Sleeve Thermal Tee



Activewear





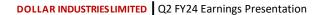












Management Commentary

We are happy to announce that the company achieved strong all-round growth in the quarter gone by. Operating income increased by 21.2% year-over-year (YoY) and 25.7% quarter-over-quarter (QoQ), reaching ₹ 4,125 million in Q2'FY24.

Gross profit grew 28.6% YoY to ₹ 1,346 million, as GP margin expanded by 189 bps to 32.6%, whereas Operating EBITDA grew sharply by 37.7% to ₹ 417 million. Operating EBITDA margin expanded by 121 bps YoY, crossing the 10% mark.

The company achieved PAT of ₹ 249 million, up 43.9% against the same quarter of the previous year, registering a PAT margin of 6.0%.

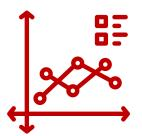
The company remains steadfast in its commitment towards continued growth and success of Project Lakshya, and we have added 22 distributors under this project in Q2 FY24. The contribution of Project Lakshya distributors stood at 25.4% in H1 FY24 up from 18.6% in FY23. We are confident that over 70% of our distributors will be covered under Project Lakshya by FY26 and this will go a long way in increasing our market share and improving margins.

Your company continues to witness strong demand and growing share of higher margin products, which should enable us to achieve the desired topline and bottom-line growth in the near future as well.

Binay Kumar Gupta | Vinod Kumar Gupta Dollar Industries Limited







Quarter Highlights





Key Highlights

Total volume saw a growth of 39.6% YoY in Q2'FY24

Operating Income increased by 21.2% YoY to INR 4,125 Mn in Q2'FY24

Increase in GP margin by 189 bps YoY to 32.6% in Q2FY24

Increase in EBITDA margin by 121 bps
YoY to 10.1% Q2FY24

Increase in PAT margin by 95 bps YoY to 6.0% in Q2FY24

No. of DFS dealers 309 & No. of EBOS 18 as on Q2'FY24

No. of Lakshya Distributors increased from 229 in FY23 to 271 in Q2FY24

Increase in Contribution of Lakshya
Distributors from 18.6% in FY23 to 25.4% in
H1'FY24

Cash Conversion Cycle improved to 147 days in Q2FY24 from 167 days in Q2FY23

Sales/Capital Employed improved to 1.61 in Q2FY24 from 1.52 in Q2FY23





Quarterly Highlights (1/2)

₹ Million

Particulars	Operating Income	Gross Profit	Operating EBITDA	Profit Before Tax	Profit After Tax	Cash Profit ¹
Q2 FY24	4,125	1,346	417	334	249	291
Growth (YOY)	21.2%	28.6%	37.7%	53.0%	43.9%	34.7%
Growth (QOQ)	25.7%	26.7%	54.0%	72.7%	71.2%	55.8%
Margin ² (%)		32.6%	10.1%	8.1%	6.0%	
Margin –YoY Expansion/(Contraction)		189 bps	121 bps	168 bps	95 bps	
Margin –QoQ Expansion/(Contraction)		27 bps	186 bps	221 bps	160 bps	
EPS/CEPS					4.38	5.14

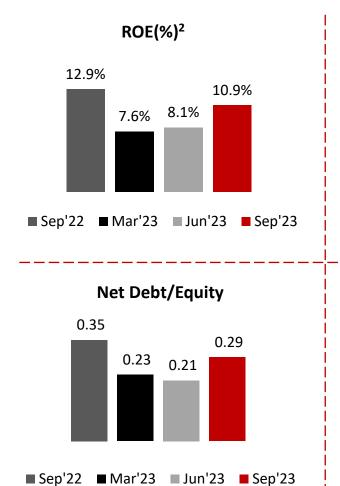
Note:

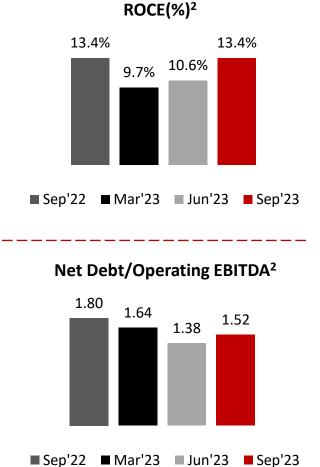
- 1. Cash Profit = PAT add Depreciation
- 2. Gross Profit & Op EBITDA Margins calculated on Operating Income
- 3. EPS figures are not annualized



Quarterly Highlights (2/2)

				₹ Million	
Particulars	30-Sep-22	31-Mar-23	30-Jun-23	30-Sep-23	
Net Worth	6,984	7,088	7,241	7,323	
Long Term Borrowings	3	1	1	1	
Short Term Borrowings	2,431	1,615	1,494	2,098	
Net Debt	2,431	1,614	1,492	2,096	
Net Current Assets ¹	5,145	5,087	5,065	5,078	
Net Fixed Assets	1,675	1,852	2,072	2,137	
Total Assets	11,351	10,735	11,013	11,951	
Total Asset Turnover	1.25	1.28	1.21	1.31	
Sales/Capital Employed	1.52	1.58	1.48	1.61	
Cash Conversion Cycle	167	159	159	147	



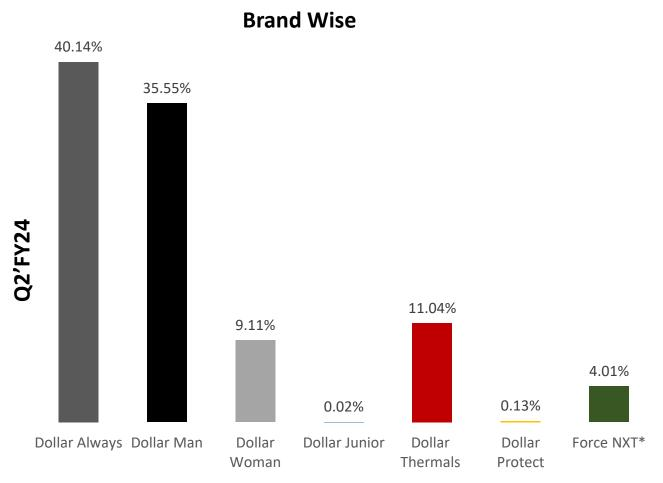


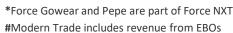
Note:

- 1. Net current assets excludes cash & cash equivalents
- 2. Profit figures are YTD annualized

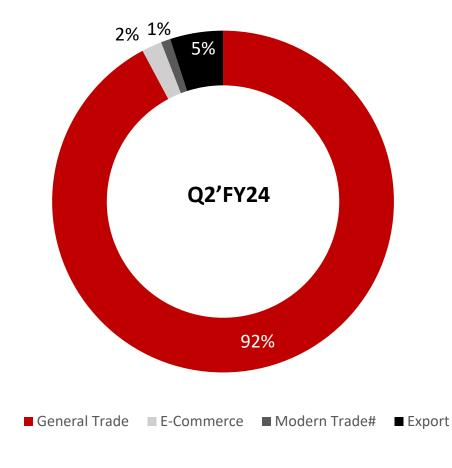


Revenue Contribution (1/2)



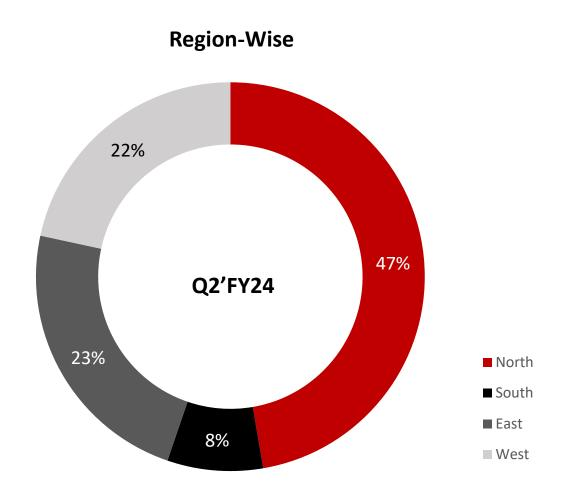


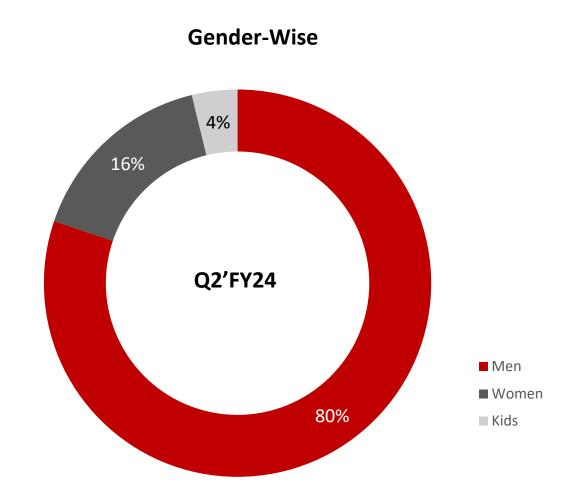






Revenue Contribution (2/2)











LEHAR

Masti Ki Leham

VEST | BRIEF | BOXER | PANTY | SOCKS



Operational Highlights



Edging Past Competition with Integrated Value Chain

2.5 Million

metres per month Captive elastic production capacity 400 tonnes

Average monthly output of Ne 20s to 40s single varn

0.3 Million

pieces per day Captive cutting capacity

300 tonnes

Monthly captive knitting capacity 400 tonnes

Monthly installed capacity of bleaching and dyeing





- Kolkata
- Ludhiana
- Tirupur
- Delhi



Our

Value

Chain

Knitting

Packaging



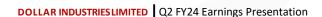
Procurement



Dyeing and bleaching



Spinning





Widening Footprint to Cater to Larger Population





Penetrating Countries Across the World

Export revenue in Q2'FY24

15
Countries

Rs. 208

Export revenue in FY26

30

Countries

11.0%





Where we export

1. UAE

5. Bahrain

9. Myanmar

13. Benin

2. Oman

6. Tanzania

10. Nigeria

14. Togo

3. Doha

7. Iraq

11. Sharjah

15. Dubai

4. Kuwait

8. Nepal

12. Bangladesh







MISSY

CHURIDAR I ANKLE LENGTH I KURTI PANT COTTON PANT I CAMISOLE I PANTY I SOCKS





Growth Drivers

Growth Drivers

Strategic priorities



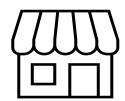
Leveraging new brand overhaul



Investing in digitisation



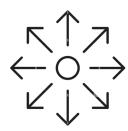
Growth through Project Lakshya



Growth through EBOs



Partnering for growth



Diversifying Portfolio in Adjacent Segments





Changing the Brand Architecture













Why?

To change the perception that Dollar is just a men's innerwear brand

9.3%

Share of non-men's innerwear revenue in FY23

11.0%

Share of non-men's innerwear revenue in FY26

What are we doing?

- 6 categories created MAN, WOMAN, JUNIOR, ALWAYS, THERMALS, PROTECT
- Akshay Kumar as our brand ambassador for Dollar man
- Signed Yami Gautam as our brand ambassador for Dollar Women
- Redesigned our logo to enhance connect with the consumers
- Roped in Saif Ali Khan for Dollar Always

Outcomes

- We have been able to significantly enhance our brand recall through our dedicated branding initiatives.
- We now addressee the needs of a huge consumer spectrum through differentiated price categories: premium, mass premium and economy
- We seamlessly connect with the millennials and cater to their needs



Integrating Digitalization to Increase Efficiencies

Why?

To integrate digitalization in our daily operations to increase efficiencies

What are we doing?

- Integrating Auto Replenishment System (ARS) and Distributor
 Management Systems (DMS) for our Lakshya distributors
- Implemented ARS at the supply chain level.
- Implementing an after-sales service app at the retail level and activity tracker for the sales team
- In process of transitioning from Oracle ERP to SAP
- Integrating automated tele calling for our tele-callers

Outcomes

- Transparent engagements with retailers
- Deeper insights about on-ground realities
- Increased productivity and efficiencies



Project Lakshya Updates

271Distributors added until Q2FY24

22Distributors added in Q2FY24

25.4%

Contribution % of Lakshya Distributors in H1FY24

What are we doing?

- Mapping retail network in area allocated to distributor
- Enrolling retailers into Project Lakshya
- Implementation of ARS and DMS at distributor level
- SOPs laid out for distributors leading to improved performance

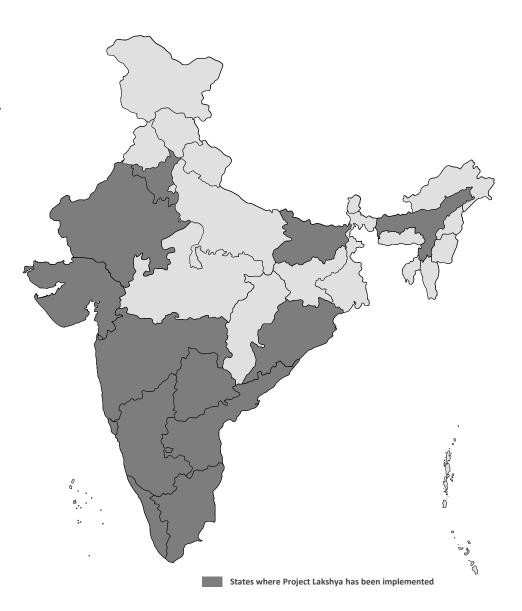
Why?

Reinvent the entire distribution model and transition from a push model to a replenishment-based model

leading to a Demand-Pull Environment

Outcomes

- Increased market penetration
- Increased primary sales and secondary sales
- Availability of last mile data from Retailer
- Distributor performance analysis
- Efficient Product Planning & Inventory Management
- Improved working capital for distributor





Pursing Growth Through EBO



We successfully forayed into the exclusive brand outlet (EBO) segment

Launched 18 EBOs, four each in Delhi & Punjab, two each in Haryana, Madhya Pradesh & Maharashtra, one each in Rajasthan, Gujarat, Uttar Pradesh & Odisha.

EBO set up under the FOFO model (Franchise-owned franchise-operated)

125Targeted EBOs by 2026



Strategic Partnership for Sustainable Growth







Joint Venture with G.O.A.T

- I. We entered into a 51-49 JV with G.O.A.T Brands Lab Pte for Pepe Jeans Inner fashion Pvt. Ltd.
- II. G.O.A.T Brands Lab Pte acquired 50% stake of Pepe and additional 2% non-voting equity
- III. Multi-brand distributor for men, women and kids' undergarments under athleisure, sportwear, lingerie, leisure wear, sleepwear, lounge wear made of natural fibres and MMF
- IV. Would undertake business operations in the regions of India, Sri Lanka, Bhutan, Nepal and Bangladesh

Expected outcomes

- Opportunity to widen our supply of finished goods directly to end consumers through D2C channels.
- II. Go for in-organic growth or brand acquisition.
- III. Set a foot mark in Super Premium brands



Diversifying Product Portfolio in Adjacent Segment





Dollar Protect, the ultimate rainwear line that combines elegance with unbeatable protection!

A wide range of raincoats for men, women and kids, made from premium fabric with additional leak-proof stitching of comprehensive waterproofing.

'Dollar Woman' celebrates the freedom of spirit every woman deserves with its newly launched lingerie line with a varied range of products like Everyday Bra, T-shirt Bra, Sports Bra, Beginners Bra, Strapless Bra, Sleep Bra, Nursing Bra.





Resulting in Transformational Changes

03

Perceived as a men's innerwear brand

Perceived as a brand for all "

 Active retailers per distributors 150-200 by

FY26

 Share of revenue from modern retail 8% by FY26


Replenishment-based sales model (ARS) leading to a **Demand-Pull** environment

Distributors under Project Lakshya ~70% by FY26

Distributors under channel

financing ~60% by FY26






High Margin Product 05 contribution to increase from 27% in FY23 to 33% by FY26

Rs. 20,000 Mn revenue

by FY26







ESG at Dollar Industries

Contributing Towards A Greener Future

Environment

Solar power

75 lakh units/year

Power generation capacity of the solar power plant in Tirupur

4 MW

Total power generation capacity commissioned in 2021

Wind power

70 lakh units

Total power generated annually

4.95 MW

Total power generation capacity of our four windmills

Zero liquid discharge

13.5 tonnes

Daily production capacity of our effluent treatment plant

1000 KL

Zero liquid discharge capacity with multiple evaporators

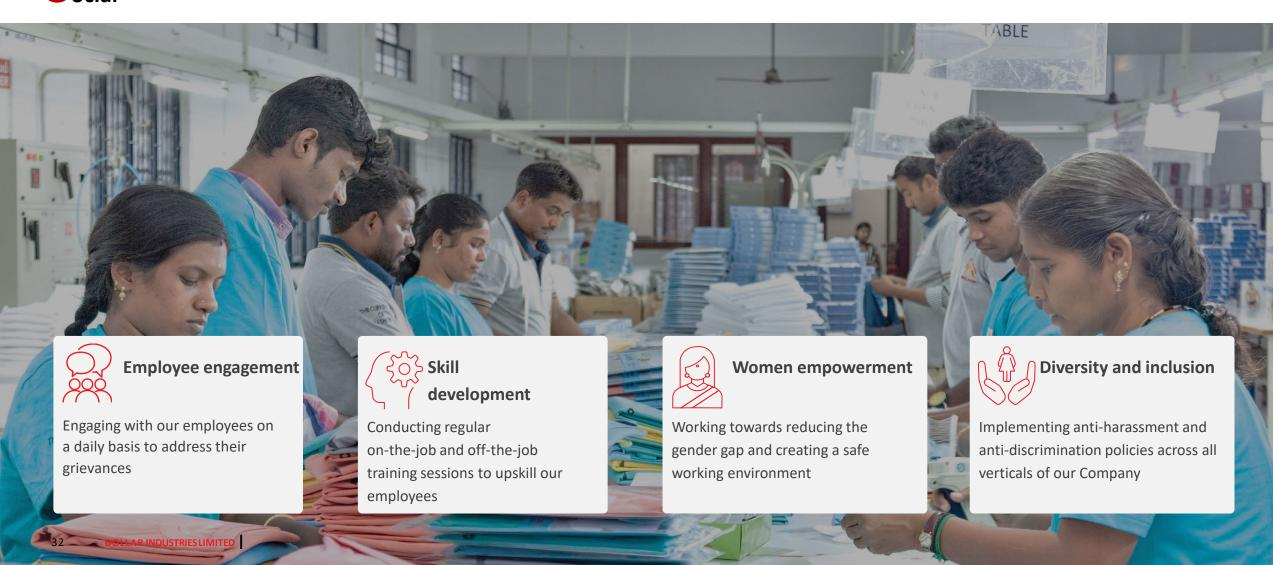






Empowering Our Biggest Asset

Social



Being A Responsible Corporate



Social









Donated ~Rs 147 lakhs to schools in UP, Rajasthan, Chhattisgarh and Odisha, to ensure underprivileged children have access to quality education Donated ~Rs 25 lakhs to cutting edge Cancer Care Centre in Tiruppur for upgradation of medical facilities and equipment

Installed water huts and kiosks across the states of Delhi NCR, Odisha, Rajasthan, Uttar Pradesh and Tamil Nadu, among others

Donated sanitary napkins to the underprivileged women residing in the slums of Kolkata and girl schools

Strengths that Drive



Governance



Diverse and experiencedBoard of Directors



75% members of the Audit
Committee consist of
Independent Directors



Promoters possess>3 decades of experience



All members of the Nomination & Remuneration Committee are Independent Directors





Independent Director account for 50%



We have one **Woman**Independent Director on our
Board

Guided by Experienced Directors



Mr. Vinod Kumar Gupta
Managing Director



Mr. Binay Kumar Gupta Managing Director



Mr. Krishan Kumar GuptaWhole-time Director



Mr. Bajrang Kumar Gupta
Whole-time Director



Mr. Gopal Krishnan SarankapaniWhole-time Director



Mr. Rajesh Kumar Bubna Independent Director



Mr. Binay Kumar Agarwal Independent Director



Mr. Sandip Kumar Kejriwal Independent Director



Mr. Srikumar Bandyopadhyay Independent Director



Mrs. Divya Newatia Independent Director

Supported by an Experienced Team



Mr. Ankit GuptaPresident, Marketing



Mr. Gaurav GuptaVice-president, Strategy



Mr. Aayush GuptaVice-president, Sales



Mr. Ajay Kumar Patodia Chief Financial Officer



Mr. Sanjay Srivastava General Manager – Sales



Mr. Lalit LohiaCompany Secretary



Mr. Shantanu Banerjee General Manager – Marcom and Branding



Mr. Vedpal Verma
General Manager –
Fabric Division



Ms. Aditi Ghosh

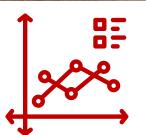
Deputy General Manager –

HR and Admin



Mr. Ratnesh Trivedi National Sales Manager – Lakshya





Financial Summary



Quarterly Profit & Loss

									₹ Million
Particulars	Q2 FY24	Q2 FY23	YoY Change	Q1 FY24 (QoQ Change	H1 FY24	H1 FY23	YoY Change	FY23
Operating Income	4,125	3,404	21.2%	3,282	25.7%	7,408	7,021	5.5%	13,938
Gross Profit	1,346	1,046	28.6%	1,062	26.7%	2,407	2,273	5.9%	4,130
Gross Profit (%)	32.6%	30.7%	189 bps	32.3%	27 bps	32.5%	32.4%	12 bps	29.6%
Operating EBITDA	417	303	37.7%	271	54.0%	688	675	1.9%	982
Operating EBITDA Margin (%)	10.1%	8.9%	121 bps	8.3%	186 bps	9.3%	9.6%	(33 bps)	7.0%
Other Income	5	4	34.9%	7	(20.5%)	12	29	(59.4%)	47
Finance Cost	39	39	1.0%	35	12.0%	74	68	7.6%	142
Depreciation	43	43	(1.8%)	42	2.2%	84	86	(1.7%)	176
PBT	334	218	53.0%	193	72.7%	528	535	(1.3%)	656
PAT	249	173	43.9%	145	71.2%	394	443	(11.0%)	525
PAT Margin (%)	6.0%	5.1%	95 bps	4.4%	160 bps	5.3%	6.3%	(97 bps)	3.8%
EPS (₹)	4.38	3.05	43.9%	2.56	71.2%	6.95	7.80	(11.0%)	9.26

^{1.} Previous Years' numbers are strictly not comparable due to inclusion of a subsidiary in this Financial Year

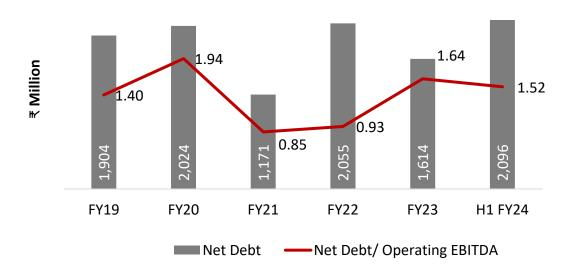
^{2.} EPS figures are not YTD annualized

Focus on Shareholder Value Creation



FY19 FY20 FY21 FY22 FY23 Dividend including Dividend Tax — Dividend Payout %

Net Debt and Net Debt/Operating EBITDA

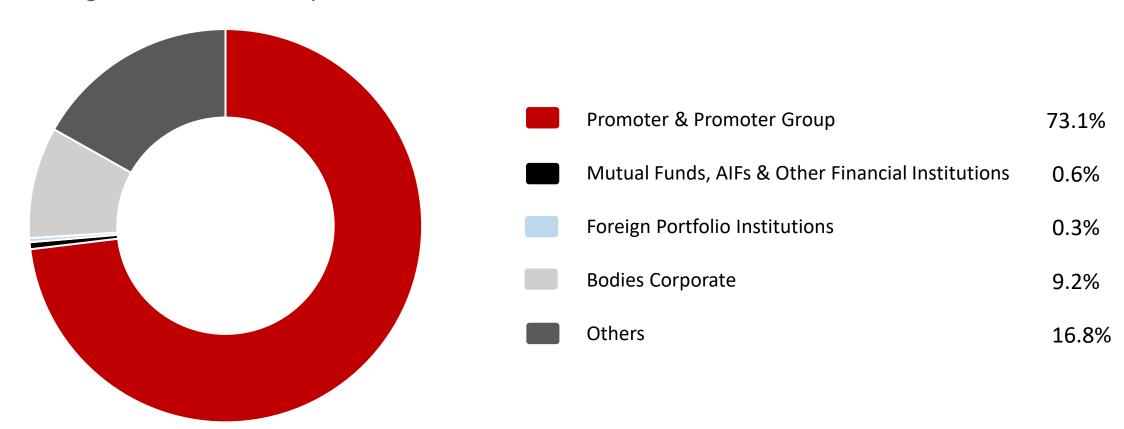


- ✓ Consistent dividend payout
- ✓ Net Debt / Operating EBITDA reduced from peak of 1.94 in FY 20 to 1.52 in H1'FY24
- ✓ Company judiciously allocating its capital to balance between dividend payout and investment for growth



Shareholding Summary

Shareholding Pattern as on 30th Sep'23





Why Dollar?



Integrated operations

Integrated value chain



Wide reach

Channel expansion & Omni Channel strategy



Multi-brand portfolio covering wider user base

Increasing share of non-male users



Favourable financial positioning

Continuously strengthening financials

Thank You



Chief Financial Officer

Ajay Kumar Patodia

Email: cfo@dollarglobal.in

Website: www.dollarglobal.in

Tel: +91-33-2288 4064



Investor Relations Advisor

Sanjeev Sancheti

Email: ss@uirtus.in

Website: www.uirtus.in

Phone No.: +91 9836244222



Annexure



Ethos

Vision, Mission and Values



Our Vision

Dollar in everyone's lives.

Medium-term vision: We aspire to metamorphise the Company into an aspirational brand by offering premium and super premium products

Long-term vision: To emerge as a complete brand and distribution company present across multiple categories of fashion wear – from garments to innerwear.



Our Mission

- To emerge as India's leading and most-loved innerwear brand
- To make fashionable yet affordable outerwear and innerwear
- To provide our customers with a higher standard of apparel
- To reach out to customers conveniently (modern trade and e-commerce)
- To outperform industry standards in terms of quality of earnings
- To enhance the lives of people centred around Dollar
- To achieve high governance standards



Core Values

- Insights and constant innovation are a way for Dollar. We also add value to the Dollar experience so as to keep it more vibrant and relevant
- The benchmark for Dollar's success is customer satisfaction.
- Dollar delights its customers through a range of products that not only deliver comfort, but are constantly upgraded to keep the styling in line with the latest trends
- Business integrity is the way of life at Dollar. The Company is proud to stand by integrity and transparency in all its dealings and ensures adherence to highest standards of business ethics
- At Dollar, we value time and its optimum utilisation for timely decision making.

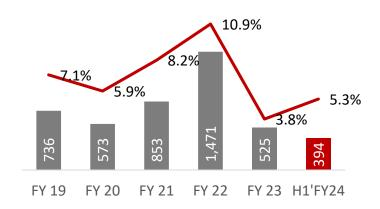


Performance Track Record

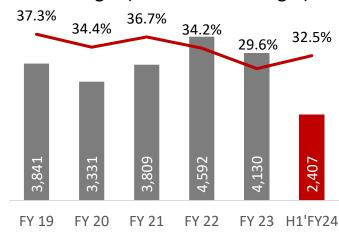
Operating Income (INR Mn)



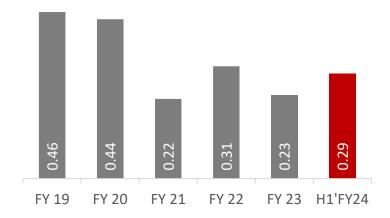
PAT (INR Mn & % Margin)



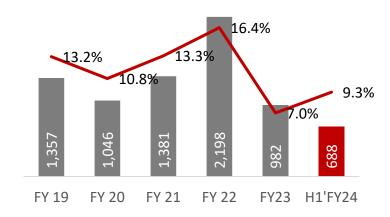
Gross Margin (INR Mn & % Margin)



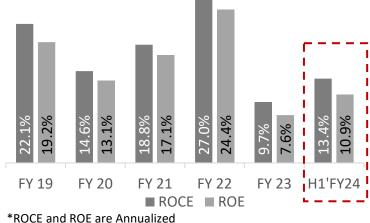
Net Debt – Equity Ratio



Operating EBITDA (INR Mn & % Margin)



ROCE* & ROE*





Improving Our Capabilities for Higher Profitability

Capacity expansions

Co Se

Integrated warehouse

Investments towards an integrated warehouse in West Bengal

Advantages:

- Improved operational efficiencies
- Cost savings on rent and overheads of multiple warehouses
- Significant reduction of waste and damage
- Better controls over inventory, productivity, quality and efficiency
- Catalyzing Project Lakshya distribution expansion and related ERP initiatives

Commissioned in Sept'23

Expansion of spinning capacity

Increasing our spinning capacity from 22,000 spindles to 42,000 spindles

Advantages:

- Mitigation of irregular supply of yarn through increased production
- Maintaining quality of yarn
- Ensuring no stock outs within the company or with dealers and distributors
- Enabling us to provide quality products at reasonable prices
- Increase of in-house yarn capacity from 400 TPM to 600-700 TPM

Rs.65 crore

Envisaged investments

FY 2023-2024

Expected commissioning

Increase in Solar Power Capacity

Increasing our Solar Power Capacity from 6 MW to 12 MW

Advantages:

- Reduction in operational Cost
- Low dependence on Non-Renewable Energy.
- Reducing carbon footprints and promoting responsible manufacturing process.
- Capacity to generate 1 crore unit yearly.

Rs.35 crore

Envisaged investments

FY 2024-2025

Expected commissioning