

JKTIL:SECTL:SE:2021

Date: 29th October 2021

National Stock Exchange of India Ltd.

Exchange Plaza, C-1, Block G.

Bandra -Kurla Complex,

BSE Ltd.

Phiroze Jeejeebhoy Towers.

Dalal Street,

Mumbai-400 001.

Through: BSE Listing Centre

Scrip Code: 530007

Bandra (E), Mumbai -400 051.

Through: NEAPS

Scrip Code: JKTYRE

Dear Sir,

Re. Earnings Presentation - Q2 FY 2022

Further to our letter dated 28th October 2021 re. Intimation of Schedule of Conference Call, pursuant to Regulation 30 of the SEBI (Listing Obligations and Disclosure Requirements) Regulations, 2015, we are enclosing herewith Earnings Presentation Q2 FY 2022.

The presentation is also being posted on the website of the Company at www.jktyre.com

Thanking you,

Yours faithfully, For JK Tyre & Industries Ltd.

(PK Rustagi)
Vice President (Legal) & Company Secretary

Encl: As Above







SUSTAINABILITY IN MOBILITY

EARNINGS PRESENTATION

Q2 FY2022





- **Business Overview**
- Q2FY22 & H1FY22 Performance Review
- **3** Growth Strategy
- 4 Sustainability



JK Tyre at a Glance





Years of experience in tyre manufacturing



25th Ranked top tyre company in the world



12 manufacturing facilities



450+ Total number of SKU's



100+ **Countries of Operations** around the world





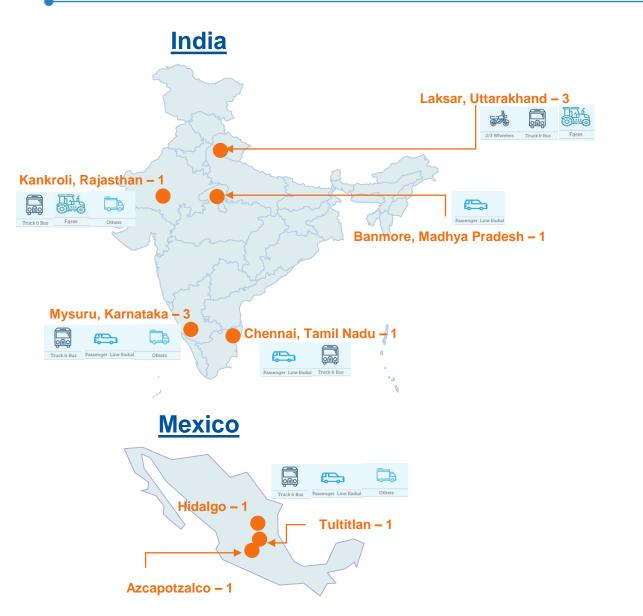


Innovation at JK Tyre

- ❖ Pioneer of radial technology in India and No. 1 in Truck/Bus Radial (TBR) manufacturer
- State-of-the-art Centralized Tech Centre at Mysore "Raghupati Singhania Centre of Excellence (RPSCOE)"
- 1st company in India with OE fitment of tubeless passenger radials. Also, 1st in India to launch high performance H, V and Z-rated passenger radial tyres
- ❖ Acquired smart tyre technology start-up to revolutionise Indian tyre market - First in India to launch Tyre Pressure Monitoring System (TPMS) based on sensor technology
- Globally among the top 3 in lowest energy consumption

Global Manufacturing Platforms

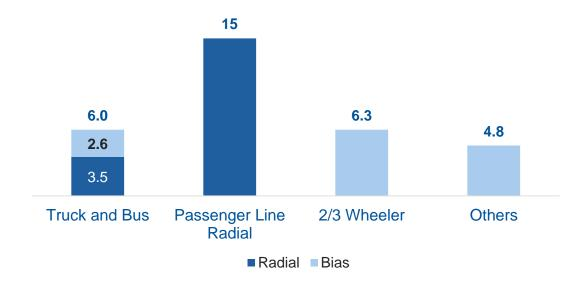




12 Manufacturing Facilities with Annual Production Capacity of 5,75,000 Metric Tonnes (~32 million tyres)

	Installed Capacity (MT)	Utilization Q2FY22
Consolidated	5,75,000	85%

Annual Capacity by Product Line – Volumes in Million



Digital Marketing Initiatives



- 1 Consistent Social Media Presence
- 2 Content Oriented Digital Marketing
- 3 Google My Business & Always-On-Search
- 4 E-Commerce Associations
 with Leading Platforms:
 CarDekho & TyrePlex
 - Lead Generation
 - Re-Targeting

Social Media



No.1 Tyre Brand at Social Media in terms of Followers at Facebook & Instagram

Content Marketing



Tyre Industry Highest no. of views at YouTube 77Mn+ for You Tube Campaign

Google My Business



600+ Brand Shops listed at Google My Business and being optimized to have better visibility at Google Search

E-Commerce



To give our customers an alternate touch point to explore and buy JK Tyre

Lead Gen. & Re-Targeting





For Lead Generation & Retargeting the prospective customers looking for Tyre at Google





Leader in Digital Transformation, Motorsports & Digital PR, Best campaign in Automotive category 'Zindagi ke Pahiye' & Campaign of the Year by World Digital Marketing Congress

Extensive Distribution Network



Extensive Distribution Network

India Distribution Network

- ❖ 6,000+ Dealers
- 500 Distributors
- Tie up with 870 Fleet Operators
- Tie up with 3 Oil Marketing Companies
- 140 Sales, Service and Stocking Points
- 20 Regional Offices



59 JK Tyres Truck Wheels

Fully equipped Tyre service centre offering Total Tyre Solutions



421 JK Tyre Steel Wheels

Exclusive passenger car tyre retailing



205 Xpress Wheels

Catering to small towns & semi urban markets



50 JK Re-tread centres

Value added services such as retreading

Mexico Distribution Network

- 97 Dealers
- Network of 144 third party dealers/distributors
- Network of 34 Distributors for Exports

Other Geographies Network

- 76 Distributors in Middle East and South East Asia
- 61 Distributors in Africa
- 60 Distributors in North and Latin America

Expanding Footprint in India

Aggressive Network Expansion in FY21 & H1FY22

- Added 550+ dealers in H1FY22
- Tie up with Amazon online & ITC e-Choupal for rural connect
- Tie Up with Auto Portals for door-step delivery / fitment (Car Dekho | TyrePlex)

Leadership Team







Anshuman Singhania Managing Director



Arun K. Bajoria Director & President



A. K. Kinra Financial Advisor



Sanjeev Aggarwal CFO



V. K. Misra Technical Director



ED - JK TORNEL



Dr. R. Mukhopadhyay Director (R&D)



A. K. Makkar Manufacturing Director



Srinivasu Allaphan Marketing Director



Ashish Pandey VP-Materials



Bharat Aggarwal Head - International Trade



H. C. Prasad VP - CAVENDISH

Strong R&D Capabilities



Technology – Global Tech Centre (RPSCOE):

- Centralized Tech Center in Mysore, Karnataka with more than 200 R&D and Technology Scientist and Engineers in following facilities: HASETRI - Asia's first and India's foremost highly versatile and State-of-the-art Tyre / Elastomer Institute and JK Tyre Tech Centre
- R&D efforts focused in the field of advanced materials, alternate materials, nanotechnology, process and product simulations, predictive technology, advanced tyre mechanics, etc.
- India's Biggest Anechoic chamber for Noise and Vibration Analysis capable to test all tyres including truck tyres.
- Green Technology Eco-range of tyres for cars, buses and two wheelers with ultra low rolling resistance.



R&D activities aimed at offering technologically advanced products to gain higher market share and enhanced profitability

Innovative Products Gaining Traction



TBR - JUH XF & JDH XF

- ✓ Fuel Saver Technology Design
- ✓ Low RRC & Low Noise
- ✓ High Mileage



PCR – UX Royale

- ✓ 5 Rib Asymmetric Design
- ✓ Stable Shoulder Tread Blocks
- ✓ Variable Draft Groove Technology



PCR – Levitas (UHP)

- ✓ Short Braking Distance
- ✓ High cornering stability
- ✓ Better Traction & Ride Comforts



2 wheeler - Blaze

- ✓ High Speed Stability
- ✓ Ride Comfort & Smooth Cornering
- ✓ High Mileage & Better traction



PCR – Taximax – 1Lac km. tyre

- ✓ Very High Mileage & Durability
- Superior Grip & Braking
- Unique Design for Low Noise



Farm - Shresth

- ✓ Step Lug Design & Superior Tread
- Superior Dimensions & aesthetics
- ✓ High Load Caring Capacity & Control

Product Portfolio Differentiation



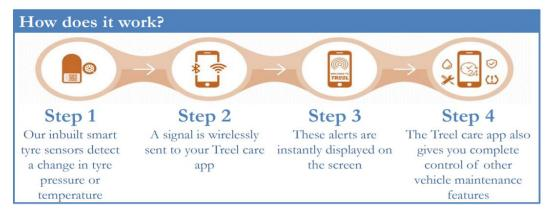
Smart Tyres

Recently acquired smart tyre technology start-up to revolutionize Indian tyre market – First in India to launch Tyre Pressure Monitoring System (TPMS) based on sensor technology

Key Features and Benefits

- Reduces fuel bills by increasing fuel efficiency
- Reduces breakdowns
- Enhances tyre life
- Enables real time mobile application based alerts for inflation & temperature breeches
- Offers real time asset tracking to avoid tyre theft






Green Tyres

"Green tyre" technology increases fuel efficiency thereby conserving natural resources

Key Characteristics:

- Use eco-friendly materials leading to reduced emissions and increased tyre life-cycle
- Offer reduced rolling resistance (RRC) of up to 40% - today we have one of the lowest rolling resistance Tyre in supply
- No compromise in safety globally benchmarked and certified by European test agency (ECE R117)





Key Customers



Passenger Car





TATA MOTORS









Tractor

















Truck & Bus

TATA MOTORS






ASHOK LEYLAND















OTR









TATA HITACHI

Reliable solutions







2 Wheeler



2 Wheeler - Electric
















Gaining OEM footprint and volumes across segments















Key Marketing Initiatives



#FutureOfDriving I JK Smart Tyre

(The Future of Driving is here)



Zindagi Ke Pahiye - Youtube Campaign

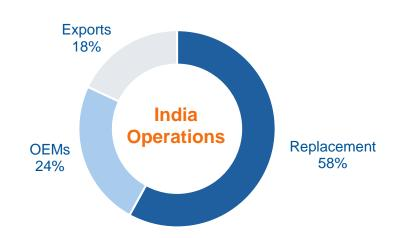
(Record hits of over 80 Million – Highest in Tyre Industry)

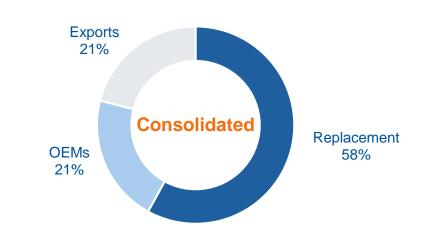


Revenue Segmentation : End User Market

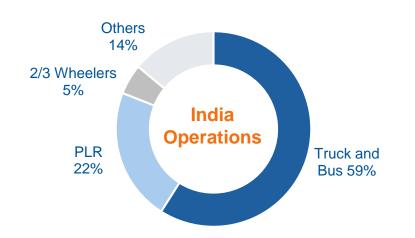


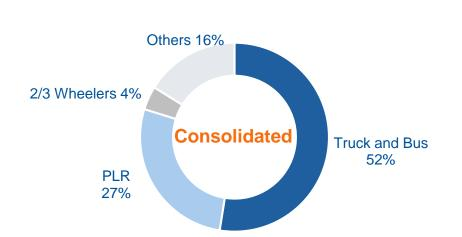
Revenue Mix by Market – Q2FY22





Revenue Mix by Product Line – Q2FY22







- 1 Business Overview
- Q2FY22 & H1FY22 Performance Review
- **3** Growth Strategy
- 4 Sustainability



Q2FY22 Financial Performance Highlights



	Consolidated		Standalone			
(Rs. Crore)	Q2 FY22	Q1 FY22	Q2 FY21	Q2 FY22	Q1 FY22	Q2 FY21
Turnover	2,998	2,618	2,286	2028	1734	1482
EBITDA	303	289	367	201	188	228
Margin	10.1%	11.1%	16.0%	9.9%	10.9%	15.4%
PBDT (Cash Profit)	197	182	243	143	130	154
PBT	102	75	167	84	69	102
PAT	65	44	110	54	45	69
Margin	2.2%	1.7%	4.8%	2.7%	2.6%	4.6%
EPS (Rs)	2.70	1.88	4.26	2.21	1.81	2.79

H1FY22 Financial Performance Highlights



	Consolidated			
(Rs. Crore)	H1 FY22	H1 FY21	% change	
Turnover	5,616	3,425	64%	
EBITDA Margin	593 10.6%	370 10.8%	60% (20) bps	
PBDT (Cash Profit)	378	116	225%	
PBT	176	(89)		
PAT	109	(94)		
Margin	1.9%	NA		
EPS (Rs)	4.58	(3.81)		

Standalone				
H1 FY22	H1 FY21	% change		
3,762	2,283	65%		
390 10.4%	259 11.3%	50% (90) bps		
273	105	161%		
153	(11)			
99 2.6%	(6) <i>NA</i>			
4.02	(0.24)			

H1 FY2022 Performance Highlights (Consolidated)



Improved performance in H1FY2022





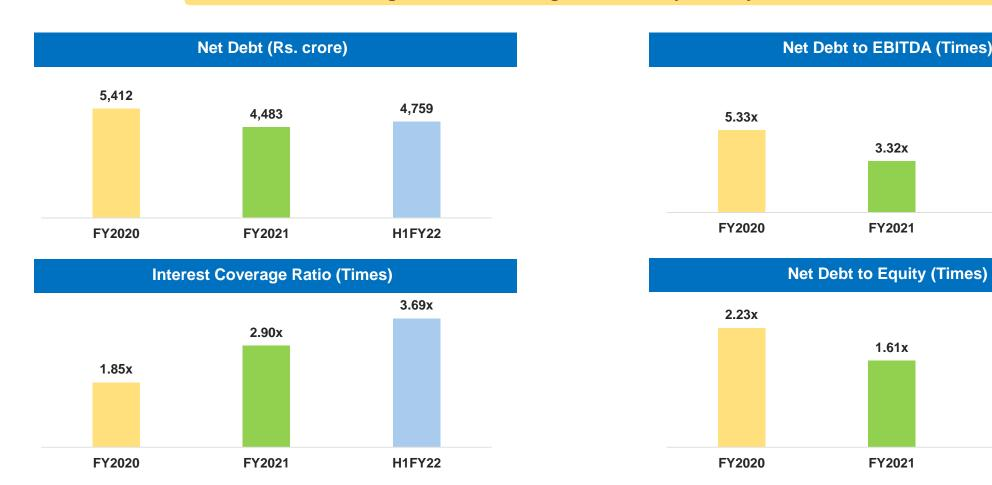
3.03x

H1FY22

1.74x

H1FY22

Target to reduce Long term Debt by 40% by FY2024



• Higher net debt is due to increased working capital requirement to operate at higher level of operations

^{*} EBDITA and Interest cost considered on TTM basis for calculation of above ratios.



- 1 Business Overview
- Q2FY22 & H1FY22 Performance Review
- **Growth Strategy**
- 4 Sustainability



Strategic Priorities



Management remains fully committed to implement its strategy to further expand its market presence and gain market share

Strengthen Market Position across Segments

- 1. Focus on increasing volumes across all product segment in replacement and export segment
- 2. Expanding distribution channel through exclusive brand shops across PAN India to gain market share
- 3. Extensive use of digital & A I tools

Increase Global **Business** Share

- 1. Launching eco range of products for cars and buses (Evehicle) fitted with ultra low rolling resistance tyres in domestic and export marketspace
- 2. Enhancing geographical reach in Europe, Australia and South Africa with wide product range

Deleverage **Balance Sheet**

- 1. Net debt reduction of around Rs.929 crores in FY2021
- 2. Scheduled repayments - 40% debt reduction by FY24.
- 3. Accelerated reduction in borrowings through improved profitability

Maximizing Benefits of CIL Acquisition

- 1. Turnaround performance and contributed Rs.398 crores to profitability in FY2021
- 2. Substantial enhanced capacity across all product segments

Product Portfolio Premiumization

- 1. Technologically advanced and ecofriendly tyres in line with market requirements
- 2. Dedicated domain experts for OHT/2W tyres to handle export markets



- **1** Business Overview
- Q2FY22 & H1FY22 Performance Review
- **3** Growth Strategy
- 4 Sustainability





We strengthened our ESG initiatives around 5P's sustainability platform









































^{*} Conceptualized by JK Tyre



Sustainability initiatives & practices leading to resource conservation and manufacturing excellence

Research & Development Led

- Usage of Bio sourced materials
- Higher usage of recycled material

Product Development Led

- Continuous improvement in RRC (Rolling Resistance Coefficient)
- Continuous improvement in tyre dynamics, life and performance

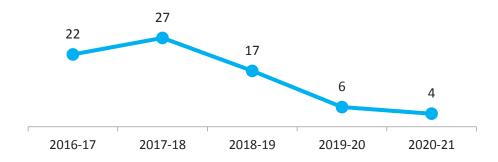
Manufacturing Led

- All plants in India awarded with "Sword of Honour" by British Safety of Council, UK for highest safety standards.
- GHG Emission Reduction in Carbon footprints
- Energy Conservation Global benchmark
- Material Conservation Process waste reduction
- Raw water usage Global benchmark
- Plantation and Alternate Fuel eCO2 sequestration & Green Coal (Bamboo & Biomass)
- Manpower Productivity Improved MDPT
- Zero Waste to landfill
- Single Use Plastic free

Sustainability – Environment

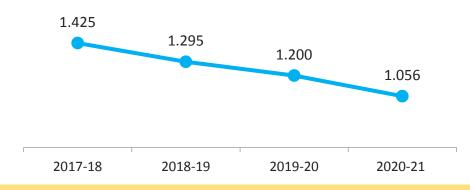


Safety – Reportable Incident (Nos.)



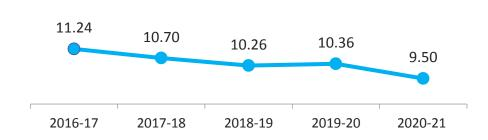
All Plants awarded with "Sword of Honour" by British Safety Council, UK

Green House Gas (GHG) Emission – Eq. CO₂ / MT



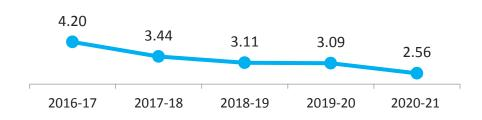
Reducing GHG Emission every year

Energy Consumption (GJ / Tonne)



World's Lowest energy consumption per ton of finish product, amongst top 3 globally

Raw Water Consumption – KL / Tonne

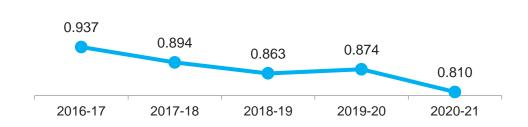


The Lowest Specific Raw Water Consumption Globally

Sustainability – Operational Efficiencies

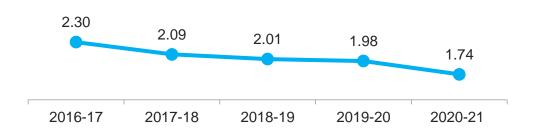


Specific Power Consumption – Kwh / Kg



Reducing Power Consumption trend every year

Specific Steam Consumption (Kg / Kg)



Achieved the best consumption level in FY21

Recognitions to our efforts



"Asian Manufacturing Leadership Award for Best in class Green Manufacturing"



"Energy Management Award for exemplary implementation of ISO 50001 Energy Management System Standard by Clean Energy Ministerial"



" National Water Award for Excellence in Energy and Water Management by CII "

Source: Internal Estimates

Corporate Social Responsibility (CSR)



Livelihood Enhancement

More than 1 lac people benefitted through our projects, viz., skill building, SHGs, agricultural & livestock development etc.

Education

Adult literacy programs in remote villages (over 50,000 beneficiaries), Mysuru prisoners (over 6,000), Adoption of three ITI's (over 5000 students benefitted), road safety awareness campaigns etc.

Lakshmipat Singhania School in Jaykaygram, Rajasthan (more than 6,000 students in last one decade)

Healthcare & Sanitation

HIV/ AIDS prevention programs, reproductive and child health care program "Parivartan", health camps & eye Camps, toilets construction under Swachh Bharat Mission.

PSRI Hospital & Research Institute (Multi-speciality state-of-the-art hospital in New Delhi)

Water Conservation & Environment

Construction / De-siltation of water tanks (Benefited >1 Lac farmers) & farm ponds, field bunding and plantation

COVID Management

Donated oxygen plant, oxygen concentrators, hospital beds, medicines, masks, PPE kits, sanitizers, food packets to hospitals, health centers, poor and needy people.

More than 10 Lac people have been benefitted through our CSR Initiatives.

Disclaimer



This presentation has been prepared by JK Tyre & Industries Limited (the "Company" or "JK Tyres") solely for information purposes without any regard to any specific objectives, financial situations or informational needs of any particular person. This presentation may not be copied, distributed or disseminated, directly or indirectly, in any manner. By reviewing this presentation, you agree to be bound by the trailing restrictions regarding the information disclosed in these materials.

This presentation contains statements that constitute forward-looking statements. These statements include descriptions regarding the intent, belief or current expectations of the management with respect to the results of operations and financial condition of the Company. These statements can be recognized by the use of words such as "expects," "plans," "will," "estimates," or other words of similar meaning. Such forward-looking statements are not guarantees of future performance and involve risks and uncertainties, and actual results may differ from those in such forward-looking statements, as a result of various factors and assumptions which the Company believes to be reasonable in light of its operating experience in recent years. The risks and uncertainties relating to these statements include, but not limited to, risks and uncertainties, regarding fluctuations in earnings, our ability to manage growth, competition, our ability to manage our international operations, government policies, regulations etc. The Company does not undertake any obligation to revise or update any forward-looking statement that may be made from time to time by or on behalf of the Company. Given these risks, uncertainties and other factors, viewers of this presentation are cautioned not to place undue reliance on these forward-looking statements.

No representation, warranty, guarantee or undertaking, express or implied, is or will be made as to, and no reliance should be placed on, the accuracy, completeness, correctness or fairness of the information, estimates, projections and opinions contained in this presentation. Potential investors must make their own assessment of the relevance, accuracy and adequacy of the information contained in this presentation and must make such independent investigation as they may consider necessary or appropriate for such purpose. Such information and opinions are in all events not current after the date of this presentation. Further, past performance is not necessarily indicative of future results. Any opinions expressed in this presentation or the contents of this presentation are subject to change without notice. This presentation should not be construed as legal, tax, investment or any other advice.

None of the Company, any placement agent, promoter or any other persons that may participate in the offering of any securities of the Company shall have any responsibility or liability whatsoever for any loss howsoever arising from this presentation or its contents or otherwise arising in connection therewith.

This presentation and its contents are confidential, and is/are only meant for consumption of its recipient, and should not be distributed, published or reproduced, in whole or part, or disclosed by recipients directly or indirectly to any other person.

This presentation does not constitute or form part of and should not be construed as, directly or indirectly, any offer or invitation or inducement to sell or issue, or any solicitation of any offer to purchase or subscribe for, any securities of the Company by any person in any jurisdiction, including in India, the United States, Australia, Canada or Japan, nor shall it or any part of it or the fact of its distribution form the basis of, or be relied on in connection with, any investment decision or any contract or commitment therefore.

Securities of the Company may not be offered or sold in the United States absent registration or an applicable exemption from registration under the United States Securities Act of 1933, as amended.

This presentation is not a prospectus, a statement in lieu of a prospectus, an offering circular, an advertisement or an offer document under the Companies Act, 2013, the Securities and Exchange Board of India (Issue of Capital and Disclosure Requirements) Regulations, 2009, as amended, or any other applicable law in India, or under any applicable law of any other Country.

For further information, please contact:

Sanjay Sharma JK Tyre & Industries Ltd. + 91 11 66001122 sanjaysharma@jkmail.com Sanjeev Aggarwal, CFO
JK Tyre & Industries Ltd.
+91 11 66001122
sanjeev.aggarwal@jkmail.com



JK TYRE & INDUSTRIES LTD.

HEAD OFFICE

3, Bahadur Shah Zafar Marg, New Delhi – 110 002 T: +91-11-66001112 • F: +91-11-23322059

REGISTERED OFFICE AND WORKS

Jaykaygram, PO-Tyre Factory Kankroli – 313 342, Rajasthan T: 02952-302400/330011 • F: 02952-232018 CIN:L67120RJ1951PLC045966

www.jktyre.com