

March 14, 2022

**BSE Limited** 

P. J. Towers Dalal Street, Mumbai - 400 001 **National Stock Exchange of India Limited** 

Exchange Plaza Bandra Kurla Complex Bandra (E), Mumbai - 400 051

Dear Sirs,

**Sub.: Intimation of Investor/ Analyst Meeting** 

Pursuant to the provisions of Regulation 30 of the Securities and Exchange Board of India (Listing Obligations and Disclosure Requirements) Regulations, 2015, we would like to inform you that the management of the Company shall be meeting Theleme Partners on March 15, 2022. The schedule may undergo change due to exigencies on the part of Investor/ Analyst/ Company.

We also enclose the presentation to be used during the Virtual Meet.

This is for your information and record.

Thanking you,

Yours faithfully, For Jubilant Pharmova Limited

Rajiv Shah Company Secretary

Encl.: as above

#### **A Jubilant Bhartia Company**



Jubilant Pharmova Limited 1-A, Sector 16-A, Noida-201 301, UP, India Tel: +91 120 4361000 Fax: +91 120 4234895-96 www.jubilantpharmova.com Regd Office: Bhartiagram, Gajraula Distt. Amroha - 244 223 UP, India

CIN: L24116UP1978PLC004624



Investor Presentation February 2022



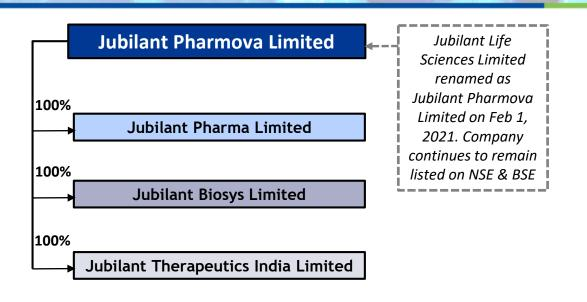
# **Disclaimer**

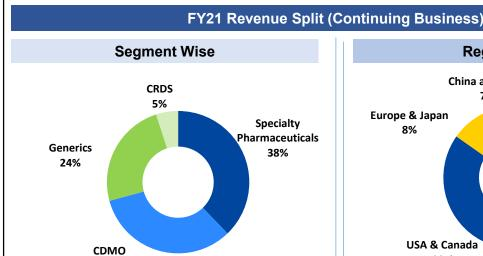


Statements in this document relating to future status, events, or circumstances, including but not limited to statements about plans and objectives, the progress and results of research and development, potential product characteristics and uses, product sales potential and target dates for product launch are forward looking statements based on estimates and the anticipated effects of future events on current and developing circumstances. Such statements are subject to numerous risks and uncertainties and are not necessarily predictive of future results. Actual results may differ materially from those anticipated in the forward-looking statements. Jubilant Pharmova may, from time to time, make additional written and oral forward looking statements, including statements contained in the company's filings with the regulatory bodies and our reports to shareholders. The company assumes no obligation to update forward-looking statements to reflect actual results, changed assumptions or other factors.

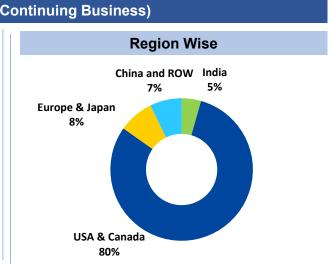
## **Jubilant Pharmova Limited – Overview**







33%



#### **Business Structure**

Jubilant Pharma (Pharmaceuticals)

#### **Specialty Pharmaceuticals**

- ✓ Radiopharma
- ✓ Allergy Immunotherapy

#### **CDMO**

- ✓ CMO of Sterile Injectable and Non Sterile Products
- Active Pharmaceutical Ingredients

#### **Generics**

✓ Dosage Formulations

#### **Jubilant Biosys**

Contract Research and Development Services

#### Jubilant Therapeutics

Proprietary Novel Drugs

#### **Key Highlights**

- > US\$ 820 million integrated global pharmaceuticals, and contract research company
- Strong position in Specialty Pharmaceuticals radiopharmaceuticals, allergy immunotherapy and CMO of Sterile Injectables & Non-Sterile products
- One of the leading India based Contract research and development companies
- Proprietary business has strong portfolio of programs in the areas of oncology and auto immune disorders
- 6 manufacturing facilities that cater to all the regulated market including USA, Europe and other geographies. Jubilant Biosys Limited provides contract research and development services through 2 world class research centers in Bangalore and Noida in India.
- Employs ~6,100 people globally, including over 2,300 in North America

# **Jubilant Pharmova – Business Snapshot**



#### **Pharmaceuticals**

# Radio

pharma

#### **Specialty Pharmaceuticals**

- #3 radiopharmaceutical manufacturer in the US
- Manufacturing facility based in Montreal Canada
- # 2 commercial radiopharmacy network in the US with 48 radiopharmacies spread across 22 states in the US
- Allergy Immunotherapy
- > #2 player in the allergenic extract market in the US
- Sole supplier of venom in the US
- Manufacturing facility at Spokane, Washington, USA

# СМО

#### **CDMO**

- Fully integrated leading contract manufacturer
- Integrated with Radiopharma business as supplier of cold kits
- Manufacturing facilities in Spokane, US and Montreal, Canada

2

API

- Manufacturing facility at Nanjangud, India
- ~60% of API sales are to regulated markets
- Leading market share in key products in the US

### 1 Dosage Formulations

#### **Generics**

- Manufacturing facilities at Roorkee, India and Salisbury, US
- Market leadership in select key products in the US
- Vertical integration into API business

### **Contract Research and Development Services**

- > Fully integrated Drug Discovery services provider
- ➤ Facilities in Noida and Bangalore
- > Provides Drug Discovery services to global innovators with focus on US, EU and Japan.

#### **Proprietary Novel Drugs**

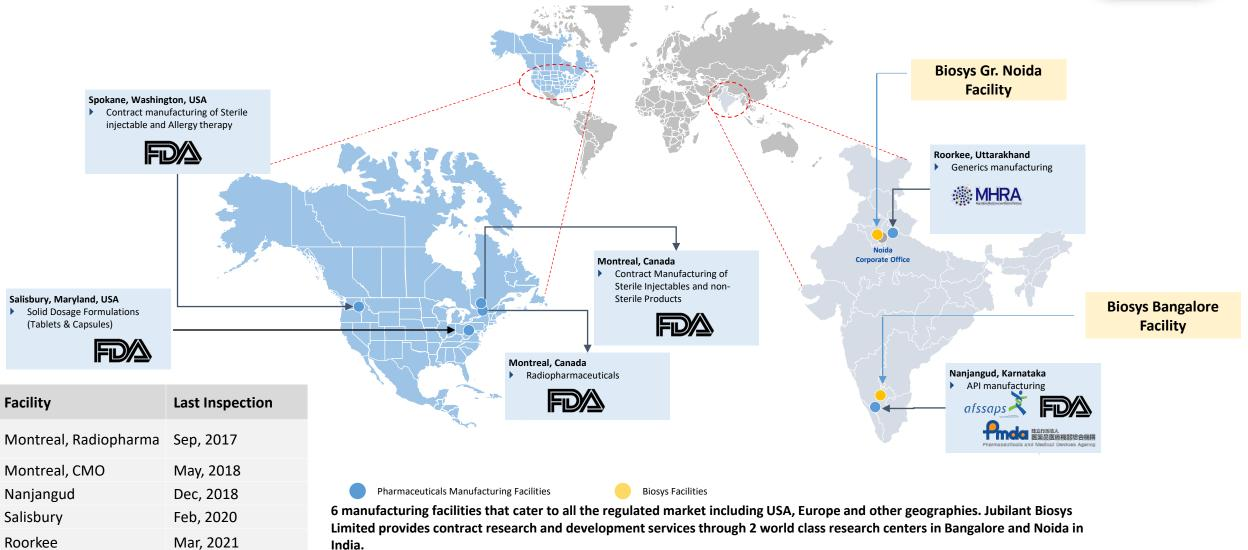
- > Developing first-in-class and best in class programs in the area of oncology and autoimmune disorders
- ➤ Lead program LSD1/HDAC6 inhibitor has successfully received FDA clearance for IND filing and is on track for initiation of Phase 1 trials in Q4' FY22.
- > IND filings for other pipeline programs are expected to follow in FY23.

# High-Quality, World-Class, Low Cost Manufacturing Footprint and Operational Facilities

Spokane

Aug, 2021





# **Experienced Management Team with High Standards of Corporate Governance**





Shyam S Bhartia Chairman 42 industry years in pharmaceutical, specialty chemicals, foods, oil and gas, aerospace and IT



Hari S Bhartia
Co-Chairman & Managing Director
36 industry years in pharmaceutical, specialty
chemicals, foods, oil and gas, aerospace and IT



Arvind Chokhany
Group Chief Financial Officer
25 years of Industry Experience



Rohini Seth Group Chief Human Resources Officer 25 years of industry experience




Ajay Khanna
Group Global Chief – Strategic & Public
Affairs and Group Ombudsperson
41 years of industry experience





Pramod Yadav CEO - Jubilant Pharma 34 years of Industry Experience





Giuliano Perfetti CEO – Jubilant Biosys 20 years of Industry Experience

#### **Proprietary Novel Drugs**



Syed Kazmi

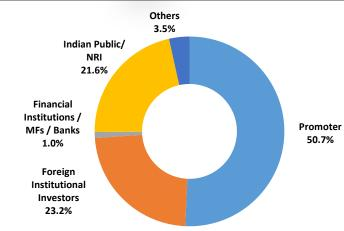
President & CEO – Jubilant Therapeutics

28 years of Industry Experience

#### **Jubilant Vision**

- √ To acquire and maintain global leadership position in chosen areas of businesses
- ✓ To continuously create new opportunities for growth in our strategic businesses
- ✓ To be among the top 10 most admired companies to work for
- ✓ To continuously achieve a return on capital of at least 10 points higher than the cost of capital

#### **Shareholding Structure**

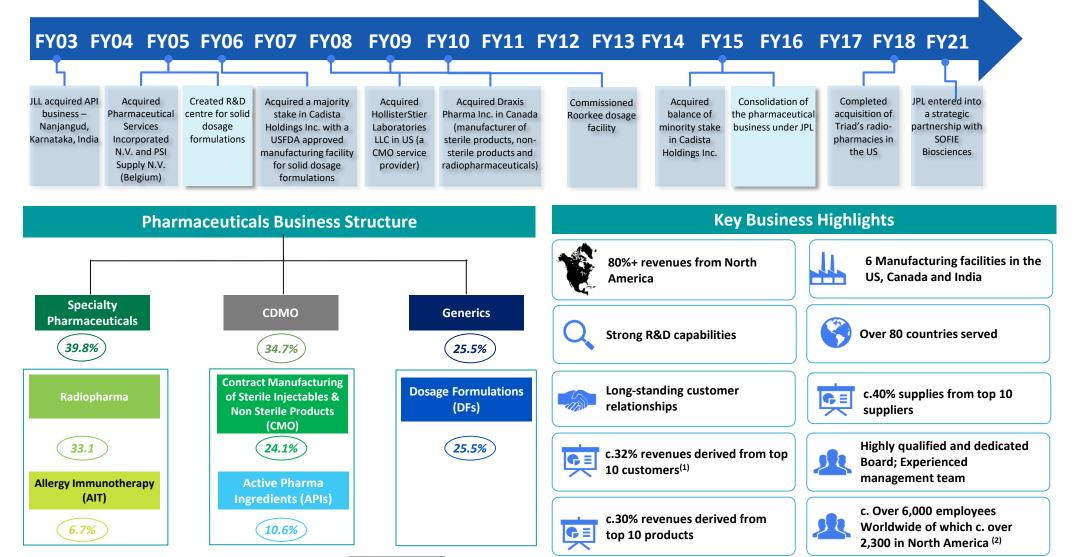


6



## Pharmaceuticals Business Structure and Evolution: Strong M&A track record





<sup>1)</sup> Excluding GPOs but including customers purchasing goods and services through such GPOs

(2) Data as of and for the period ending September 30, 2021

% of Pharma Business FY21 Revenue

# Each of the 6 businesses operate in growing markets with considerable headroom for growth



Segments	Business Units	Market Dynamics	Market Size, \$Bn	Growth Outlook
Specialty Pharmaceuticals	Radio- pharmaceuticals	<b>High barriers to entry</b> (complex manufacturing, customer stickiness, and stringent regulations) and <b>limited price erosion</b>		6-8%
Niche US focused businesses with high	Radio-pharmacies	High barriers to entry (regulatory, complex supply chain); long term customer contracts	Niche \$8-\$9 Bn	3-5%
barriers to entry requiring front-end presence	Allergy	<b>High barriers to entry</b> (complex supply chain, high customer switching costs, regulatory barriers) and <b>concentrated market</b>		3-4%
CDMO Operations oriented	СМО	Tailwinds due to shortage of injectable capacity (Especially with vaccines); entry barriers due to emphasis on quality, supply, capital investments	Medium \$5-25 Bn	6-8%
businesses requiring cost and quality leadership, robust BD, agile R&D	API	Tailwinds such as disruptions in China, favorable policy reforms, shift in demand towards complex APIs	\$3 23 BII	7-8%
Generics  Businesses requiring ability to identify, develop and launch niche products	Dosages	Improved outlook in US generics due to increased Loss of Exclusivity opportunity and stabilization of past trends (e.g., saturation of Generics substitution) and stable derisked growth at an aggregate level across non-US markets	Large >\$25 Bn	6-7%

# Each of the six businesses are at different stages of evolution



### **Stages of Evolution**

#### **Sustain Momentum**

Maintain growth rates and protect margins to generate cash

#### Radiopharmaceuticals

Protect leadership in stable, highly profitable products like MAA, DTPA, and scale/ launch innovative growth engines like Ruby-fill

#### Allergy

Leverage sole supplier status of venom AIT in US to build volumes, expand venom to large international markets

#### **CMO**

Sustain momentum with top customers, expand capacity of sterile fill & finish at Spokane by 50% by CY24 and new Ophthalmic line at Montreal in FY23

### Scale-up

Leverage robust platforms and market tailwinds to drive profitable growth

#### **API**

Leverage leadership position in niches, investment in high growth pipeline and customer relationships with continued focus on cost improvement

#### Generics

US: Scale current toe-hold with on-time launch of robust pipeline, on-shore manufacturing and EBITDA improvement measures

Non US: Scale seeded-in emerging markets with new product launches

#### **Turnaround**

Restructure for profitability

#### **Radiopharmacies**

Transform performance by growing revenues with key IDN/ GPO contracts, strategically expanding footprint and driving operational efficiencies

# Looking ahead, markers are in place for sustained/accelerated growth across portfolio



### **Stages of Evolution**

#### **Sustain Momentum**

Maintain growth rates and protect margins to generate cash

#### Radiopharmaceuticals

Encouraging traction in Ruby-fill post launch, I-131 MIBG in Phase 2/3 trials, market potential \$240 Mn.

R&D pipeline of \$300 Mn market size

Theranostic pipeline under partnerships

#### Allergy

Partnerships in place with global distributors for launch in international markets like Canada, Korea. In-licensing opportunities in the pipeline for adjacent products

### Scale-up

Leverage robust platforms and market tailwinds to drive profitable growth

#### **API**

Customers seeded-in for pipeline products, debottlenecking capacity at Nanjangud by >30% and evaluating new greenfield site.

#### Generics

US: **37 pending ANDAs** including high barrier products; **enhance local US facility** to capture "Make in US"

*Non US:* Exploring various US products into **focused Pharmerging markets** with business models including front end.

#### **CMO**

**To cater increasing demand, further Capacity expansion** at Spokane to double sterile fill and finish capacity from current levels, at Montreal expand sterile injectables, and one more multi-dose preservative free ophthalmic solutions with commercialization planned in next 4 years

#### Turnaround

Restructure for profitability

#### **Radiopharmacies**

Embarking on executing turnaround plan with an aspiration set to achieve mid to high single digit EBITDA

Several **foundational capabilities** already put in place (e.g., strong leadership, IT infra., quality systems)

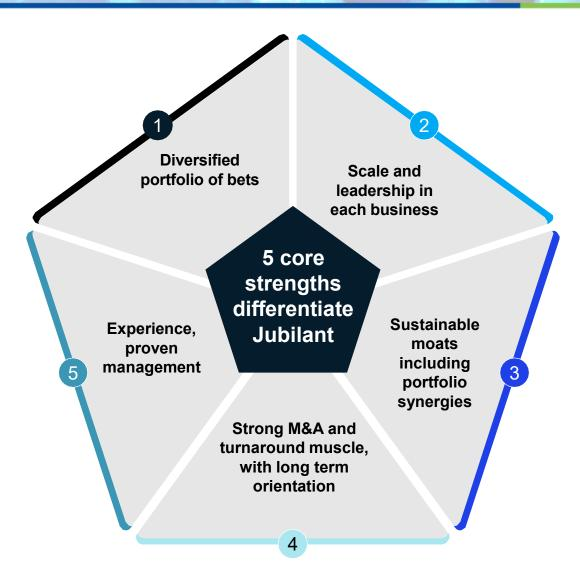
**Partnership with SOFIE** to provide unique positioning to grow in PET diagnostics

**Commercial engine** in place to win large contracts with regional / national IDNs

**Strategic footprint expansion** to improve serviceability for larger accounts

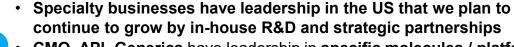
# Sustained out-performance to be driven by five key differentiators







- Businesses with different market dynamics and stage of evolution
- US-centric front-end and manufacturing help drive innovation and is supported by robust operations from India



- CMO, API, Generics have leadership in specific molecules / platforms.
   We plan to enhance our presence in complex molecules via addition of manufacturing capabilities
- Most business segments have high differentiation (e.g. entry barriers, long term customer relationships) that allow us to surpass competition
  - Portfolio synergies (e.g. Dosages vertical integrated with API, CMO manufactures for Radiopharmaceuticals and Allergy, Radiopharmacies is a distribution channel for Radiopharmaceuticals) help us to optimize costs
  - Successful M&A integral to each of the business journeys
  - Expertise in identifying and integrating assets, followed by turnaround and scale-up (e.g. CMO and Allergy turnaround in the last 5 years)
  - Expand innovative pipeline via partnerships
- Strong and stable leadership with deep understanding of the industry
  - Each business led by an experienced leader and team with proven track record



# Radiopharmaceuticals - Business Overview



- Founded in 1955, acquired by Jubilant Pharma in 2008
- Headquartered in Montreal, Canada
- Specializes in developing, manufacturing and commercializing SPECT, PET and radiopharmaceutical therapies
- 14 products approved in 22 countries
- Long-term contracts with large commercial radiopharmacies, hospitals and standalone imaging centers

#### **Uncompromised Quality**

- The essence of Jubilant Radiopharma is a commitment to the highest quality. Our manufacturing facilities are cGMP compliant and ISO 13485 certified.
- This highly specialized manufacturing site is overseen by several regulatory agencies including: The US Food and Drug Administration (FDA), Health Canada (HC), Canadian Nuclear Safety Commission (CNSC), and others



#### **Innovation Leadership**

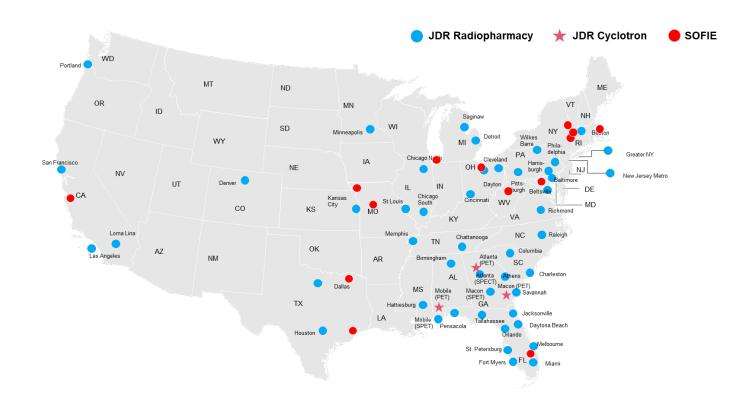
- #3 radiopharmaceutical manufacturer in the US based on revenue
- Market leader in lung functional imaging and thyroid targeted radiotherapeutics in North America
- Innovation leader in PET cardiac imaging with the unique RUBY-FILL® Rb-82 Elution System
- Avant-garde clinical program for the treatment of neuroblastoma




# Radiopharmacies – Business Overview



- > # 2 commercial radiopharmacy network in the US
  - Facilities also include three operational cyclotrons
- ➤ Multi-year agreements with GPOs in place









750+ employees



c.2.8 mn+ doses delivered annually



1,700+ customers across National GPOs, Regional Networks, local hospitals and physician groups



Recent strategic partnership with SOFIE provides additional upside in the high growth PET market

<sup>(1)</sup> According to Frost & Sullivan - Independent Market Research on the Radiopharmaceutical Industry, US Radiopharmacy Chain, US Contract Manufacturing Organisation Industry, US Allergy Immuno Therapy Industry and the Global and US Generic Pharmaceutical Industry

# Allergy Immunotherapy (AIT) - Business Overview



#### **Products**

- > Product range includes portfolio of 100+ different allergenic extracts, six insect venom products and exclusive skin diagnostic testing devices
- > #2 player in the allergenic SCIT extract market in the US and the sole supplier for venom immunotherapy in the US
- > High barrier to entry considering that the products are branded biologicals which have regulatory approval grandfathered in

#### **Markets and Customers**

- Primary target user base of allergy therapy products are Allergists, Ear Nose & Throat Physicians, General Physicians, and select hospital-based clinics across North America
- > Products sold under own brand 'HollisterStier' with significant brand loyalty going back 100 years

#### Sales, Distribution, Marketing

- > Products are sold primarily in bulk and then mixed in the office/clinic environment
- > Dedicated sales force in the United States and distributors in Europe, Canada and South Korea

#### **Facilities**

- Allergy therapy products are manufactured at our Spokane Facility, approved by the USFDA and Health Canada
- One of two suppliers with on-shore manufacturing and only manufacturer of venom in US, a potential strategic advantage

### **CMO – Business Overview**



#### **Overview**

- > Sterile injectables accounts for 80% CMO revenue while non-sterile products account for the balance 20% CMO revenue
- > Can handle vial ranges from 2ml to 100ml and batch sizes ranging up to 2,000 liters
- > Suitable for clinical trials as well as large-scale commercial requirements
- Robust order book with strong visibility to revenues going forward
- > Serve 7 out of the top 20 pharmaceutical companies globally based on revenue
- ➤ Deep and long-term relationships with our customers each of our top 10 customers with us for 5+ years, of which 6 have been customers for 10 years
- Manufacturing facilities include:
  - ➤ Spokane, Washington, US delivery of clinical and commercial fill and finish services for sterile parenteral pharmaceuticals, utilizing both liquid and lyophilization capabilities
  - ➤ Montreal, Canada multi-dosage form capabilities ranging from sterile parenteral (vial and ampoule liquid and lyophilization), to sterile and non-sterile semisolid manufacturing of OCL, ophthalmic
- > Strong inspection history passed USFDA, EMEA, Russia, Korea, Japan, Anvisa
- ➤ US\$ 92 Mn investment to expand sterile injectable manufacturing capacity by 50% at Spokane that will be commercially operational by the end CY24; Peak potential annual revenue from investment at c. US\$90 Mn
- ➤ New 200 bottles a minute ophthalmic line to be operational next year; capable to handle preservative free drugs; Peak revenue from investment @\$30 million

#### **CMO Services across product segments**

Full suite of services to our customers including supply chain support, lab testing services, regulatory submission support, manufacturing process refinement and project management

### Sterile Injectables

- ➤ Vial and ampoule liquid fills
- > Freeze-dried (lyophilized) injectables
- Biologics
- Suspensions
- Water for injection diluents
- Sterile ointment creams and liquids (growing presence in topical and ophthalmic areas)

# Non-sterile Products

- Semi-solid dosage formulations, including antibiotic ointments
- Dermatological cream and liquids (syrups and suspensions)

### **API – Business Overview**



#### **Highlights**

- ~60% API sales are to regulated markets, resulting in high customer retention levels
- 75–80% sales to third-party customers and balance to internal generics business
- ~80% of the commercialized portfolio is in lifestyle-disease-related therapeutic areas such as CVS, CNS, Pain Management, anti-infective, anti-depressants and noncommunicable diseases
- Focus on top players in select geographies and product-level differentiation
- API facility at Nanjangud, Karnataka (with USFDA, PMDA Japan, KFDA Korea, COFEPRIS Mexico and Brazil ANVISA certifications)
- Global leadership in several APIs, led by:
  - Long-term association with leading formulators
  - Economies of scale and sourcing efficiencies (e.g., Carbamazepine)
  - O Vertical integration (e.g., Pyridine chemistry for Donepezil Form I)
- One of the major global suppliers for several key API products<sup>1</sup>, with >10% market share in various APIs
- Nanjangud facility under OAI by USFDA.

#### **Top Products<sup>1</sup>**

Product	Jubilant's Market Share (FY2020) <sup>1</sup>
Pinaverium	50% - 70%
Risperidone	20%- 30%
Aprepitant	20%- 30%
Oxcarbazepine	20%- 30%
Meclizine	20%- 30%
Donepezil	20%- 30%
Carbamazepine	10%-20%
Olanzapine	10%-20%

## **Generics – Business Overview**



#### **Overview**

- Market leader in the US in select products(1)
- Capabilities in multiple dosage forms
- Vertical integration via our APIs business
- Supported by in-house R&D facilities for formulation development
- Broad therapeutic areas covered include Cardiovascular System (CVS), Central Nervous System (CNS) and Gastrointestinal (GI)
- Manufacturing facilities approved by US FDA, UK MHRA, ANVISA Brazil, PMDA Japan, TGA Australia and MCC South Africa
- **Roorkee site capacity expansion** completed in FY20. Salisbury site expansion is underway translating to 85% increase in capacity by early FY22
- Non-US business supplies to 45+ countries with 80% revenue coming from 10 countries and is driven via distributor-led / B2B model while retaining marketing authorizations in Jubilant's name in most countries
- In **UK and South Africa**, Jubilant has recently **started its own offices** as part of its long term plan of going direct to market with its own sales team; a significant part of the future growth will come from these direct to market expansion initiatives in key strategic countries
- Another focus area for Jubilant in Non-US business is branded generics market; Currently, Jubilant branded products are sold in 8 countries with portfolio strength of 57 products <sup>2</sup>
- Roorkee facility under import alert since July 2021. Remediation underway, to be completed by H1 CY2022. Company hopeful of early resolution post remediation completion

Jubilant's Market Share in select products in US						
Products	Market Share	No Of Competitors				
Prochlorperazine	100%	0				
Terazosin	96%	1				
Methylprednisolone	29%	5				
Risperidone	70%	1				
Spironolactone	13%	4				
Prednisone	24%	6				
Valsartan	25%	6				

<sup>(1)</sup> Source: Market share data is from IQVIA (Jan-Mar 2021)

## **Contract Research & Development Services - Business Overview**



#### Overview

- ➤ Provides new Drug Discovery services to global innovators in US, EU, Japan & APAC.
- Fully integrated Drug Discovery service provider as well as functional specialist for complex chemistry, computational chemistry and scale-up up to GMP phase 1.
- ➤ Top 10 customers based on long relationship and track record of performance.
- Engaged in several risk-shared discovery projects including Sanofi and highly reputable US investment funds.
- Research facilities include:
  - ➤ Greater Noida & Noida, India chemistry & analytical services as well as NCE scale-up and GMP for phase 1
  - ➤ Bengaluru, India medicinal & computational chemistry, biology, DMPK/Tox. Integrated services up to IND phase.
  - > TrialStat: EDC software for clinical trials
  - ➤ Digital: ML/AI pilots, data curation, Bio-informatics
  - > State of the art Greater Noida facility was commissioned in September 2021
  - > In view of the strong demand from customers, we have approved further expansion of the Greater Noida facility which will deliver both Chemistry and DMPK services

**GMP** 

	· · · · · · · · · · · · · · · · · · ·
Full suite of servi management	ices to our customers including supply chain support, lab testing services and project
Discovery	<ul> <li>Computational &amp; medicinal chemistry</li> <li>Synthetic chemistry &amp; process R&amp;D</li> <li>In-vivo/In vitro DMPK &amp; Tox</li> <li>Biology &amp; Pharmacology</li> <li>Structure Based Drug Design</li> <li>Protein X-ray crystallography</li> <li>Protein synthesis</li> <li>Deep expertise in Oncology, Immunology, Pain &amp; Inflammation, Metabolic Disorders.</li> </ul>
	Early process & analytical development

GMP synthesis up to phase I from clean room (100L scale)

TrialStat EDC software

**Discovery Services up to IND & GMP** 

# Jubilant Therapeutics: Developing best-in-class precision therapies to address significant unmet medical needs in oncology and autoimmune diseases





State-of-the-art Discovery Engine

Proven discovery engine with structure-based drug discovery expertise and a track record of partnerships with biotech and large pharma. Rapid discovery capabilities for first-in-class and validated but intractable targets in oncology & autoimmune diseases



Differentiated Pipeline

Novel first-in-class dual LSD1/HDAC6 inhibitor (JBI-802) with synergistic anti-tumor activity
Potential best-in-class PRMT5 inhibitor (JBI-778) with differentiated safety and exposure
Oral brain penetrant PD-L1 inhibitor – First ever potential checkpoint therapy for brain tumors
Novel PAD4 inhibitor with potential first-in-class profile in tumor metastasis and autoimmune disorders





Multiple Near-Term Catalysts

Dual LSD1/HDAC6 IND accepted by FDA, FIH studies planned in 1H 2022 Anticipating the submission of additional INDs by end of 2022



Experienced Leadership Management Team, Board of Directors, and Scientific Advisory Board comprised of leading experts with decades of highly relevant experience in drug discovery and development



Premier Academic Collaborations

Multiple academic collaborations and partnerships with premier institutions including Wistar Institute, Boston Children's Hospital, Harvard Medical School and Tel Aviv University, Israel

# Jubilant Therapeutics: Differentiated portfolio in oncology & autoimmune diseases



PROGRAM	INDICATIONS	HIT TO LEAD	LEAD OPTIMIZATION	PRE-CLINICAL (IND)	CLINICAL	NEXT MILESTONES	COMMERCIAL RIGHTS
JBI-802 LSD1/HDAC6 Dual Inhibitor	Neuroendocrine Tumors, SCLC, AML, MPN, MDS			<b>(</b>		Phase I 1H 2022	JUBILANT THERAPEUTICS
JBI-778 PRMT5 Inhibitor	Glioblastoma, Brain Metastases, MCL			<b>&gt;</b>		IND 2022	JUBILANT THERAPEUTICS
JBI-2174 PD-L1 Inhibitor	Brain tumor and Metastases, Gl Track Cancers			<b>O</b>		IND 2022	JUBILANT THERAPEUTICS
JBI-1044 PAD4 Inhibitor	RA, HS, Vasculitis, Liver Metastases			<b>&gt;</b>		IND 2022	JUBILANT THERAPEUTICS
EFGR <sup>1</sup>	Oncology			<b>(</b> )			FRAZIER HEALTHCARE PARTNERS
BRD4	Oncology			0			CHECK POINT THERAPEUTICS

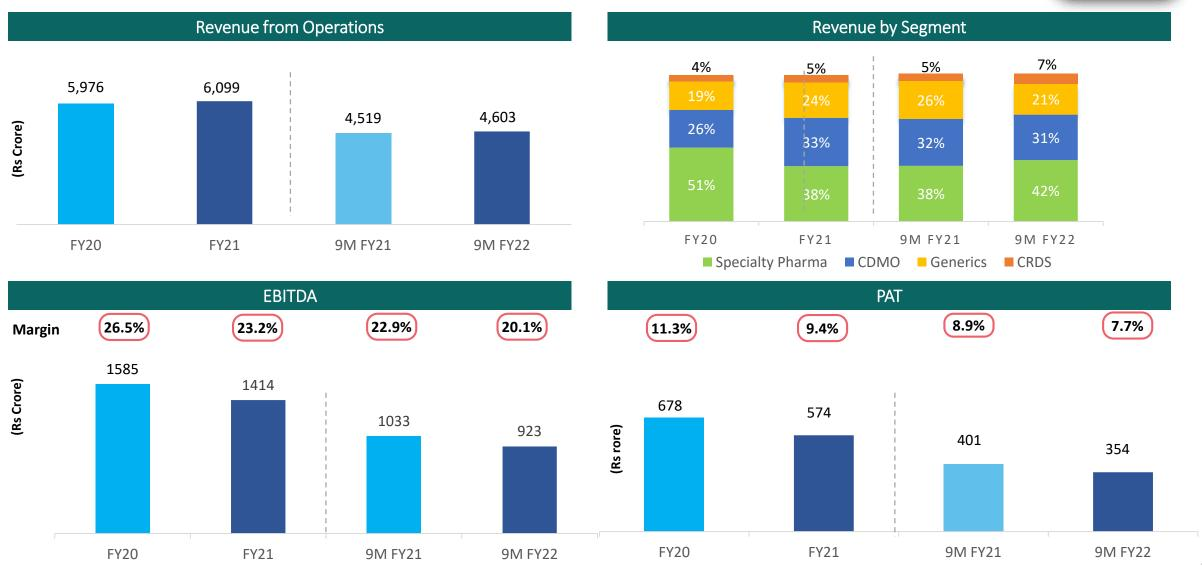
Multiple difficult-to-target precision therapeutics oncology programs in discovery stage

<sup>&</sup>lt;sup>1</sup>Blueprint Medicines acquired Lengo Therapeutics (Frazier Healthcare entity) for \$250M in cash plus \$215M in milestone payments



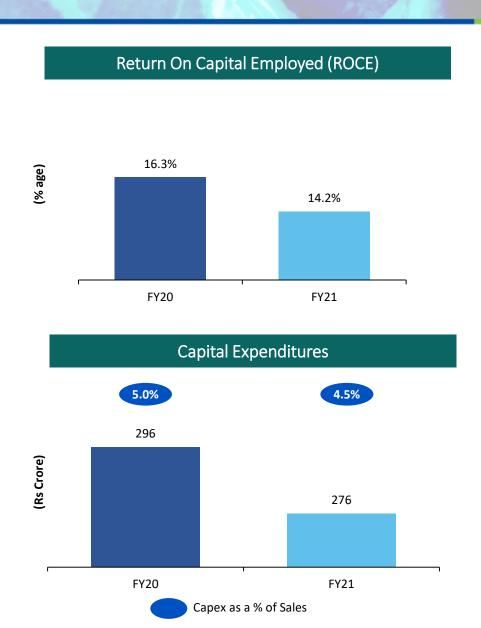
# Financial Performance | P&L

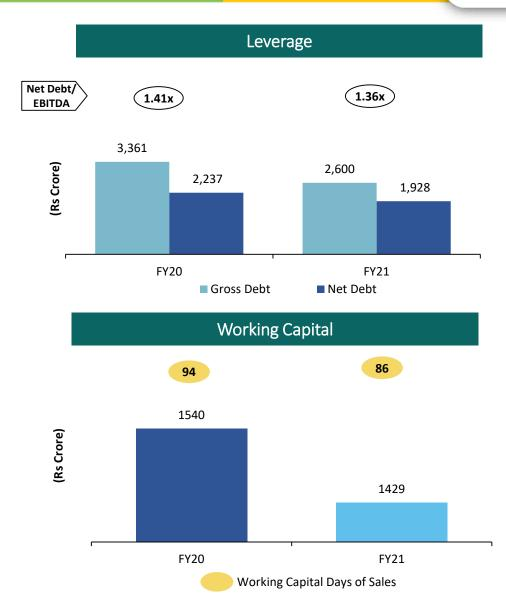




# **Financial Performance | Balance Sheet**









## **Corporate Announcement**



Board
Approval for
Reorganisation
of API Business

The Board of Directors of Jubilant Pharmova Limited ("JPM"), at its meeting held on July 23, 2021, has approved the demerger of the Active Pharmaceutical Ingredients (API) undertaking of Jubilant Generics Limited ("JGL" - a wholly owned subsidiary of the Company) and vesting of the same with JPM, on a going concern basis ("Proposed Demerger"), to be implemented through a scheme of arrangement between JGL and JPM and their respective shareholders and creditors under Sections 230 to 232 and other applicable provisions of the Companies Act, 2013 ("Proposed Scheme").

# Objectives / Rationale

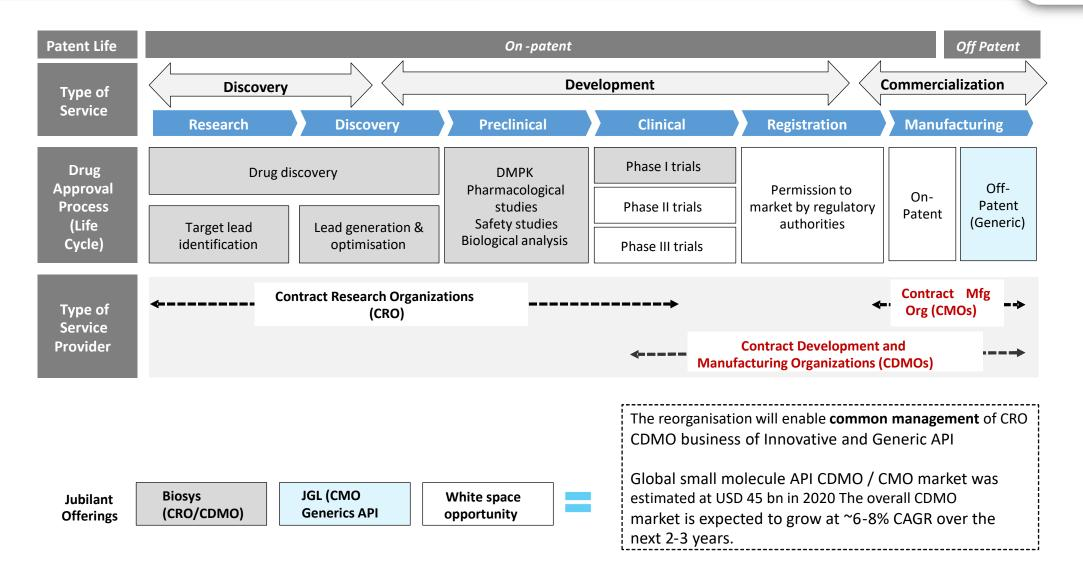
- Creation of a small molecule discovery and chemistry focused vertical present across value chain of CRO & CDMO of Innovative and Generic API
- This will strengthen and sustain long-term growth, profitability, market share, customer service, risk management as it requires focused management attention, different skill sets and resources.
- Synergies between CRO & CDMO businesses can be realized more effectively in a Holding / Subsidiary Company structure as compared to fellow subsidiary structure.
- This would also help in supporting our customers for their needs from early stage of research to commercialization of active ingredients, and will provide competitive edge to this business

#### **Update**

- The strategic initiative of API demerger is progressing well
- In January 2022, company received approval from the shareholders and unsecured creditors
- Expect to complete this reorganization during Q1'FY23

# The reorganisation will ensure presence across the value chain







# **Annexure**

# Financial Performance | 9M'FY22



	22.21		()
Particulars <sup>1,2</sup>	9M'	9M'	YoY (%)
	FY21	FY22	
Revenue			
Pharmaceuticals	4,304	4,271	(1%)
<b>Contract Research and Development Services</b>	211	315	49%
Proprietary Novel Drugs	4	2	(50%)
Unallocable Corporate Income	0	14	-
Total Revenue from Operations	4,519	4,603	2%
EBITDA			
Pharmaceuticals	1,020	864	(15%)
<b>Contract Research and Development Services</b>	67	116	72%
Proprietary Novel Drugs	(8)	(22)	
Total EBITDA	1,079	958	(11%)
Unallocated Corporate Expenses	(46)	(35)	
Reported EBITDA	1,033	923	(11%)
Exceptional Items	(11)	0	
Profit before Tax	615	525	(15%)
Tax Expenses (Net)	214	171	(20%)
PAT	401	354	(12%)
EBITDA Margins			
Pharmaceuticals	23.7%	20.2%	
<b>Contract Research and Development Services</b>	31.9%	36.7%	
Reported EBITDA	22.9%	20.1%	
Net Margin	8.9%	7.7%	

- ivet ividigiii
- All figures are in Rs Crore unless otherwise stated
   9M'FY21 financials include only the continuing business

- Revenue was Rs 4,603 Crore versus Rs 4,519 Crore in 9M'FY21
  - Pharmaceuticals revenue at Rs 4,271 Crore as compared to Rs 4,304
     Crore in 9M'FY21
  - Contract Research and Development Services witnessed strong growth with revenue at Rs 315 Crore as against Rs 211 Crore in 9M'FY21
- Reported EBITDA at Rs 923 Crore versus Rs 1,033 Crore in 9M'FY21
  - Pharmaceuticals EBITDA at Rs 864 Crore as against Rs 1,020 Crore in 9M'FY21 with margin of 20.2% as compared to 23.7% in 9M'FY21
  - Contract Research and Development Services EBITDA at Rs 116 Crore as compared to Rs 67 Crore in 9M'FY21; 9M'FY22 margin at 36.7% vs. 31.9% in 9M'FY21
- Finance costs at Rs 106 Crore vs. Rs 141 Crore in 9M'FY21
- Average blended interest rate for 9M'FY22 improved to 4.58% from 5.15% in 9M'FY21
- Effective Tax Rate of 32.6% vs. 34.8% in 9M'FY21. Current period benefited from reversal of certain deferred tax liabilities in Q3'FY22.
- PAT was at Rs 354 Crore as compared with Rs 401 Crore in 9M'FY21
- EPS is Rs 22.26 versus Rs 25.19 in 9M'FY21
- Capital expenditure for the period was Rs 350 Crore

# **Financial Performance | FY21**



Particulars <sup>1,2</sup>	FY20	FY21	YoY (%)
Revenue			
Pharmaceuticals	5,714	5,790	1%
Specialty Pharma	3,019	2,303	(24%)
CDMO	1,536	2,010	31%
Generics	1,159	1,476	27%
Contract Research and Development Services	251	305	21%
Proprietary Novel Drugs	10	4	
Total Revenue from Continuing Operations	5,976	6,099	2%
EBITDA			
Pharmaceuticals	1,555	1,386	(11%)
Contract Research and Development Services	85	109	27%
Proprietary Novel Drugs	-12	-13	-
EBITDA from Continuing Operations	1,629	1,481	(9%)
Reported EBITDA	1,585	1,414	(11%)
Depreciation and Amortization	340	349	3%
Finance Cost	200	184	(8%)
Profit before Tax (Before share of profit in Associates / E	1,046	881	
Profit / (Loss) from Associates	0	11	
Profit before Tax (Before Exceptional Items)	1,046	892	
Exceptional Items	33	21	
Profit before Tax (After Exceptional Items)	1,013	871	(14%)
Tax Expenses (Net)	335	297	
PAT	678	574	(15%)
EPS (Rs.)	42.55	36.04	(15%)
EBITDA Margins			
Pharmaceuticals	27.2%	23.9%	
Contract Research and Development Services	34.0%	35.6%	
Reported EBITDA	26.5%	23.2%	

- 1. All figures are in Rs Crore unless otherwise stated
- 2. financials include only the continuing business

- LSI business demerged from February 1, 2021 into Jubilant Ingrevia. Continuing business revenue was Rs 6,099 Crore versus Rs 5,976 Crore in FY20
  - Pharmaceuticals revenue at Rs 5,790 Crore vs. Rs 5,714 Crore in FY20
  - Contract Research and Development Services revenue at Rs 305
     Crore up 21% YoY
- Continuing business reported EBITDA at Rs 1,414 Crore for FY21
  - Pharmaceuticals EBITDA at Rs 1,386 Crore vs. Rs 1,555 Crore. EBITDA margin of 23.9% as compared to 27.2% in FY20
  - Contract Research and Development Services EBITDA at Rs 109 Crore up from Rs 85 Crore in FY20; EBITDA margin at 35.6% as compared to 34.0% in FY20
- Finance costs at Rs 184 Crore versus Rs 200 Crore in FY20.
- Average blended interest rate for FY21 stood at 5.07% as against 5.39% in FY20 aided by reduction in gross debt
- Exceptional includes premium on early redemption of US\$200m Senior
   Notes
- Continuing business PAT at Rs 574 Crore vs. Rs 678 Crore in FY20
- EPS of Rs 36.04 vs. Rs 42.55 in FY20.
- Capex in FY21 of Rs 276 Crore



# **Appendix**

# Income Statement – Q3 & 9M FY22



D 1. 1.2	02!FV24	OBITVAS	V=V (0/)	014 EV24	ONA! EV22	V=V (0/)
Particulars <sup>1,2</sup>	Q3 F121	Q3 FYZZ	101 (%)	9M' FY21	9W FYZZ	101 (%)
Total Revenue from Continuing Operations						
Pharmaceuticals	1,692	1,186	(30%)	4,304	4,271	(1%)
Contract Research and Development Services	79	120	51%	211	315	49%
Proprietary Novel Drugs	0	0	-	4	2	-
Unallocable Corporate Income	0	4	-	0	14	-
Total Revenue	1,771	1,311	(26%)	4,519	4,603	2%
EBITDA from Continuing Operations						
Pharmaceuticals	499	178	(64%)	1,020	864	(15%)
Contract Research and Development Services	29	46	59%	67	116	<b>72</b> %
Proprietary Novel Drugs	(7)	(11)	-	(8)	(22)	-
Unallocated Corporate (Expenses)/Income	(24)	(13)	-	(46)	(35)	-
Reported EBITDA	496	200	(60%)	1,033	923	(11%)
Depreciation and Amortization	96	93	(3%)	263	281	7%
Finance Cost	46	37	(21%)	141	106	(25%)
Profit / (Loss) from Associates	(3)	0	-	(3)	(11)	-
Exceptional Items	(11)	0		(11)	0	
Profit before Tax	340	70	(79%)	615	525	(15%)
Tax Expenses (Net)	121	19	(84%)	214	171	(20%)
PAT	219	51	(77%)	401	354	(12%)
EPS	13.75	3.20	(77%)	25.19	22.26	(12%)
Margins						
Pharmaceuticals	29.5%	15.0%		23.7%	20.2%	
Contract Research and Development Services		38.5%		31.9%	36.7%	
Reported EBITDA Margin	28.0%	15.3%		22.9%	20.1%	
Net Margin	12.4%	3.9%		8.9%	7.7%	

<sup>1.</sup> All figures are in Rs Crore unless otherwise stated

<sup>2.</sup> Q3'FY21 and 9M'FY21 financials include only the continuing business

# For more information



#### For Investors:

**Vineet V Mayer** 

Ph: +91 120 436 1103

E-mail: vineet.mayer@jubl.com

**Siddharth Rangnekar** 

**CDR** India

Ph: +91 +91 9769919966

E-mail: siddharth@cdr-india.com



# Thank You

**Corporate Office** 

1-A, Sector-16A, Noida-201301, UP, India Email: support@jubl.com