

NITIN SPINNERS LTD.



REF: NSL/SG/2022-23/ Date: 12.05.2022

BSE Ltd.

Phiroze Jeejeebhoy Towers

Dalal Street

Mumbai - 400 001

Company Code - 532698

National Stock Exchange of India Ltd.

Exchange Plaza, C-1, Block G,

Bandra Kurla Complex,

Bandra (E),

Mumbai - 400 051.

Company ID - NITINSPIN

Sub.: Investors' Presentation on the Financial Results for the Quarter and Year ended 31st March, 2022 in pursuant to Regulation 30 of the SEBI (Listing Obligation and Disclosure Requirements) Regulations, 2015

Dear Sir/ Madam,

Pursuant to the provisions of Regulation 30 of the SEBI (Listing Obligation and Disclosure Requirements) Regulations 2015, please find attached copy of Investors' Presentation on the Financial Results for Quarter and Year ended 31st March, 2022. The same is also available on the website of the Company www.nitinspinners.com.

This is for your information & records please.

Thanking you, Yours faithfully,

For-Nitin Spinners Ltd.

(Sudhir Garg)

Company Secretary & GM (Legal)

M.No. ACS 9684

Encl. a/a

CIN.: L17111RJ1992PLC006987

Regd. Office & Plant: 16-17 Km. Stone, Chittor Road, Hamirgarh, Bhilwara (Raj.) 311 025

Tel.: 286110 to113, Fax: 91-1482-286114 & 117

E-mail: nsl@nitinspinners.com, Website: www.nitinspinners.com











Nitin Spinners Limited

Investor Presentation FY22



NITIN

Safe Harbour

This presentation and the accompanying slides (the "Presentation"), which have been prepared by **Nitin Spinners Limited** (the "Company"), have been prepared solely for information purposes and do not constitute any offer, recommendation or invitation to purchase or subscribe for any securities, and shall not form the basis or be relied on in connection with any contract or binding commitment what so ever. No offering of securities of the Company will be made except by means of a statutory offering document containing detailed information about the Company.

This Presentation has been prepared by the Company based on information and data which the Company considers reliable, but the Company makes no representation or warranty, express or implied, whatsoever, and no reliance shall be placed on, the truth, accuracy, completeness, fairness and reasonableness of the contents of this Presentation. This Presentation may not be all inclusive and may not contain all of the information that you may consider material. Any liability in respect of the contents of, or any omission from, this Presentation is expressly excluded.

Certain matters discussed in this Presentation may contain statements regarding the Company's market opportunity and business prospects that are individually and collectively forward-looking statements. Such forward-looking statements are not guarantees of future performance and are subject to known and unknown risks, uncertainties and assumptions that are difficult to predict. These risks and uncertainties include, but are not limited to, the performance of the Indian economy and of the economies of various international markets, the performance of the industry in India and world-wide, competition, the company's ability to successfully implement its strategy, the Company's future levels of growth and expansion, technological implementation, changes and advancements, changes in revenue, income or cash flows, the Company's market preferences and its exposure to market risks, as well as other risks. The Company's actual results, levels of activity, performance or achievements could differ materially and adversely from results expressed in or implied by this Presentation. The Company assumes no obligation to update any forward-looking information contained in this Presentation. Any forward-looking statements and projections made by third parties included in this Presentation are not adopted by the Company and the Company is not responsible for such third-party statements and projections.

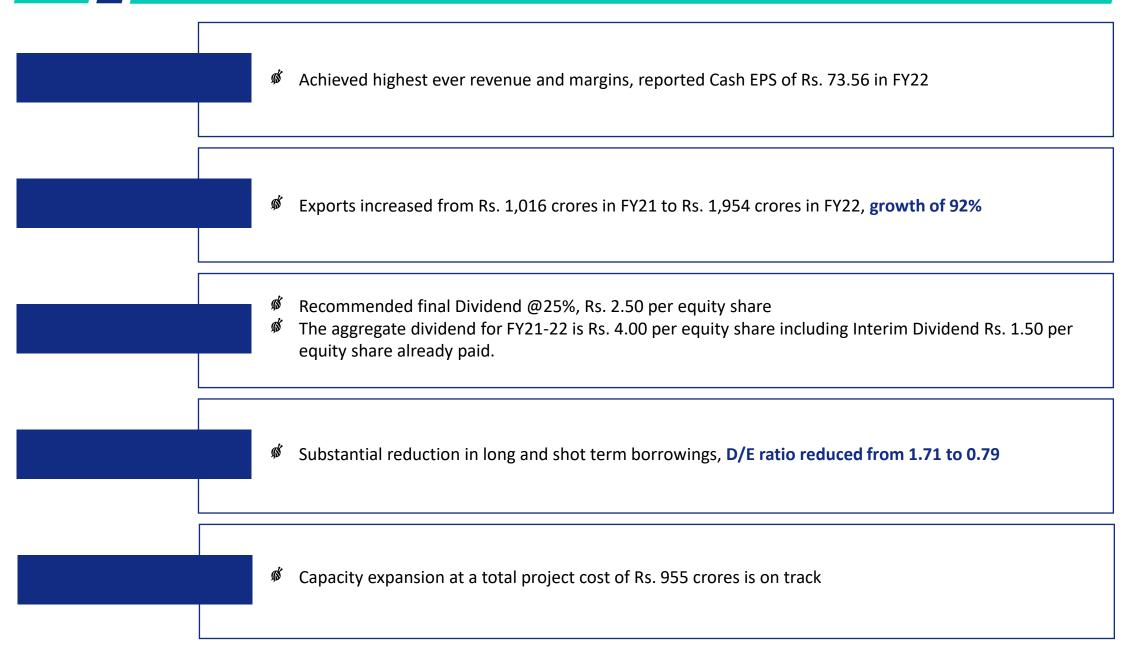








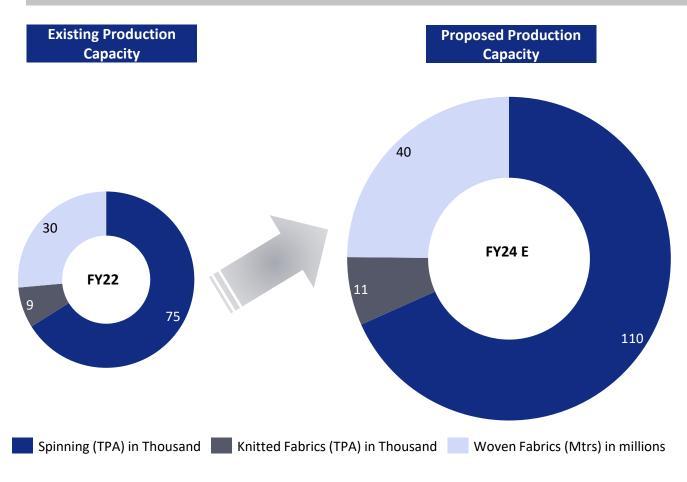
Key Operational Highlights





Pursuing Sustainable Growth

Capacity expansion at a total project cost of ~Rs. 955 crores



Addition of 1.55 lac equivalent spindles thereby increasing total number of equivalent spindlage from ~3.32 lac to ~4.87 lac (Spindles & Rotors) along with additional capacities of knitting and weaving

On The Path of Growth

- Capacity expansion across all the segments Spinning,
 Knitting, weaving and Finishing
- Strengthen company's market position and widen the product portfolio
- Increase our presence in cotton blended Yarns and fabrics
- Capture the benefit of growing market opportunity in international as well as domestic markets
- Eligible for Interest Subsidy and other benefits under
 Rajasthan Investment Promotion Scheme (RIPS)
- Benefit of competitive cost advantage and economies of scale





Company Overview



Company Overview









India's Leading manufacturer of Cotton & Blended Yarn, Knitted Fabrics, Greige & Finished Woven Fabrics



Established in 1992 Headquartered in **Bhilwara** (Rajasthan)



Plants located at Bhilwara & Chittorgarh, Rajasthan



Experienced promoters and key executives Over 5,000+ Employees



Integrated operations with focus on:

- Value addition
- Diversified product range
- Cost efficiency
- Quality
- Customer service



Global Presence Across 50+ countries



FY22 Revenue Rs. 2,692 Crs

> 73% Exports 27% Domestic

Strategically enhanced production capacities



Spindles 307,344



Rotors 3,488



Knitted Fabric

Annual Production Capacity



Finished Woven Fabrics

Airjet Weaving Circular Knitting



Machine 168



Machine 63

75,000 Tons

8,500 Tons

30 mn Mtrs

Two Decades And Counting...

1993

1999

2002

Commenced Operations With Open-End Spinning - Installed 384 Rotors with an Investment of Rs. 3 Cr

Total Installed Rotors Reached 1,464

Ventured into Ring Spinning by Installing 14,112 Spindles Forward Integration into Knitted Fabric by Installing 7 Knitting Machines

2008

2007

2006

2005

Expansion of Open-end Spinning by Installation of 2,000 Rotors

Completed Expansion
Program by Installation of
50,400 Spindles, 12 Knitting
Machines

Maiden Public issue -Listed on BSE & NSE – Over-Subscribed 22 Times Ring Spinning Capacity Doubled to 27,216 Spindles and Knitting Machines to 15 Nos

2015

2017

2020

2022

Expansion of Spinning &
Knitting Capacity by
Installing 72,480 Spindles
& 18 Knitting Machines

Completed Spinning Expansion By Adding 72,960 Spindles and 14 Knitting Machines Taking Total Spindles to 2,23,056, 2,936 Rotors and 63 Knitting Machines Completed Integrated Textiles Complex at Begun District, Chittorgarh, by setting up 76,992 Spindles for manufacturing Cotton and Blended Yarns, 552 Rotors for Blended Open end Yarn, 168 Air-Jet Weaving Machines along with facilities for Dyeing, Printing and Finishing of Fabrics

2021 Announced ~Rs.955 crs. worth expansion plans across all the segments

Added 7,296 Spindles in June,



Wide Product Range & End-User Application

Yarn

Recognised worldwide as the industry leader for spun yarns, we have enhanced the spinning process at every stage of yarn manufacturing process by investing in cutting-edge technology and innovation.

Knitted Fabric

The threads produced in our manufacturing unit are converted into high quality Grey Fabrics to meet the rising demand of knitted fabrics in the global apparel industry. We offer fabrics in greige form in tubular and open width in different diameters and gauges

Finished Woven Fabrics

Complete range of Dyed and Printed Fabrics made out of 100% Cotton and Blends for Fashion, Apparel and Workwear industry in different Finishes and Stretchwear

Offerings

- 100% cotton and blended Ring spun combed and carded yarns
- Open end yarns
- Compact yarns
- Slub varns
- Core spun yarns
- Multifold yarns
- Yarns made from Supima Giza, Organic, BCI cotton etc.
- Yarns made from Recycled fibres
- Count range 6 to 100s

- Single Jersey
- Open width with Elastene
- 3 t fleece
- Interlock
- Rib etc

- 100% Cotton, Cotton Spandex Fabrics.
- Poly/Cotton, Poly/Cotton Spandex Fabrics.
- RFD, Bleached, Dyed, Print and Yarn Dyed Fabrics with Various Special Finishes like, Teflon, Wrinkle Free
- Water Repellant, Nano Care, Soil Release, Anti Bacteria Finish, Aero Finish, Bio Polish etc.
- Various Weaves -Twills, Gabardines, Broken Twill, Ripstop, Canvas, Mattie's, Ducks, Plain Tussor, Dobby, Cord, Ottoman, etc.
- Health & Eco Friendly Fabrics made from **BCI/Organic Cotton**

End-User Applications



Knitted Apparel































Medical Fabrics



Bed Linen









Fully equipped to add customer value

Strong R&D to ensure international quality

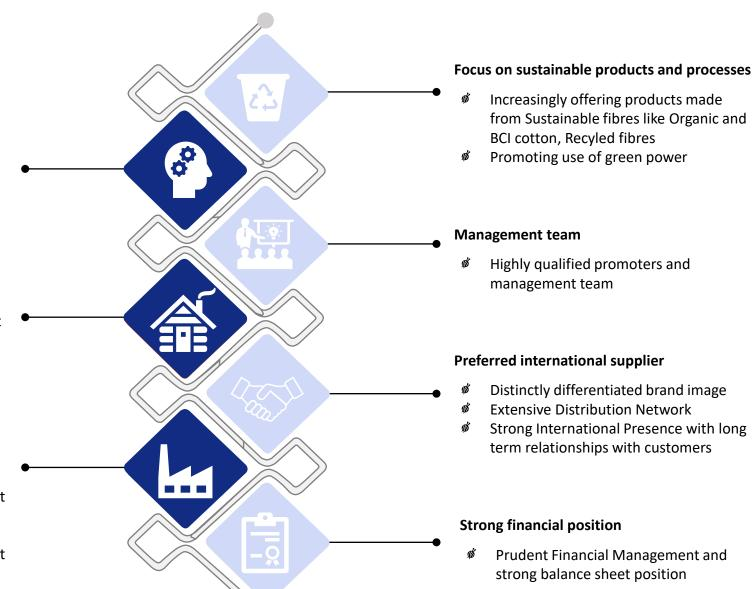
- Well equipped R&D facility and pilot plants to offer wide range of samples
- R&D for developing value-added products has led to value creation for both global and domestic client base

Versatile product mix & innovative offerings

Offering complete range of products that fulfills the wide end industry needs and State of Art Fabric Designing facilities helps to develop innovative design

Cost efficient operations

- Efficient Project Execution of large projects leading to savings in capital cost and faster utilization of assets
- Manufacturing plants located on the national highways in cotton growing belt and in proximity to major ports giving logistics and cost advantages



Accreditations

- The company is having all quality certification as per International Standards
- The company has also been certified by OEKOTex, Global Organic Textile Standard (GOTS) which prescribes standards for the processing of fibres from certified organic agriculture
- The Company is certified with GRS, for use of recycled fibers
- The company has also been authorized to use the SUPIMA trademark, Cotton USA, which also certifies that Company is purchasing, consuming or using yarn or fabric made from America Pima cotton that is grown in the United State of America

Our Quality Certifications























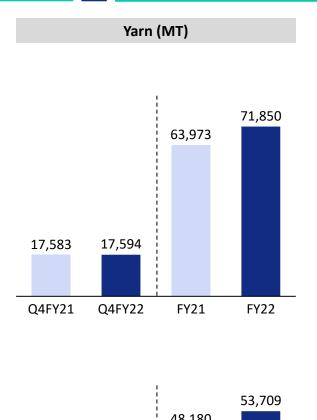


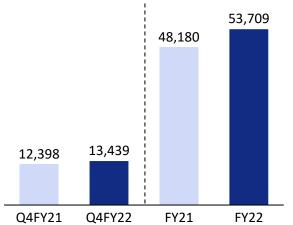


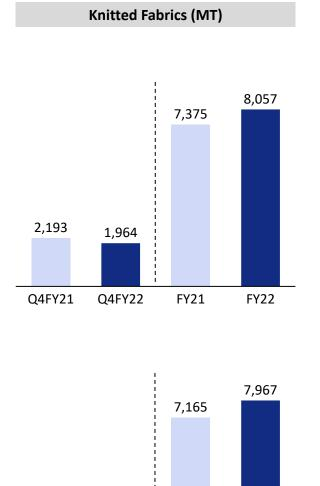
Production

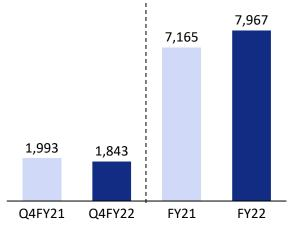
Sales Volume

Higher Productivity & Efficient Utilization of Resources

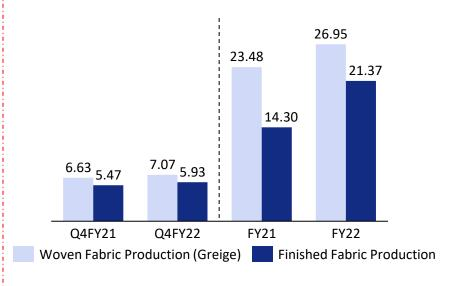


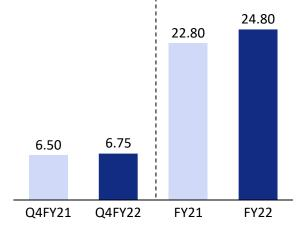








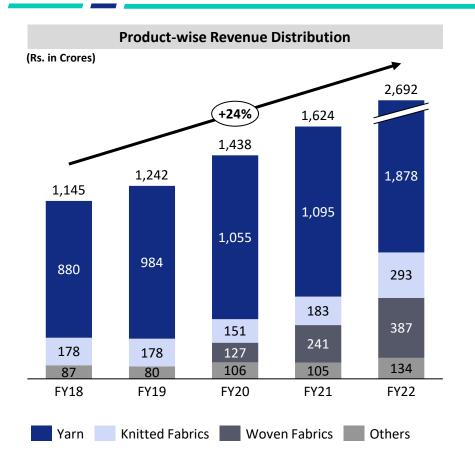


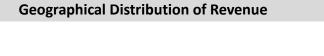


Woven Fabric Sales (Greige & Finished)

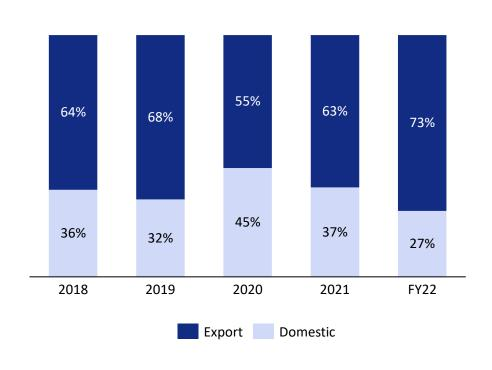


Revenue Break-Up





(in %)



Achieved Exports turnover of Rs. 1,954 crores for FY22, 92% up from FY21

Consistently Improving Performance

- Achieved CAGR of 24% over last 5 years
- Increasing share of Fabrics to Total Revenue; Fabrics now constitute 25% of Total Revenue
- Steady increase in sales of Yarn over FY18-FY22

FY21

FY22



Quarterly

Annual

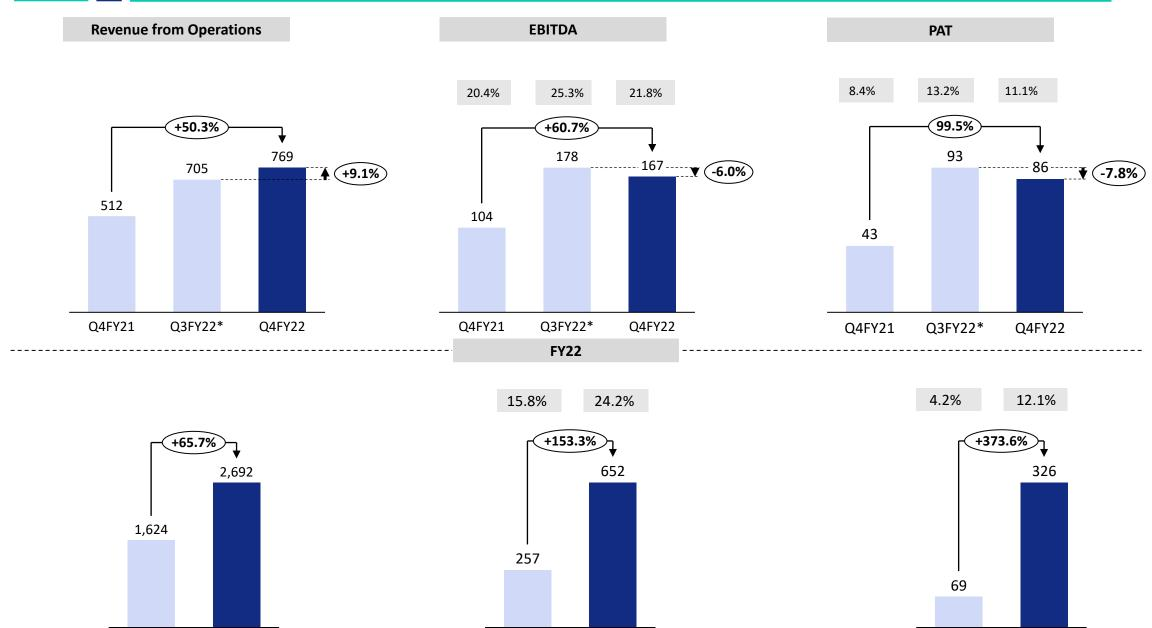
(Rs in Crs)

*Q2FY22 net of RoDTEP benefit

FY21

FY22

Financial Highlights

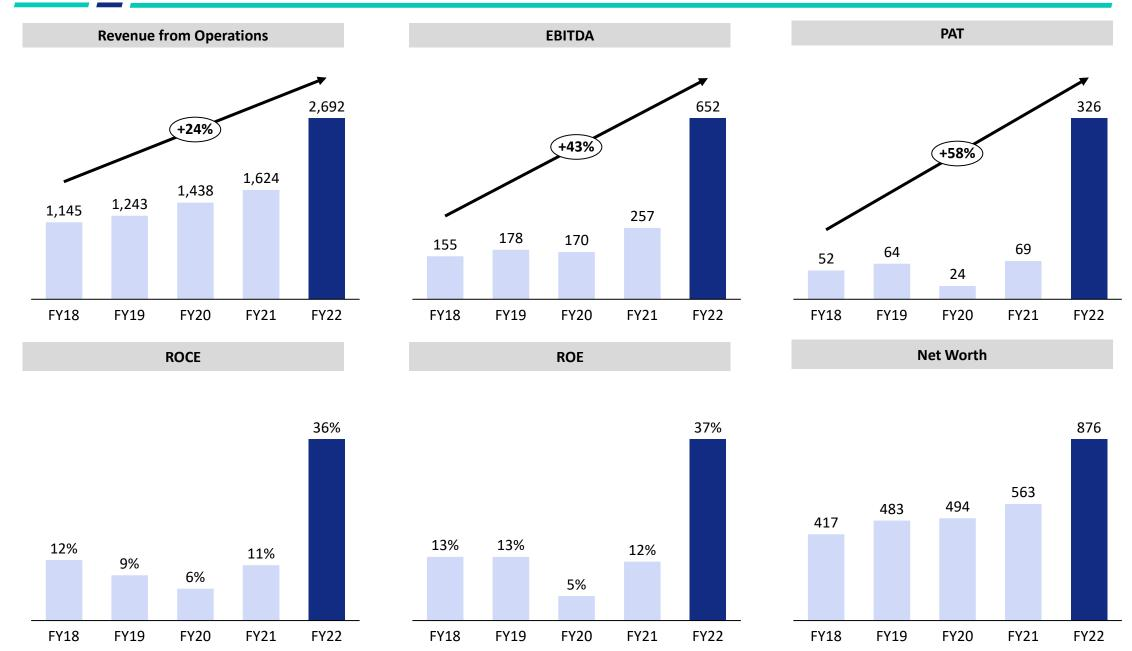


FY22

FY21



Historical Financial Highlights





Profit and Loss Statement

Particulars (Rs. Crores)	Q4FY22	Q4FY21	YoY	FY22	FY21	YoY
Total Revenue	769.07	511.58	50%	2,692.32	1,624.41	66%
Cost Materials Consumed	474.29	304.07		1,570.35	971.91	
Change in Inventories	-19.47	-23.21		-94.14	-25.60	
Total Overheads	454.82	280.86		1,476.21	946.31	
Gross Margin	314.25	230.72	36%	1,216.11	678.10	79%
Gross Margin (%)	40.9%	45.1%		45.2%	41.7%	
Employee Expenses	32.45	29.61		132.73	111.78	
Other Expenses	114.36	96.91		431.76	309.06	
EBITDA	167.44	104.20	61%	651.62	257.26	153%
EBITDA Margin (%)	21.8%	20.4%	140bps	24.2%	15.8%	837bps
Depreciation	21.51	22.10		87.41	91.03	
Other Income	0.52	0.17		1.84	1.90	
EBIT	146.45	82.27	78%	566.05	168.13	237%
EBIT Margin (%)	19.0%	16.1%		21.0%	10.4%	
Finance Cost	14.01	15.84		55.34	61.61	
Profit Before Tax & Exceptional items	132.44	66.43	99%	510.71	106.52	379%
Exceptional items	0.00	0.00		-4.54	0.00	
Profit Before Tax	132.44	66.43	99%	506.17	106.52	375%
Profit Before Tax%	17.2%	13.0%		18.8%	6.6%	
Tax	46.97	23.59		180.03	37.65	
Profit After Tax	85.47	42.84	99%	326.14	68.87	374%
PAT Margin (%)	11.1%	8.4%	274bps	12.11%	4.24%	787bps
EPS (As per Profit after Tax)	15.20	7.62	0.99	58.01	12.25	374%
Cash EPS	19.03	11.55	0.65	73.56	28.44	159%



Balance Sheet

Assets (Rs. Cr.)	Mar-22	Mar-21	
Non-current assets	1,070.10	1,072.98	EQI
Property, Plant and Equipment	1,010.63	1,058.52	Equ
Capital work-in-progress	0.08	1.57	Oth
Intangible Assets	1.25	1.21	Noi
Other non-current assets			Fina
Other non-current assets	58.14	11.68	(i) E
Current assets	754.27	603.34	(ii) (
Inventories	406.29	354.68	Def
Financial Assets			Pro
(i) Trada raccivables	240.60	165.05	Cur
(i) Trade receivables	240.68	165.85	Fina
(ii) Cash and cash equivalents	0.26	0.02	(i)
(iii) Bank balances other than (ii)	0.35	0.83	(ii)
(iv) Other Financial Assets	2.32	0.92	(iii
Current Tax Asset (Net)	0.00	0.00	Oth
Other Current Assets	104.37	81.05	Pro
			Cur
TOTAL	1,824.37	1,676.32	TOT

Equity & Liabilities (Rs. Cr.)	Mar-22	Mar-21
EQUITY	875.81	563.35
Equity Share Capital	56.22	56.22
Other Equity	819.59	507.13
Non-Current Liabilities	537.25	637.11
Financial Liabilities		
(i) Borrowings	407.19	563.89
(ii) Other Financial Liabilities	0.00	0.00
Deferred Tax Liabilities (Net)	125.12	53.51
Provisions	4.94	19.71
Current liabilities	411.31	475.86
Financial Liabilities		
(i) Borrowings	281.36	397.74
(ii) Trade Payables	82.09	54.81
(iii) Other Financial Liabilities	17.68	11.09
Other Current Liabilities	17.81	7.06
Provisions	0.55	1.59
Current tax liabilities (net)	11.82	3.57
TOTAL	1824.37	1676.32



Cash Flow Statement

Particulars (Rs. Crores)	FY22	FY21
Operating profit before working capital changes	656.73	260.00
Changes in working capital	-123.44	-89.04
Cash generated from Operations	533.29	170.96
Direct taxes paid (net of refund)	101.86	-16.09
Net Cash from Operating Activities (A)	431.43	154.87
Net Cash from Investing Activities (B)	-85.90	-11.22
Net Cash from Financing Activities (C)	-345.28	-143.75
Net change in Cash & Cash Equivalents	0.25	-0.10



Awards and Recognitions

Texprocil Awards



Gold Trophy for the highest export performance in Cotton Yarn - Counts 51s & above under Category I for the year 2019-20



Silver Trophy for the second highest export performance in Cotton Yarn - Counts 50s & below under Category III for the year 2019-20



Silver plaque for the second highest exports of Cotton Yarn counts 50s and above for the year 2018-19



Silver Trophy for Second Highest Exports in the category of Grey Fabrics for the years 2006-07, 2007-08 and 2017-18 and Bronze Trophy for the years 2010-11, 2014-15 and 2015-16.



Bronze Trophy for the third highest exports of Cotton Yarn counts 50s and below under Category II for the year 2015-16





Other Recognitions



"UCCI Excellence Award" by Udaipur Chamber of Commerce & Industry under the "Large Manufacturing Enterprise" category in year 2017, 2018 and 2019



Conferred with Rajasthan Energy Conservation Award and won first prize in large scale spinning for the years 2014-15 and 2015-16 and second prize in 2017-18 and 2018-19



State Award for "Excellence in Exports" for the years 2007-08, 2010-11, 2013-14 and 2016-17 by the Government of Rajasthan





Responsible Corporate













- Construction of Women hospital in Bhilwara
- Installation of Solar Rooftop system in Hostel Building

Promoting education of differently-abled children, construction of rooms in school Construction of toilets as a part of Swachh Bharat Abhiyan

- Contribution towardsCOVID relief
- Rural development activity by construction of roads drainage system

Contribution to
Confederation of Textiles
industries (CTI) for
cotton development and
research

- Installation of energyefficient equipment
- Zero liquid discharge system through reutilization of wastewater
- Installation of Solar power plants












Growth Driven Strategy Leads to Success

We are future-ready to cater to Global Textile requirements and are committed to providing exceptional services

We aim to become an Integrated Textiles manufacturer by Forward and Vertical integration

Stay effective and proactive in developing new markets and products

To provide superior quality products at competitive prices and establish a brand value in the international arena



To exceed industry standards with exceptional customer and technical service

To be the most reliable supplier across the textile value chain

The company is able to cater to all the fabric sourcing needs of apparel manufacturer by strategically enhancing its production capacities





TOPLINE GROWTH

Strive to maintain topline growth momentum by optimizing capacity utilisation and continue to add value-added products and use of sustainable fibres and adding capacities at existing locations

GEOGRAPHICAL EXPANSION

Continue to explore newer markets across the geographies and to take advantage of China+1 strategy of major consuming countries

GOVERNMENT SUPPORT

Government thrust on Atmanirbhar Bharat is expected to surge internal demand for raw materials thereby uplifting industry eco-system. Capitalize on growth opportunities arising from Investment Promotion Scheme of the State Government and other schemes of Central Government

For further information, Please Contact:

Company:



CIN: L17111RJ1992PLC006987

Mr. P Maheshwari- CFO

pmaheshwari@nitinspinners.com

www.nitinspinners.com

Investor Relation Advisors:

SGA Strategic Growth Advisors

CIN: U74140MH2010PTC204285

Ami Parekh / Manasi Bodas

ami.parekh@sgapl.net / manasi.bodas@sgapl.net

+91 80824 66052 / +91 98210 43510

www.sgapl.net