

#### **APOLLO TYRES LTD**

7 Institutional Area Sector 32 Gurgaon 122001, India

T: +91 124 2383002 F: +91 124 2383021 apollotyres.com

GST No.: 06AAACA6990Q1Z2

ATL/SEC/21 June 17, 2022

The Secretary,	The Secretary,
BSE Ltd.	National Stock Exchange of India Ltd,
Phiroze Jeejeebhoy Towers,	Exchange Plaza,
Dalal Street,	Bandra-Kurla Complex,
Mumbai – 400001.	Bandra (E),
	Mumbai - 400 051

#### **Sub: Investor Presentation**

Dear Sirs,

Pursuant to Regulation 30(6) and 46(2) of the SEBI (Listing Obligations and Disclosure Requirements) Regulations, 2015, please find attached herewith the Investor Presentation to be shared at the "Apollo Tyres-Corporate Day 2022" scheduled as follows: -

Day/Date	Organized by	Venue
Friday, June 17, 2022	Apollo Tyres Ltd.	Webinar
3:30 PM (IST)		

This information/ presentation is also available on the website of the Company i.e. www.apollotyres.com.

This is for your information and records.

Thanking You
Yours Sincerely
For APOLLO TYRES LTD

(SEEMA THAPAR)

leana thoyang

Company Secretary & Compliance Officer









### **Disclaimer**

These materials have been prepared by Apollo Tyres Limited together with its subsidiaries (the "Company"), are for informational purposes only and do not constitute a prospectus or an offer document, or form part of an offer, solicitation or invitation of any offer to purchase or subscribe for any securities of the Company in any jurisdiction, nor should these materials or any part thereof form the basis of, or be relied upon in any connection with, any contract, commitment or investment decision whatsoever.

These materials have not been independently verified. No representation or warranty, expressed or implied, is made and no reliance should be placed on the accuracy, fairness or completeness of the information presented or contained in these materials. None of the Company or any of its directors, officers, affiliates, advisers or representatives accepts any liability whatsoever for any loss howsoever arising from any information presented or contained in these materials is subject to change without notice and its accuracy is not guaranteed.

These materials contain statements that constitute forward-looking or belief statements. These statements include descriptions regarding the intent, belief or current expectations of the Company or its management and information currently available with them including with respect to the consolidated results of operations and financial condition of the Company. These statements can be recognized by the use of words such as "expects," "plans," "will," "estimates," "projects," "believes," "intends," or words of similar meaning. Such forward-looking statements are not guarantees of future performance and involve risks and uncertainties, and actual results may differ from those in the forward-looking statements as a result of various factors and assumptions. Neither the Company nor any of its advisors or representatives, on behalf of the Company assumes any responsibility or obligation to update or revise forward-looking statements to reflect future events or circumstances.

In no event shall the Company be responsible to any person or entity for any loss or damage, whether direct, indirect, incidental, consequential or otherwise, arising out of access or use or dissemination of information contained in this presentation, including, but not limited to, loss of profits. You acknowledge that you will be solely responsible for your own assessment of the market and the market position of the Company and that you will conduct your own analysis and be solely responsible for forming your own view of the potential future performance of the business of the Company.

No representation, warranty, guarantee or undertaking (express or implied) is made as to, and no reliance should be placed on, the accuracy, completeness or correctness of any information, including any projections, estimates, targets and opinions, contained herein, and no liability whatsoever is accepted as to any errors, omissions or misstatements contained herein and, accordingly, none of the Company, its advisors and representative and any of its or their affiliates, officers, directors, employees or agents, and anyone acting on behalf of such persons accepts any responsibility or liability whatsoever, in negligence or otherwise, for any loss or damage, direct, indirect, consequential or otherwise arising directly or indirectly from use of this presentation or its contents or otherwise arising in connection therewith.

This presentation includes certain industry data and projections that have been obtained from industry publications and surveys. Industry publications and surveys and forecasts generally state that the information contained therein has been obtained from sources believed to be reliable, but there is no assurance that the information is accurate or complete. Neither the Company nor any of its advisors or representatives have independently verified any of the data from third-party sources or ascertained the underlying economic assumptions relied upon therein. All industry data and projections contained in this presentation are based on data obtained from the sources cited and involve significant elements of subjective judgment and analysis, which may or may not be correct. For the reasons mentioned above, you should not rely in any way on any of the projections contained in this presentation for any purpose.

The distribution of these materials in certain jurisdictions may be restricted by law and persons into whose possession these materials comes should inform themselves about and observe any such restrictions.

THIS PRESENTATION AND INFORMATION CONTAINED HERE IS NOT INTENDED FOR PUBLICATION OR DISTRIBUTION IN, AND DOES NOT CONSTITUTE AN OFFER OF SECURITIES IN, THE UNITED STATES. NO SECURITIES OF THE COMPANY HAVE BEEN OR WILL BE REGISTERED UNDER THE U.S. SECURITIES ACT OF 1933, AS AMENDED, OR WITH ANY SECURITY REGULATORY AUTHORITY OF ANY STATE OR OTHER JURISDICTION OF THE UNITED STATES AND, ACCORDINGLY, MAY NOT BE OFFERED, SOLD, PLEDGED OR OTHERWISE TRANSFERRED WITHIN THE UNITED STATES EXCEPT PURSUANT TO AN EXEMPTION FROM REGISTRATION UNDER THE SECURITIES ACT OR PURSUANT TO AN EFFECTIVE REGISTRATION UNDER THE SECURITIES ACT AND/OR ANY APPLICABLE U.S. STATE OR LOCAL SECURITIES LAWS.

By accessing this presentation, you accept that this disclaimer and any claims arising out of the use of the information from this presentation shall be governed by the laws of India and only the courts in New Delhi, India, and no other courts, shall have jurisdiction over the same.





### **Vision**

DRIVING PROGRESS, TOGETHER

**Purpose** 

**ENABLING EXCELLENCE** 

**Value** 

FOLLOWING ONE TAKING OUR PASSION FAMILY RESPONSIBILITY



# Performance Goals (FY 26)

Revenue Goal \$5Bn

**EBITDA > 15%** 

**ROCE = 12% to 15%** 

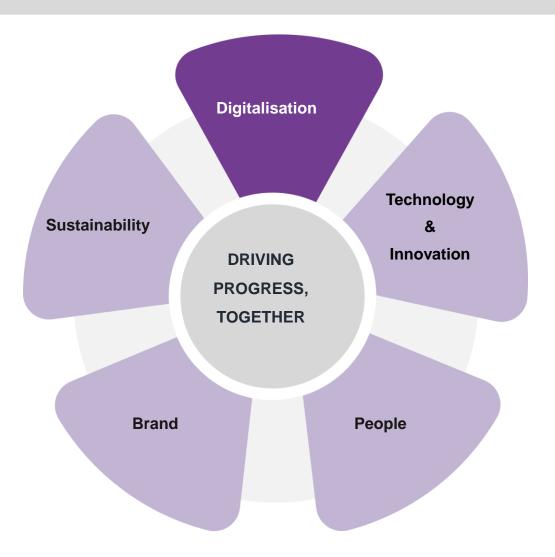
Net Debt: EBITDA < 2

# **Enabling Excellence – 5 Key Enablers**



# **Digitalisation**

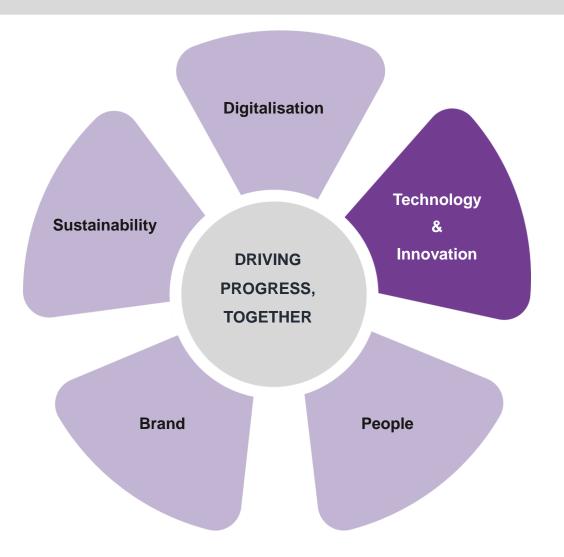
### **Business Growth, Efficiency Improvements and Risk Mitigation**



- Innovate New business / Revenue models, CRM and enhanced customer service
- Connect Supply chain digitalisation
- Industry 4.0 Build on the IOT installation with AI / ML to drive productivity increase & cost reduction
- Standardise Automation / Standardizing of processes
- IT infrastructure modernization

# **Technology & Innovation**

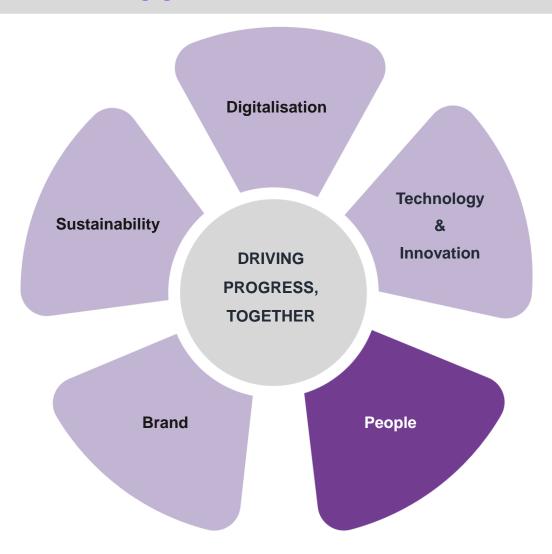
### **Drive Product Leadership and Maintain Technology Readiness**



- Consistent focus on investments in R&D and product excellence for long term
- New product launches and range extension
- Focus on EVs
- Help manufacturing improve cost competitiveness
- Supporting sustainability initiatives
- Increased focus on enabling technologies like sensor technology, advanced material development

# **People**

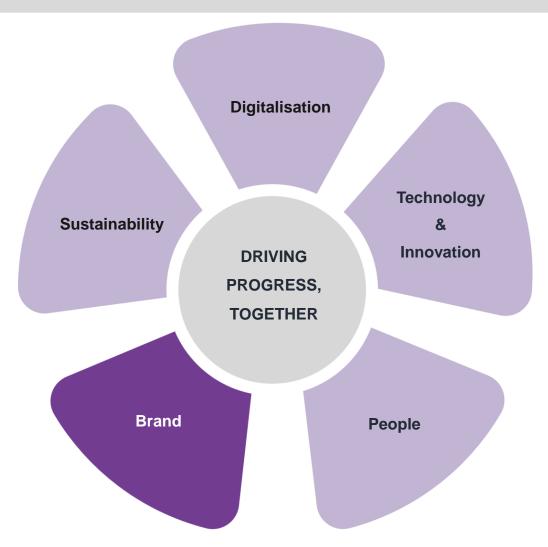
### **Attract, Engage and Retain Best Talent**



- Apollo One Family
- Diversity and Inclusion
- Employee Engagement and Retention
- Professional Growth and Career Advancement
- Succession Planning

### **Brands - India**

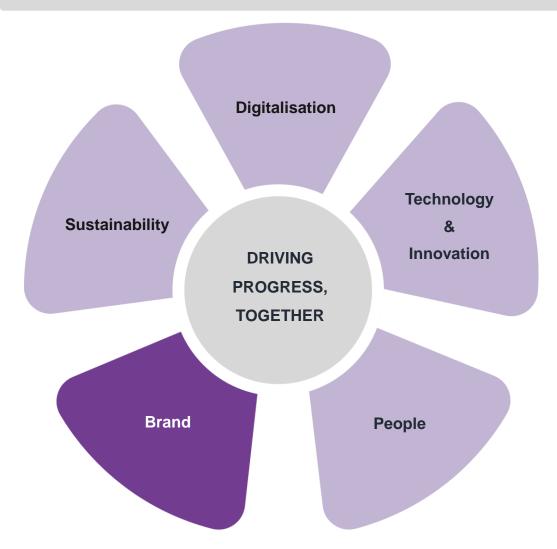
### **Brand Leadership in India**



- Full range player with leadership in radial technology
- Focus on growth and success of both brands
- Increasing focus on brand building and marketing
- Leveraging new age tools (digital marketing) to maximise reach and optimise costs
- Institutionalizing marketing platforms (Manchester United and ISL) for brand building, Brand Ambassadorship of Sachin and Creation of communities like Bad Road Buddies

# **Brands – Europe / North America**

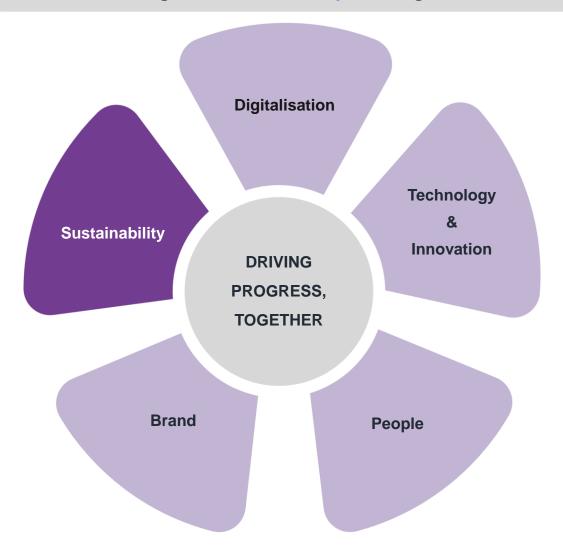
### **Driving Premiumisation**



- Gaining footprint in geographies with big profit pool (Europe / North America)
- Increasing association with marquee German OEMs in Europe
- Strong focus on UHP / UUHP segments
- New launches, winners in test results in key geographies like Europe and North America, increasing focus on brand building, customer engagement and leadership in fast growing All Season Segment (Europe)
- Focus on increasing presence in south west Europe and North America while adding on to healthy presence in west and central Europe

# **Sustainability**

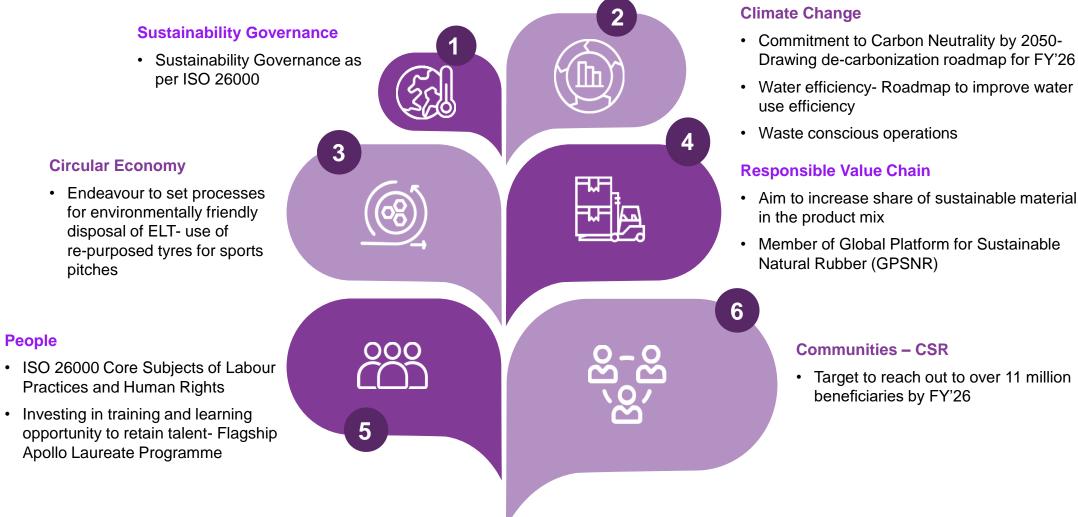
### **Ensure Long Term Sustainability and target to be Carbon Neutral**




- Sustainability Governance
- Circular Economy
- People
- Climate Change
- Responsible value chain
- Communities

# **Sustainability**

### FY'26 Roadmap





# **Apollo Tyres Snapshot (FY22)**





INR 209,476 Mn

Consolidated Revenue



12.3%

Consolidated **EBIDTA Margin** 



7%

Consolidated **5 Yr EBIDTA CAGR** 



INR 6,386 Mn

Consolidated Net Profit



2.3%

CSR Spend % of 3 Yr Average Standalone **Net Profit** 



32%

Dividend % of Net Profit Dividend - INR 3.25/share



1.8x

Net Debt/EBIDTA



INR 18,462 Mn

Capex Outlay



AA+ (LT), A1+ (ST)

Credit Rating CRISIL



1.5%

R&D Spend as % of Revenue



28%

Water recycled



19,000+

Total workforce

# **Company Overview**



#### Leading global tyre manufacturer

- Incorporated in 1972
- · A full range player
- Long standing client relationship with many of the marquee OEMs across the globe
- Listed on both NSE and BSE with an approximate current Market Capitalisation of INR 120,000 Mn



# Strong brands with leading market position

- India: #1 in Truck & Bus and Passenger vehicles
- Europe: Premium market position in fast-growing passenger car segments



# Experienced leadership team & board, and backed by long-term PE investor

- · Experienced leadership team
- Strong Board: 7 independent directors & 7 Nonindependent Directors
- Backed by long-term marquee private equity Warburg Pincus



#### Deep distribution network built over time

- 7,200 Dealers (India)
  - o 7,200 Touchpoints (Rural India)
- 7,000 Dealers (Europe)



# State of art production facilities and continued focus on R&D

- 7 Manufacturing Plants (India: 5, Europe: 2)
- 2 R&D centres (Asia/Europe) and 1 testing centre (Europe)
- Opened Digital Innovation Hub in London. The Hub will use Artificial Intelligence and Machine Learning technologies to solve complex manufacturing problems
- Podium positions garnered in European and North American PCLT test results

### Key Performance Indicators

Revenue (INR Mn)	
FY18	150,977
F <u>Y19</u>	175,488
FY20	163,502
FY21	173,970
FY22	209,476

EBITDA (INR Mn) & EBITDA Margins (%)				
FY18	16,536 (11%)			
FY19	19,586 (11%)			
FY20	19,386 (12%)			
FY21	27,975 (16%)			
FY22	25,741 (12%)			

Capital Expenditure Outflow (INR Mn)				
FY18	31,017			
FY19	22,932			
FY20	28,361			
FY21	11,902			
FY22	18.462			

# **Key Milestones**

#### **1991**

 Second Plant in Limda, Gujarat

#### 1995

 Acquired plant in Kalamassery, Kerala



#### 2013

- Global R&D Center, Netherlands
- Partnered with Manchester United



#### 2016

 Launched two-wheeler tyres in India



#### 2017

 Second plant in Hungary, Europe

1977

1991-1995







#### 2016-2017

#### 1977

 First Plant in Perambra, Kerala



 Acquired Dunlop Tyres, South Africa

#### 2009

 Acquired Vredestein Banden BV, Netherlands

#### 2010

- All Radial Plant in Oragadam,
- Tamil Nadu



#### 2014

- Global R&D Center Asia, India
- Exit from South African manufacturing operations

#### 2015

 Acquired Reifencom, German Tyre Distribution company



#### 2020

- Warburg Pincus invested in the company
- Radial plant in Andhra Pradesh, India

2018-2022

Specialization of Dutch Plant

#### 2022

 Strategic partnership with TATA Power to deploy EV charging stations across India

Apollo Tyre's growth has been driven by a well thought out strategy of organic and inorganic initiatives

# **Eminent Board of Directors with Wide Ranging Expertise**



Onkar Kanwar Chairman



Neeraj Kanwar Vice Chairman & Managing Director



Akshay
Chudasama
Independent
Director

Regional Managing Partner
Shardul Amarchand
Mangaldas & Co



Gen. Bikram Singh (Retd.) Independent Director

Former Chief of Indian Army



Francesco Crispino Independent Director Co-Founder Greater Pacific Capital



Francesco
Gori
Non Independent
Director
Former CEO, Pirelli Tyre



Director

Former Ambassador to
Hungary & Assistant
Secretary General (UN)



Pallavi Shroff Independent Director

Regional Managing Partner Shardul Amarchand Mangaldas & Co



Steinmetz

Non Independent

Director

Former Chief of International Business, Continental AG



Sharma
Non Independent
Director

President (APMEA) &

Whole-Time Director



Sunam
Sarkar

Non Independent
Director

President & Chief Business
Officer



Mehta
Independent
Director
Former Chairman
Shell Group of Companies



Vishal
Mahadevia
Non Independent
Director

MD, Head of
Warburg Pincus India



Independent
Director

Former Comptroller and
Auditor General of India

Rai

# **Strong Management Team with Deep Experience**



**Onkar Kanwar** 

Chairman



**Neeraj Kanwar** 

Vice Chairman & Managing Director



Benoit Rivallant
European Operations

Total Experience: 34 years Years with Apollo Tyres: 8



Daniele Lorenzetti
Research & Technology

Total Experience: 28 years Years with Apollo Tyres: 6



Gaurav Kumar Finance & Legal

Total Experience:29 years Years with Apollo Tyres: 18



**Hizmy Hassen**Digitalisation & IT

Total Experience: 26 years Years with Apollo Tyres: 2



K Prabhakar Projects

Total Experience: 41 years Years with Apollo Tyres: 33



Satish Sharma

Asia Pacific, Middle East & Africa Operations

Total Experience: 33 years Years with Apollo Tyres: 25



**Sunam Sarkar** 

Sustainability, Human Resources, Communications, Procurement and Supply Chain

Total Experience: 33 years Years with Apollo Tyres: 23



Yoichi Sato

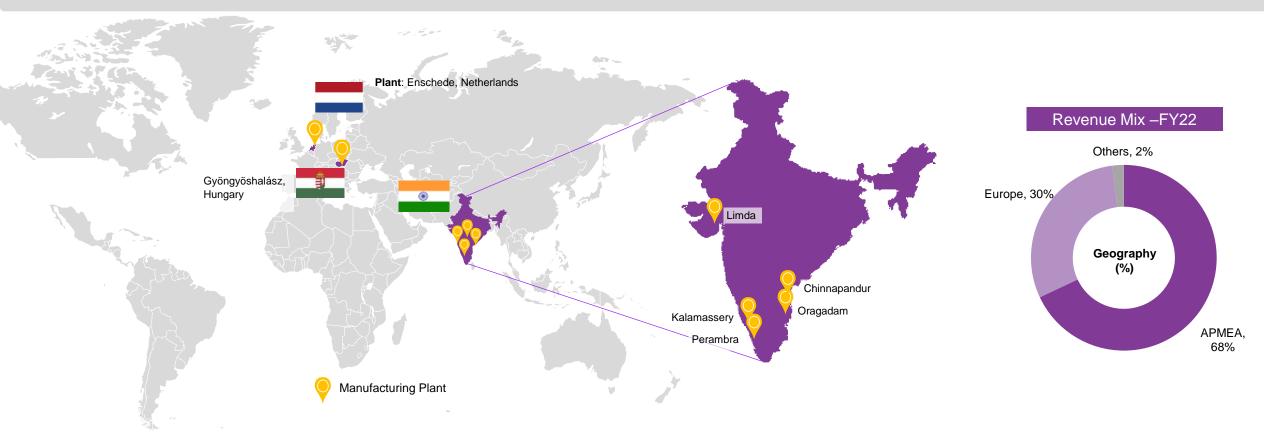
Quality, Health, Safety

<u>& Environment</u>

Total Experience:25 years Years with Apollo Tyres: 3

# **Manufacturing Facilities**

#### Sales to more than 100 countries worldwide



#### Extensive distribution network in India-

- ~7,200 dealers
- 143 sales offices including regional and area offices
- 17 Regional distribution centers servicing 143 stocking points
- Wide specialist network: Apollo Super Zone, Apollo Zone, Apollo CV Zone, Apollo Farm Zone, Apollo Point

#### Distribution network across Europe-

- ~7,000 dealers
- 11 European National Sales Offices with sales personnel and local distribution warehouses
- Further enhanced presence through acquisition of Reifencom which operates across 6 countries in Europe and has 37 stores in Germany

# R&D and Technology (1/2)

- Established R&D centres of excellence in Asia & Europe
- Established Original Equipment Manufacturer (OEM) focussed R&D centre in Germany
- Well qualified and experienced team of ~425 scientists
- Driving innovation, developing future technologies and winning products for home and focus markets
- Over 200 patents filed on tyre technology across the global business

#### **Podium Positions**







Date	Agency	Recommendation	Position	Tyre Model
Mar-22	AutoBild Sportscars	Exemplary	1st	Vredestein Vorti +
Mar-22	AutoBild Sportscars	Good	2nd	Vredestein Vorti +
Mar-22	AutoZeitung	Highly Recommended	2nd	Vredestein Ultrac
Mar-22	Tire Rack	Podium	1st/ 2nd	Vredestein Quatrac Pro
Oct-21	AutoBild Sportscars	Exemplary	3rd	Vredestein Wintrac Pro

#### R&D Expenditure (INR Mn) 4,114 3,882 3,249 3,235 3,227 2.4% 2.3% 1.9% 1.5% FY18 FY19 FY20 FY21 FY22 R&D (INR Mn) ── % of Revenue

# R&D and Technology (2/2)

### **Tyre Sensors**



#### **RFID TAG**

- RFID Tag technology enhances tyre identification for fleet and customer services
- RFID Tag technology has been developed and market implementation is expected in the near future



#### **TPMS**

- TPMS (Tyre Pressure Monitoring System) enables connected fleet and customer services, boosting operational efficiency through lower fuel consumption and enhanced tyre life
- TPMS technology has been developed and market implementation is expected in the near future



### **EV Tyres**



### **Replacement Market**

- Dedicated tyre product lines for EV have been developed for Apollo Tyres reference markets
- Key benefits:
  - Improved RRC for higher efficiency of EVs
  - Lower noise
  - Improved comfort



#### **OEM**

 Both in India and Europe several tyre development activities are running with premium OEMs for new generation of EV vehicles / platforms

# **OEM Partnerships**
































































# **Awards & Recognitions**

#### Leadership

#### **Customer Services**

#### **Human Resources**



Onkar S Kanwar awarded Order of the Rising Sun, Gold and Silver Star by Japanese Govt.



Onkar S Kanwar awarded with the Officers Cross (Civilian Division) of the 'Order of Merit' of Hungary



Excellence in Customer Delight Award - Hyundai Motors India



Cannes: Silver Lion for 'Adopt a Pothole



Marketing / PR

Cannes: Golden Dolphin for Marketing Communication



India's Best Companies to Work for

#### **CSR**

ICSI CSR Excellence Awards

#### Manufacturing



Tire Manufacturer of the Year. by Tire Technology International



EY Entrepreneur of the Year - Manufacturing

#### **Risk Management**



Masters of Risk at the India Risk Management Awards by CNBC-TV18

#### **Innovative and Winning Products**



Golden Peacock Award for Innovative Product/Service



CMO Sustainability award (marketing strategy) at the Pitch CMO Awards

#### Awarded by Award Category National Convention on Quality Concepts (NCQC) - 2021 **QCFI** Quality CSR Health Impact Awards - 2021 Health CSR Project- Campaign of the Year Category Integrated Health & Wellbeing Council Year **Corporate Governance Awards** Awarded by 2017 Compliance Team Award Compliance 10/10 Awards (Promoted by BSE) 2017 Golden Peacock Award for Risk Management Institute of Directors 2018 Golden Peacock Award for Excellence in Corporate Governance Institute of Directors Compliance Program Award Compliance 10/10 Awards (Promoted by BSE) 2019

# **Marketing Highlights**

- Continued association with Manchester United FC
- Partnership with Indian Super League & Chennaiyin FC
- Vredestein Launch in India

#### Recent customer engagement activities:


- Consistent focus on new product launches
  - Abhimanyu Virtual Product Launch with Sachin Tendulkar
  - Apterra Cross Product Launch
- BOFO e-commerce Portal Launch
- 'Vehicle and Tyre Care during Lockdown' initiative
- Apollo Farm Power Awards in Collaboration with ICFA (Indian Chamber & Food Agriculture)
- 'Apollo Swastha Saathi': initiative in the CV space, driver connect programme to ensure their health and safety
- 'Apollo Saarthi": Industry first exclusive digital influencer marketing program targeting fitters.
- 'Bad Road Buddies Initiative': Community engagement initiative for SUV and 2W enthusiasts























### **Environment**

#### **Climate Change Strategy**

- Conducted Climate Risk Assessment as per Taskforce on Climate related Financial Disclosures (TCFD) Framework.
- Established Environment Working Group with a core focus on 3 areas
  - 1. Carbon Neutrality
  - 2. Water Conservation
  - 3. Waste Management
- Carbon Neutrality
  - Independently assured Carbon Footprint Includes Scope 1, 2 and 3 (even value chain emissions that are not owned by the organisation)
  - Ambition to be Carbon Neutral by 2050
  - Developing a decarbonisation roadmap and short-term goals for 2026 and 2030
  - Renewable energy Aspirational target to increase renewable power share to 25% of total power consumed by FY'26.
  - Plan to decrease Value Chain Emissions initiated. Pilot on using electric vehicles for last mile delivery
- Upstream raw material partners are expected to comply with Apollo's Partnership Pact (APP) and integrate environmental, occupational health & safety, human
  rights and labour policies into their business; 80% Raw material suppliers endorsed APP
- Member of Global Platform of Sustainable Natural Rubber, Champion of India Chapter

#### **Biodiversity Conservation (A Global Theme)**

- Projects in Europe and India.
- Revitalization of the City Stream Project Enschede, Netherlands; Conservation of Bukk National Park, Gyöngyöshalász, Hungary and Mangrove Conservation Project in Kannur, Kerala, India.

### **Social**

### India - Target to reach out to over 11 million beneficiaries by FY'26

➤ Healthcare for Trucking Community - Reached out to over 7.2 million beneficiaries through 32 Apollo Tyres Healthcare Centres, in 19 States. Included COVID vaccinations, over 1,50,000 Trucking community vaccinated

TARGET - 10 million FY'26





Solid Waste Management and Sanitation - Reached out to over 5 Lakh beneficiaries through all projects 'A Swachh Bharat Abhiyaan' (Clean India) initiative

TARGET - 7,00,000 FY'26







➤ Livelihood for rural women - Reached out to over 15000 women beneficiaries. EkNaam campaign to promote livelihood for rural women TARGET - 20,000 FY'26







Biodiversity Conservation - Reached out to around 1,75,000 beneficiaries on conservation

TARGET - 5,00,000 FY'26



### **Europe - Communities Development**

#### **Healthcare Support to Community -**

- Construction of kid's playroom in Gyöngyöshalász hospital
- Support to camps for the children suffering from Cancer
- Blood donation camps
- Mask donation drive for community (COVID relief)
- Financial support to Gyöngyöshalász hospital
- Modernisation of the Kindergarten

#### **Support to Students -**

 Provided food, transportation, and shelter support to Indian students in its manufacturing facility located at Gyöngyöshalász during Ukraine war

### Governance

#### **A Strong Board**

- More than 90% attendance in board meetings held in FY22
- Eminent people with strong Industry experience across domains
- Strong governance model in place with representation from industry leaders and independent board members in various committees
  - Audit Committee
  - Stakeholders Relationship Committee
  - Risk Management Committee
  - Nomination and Remuneration Committee
  - CSR Committee
  - Business Responsibility and Sustainability Committee

#### **Code of Conduct and Anti-corruption**

- Formulated a Code of Conduct for all employees along with a vigil mechanism through Whistle Blower Policy
- Zero-tolerance approach towards corruption

#### **Fair Operating Practices**

• As a responsible organization, identifies, adopts, and applies standards of ethical behavior appropriate to its purpose and activities

#### **Fair competition**

• Committed to conducting business affairs in a fair and ethical manner that promotes open and fair competition in its best interests and its business partners



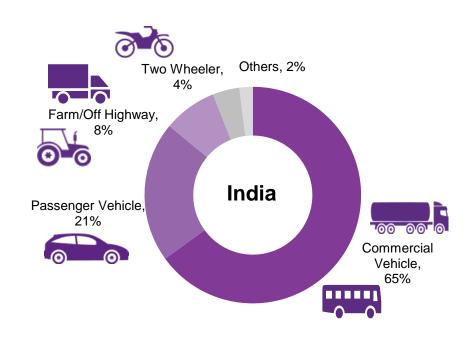
## **Our Brands & Product Portfolio**

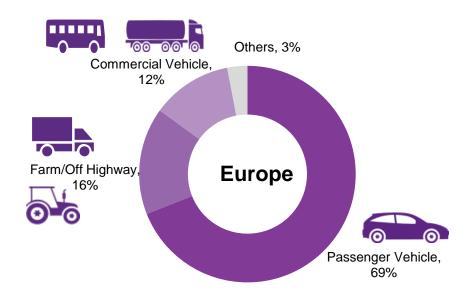
### **Well Positioned Multi-Brand Strategy Across Different Segments**

		 	Passenger Car Tyres		1 				
Pricing Segment	Brand	Brand Positioning	Summer Tyres	Winter Tyres	All Season Tyres	Commercial Vehicle Tyres	Farm/Off Highway Tyres	Two Wheeler Tyres	Bicycle Tyres
Тор	<b>VREDESTEIN</b> TIRES	Global Niche Premium	<b>√</b>	<b>√</b>	<b>√</b>		✓	<b>✓</b>	<b>√</b>
Medium	apollo	Global	<b>√</b>	<b>√</b>	<b>√</b>	<b>√</b>	<b>√</b>	<b>√</b>	

## **Balanced Business Portfolio**

### **Product Revenue Mix - FY22**







### **Product Portfolio**

### **Commercial Vehicle Segment**



- Leadership in the commercial vehicle segment in India, with a market share of ~30%
- The company caters to all segments under commercial vehicle – HCV, LCV and SCV
- Launched TBR products in Europe and North America with positive initial response

### **Passenger Vehicles Segment**



- One of the leading players in India with ~20% market share
- Recently launched premium Vredestein brand in India
- Gaining traction in premium segment in Europe (UHP/UUHP)
   & North America
- Leadership position in fast-growing all-season segment in Europe

### **Two-Wheeler Segment**



- Forayed into Two-wheelers segment in India in 2016 by unveiling "Apollo ACTI" series
- Launched "Apollo Alpha" India's first "zero degree" steel belted motorcycle radial tyre in 2018
- Two-pronged strategy:
  - Focussing on premium end of the market with its Alpha range (in house production)
  - Leveraging outsourced production for commuter sizes - helps establish market presence, incentivize dealer network and explore opportunities for cross selling

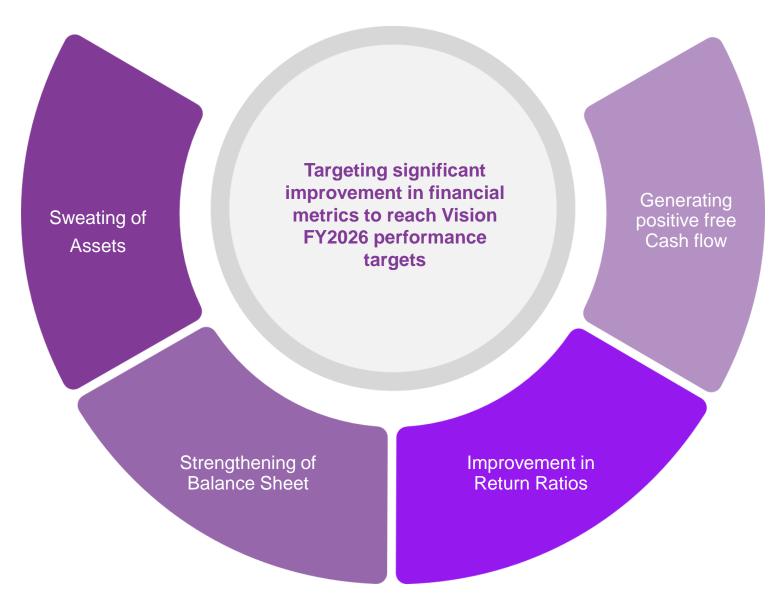
### Farm/Off-Highway Segment



- Focused on three key sub-segments: Agriculture, Industrial and Earthmovers
- Targeting markets in both India and Europe with best in class products

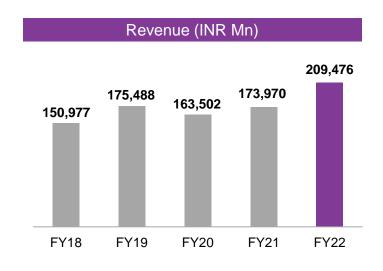


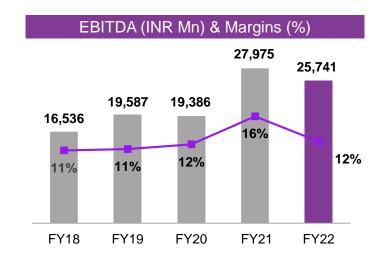
# **Key Areas of Focus**

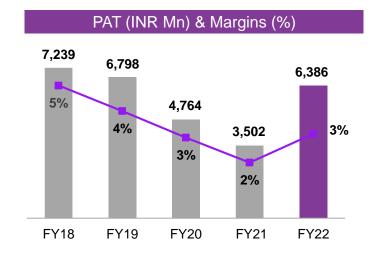


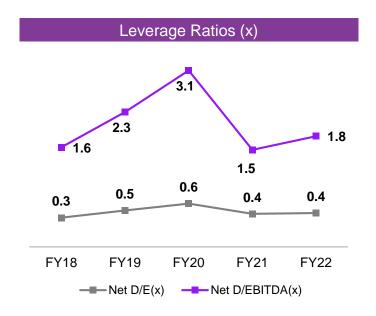


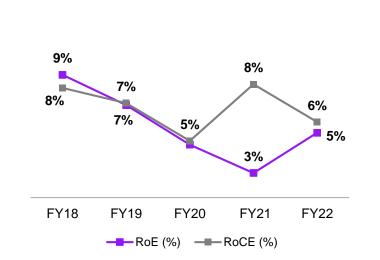
### **Historical Consolidated Financial Performance**



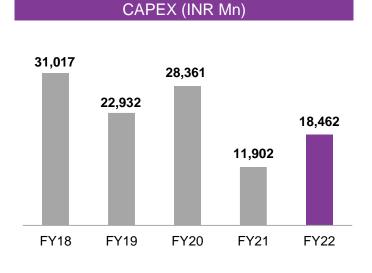








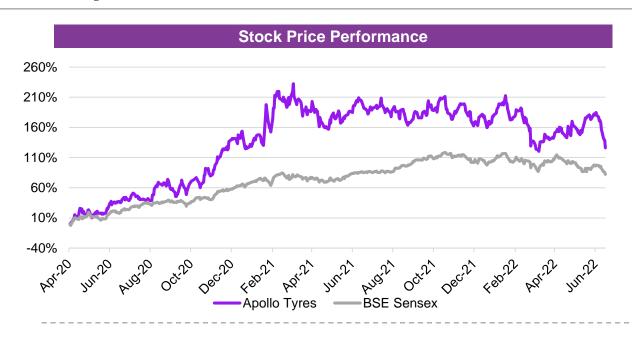
ROE & RoCE (%)

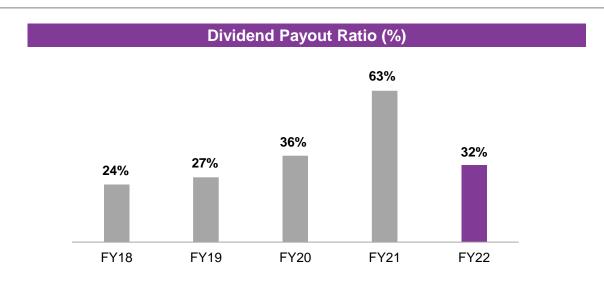


# **Historical Consolidated Income Statement**

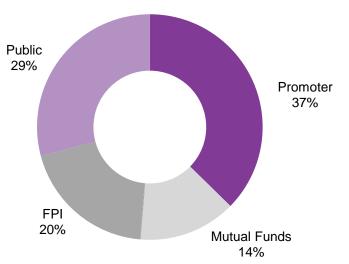
Particulars (INR Mn)	FY18	FY19	FY20	FY21	FY22
Revenue	150,977	175,488	163,502	173,970	209,476
Expenses	134,441	155,902	144,116	145,995	183,735
EBITDA	16,536	19,586	19,386	27,975	25,741
EBITDA Margin (%)	10.9%	11.2%	11.9%	16.1%	12.3%
Other Income	1,142	1,231	237	1,294	1,235
Depreciation	5,926	8,126	11,381	13,150	13,997
Finance Cost	1,629	1,811	2,808	4,430	4,444
Share of Profit/Loss in Associates/Joint venture	-	1	-	-	1
Exceptional items	-	(2,000)	-	(6,077)	(59)
PBT	10,123	8,881	5,434	5,612	8,477
Tax	2,884	2.083	670	2,110	2,091
Net Profit	7,239	6,798	4,764	3,502	6,386
Net Profit Margin (%)	4.8%	3.9%	2.9%	2.0%	3.1%

# **Capital Market Data**





### Shareholding Pattern as on 31st March 2022



#### **Top Marquee Shareholders as on 31st March 2022**

Shareholder	% Shareholding
Warburg Pincus Affiliates	18.0%
HDFC Trustee Company Ltd	8.3%
ICICI Prudential Asset Management Co. Ltd.	1.4%
HDFC Life Insurance Company Ltd	1.2%
Franklin Templeton Asset Management (India) Pvt. Ltd.	1.1%



For further details please feel free to get in touch with the IR team

Himanshu Sharma
Head – IR & Budgeting
himanshu.sharma1@apollotyres.com

# Thank you

