



The Secretary
Listing Department,
BSE Limited,
1st Floor, Phiroze Jeejeebhoy Towers
Dalal Street, Mumbai 400001
Scrip Code: 540975

The Manager,
Listing Department,
The National Stock Exchange of India Ltd
Exchange Plaza, C-1, Block G
Bandra Kurla Complex
Bandra (East), Mumbai 400051
Scrip Symbol: ASTERDM

Dear Sir/Madam,

Sub: Investor Presentation for the quarter and year ended March 31, 2022

With reference to the captioned subject, please find enclosed the Investor Presentation on the Company's performance for the quarter and year ended March 31, 2022.

Kindly take the above said information on record as per the requirement of SEBI (Listing Obligations and Disclosure Requirements) Regulations, 2015.

Thank you

For Aster DM Healthcare Limited

Hemish Purushottam

Company Secretary and Compliance Officer



INVESTOR PRESENTATION

For the quarter and year ended 31st March 2022

Disclaimer

- This presentation has been prepared by Aster DM Healthcare Limited (the "Company"), content of which was compiled from sources believed to be reliable for informational purposes only and are based on information regarding the Company and the economic, regulatory, market and other conditions as in effect on the date hereof. Subsequent developments may impact the information contained in this presentation, which neither the Company nor its advisors or representatives are under an obligation to update, revise or affirm. Contents in the Presentation do not constitute or form part of an offer or invitation for sale or subscription of or solicitation or invitation of any offer to buy or subscribe for any securities, nor shall it or any part of it form the basis of or be relied on in connection with any contract, commitment or investment decision in relation thereto in India, the United States or any other jurisdiction.
- Prospective and existing investors should make their own evaluation of the Company as the information provided here does not purport to be all inclusive or to contain all of the information a prospective or existing investor may desire. Interested parties shall conduct their own due diligence and investigation on the information, before relying and acting thereon. Company makes no representation or warranty as to the accuracy or completeness of this information and shall not have any liability for any representations (expressed or implied) regarding information contained in, or for any omissions from, this information or any other written or oral communications transmitted to the recipient in the course of its evaluation of the Company.
- This presentation may contain certain "forward looking statements", which are based on certain assumptions and expectations of future events. Actual future performance, outcomes and results may differ materially from those expressed in forward-looking statements as a result of a number of risks, uncertainties and assumptions. Though such forward-looking statements are based on reasonable assumptions, it can give no assurance that such expectations will be met. Neither the Company nor any of its advisors or representatives assumes any responsibility to update forward-looking statements or to adapt them to future events or developments.





VISION

A Caring Mission with a Global Vision to Serve the World with Accessible and Affordable Quality Healthcare.







We'll Treat You Well

Aster DM Healthcare – Evolution

Building the foundations

1987: Commenced operations as a single doctor clinic in Dubai

1995: Launched first specialty medical centre in Dubai

1987-2000

New geographies, segments and service offerings

2003: Expansion to new geography – Qatar (Clinics)

2005: Entry into hospital segment through Al Rafa Hospital (UAE)

2006: Entry into premium segment -Medcare Hospital (UAE)

2001-2007

2001: Commenced operations at MIMS Hospital in Kozhikode, Kerala

2008: Private Equity Investments: First Round



Brand "Aster" was formed, private equity investment, further expansion

2008-09: Entry into Oman - Al Raffah Hospital in Muscat (Oman), added another in Sohar (Oman)

2010: Consolidation of group's medical facilities under the brand Aster

2011: Minority stake in Sanad hospital (KSA); Acquisition of Medicom Pharmacy group (UAE)

2012: Medcare Orthopaedics and Spine Hospital (Dubai); Acquired Majority stake in Al Shafar Pharmacies (UAE)



2008: Acquired Majority stake in Prerana Hospital, Kolhapur

2012: Private Equity Investments; Second Round





Robust Growth across all segments and geographies; Rapid **Expansion in India**

2015: First clinic in Bahrain and in the Philippines

2016: Increased stake up to 97% in Sanad Medical Care (KSA)

2016: Medcare Women and Children Hospital (UAE)

2017: Medcare Hospital (Sharjah, UAE) and Aster Hospital in Doha, Qatar

2018: Aster Hospital - Qusais (Dubai, UAE)



2014: Acquired Management rights in Aster CMI Bengaluru

2014: Inaugurated Aster Medcity in Kerala

2014: Acquired majority stake in Sainatha Hospitals, Andhra Pradesh

2016: Acquired majority stake in Dr. Ramesh Hospital

2016: Acquired O&M rights in DM Wayanad Institute of Medical Sciences, Wayanad

2017: 0&M contract with Rashtreeya Sikshana Samithi Trust

2018: Acquired majority stake in Sanghamitra Hospitals

Growth and Diversification into aligned businesses across geographies

2019: Acquisition of Cedars Hospital (Dubai, UAE) and Al Khair Hospital (Ibri, Oman)

2019: Acquired Wahat Al Aman Home Healthcare LLC

2020: Aster Hospital Sonapur – Dubai, U.A.E

2022: Aster Hospital, Sharjah



2019: Aster MIMS Hospital – Kannur, Kerala

2019: Aster RV Hospital – Bengaluru, Karnataka

2020: Aster Labs – Bengaluru, Karnataka

2021: Aster Whitefield Women &

Children Hospital – Bengaluru, Karnataka

2021: Women & Children Wing at MIMS Kottakkal, Kerala

2021: Aster Pharmacy - India

2022: Aster Mother Hospital – Areekode, Kerala



200

Business Overview (FY)



Hospitals

GCC: 13 India: 14

<<

One of the **Largest Private Healthcare** service providers operating in Asia (GCC & India)



5,065⁸ Capacity Beds

GCC: 1,160 India: 3,905



120 **Clinics**

GCC: 109 India:11

<<

Presence in 7 Countries

(UAE, Saudi Arabia, Qatar, Oman, Bahrain, Jordan, and India)



18.6 Mn

Patient Visits

GCC.: 16.3 Mn India: 2.3 Mn



GCC: 240 India: 1313

India: 114

<<

Largest Number of Medical Centers/Polyclinics

in the GCC



INR 10,253 Cr

Revenue⁵

GCC: INR 7,870 Cr India: INR 2,384 Cr



Net Unit Additions in FY22 Q4

Total: 48 Pharmacies | 2 Clinics | 4 Satellite Labs | 1 Reference Lab & 43 Patient **Experience Centers**

<<

One of the Largest **Chain of Pharmacies**

in the UAE



25,806* Human

Resources

Doctors⁶ : 3,279 Nurses : 7,473

: 11,751 Others⁷

Outsourced: 3,303

Notes: 1. Count is 29 including Aster Hospital, Sharjah and Aster Mother Hospital, Kerala which have commenced operations in April 22 and May 22 respectively

- 2. GCC Retail Pharmacies includes Opticals
- 3. Pharmacies in India operated by ARPPL under brand license from Aster
- 4. As on 31st March 2022, India has 2 reference labs, 12 satellite labs, 100 patient experience centers (PEC)
- 5. Revenue shown above excludes other income; Revenue FY22 calculation with decimals; GCC = INR 7,869.7 Cr, India = INR 2,383.6 Cr., Consolidated = INR 10,253.3 Cr

- 6. The above shown doctor count includes professional fee doctors working in our India hospitals 7. Other employee count in India includes the count of 370 which is for shared service support to GCC
- 8. In addition to this, Aster Hospital Sharjah and Aster Mother Hospital Areekode have commenced operations in April 22 and May 22 having 101 and 140 capacity beds, respectively
- *GCC: Doctors: 1,392 Nurses: 3,273 Others: 5,863 Outsourced: 1,092 India: Doctors: 1,887 Nurses: 4,200 Others: 5,888 Outsourced: 2,211

Geographical Footprint

United Arab Emirates
H(8) C(95) P(217)

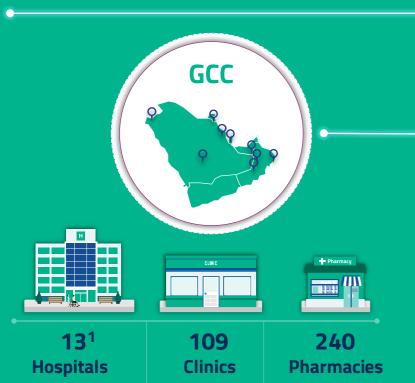
Kingdom of Saudi Arabia

Kerala H(5) C(2) P(27) L(5) PEC(48) Andhra Pradesh H(4) C(4) L(2) Karnataka H(3) C(5) P(82) L(4) PEC(52)

Oman H(3) C(6) P(6) **Qatar** H(1) C(6) P(5)

Bahrain C(2) P(2) Jordan P(10) Maharashtra H(1) L(1) Telangana H(1) P(22) L(1)

Tamil Nadu











14¹ Hospitals 11 Clinics 131² Pharmacies

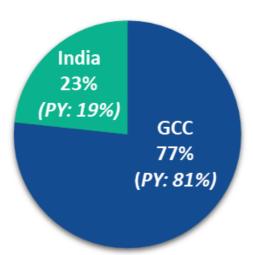
114³ Labs & PEC

1. Total count is 29 including Aster Hospital, Sharjah and Aster Mother Hospital, Kerala which have commenced operations in April 22 and May 22 respectively 2. Pharmacies in India operated by ARPPL under brand license from Aster 3. 2 reference labs, 12 satellite labs, 100 patient experience centers

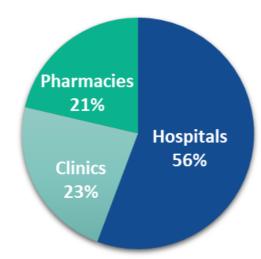
H – Hospitals C – Clinics P – Pharmacies L – Labs PEC – Patient Experience Centers

Aster DM Healthcare – Financial Overview

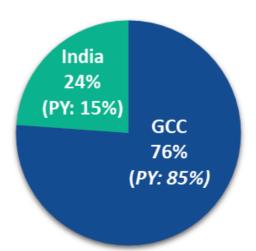




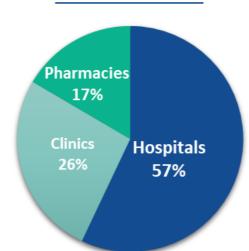
Revenue - FY22



EBITDA - FY22



EBITDA - FY22



- 1. Revenue and EBITDA shown above excludes other income 2. Above shown percentage of revenue and EBITDA by hospitals, clinics and pharmacies are calculated based on gross segmental numbers before allocation of intersegment revenue and unallocated corporate overheads 3. All the numbers above are
- post IndAS 116
- 4. Percentages in bracket represent revenue and EBITDA for PY - Previous Year

GCC Hospitals

UAE



Aster Hospital Mankhool Dubai CB:136 OB:118 2015, Leased



Aster Hospital Sonapur Dubai CB:34 OB:25 2020, Leased



Medcare Women and Children Hospital Dubai CB:111 OB:95 2016, Leased



Aster Hospital Qusais Dubai CB:158 OB:126 2018, Leased



Medcare Hospital Dubai CB:64 OB:55 2007, Leased



Medcare Hospital Sharjah CB:128 OB:100 2017, Leased



Cedars Hospital Dubai CB:20 OB:14 2019, Leased



Medcare Orthopaedics and Spine Hospital Dubai CB:33 OB:27 2012, Leased



Aster Hospital Sharjah CB:101 OB:78 2022, Leased

Oman



Al Raffah Hospital Muscat CB:72 OB:52 2009, Leased



Al Raffah Hospital Sohar CB:80 OB:62 2010, Leased



Ibri Hospital Ibri CB:31 OB:25 2019, Leased

Qatar



Aster Hospital Doha CB:61 OB:30 2017, Leased

CB – Capacity Beds OB – Operational Beds (Census)

Saudi



Sanad Hospital Riyadh CB:232 OB:194 2011, Owned

India Hospitals

Kerala Cluster



Aster Medcity Kochi, Kerala CB: 702 OB: 521 2014, Owned



MIMS Kottakkal Kottakkal, Kerala CB:340 OB:263 2013, Owned



MIMS Kozhikode Kozhikode, Kerala CB:683 OB:554 2013, Owned



Aster Mother Hospital Areekode, Kerala CB: 140 OB:127 2022, O&M



MIMS Kannur Kannur, Kerala CB:302 OB:237 2019, Owned

Karnataka & Maharashtra Cluster



Aster CMI Bengaluru, Karnataka CB:495 OB:326 2014, O&M



Aster Whitefield Women and Children Hospital Bengaluru, Karnataka CB:49 OB:37 2021, O&M



Aster RV Hospital

Bengaluru,

Karnataka

CB:235 OB:166

2019, O&M

CB – Capacity Beds OB – Operational Beds (Census)

Andhra & Telangana Cluster



Dr Ramesh Main Centre Vijayawada, AP CB:159 OB:135 2016, Leased



Dr Ramesh Guntur Guntur, AP CB:350 OB:175 2016, Leased



Dr Ramesh Labbipet Vijayawada, AP CB:54 OB:50 2016, Leased



Dr Ramesh Sanghamitra Ongole, AP CB:150 OB:130 2018, Owned



Prime Hospitals – Ameerpet Hyderabad, Telangana CB:158 OB:112 2014, Leased

Hospitals: Pipeline Projects

	Hospitals - GCC	Location	Туре	Planned Beds	Expected Completion Year	Present Status	Owned / Leased/O&M
N	Aster Hospital ²	Sharjah, UAE	Greenfield	101	Soft Launch	Operational	Leased
	Aster Hospital	Muscat, Oman	Greenfield	145	Q1 FY 2023	Finishing	Leased
· ·	Aster Hospital	Doha, Qatar	Expansion	60	Q4 FY 2024	Design	Leased
	Hospitals - India	Location	Туре	Planned Beds	Expected Completion Year	Present Status	Owned / Leased/0&M
W	Aster Hospital (Phase 1)	Trivandrum, Kerala	Greenfield	350	FY 2026	Design	Owned
	Aster Whitefield Specialty Hospital (Phase 2)	Bengaluru, Karnataka	Brownfield	275	Q2 FY 2023	Construction	Leased
	Aster MIMS Kasargod	Kasargod, Kerala	Greenfield	200	FY 2025	Design	Leased
	Aster Mother Hospital ²	Areekode, Kerala	Brownfield	140	Soft Launch	Operational	0&M
No.	Aster KLE	Bengaluru, Karnataka	Greenfield	500	FY 2026	Design	O&M

- 1. Agreement has been signed with Cayman government to set up healthcare facilities. Phase 1 involves setting up a 150-bed facility. At present, the project is under review
- 2. Aster Hospital, Sharjah and Aster Mother Hospital, Kerala have commenced operations in April 22 and May 22 respectively
- 3. Plan to add 1,000 beds in India through O&M asset light model

The Aster DM Healthcare Edge

- Revenue contribution by GCC and Indian operations stand at 77% and 23% respectively
- GCC network leveraged to promote medical value tourism to India
- Sourcing of excellent and experienced medical professionals from India
- Relatively lower cost of debt in GCC (3.5%-4.5%), at consolidated level (5.5%-6.5%)

ecades of

- Directors/officers with decades of healthcare experience
- Strong second line of management with managerial, healthcare and regulatory experience provides stability

Revenue diversification from multigeography presence with targeted and stratified segment operations

- Heterogeneous brands Medcare, Aster and Access creating a mark across multifarious economic segments
- GCC operations engirdled by stable currencies pegged to US dollars, creating an inherenthedge to currency fluctuations

Synergies Across Geographies

Proficient & Experienced Management Team

De-Risked Business Model



- Holistic healthcare solutions for people, 11 including primary, secondary, tertiary and quaternary care
- 27* Hospitals equipped with state-of-the-art equipment

Robust & Expansive Healthcare Ecosystem

- Extensive network of **120** clinics enabling patient-feeder structure
- Strategically located **371**** pharmacies serving patients across geographies

Sturdy Performance Record

- **Strong track-record** of financial, operational, societal growth trajectory in GCC
- Brisk scaling-up of operations across segments and geographies
- India contribution both increasing and improving with additional capacity and maturing of assets

Asset-Light Business Model

- Combination of leased and owned assets, with concentration of leased assets for an asset light model
- All assets in GCC (except in KSA) are leased while India has a mix of owned, leased and O&M assets
- Established units in GCC exhibit higher average return on capital employed

Touchstone of Healthcare Practices

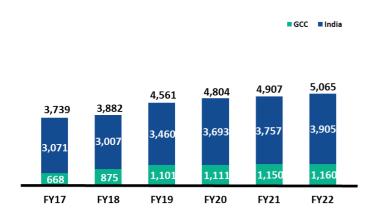
 Upholding the highest standards of patient care, echoed in numerous industry recognitions and patient endorsements

^{*} Count is 29 including Aster Hospital, Sharjah and Aster Mother Hospital, Kerala which have commenced operations in April 22 and May 22 respectively

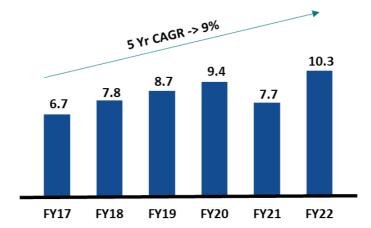
^{**} Includes 131 pharmacies in India operated by ARPPL under brand license from Aster

Growth Over the Last 5 Years

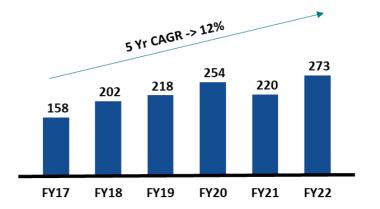
Capacity Beds



Outpatient Count (in mn)



Inpatient Count (in '000)



...Coupled with capacity creation for further growth

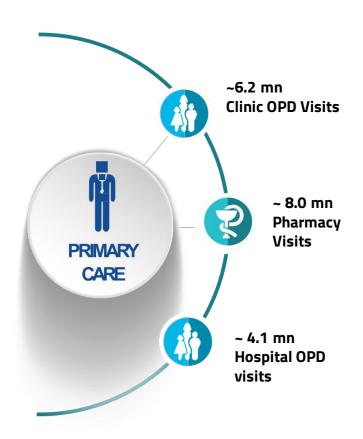
# of Units	FY17	FY18	FY19	FY20	FY21	FY22
Hospitals	18	19	24	25	27	27
Clinics	96	101	114	117	115	120
Pharmacies - GCC	202	207	219	238	223	240
Pharmacies - India	-	-	-	-	8	131
Labs & PEC - India	_	_	-	-	13	114
Total	316	327	357	380	386	632

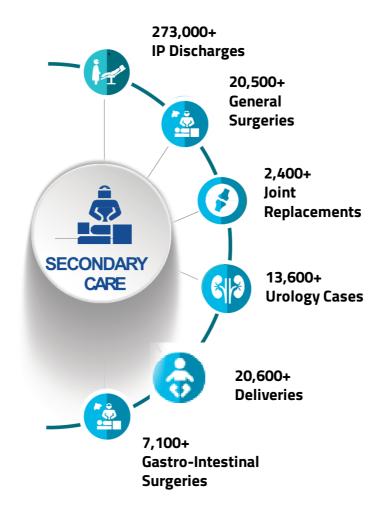
- . Out-Patient visits mentioned above does not include pharmacy visits
- 2. Operational beds shown above excludes 0&M beds of WIMS hospital which was included in bed count in the previous presentations
- 3. FY21 numbers have an impact of COVID
- 4. Pharmacies in India operated by ARPPL under brand license from Aster
- 5. As on 31st March 2022, India has 2 reference labs, 12 satellite labs, 100 patient experience centers (PEC)
- 6. Hospital count is 29 including Aster Hospital, Sharjah and Aster Mother Hospital, Kerala which have commenced operations in April 22 and May 22 respectively

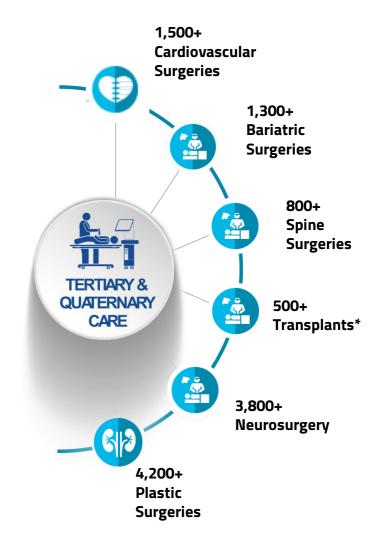


Aster - An Integrated Healthcare Provider

FY22 Operational Information







^{*}Transplants includes kidney, heart, liver, pancreas, etc.

Aster – A Healthcare Ecosystem

- Aster, over 35 years, has created a Healthcare Ecosystem across two geographical regions
- In GCC region, Aster's
 Primary Care Clinics
 act as the initial
 touchpoints in the
 patients' journey,
 while Pharmacies and
 Hospitals continue
 the care
- For complex Tertiary
 Care, patients are
 transferred to Aster's
 Hospitals in India



- Indian operations act as a source of talent (Doctors, Nurses, and other employees) to GCC operations
- Within GCC
 operations, Clinic
 Doctors have the
 opportunity to hone
 their surgical skills
 in Aster's Hospitals

Resource Talent Management

Digital Health

Virtual Care- Omni-channel app for Patient interface

- Allows patients to register and book appointments online with the ability to pay in-app, thus saving time and effort
- Tele-consult with doctors
- Seamless integration with reports, allows patients to view all their patient data in the app
- Integration with the online pharmacy as well

Digital CRM

- Data backed, hyper personalized engagement with the patients and customers to provide education and awareness about their disease conditions through care pathways in order for them to be compliant about their conditions and treatment
- Infrastructure set-up and system integration , opportunity analysis

Online Pharmacy (In progress)

- Technology led approach with Omnichannel Fulfillment operations leveraging network and inventory
- Prescription and Non-Prescription order management with complete insurance management flows
- Cohesive Prescription flow from Telecommunications with third party prescription upload and fulfillment process







Aster LABS

We'll Treat You Well



ORIGIN

Aster Labs was established in 2019, with one true preposition of providing THE TRUE TEST. THE TRUE TEST is the brand promise that every analysis will be most accurate -and help doctors to diagnose better and ultimately help patients recover faster. We have successfully served more than 1.5 Million (till March'22) patients from the inception.

LEGACY

Aster Labs is proud to inherit Aster DM's healthcare legacy of trust and quality healthcare expertise, of over 35 years, to provide service which is affordable and accessible to every Indian



FOOTPRINT

Having built strong presence in Karnataka & Kerala, Aster Labs has now expanded to Maharashtra, Tamil Nadu, Telangana and Andhra Pradesh. Current count is:

2 – Reference Labs
12 – Satellite Labs
100 – Patient Experience
Centers (PEC)

By March'23

- Further expansion into Maharashtra, Delhi, Tamil Nadu and Karnataka
- 24 more Labs
- PEC to cross 400



ACCREDITATIONS

Our global reference lab in

Bangalore is NABL Accredited to provide quality testing and lab reports to patients.

Aster Labs was amongst the first NABL accredited private diagnostic chains in Bangalore to start Covid 19 tests in 2020.

Currently Aster Labs has 12

NABL Labs and will increase this to 15 Labs by March'23

PORTFOLIO

With the latest technology and equipment, Aster Labs conducted more than 2500 tests in Clinical Biochemistry, Clinical Pathology, Cytopathology, Haematology, Histopathology, Cytogenetics, Flowcytometry, Microbiology & Molecular Biology.

We have thoughtfully curated wellness packages for the respective consumer group — which ranges for patients of all ages and gender

Aster PHARMACY (INDIA)

>> Aster Pharmacy opened India's 1st friendly neighborhood pharmacy in February'21 and are rapidly expanding

- >> Achieved the milestone of launching 100 stores in a span of 11 months
- >> Launched First set of Private Label products in March'22
- >> Provides facilities like prescription refill reminder, customer centric promotions, free home delivery
- >> Dr. Connect Program Connects the community doctors with Aster Pharmacy. Community Connect In Store & Cluster Camps
- >> Post Discharge Patient Connect –
 Program to leverage from Aster hospitals
 & clinics patient data
- >> USPs Store ambience, prescription fulfillment, wide range of pharma & wellness products

■ Initially to target 10 kms radius around Aster Hospitals in all cities for expansion.

■ 131* stores launched across 3 states.

- Karnataka 82 stores
- Kerala 27 stores
- Telangana 22 stores

- Strengthen Kerala & Telangana presence, Go To Market strategy for entering Andhra Pradesh
- Launch 175 new stores in FY23; cumulative number of stores by March'23 would be 300+
- Focus on Private Labels, FMCG and Wellness product sales to boost gross margins
- E-commerce foray towards mid of FY23

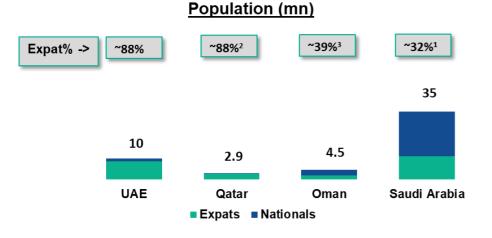
Way Forward

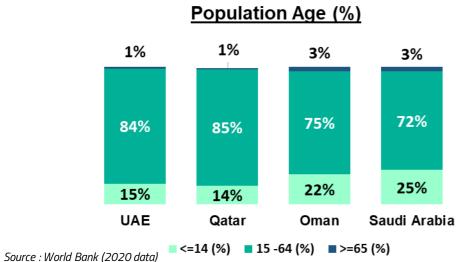
Aster

Current Status

*131 pharmacies in India operated by ARPPL under brand license from Aster

GCC Healthcare – Unique traits





Source

- 1. globalmediainsight.com
- 2. worldpopulationreview.com
- 3. omanobserver.com

Healthcare market in GCC states, which is mostly insurance driven, have developed certain unique traits due to the higher expat and working age population

Prevalence of Primary and Secondary Healthcare Facilities (Private Sector)

- > Due to lower % of older population, requirement of tertiary and quaternary care is relatively limited
- > Due to lack of support systems (family, relatives, etc.) expat community travel back to their home countries for major health concerns
- > Hence private healthcare delivery is focused on primary and secondary healthcare
- > Recently there has been a trend towards selective tertiary care focus in UAE, however this will remain proportionately lower
- > Only Saudi Arabia, with its sizeable population of nationals is suitable for tertiary and quaternary care facilities

Seasonality of Patient Volumes

- > Decline in volumes across hospitals, pharmacies and segments during the summer months in the GCC states
- Expats form a major proportion of the population in GCC states barring Saudi Arabia. During the extreme summer season and school holidays, a large amount of population leave the GCC region
- > Some doctors also travel back to their home country during this period as well
- > Impact visible across industries reflected particularly more in primary care facilities like clinics and pharmacies
- ➤ H1 and H2 revenues in GCC are usually split around ~ 45%-55% but the EBITDA split can vary as much as ~30% and 70% for H1 and H2
- ➤ Increase in revenue in H2 results in proportionately larger increase in profitability due to operating leverage
- > Seasonality variation consistently visible over several years, can be expected to continue

Aster - Awards & Service Excellence

Dr. Azad Moopen - Chairman and Managing Director



- Recipient of the "Padma Shri" Award, the 4th highest civilian award by the Government of India for being recognized across countries for his contributions in 2011
- Honored with the 'Pravasi Bharatiya Samman' by the Government of India in 2010
- Awarded by Harvard Business Council for Organizational Excellence in 2021
- Honored with the prestigious 'Lifetime Achievement Award' at 10th FICCI Healthcare Excellence Awards in 2018
- Honored with a Doctorate for Philanthropy by Amity University in 2022



Alisha Moopen - Deputy Managing Director



- Elected by World Economic Forum as a Young Global Leader
- Harvard Business Council International Executives' Award 2020 (Diamond Level)
- Featured in the Most Influential Women in the Arab World list by CEO Middle East magazine in 2018
- Selected as one of the Top Next Generation Indian Leaders by Forbes Middle East magazine in 2018
- Business Today's Most Powerful Women Award 2019
- The Economic Times 40 under Forty: India Inc's Top Young Leaders for 2021



All Aster Hospitals in India have NABH Accreditations



Canadian Accreditation for Aster Hospital Mankhool, Qusais and Day Care Surgery Centre in UAE



Aster Home Care holds
Community Health
Accreditation Partner
(CHAP) Accreditation



Aster Sanad Hospital holds
"Saudi Central Board for
Accreditation for Healthcare
Institutions (CBAHI)"

Accreditation



ISO Lab Accreditation MCH, MOSH, MWCH





Dubai Quality Award

DQA - Medcare Hospital DQAA - Aster Primary Care Centers, Aster Pharmacy, Aster Hospital Mankhool, Medcare Orthopaedics and Spine Hospital



Mother & Child Award

Medcare Mirdiff Specialty Center and Medcare Women and Children Hospital



AHPI Awards

Aster Hospitals Dubai, Medcare Hospital Dubai, Medcare Orthopedics and Spine Hospital, Medcare Women and Children Hospital, Sanad Hospital



CAHO Awards

Healthcare worker safety award - Aster Sanad 2020





Aster Pharmacy

SKEA Aster Pharmacv

Customer

Experience Live 2021

Medcare Hospital



Etisalat SMB Awards

Aster Hospitals







Gold Initiative

Certificate - Arabian

Hospital Federation

Aster DM Healthcare

International Best **Practices**

Aster DM Healthcare



AHPI Awards

Aster Medcity, Aster CMI, MIMS Kozhikode, DM WIMS Wayanad, Aster Aadhar Hospital



The Economics Times Healthcare **Awards** Aster DM



International Hospital **Federation Excellence**

for Corporate Social Responsibility



Award



Harvard Business Council Awards

Aster DM outstanding efforts at battling COVID-19



Times All India Multispecialty **Hospitals Ranking Survey 2021**

Aster Medcity: Ranked 5 in Top Multispecialty Hospitals (National); Ranked 2 in Top Multispecialty Hospitals (South India); Ranked 1 Top Multispecialty Hospitals (Kochi) Aster CMI: Ranked 8 in Top

Multispecialty Hospitals (National); Ranked 4 in Top Multispecialty Hospitals (South India); Ranked 1 in Top Multispecialty Hospitals (Bengaluru)

Aster RV: Ranked 9 in Top Multispecialty Hospitals (Bengaluru)



OualTech Healthcare Awards

Aster MIMS Kottakkal



MIMS

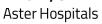
Kottakkal, Aster

CMI, MIMS

Kozhikode



Newsweek World's **Best Hospitals** 2022, UAE





IHF

Aster DM Healthcare, Aster Hospital - UAE, Medcare Hospital Dubai, Medcare Women and Children Hospital, Aster Clinic UAE, Al Raffah Hospital Muscat, Sanad Hospital



HIMSS Accreditation

Aster Hospitals



Healthcare Asia

Aster Hospitals UAE, Sohar, Medcare Women and Children Hospital





Middle East Cleaning, Hygiene Medcare



AHPI Award


Medcare Orthopaedics and Spine Hospital, Sanad Hospital



LinkedIn ranks **Aster** among Top 5 preferred employers in the UAE



Dubai Service Excellence






Age Friendly Healthcare Initiative Aster Medcity



Aster Medcity



GULFCX Awards

Medcare



AHPI Award

MIMS Calicut, Aster CMI and MIMS Kannur



Healthcare Asia Awards

Aster MIMS Kozhikode, Aster RV Hospital



Aster has been ranked at No.155 by Financial Express's All India ranking of top 1000 companies. It is the **second** healthcare provider to be ranked among the top 200



Newsweek World's Best **Hospitals 2022**

Aster Medcity and Aster CMI Hospital



Excellence in Stroke Care MIMS Calicut (Diamond Status) Ramesh Hospitals (Gold Status)



Food Safety and Standard Authorities of India Aster Aadhar

OPERATIONAL AND FINANCIAL OVERVIEW



Clinical Highlights - FY22 Q4

India

- Ramesh hospital doctors performed a record of 37 Per Oral Endoscopic Myotomy procedures
- Doctors at Aster CMI hospital successfully transplanted a mother's kidney on her 10-year old child
- Over the last 1 year, liver transplant team of MIMS Calicut completed 12 pediatric liver transplants in children below the age of 10 years (4 children below 1 year). Very few centers around the world are competent to manage pediatric liver transplants
- The first bilateral simultaneous cochlear implant was performed on a 1 year 8 month old girl by Aster RV using the minimally invasive VERIA technique. This is the first simultaneous bilateral cochlear implant performed in such a young child in the Aster Group
- The integrated liver team of Aster RV became the first to use hypothermic oxygenated perfusion to rejuvenate a liver from a deceased donor in Karnataka. The ILC team is the first to use Normothermic perfusion in Asia

GCC

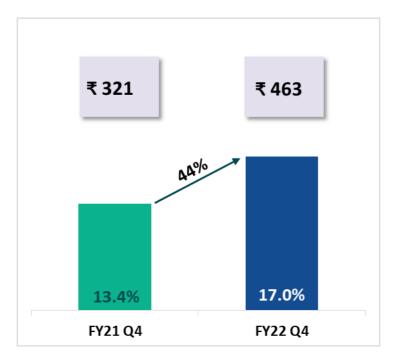
- Two cases of Molar Pregnancy Complete and Partial, treated effectively at Aster Hospital, Mankhool
- 64 year old male patient treated for a rare and complicated case of Gastric Adenocarcinoma at Medcare Hospital, Dubai
- LINX procedure for treatment of GERD done at Medcare Hospital, Dubai
- Life of 24 weeks old premature baby suffering from necrotizing enterocolitis saved at Medcare Women & Children Hospital
- Doctors at Medcare Women & Children Hospital deliver the first Quadruplets

Revenue and Profitability Snapshot – FY22 Q4

Revenue from Operations

₹ 2391 ₹ 2728 14% FY21 Q4 FY22 Q4

EBITDA (excl. Other Income)



PAT (Post-NCI)

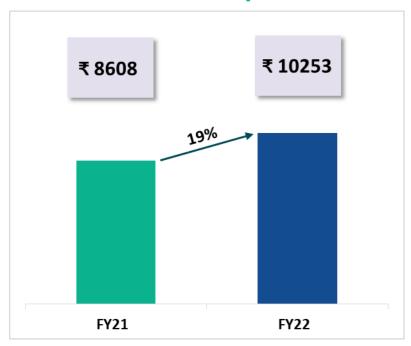


Constant currency growth of Revenue, EBITDA and PAT (Post-NCI) is 12%, 42% and 112% respectively

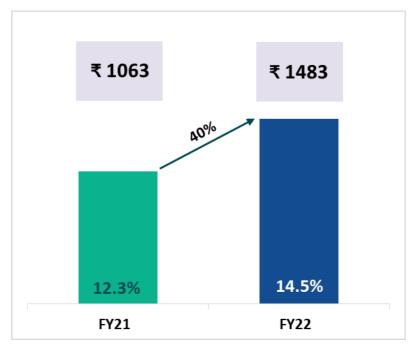
- 1. Above financials are presented in INR Crore
- 2. Percentages mentioned inside the bars are % to revenue excluding other income
- All the numbers above are post IndAS 116
- 4. Comparison with FY20 (non-covid year): Revenue FY20 Q4: 2,280 Cr., Revenue growth over FY20 Q4: 20%. EBITDA FY20 Q4: 404 Cr., EBITDA growth over FY20 Q4: 14%. PAT (Post-NCI) FY20 Q4: 131 Cr., PAT (Post-NCI) growth over FY20 Q4: 73%.

Revenue and Profitability Snapshot – FY22

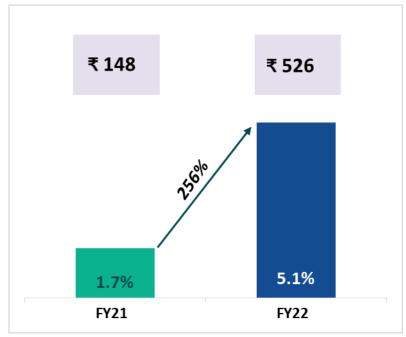
Revenue from Operations



EBITDA (excl. Other Income)



PAT (Post-NCI)



Constant currency growth of Revenue, EBITDA and PAT (Post-NCI) is 19%, 39% and 255% respectively

- 1. Above financials are presented in INR Crore
- 2. Percentages mentioned inside the bars are % to revenue excluding other income
- 3. All the numbers above are post IndAS 116
- 4. Comparison with FY20 (non-covid year): Revenue FY20: 8,652 Cr., Revenue growth over FY20: 19%. EBITDA FY20: 1,258 Cr., EBITDA growth over FY20: 18%. PAT (Post-NCI) FY20: 277 Cr., PAT (Post-NCI) growth over FY20: 90%.

Geography – wise Financial – Snapshot – Quarterly

	GCC		INI	DIA	CONSOLIDATED		
	FY21 Q4	FY22 Q4	FY21 Q4	FY22 Q4	FY21 Q4	FY22 Q4	
Revenue (₹)	1,910 Cr	2,121 Cr	481 Cr	607 Cr	2,391 Cr	2,728 Cr	
EBITDA (₹)	289 Cr	384 Cr	32 Cr	79 Cr	321 Cr	463 Cr	
PAT (Post-NCI) (₹)	132 Cr	215 Cr	-27 Cr	11 Cr	105 Cr	226 Cr	

- 1. Revenue and EBITDA shown above excludes other income
- 2. Revenue FY22 Q4 calculation with decimals: GCC = INR 2,120.6 Cr, India = INR 607.2 Cr., Consolidated = INR 2,727.8 Cr
- 3. EBITDA FY22 Q4 calculation with decimals: GCC = INR 384.0 Cr, India = INR 78.5 Cr., Consolidated = INR 462.5 Cr
- 4. PAT (Post-NCI) FY22 Q4 calculation with decimals: GCC = INR 215.5 Cr, India = INR 10.9 Cr., Consolidated = INR 226.3 Cr
- 5. All the numbers above are post IndAS 116

Geography – wise Financial – Snapshot – FY

	GCC		INI	DIA	CONSOLIDATED		
	FY21	FY22	FY21	FY22	FY21	FY22	
Revenue (₹)	6,954 Cr	7,870 Cr	1,654 Cr	2,384 Cr	8,608 Cr	10,253 Cr	
EBITDA (₹)	919 Cr	1,130 Cr	144 Cr	353 Cr	1,063 Cr	1,483 Cr	
PAT (Post-NCI) (₹)	239 Cr	466 Cr	-91 Cr	60 Cr	148 Cr	526 Cr	

- 1. Revenue and EBITDA shown above excludes other income
- 2. Revenue FY22 calculation with decimals: GCC = INR 7,869.7 Cr, India = INR 2,383.6 Cr., Consolidated = INR 10,253.3 Cr
- 3. EBITDA FY22 calculation with decimals: GCC = INR 1,129.9 Cr, India = INR 353.3 Cr., Consolidated = INR 1,483.2 Cr
- 4. PAT (Post-NCI) FY22 calculation with decimals: GCC = INR 466.3 Cr, India = INR 59.7 Cr., Consolidated = INR 526.0 Cr
- 5. All the numbers above are post IndAS 116

Geography – wise Business – Snapshot - Quarterly

	G	GCC		DIA	CONSOLIDATED	
	FY21 Q4	FY22 Q4	FY21 Q4	FY22 Q4	FY21 Q4	FY22 Q4
Total Capacity Beds	1,150	1,160	3,757	3,905	4,907	5,065
Operational Beds (Census)	948	923	2,686	2,899	3,634	3,822
Operational Beds (Non-Census)	202	237	632	777	834	1,014
Available Capacity Beds	0	0	439	229	439	229
ALOS (Days)	2.2	2.0	3.8	3.4	3.2	2.9
Occupancy	49%	53%	61%	60%	58%	58%
Outpatient Visits	~0.50 mn	~0.55 mn	~0.45 mn	~0.55 mn	~0.95 mn	~1.10 mn
In-patient visits	18,400 +	22,300+	38,900 +	46,600 +	57,400 +	69,000 +
ARPOBD (INR)	195,900 +	205,800+	32,100 +	36,700+	67,300 +	73,700+

Geography – wise Business – Snapshot - FY

	G	GCC		DIA	CONSOLIDATED	
	FY21	FY22	FY21	FY22	FY21	FY22
Total Capacity Beds	1,150	1,160	3,757	3,905	4,907	5,065
Operational Beds (Census)	948	923	2,686	2,899	3,634	3,822
Operational Beds (Non-Census)	202	237	632	777	834	1,014
Available Capacity Beds	0	0	439	229	439	229
ALOS (Days)	2.1	1.9	3.9	3.7	3.2	3.1
Occupancy	52%	51%	56%	66%	55%	63%
Outpatient Visits	~1.56 mn	~2.06 mn	~1.41 mn	~2.03 mn	~2.97 mn	~4.09 mn
In-patient visits	81,900 +	90,900 +	138,200 +	182,400 +	220,200 +	273,300 +
ARPOBD (INR)	173,200 +	192,600+	30,100 +	33,500 +	65,500 +	66,000+

Notes: 1. Occupancy is calculated based on Operational Beds (Census)

Geography – wise Business – Snapshot – Quarterly

	KERALA			KARNATAKA & MAHARASHTRA		IRA & IGANA	TOTAL	
	FY21 Q4	FY22 Q4	FY21 Q4	FY22 Q4	FY21 Q4	FY22 Q4	FY21 Q4	FY22 Q4
Total Capacity Beds	1,894	2,027	967	1,007	896	871	3,757	3,905
Operational Beds (Census)	1,395	1,575	644	722	647	602	2,686	2,899
Operational Beds (Non-Census)	308	412	239	260	85	105	632	777
Available Capacity Beds	191	40	84	25	164	164	439	229
ALOS (Days)	3.8	3.3	3.4	3.2	4.0	3.9	3.8	3.4
Occupancy	72%	70%	53%	51%	44%	46%	61%	60%
Outpatient Visits	~0.29 mn	~0.37 mn	~0.09 mn	~0.11 mn	~0.07 mn	~0.06 mn	~0.45 mn	~0.55 mn
In-patient visits	23,700+	29,900+	8,900+	10,200+	6,300+	6,400+	38,900+	46,600+
ARPOBD (INR)	29,100+	34,700+	44,400+	48,400+	27,800+	31,900+	32,100+	36,700+

Notes: 1. Occupancy is calculated based on Operational Beds (Census)

Geography – wise Business – Snapshot - FY

	KER	KERALA		KARNATAKA & MAHARASHTRA		IRA & IGANA	TOTAL	
	FY21	FY22	FY21	FY22	FY21	FY22	FY21	FY22
Total Capacity Beds	1,894	2,027	967	1,007	896	871	3,757	3,905
Operational Beds (Census)	1,395	1,575	644	722	647	602	2,686	2,899
Operational Beds (Non-Census)	308	412	239	260	85	105	632	777
Available Capacity Beds	191	40	84	25	164	164	439	229
ALOS (Days)	3.8	3.6	3.8	3.7	4.3	4.1	3.9	3.7
Occupancy	65%	76%	53%	60%	40%	52%	56%	66%
Outpatient Visits	~0.94 mn	~1.34 mn	~0.26 mn	~0.42 mn	~0.21 mn	~0.27 mn	~1.41 mn	~2.03 mn
In-patient visits	85,300+	113,400+	30,500+	40,400+	22,200+	28,500+	138,200+	182,400+
ARPOBD (INR)	28,000+	32,000+	37,100+	43,800+	28,800+	31,300+	30,200+	33,500+

Notes: 1. Occupancy is calculated based on Operational Beds (Census)

Segmental Performance FY22 Q4

FY22 Q4	GCC Hospitals	GCC Clinics	GCC Pharmacies	India - Hospitals, Clinics and Labs	Unallocated & Eliminations	Total
No. of Business Units (#)	13	109	240	H-14, C-11, L-14	NA	401
Operational Beds (#)	923	NA	NA	2,899	NA	3,822
Occupancy (%)	51%	NA	NA	66%	NA	63%
In-patient Counts ('000)	22	NA	NA	47	NA	69
Out-patient Visits (mn)	0.6	1.6	2.2	0.6	NA	4.9
Revenue (INR Cr)	944	661	609	607	(94)	2,728
EBITDA (INR Cr)	190	122	112	98	(60)	463
EBITDA Margin (%)	20.2%	18.5%	18.5%	16.1%		17.0%

FY21 Q4	GCC Hospitals	GCC Clinics	GCC Pharmacies	India - Hospitals, Clinics and Labs	Unallocated & Eliminations	Total
No. of Business Units (#)	13	106	223	H-14, C-9	NA	365
Operational Beds (#)	948	NA	NA	2,686	NA	3,634
Occupancy (%)	49%	NA	NA	61%	NA	58%
In-patient Counts ('000)	18	NA	NA	39	NA	57
Out-patient Visits (mn)	0.5	1.6	2.0	0.5	NA	4.6
Revenue (INR Cr)	826	587	559	481	(62)	2,391
EBITDA (INR Cr)	156	115	67	41	(57)	321
EBITDA Margin (%)	18.9%	19.6%	11.9%	8.4%		13.4%

N	l O t	۱-	_	

- 1. Revenue and EBITDA shown above excludes other income
- 2. Financial details of Oman and Qatar Pharmacies are clubbed with GCC Clinics segment
- 3. Wahat (Homecare) Revenue considered under Hospital segment
- 4. All the numbers above are post IndAS 116

GCC Hospitals	GCC Clinics	GCC Pharmacies	India - Hospitals, Clinics and Labs	Unallocated & Eliminations	Total
21%	-	-	20%	-	20%
10%	0%	9%	22%	-	7%
14%	13%	9%	26%		14%
22%	6%	68%	141%	5%	44%

- GCC Hospitals constant currency growth of Revenue and EBITDA is 11% and 19% respectively.
- GCC Clinics constant currency growth of Revenue and EBITDA is 10% and 4% respectively.
- GCC Pharmacies constant currency growth of Revenue and EBITDA is 6% and 65% respectively.

Segmental Performance FY22

FY22 FY	GCC Hospitals	GCC Clinics	GCC Pharmacies	India - Hospitals, Clinics and Labs	Unallocated & Eliminations	Total
No. of Business Units (#)	13	109	240	H-14, C-11, L-14	NA	401
Operational Beds (#)	923	NA	NA	2,899	NA	3,822
Occupancy (%)	51%	NA	NA	66%	NA	63%
In-patient Counts ('000)	91	NA	NA	182	NA	273
Out-patient Visits (mn)	2.1	6.1	8.0	2.1	NA	18.3
Revenue (INR Cr)	3,532	2,440	2,245	2,384	(348)	10,253
EBITDA (INR Cr)	608	462	290	393	(270)	1,483
EBITDA Margin (%)	17.2%	18.9%	12.9%	16.5%		14.5%

ROCE - FY22 (%)	9.1%	26.0%	28.2%	8.6%	9.7%
ROCE - Pre IndAS 116 FY22 (%)	12.1%	32.9%	30.5%	9.9%	11.9%
ROCE - > 3 Yrs FY22 (%)	12.6%			11.9%	
ROCE - > 3 yrs FY22 Pre IndAS 116 FY22 (%)	18.4%			13.3%	

FY21 FY	GCC Hospitals	GCC Clinics	GCC Pharmacies	India - Hospitals, Clinics and Labs	Unallocated & Eliminations	Total
No. of Business Units (#)	13	106	223	H-14, C-9	NA	365
Operational Beds (#)	948	NA	NA	2,686	NA	3,634
Occupancy (%)	52%	NA	NA	56%	NA	55%
In-patient Counts ('000)	82	NA	NA	138	NA	220
Out-patient Visits (mn)	1.6	4.7	7.5	1.5	NA	15.2
Revenue (INR Cr)	3,169	2,016	2,037	1,654	(268)	8,608
EBITDA (INR Cr)	529	311	237	174	(187)	1,063
EBITDA Margin (%)	16.7%	15.4%	11.6%	10.5%		12.3%
ROCE - FY21 (%)	7.4%	12.0%	21.2%	0.6%		5.1%

- 1. Revenue and EBITDA shown above excludes other income
- 2. Financial details of Oman and Qatar Pharmacies are clubbed with GCC Clinics segment
- 3. Wahat (Homecare) Revenue considered under Hospital segment
- 4. All the numbers above are post IndAS 116

GCC Hospitals	GCC Clinics	GCC Pharmacies	India - Hospitals, Clinics and Labs	Unallocated & Eliminations	Total
11%			32%		24%
32%	31%	7%	44%	-	20%
11%	21%	10%	44%	-	19%
15%	49%	23%	126%	44%	40%
					·

- GCC Hospitals constant currency growth of Revenue and EBITDA is 11% and 14% respectively.
- GCC Clinics constant currency growth of Revenue and EBITDA is 20% and 48% respectively.
- GCC Pharmacies constant currency growth of Revenue and EBITDA is 10% and 22% respectively.

Maturity Wise Hospital Performance – GCC FY22

	Hospitals	Revenue (INR in Crs.)		Key Performance indicators			
Maturity			Operational Beds (Census)	ARPOBD	Occupancy	EBITDA EBITDA % (INR in Crs.)	
0-3 Years	2	1% ₹50	4% 39	₹ ~367,500	9%	₹(8) NM	
Over 3 Years	11	99% ₹3,482	96% 884	₹ ~191,300	53%	₹616 17.7%	
	13	₹ 3,532	923	₹ ~192,600	51%	₹608 17.2%	

Maturity Wise Hospital Performance – India FY22



India hospitals 0-3 Years: MIMS Kannur, Aster RV Hospital & Aster Whitefield Women and Children Hospital

Note: 1. India Clinics and Labs operations are not included in Revenue and EBITDA shown above

^{2.} Wayanad Institute of Medical Sciences (WIMS) details are not included above. Considering WIMS, count of hospitals in India is 14

^{3.} Revenue and EBITDA shown above excludes other income; All the numbers above are post IndAS 116

Financial Summary – Profitability Statement (1/2)

Particulars (INR Cr)	FY22 Q3	FY21 Q4	FY22 Q4	Y-o-Y Gw%	Q-o-Q Gw%
Revenue from operations	2,650	2,391	2,728	14%	3%
Material consumption	746	671	703		
Doctors cost	526	470	542		
Employee cost (excl. doctors)	522	410	542		
Laboratory outsourcing charges	64	140	55		
Other expenses	394	379	423		
EBITDA (excl. other income)	397	321	463	44%	16%
EBITDA %	15.0%	13.4%	17.0%		
Depreciation & amortization	161	153	170		
EBIT	236	168	292	73%	24%
EBIT %	8.9%	7.0%	10.7%		
Add: Other income	12	30	22		
Finance cost	67	77	62		
Share of loss (profit) of equity accounted investees	(1)	(0)	2		
PBT	181	122	250	105%	38%
Income tax	13	5	4		
PAT	168	117	246	110%	46%
PAT %	6.3%	4.9%	9.0%		
Non controlling interest	20	11	19		
PAT (Post-Non Controlling Interest)	148	105	226	115%	53%
PAT (Post-Non Controlling Interest)%	5.6%	4.4%	8.3%		
Earnings per share - Not Annualised (Face value of INR 10 each)					
Basic (INR)	2.98	2.12	4.55		
Diluted (INR)	2.98	2.12	4.55		

Financial Summary – Profitability Statement (2/2)

Particulars (INR Cr)	FY21	FY22	Gw%
Revenue from operations	8,608	10,253	19%
Material consumption	2,549	2,892	
Doctors cost	1,779	2,051	
Employee cost (excl. doctors)	1,620	2,029	
Laboratory outsourcing charges	276	255	
Other expenses	1,322	1,544	
EBITDA (excl. other income)	1,063	1,483	40%
EBITDA %	12.3%	14.5%	
Depreciation & amortization	618	641	
EBIT	445	843	89%
EBIT %	5.2%	8.2%	
Add: Other income	50	51	
Finance cost	294	257	
Share of loss (profit) of equity accounted investees	(4)	(1)	
РВТ	205	637	211%
Income tax	27	36	
PAT	178	601	238%
PAT %	2.1%	5.9%	
Non controlling interest	30	75	
PAT (Post-Non Controlling Interest)	148	526	256%
PAT (Post-Non Controlling Interest)%	1.7%	5.1%	
Earnings per share - Not Annualised (Face value of INR 10 each)			
Basic (INR)	2.97	10.58	
Diluted (INR)	2.97	10.57	

Financial Summary – Balance Sheet & Ratios

Particulars (INR Cr)	As at Mar 31, 2021	As at Mar 31, 2022
LIABILITIES		
Shareholders Equity	3,372	3,953
Minority Interest	462	529
Gross Debt	2,309	2,192
Lease Liabilities - INDAS116	2,495	2,715
Other current and non-current liabilities	3,005	3,157
Total Liabilities	11,643	12,546
ASSETS		
Fixed Assets & Investments (including Goodwill)	5,554	5,740
Right to Use Assets - INDAS116	2,167	2,305
Inventories	849	1,026
Cash, Bank Balance and Current Investments	305	386
Other current and non-current assets	2,767	3,090
Total Assets	11,643	12,546

India (in INR Cr)	As at Mar 31, 2021	As at Mar 31, 2022
Gross Debt	399	431
Less: Cash, Bank Balance and Current Investments	93	112
Net Debt	306	319

GCC (in USD mn)	As at Mar 31, 2021	As at Mar 31, 2022
Gross Debt	261	233
Less: Cash, Bank Balance and Current Investments	29	36
Net Debt	231	197

Consolidated (INR Cr)	As at Mar 31, 2021	As at Mar 31, 2022
Gross Debt	2,309	2,192
Less: Cash, Bank Balance and Current Investments	305	386
Net Debt	2,004	1,806

Financial Position and Ratios	As at Mar 31, 2021	As at Mar 31, 2022
Equity and Liabilities (Extract) - INR Cr		
Consolidated Net worth (including Non-controlling Interest)	3,834	4,482
Consolidated Net Debt and Lease Liabilties	4,498	4,521
Equity and Liabilities (Extract) - USD mn		
Consolidated Net worth (including Non-controlling Interest)	523	593
Consolidated Net Debt and Lease Liabilties	614	598
Key financial ratios		
Net Debt and Lease Liabilities/Equity ratio (x times)	1.2	1.0
Net Debt and Lease Liabilities/EBITDA ratio (x times)	4.2	3.0
ROCE - Pre-Tax (%) (EBIT / Average Capital Employed)	5.1%	9.7%
ROCE - Pre IndAS 116	6.0%	11.9%

Note

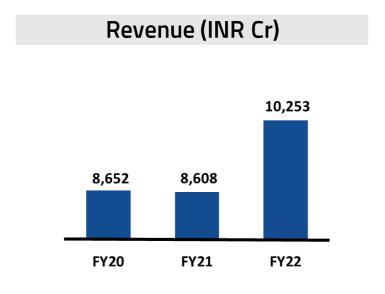
EBITDA used in the calculation of the above financial ratios excludes other income EBITDA used in the ratios are **after IndAS 116** impact

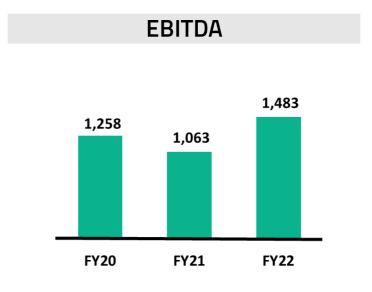
Balance Sheet – Conversion Rates

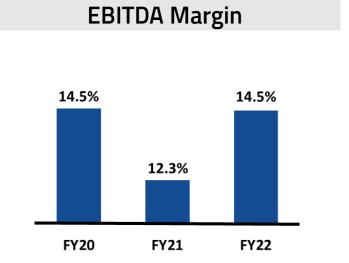
31-Mar-2022: 1 USD = 75.5874 INR

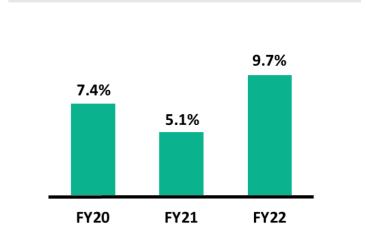
31-Mar-2021: 1 USD = 73.2973 INR

Consol Trends - I





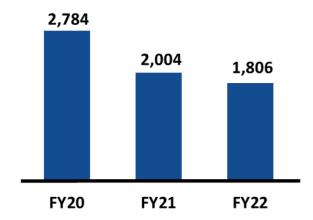




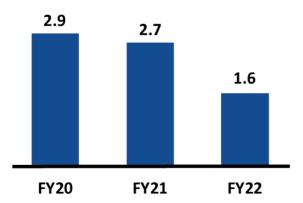
ROCE

Consol Trends - II

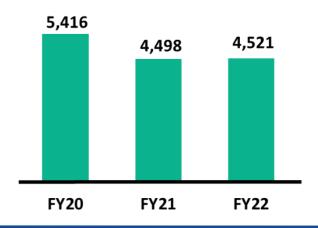
Net Debt (excl. Lease Liabilities) (INR Cr)



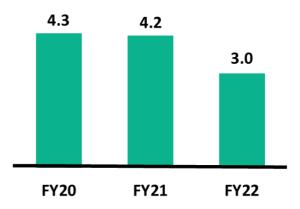
Net Debt (excl. Lease Liabilities)/EBITDA



Net Debt (incl. Lease Liabilities) (INR Cr)

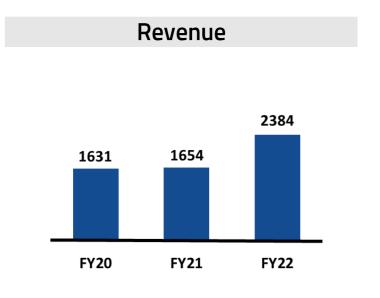


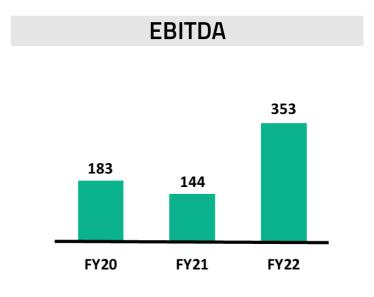
Net Debt (incl. Lease Liabilities)/EBITDA*

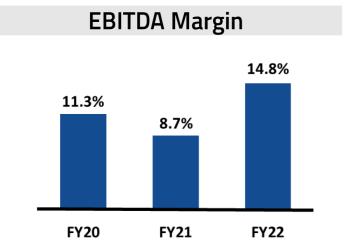


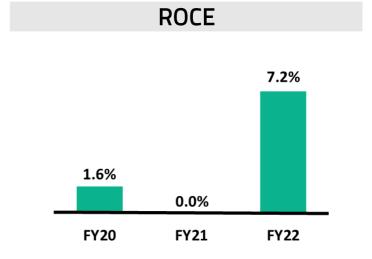
^{*} Post IndAS 116 FY21 numbers have an impact of COVID

India: Financial Trends

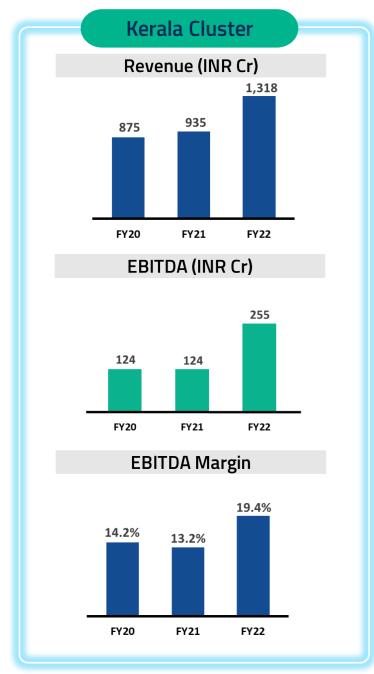


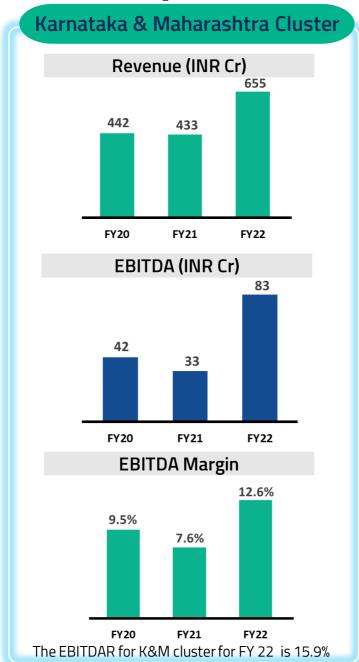


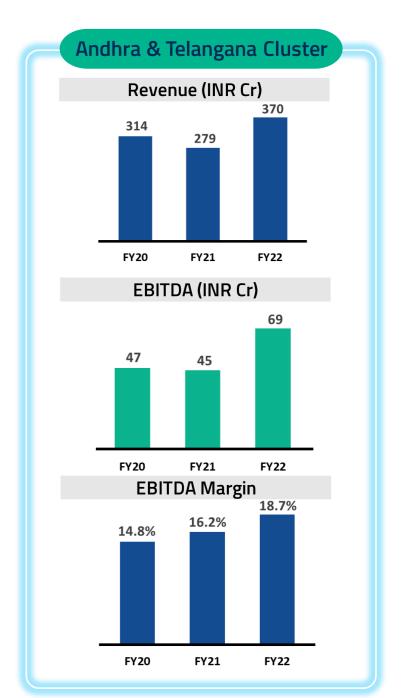




India Cluster-Wise Trends (Hospitals)









GCC Strategy

The pandemic allowed us to reflect and reinvent certain processes at all the locations. Enhanced use of digital means made us explore the power of digitization. We have launched Aster Digital Initiative with a strong focus on foundational and growth levers. Initiatives like Virtual Care (Teleconsultation), e-Pharmacy, Radiology consolidation. Laboratory consolidation, Chronic Disease Management, Digital Data Lake etc. are at advanced stages of implementation. We have created a dedicated vertical with experienced leadership to develop and grow this new stream of efficiency and revenue for Aster. Use of integrated data bases, common format for Electronic Medical Records, Integrated Systems and Single Sign On for Patients will better their experience and create a more unified data base for patient care

Further on the digital levers, we discovered that remote working could provide higher level of efficiencies and productivity without compromising quality of output. This propelled our ambition to set up a Shared Services Centre - Aster Global Centre, where in our specialized Centre of Excellence teams across Revenue Cycle Management (RCM), Finance, Human Resource, Procurement and Technology can be supported from Bangalore and Calicut centers. This is likely to give us advantages of cost and operational efficiency through use of Centre of Excellence and Automation through Robotic Process Automation (RPA) and Machine Learning (ML). We expect this to yield significant gains to business in the coming years

Strengthening of our medical tourism network

- To further strengthen integration of GCC & India operations to provide consistent quality experience to patients across geographies
- To position our premium segment Medcare hospitals as service provider of choice for affluent international patients travelling to Dubai for medical tourism; Strategy in-line with Dubai government's medical tourism strategy with a vision of making us a globally recognized destination for elective health and wellness treatments

Cost Optimization

- Back office integration across strategic business units
- Clear demarcation of medical and non-medical activities in hospitals/clinics and re-allocation of activities accordingly
- Centralization of purchases to utilize our economies of scale

India Strategy

The current central government has focused significantly on continuous reformation that impacts the health sector. Some of the landmark reforms have been:

- 1. Launch of PM-JAY Ayushman Bharat World's largest health insurance scheme covering citizens. This will act as a huge catalyst to increase healthcare spending within the country
- 2. Roll out of the Clinical Establishment Act across all States to bring in a minimum quality of care
- 3. Reformation of the Medical Council of India, which has morphed into the National Medical Commission, with an eye to increase the total number of graduate and post graduate doctors
- 4. Launch of the National Digital Health Mission in August'20, which creates a policy framework for issues like data privacy, data portability and archiving of information. This could have a transformative impact across decades
- 5. The regulations opening on telemedicine which was done in early 2020's in line with the pandemic
- 6. Pandemic specific measures including increased budget allocations to improve infrastructure and vaccinate entire population, increase domestic capacity for manufacturing not just vaccines, but also PPE's, ventilators, etc.

Aster DM Healthcare hopes to leverage its extensive experience of working in a 100% insurance market in the GCC to derive better margins due to the increasing share of Insurance segment in the Indian market

In line with
focus on
derisking
business –
target of 40%–
50% of overall
revenues in the
next 3-4 years

India is
geographically
well positioned
for medical
tourism from the
GCC states, MENA
region and SouthEast Asia

GCC network leveraged to promote medical value tourism to India operations

Increase focus on asset light retail models like diagnostics, pharmacy distribution, home care and big thrust towards virtual care platforms

Focus on hospital driven operating model vs 'Superstar doctor' driven operating model Focus on large format hospitals in Tier 1 cities – Hospitals in Tier 1 cities estimated to deliver superior EBITDA margins



DM
Hospitals
consistently
amongst the
top in google
rankings and
patient
endorsements –
Visibly growing
appreciation in
India for quality

healthcare, clinical

excellence and

patient service

Aster

ESG: Committed to UN Sustainable Development Goals

Aster Sustainability Report



Aster's FY2020-21 sustainability report – showcasing its contribution to multiple stakeholders and UNSDGs

- Comprehensive as compared to the previous Sustainability reports
- Prepared in accordance with the GRI standards: Core option
- Mapped Aster's ESG initiatives to the UN Sustainability Development Goals as applicable
- Material ESG topics highlighted with related metrics disclosed throughout the report

Aster's ESG Materiality Assessment

- At Aster we have used the GRI standards materiality assessment methodology to identify and report important subjects in the context of the healthcare sector, our business model, environmental and social effects and stakeholder expectations which has helped us mitigate risks and maximize possibilities for development.
- We have referred to the UNSDGs and standards like GRI, Dow Jones sustainability index
- We have developed and approved a formal materiality matrix

Economic



GRI 201: Economic Performance

Social



GRI 302: Energy

GRI 413: Local communities

GRI 405: Diversity and equal opportunity

GRI 404: Training and

education

GRI 403: Occupational

health and Safety

GRI 406: Non-discrimination

GRI 303: Water

Environment

GRI 306: Effluent and

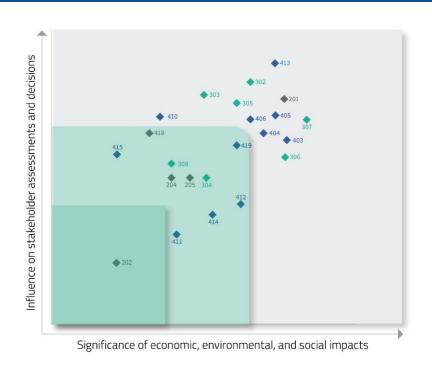
Waste

GRI 305: Emissions

GRI 307:

Environmental

compliance



Aster's commitment to UNSGD

The 17 Sustainable Development Goals are considered as the blueprint to achieve a sustainable future for all, it is important that we all work together to achieve them by 2030. At Aster, we have identified the goals relevant to our operations, and we are working towards their attainment.



Providing accessible quality healthcare is at the core of our corporate purpose. Aster is providing free of cost healthcare facilities to economically weaker sections such as Community Dialysis Centers- Free and Subsidized Dialysis, Treatment subsidies and through Aster volunteers Mobile Medical Services.



Aster DM Healthcare has set up Aster Innovation and Research Centers in GCC and India. Multiple centers of excellence have been established across our hospitals.



DM Education and Research Foundation and MA Moopen School for special needs are providing educational support to the community, while programs like CME and Al Tadrib are providing training opportunities for our employees and healthcare sector workers.



Aster embraces diversity with employees from 68 different nationalities. We do not discriminate on physical ability; we have 58 employees who are people of determination and 60% of our people are women.



At Aster, women constitute 60% of employees including several important and senior positions have women representation. Women representation at AGM and above positions is 30%.



At Aster, we have integrated energy and water-efficient technologies within our operations. Moreover, we have reduced the consumption of paper and water across our operations.



Reducing our domestic water consumption and promoting water savings is a key goal across our hospitals and clinics and is monitored closely. Water-efficient fixtures and faucets are installed. Additionally, we have installed several Sewage Treatment Plants and are using the treated water for flushing and irrigation.



Climate action is on top of our agenda. Our main emissions come from electricity consumption, desalinated water consumption and transportation. We have also undertaken several energy efficiency measures, water optimization, and fuel consumption in transportation of our employees,



We have made significant progress in integrating renewable energy into our operations. Furthermore, we have initiated installation of solar PV at three hospitals in Dubai.



During the FY20-21 Aster partnered with 55 organizations in India and 38 organizations in the UAE to enhance the reach of our CSR activities.



Aster currently has 21,933 employees and 88% local suppliers in the UAE, thereby generating local employment opportunities. We ensure that we provide remuneration to our employees at par with the industry standards and frequently employ third parties to advise on this matter.

Aster's alignment with SASB to focus on material issues

Dimension	Issue
Environment	Efficient utilization of energy
	Optimizing water use
	Climate Care
	Embracing circular economy
	Our people- Health and Safety, engagement, Diversity and Inclusion
	Volunteering program
Social	Response to COVID-19
Social	Patient welfare
	Access and Affordability
	Product quality and safety
Governance	Business Ethics
	Data protection and Security
	Whistle-blowing mechanism
	Employee management policies and procedures



Aster DM Healthcare - ESG update



Environment

- Embedded Environmental parameters (energy emission, water and biodiversity under CSR policy) and environmental targets available
- Hospital wise electricity consumption data reported with 5.7 GWH electricity saved across 11 Aster hospitals
- Numerous initiatives taken to reduce energy consumption with reporting on hospital wise energy reduction achieved
- Set mitigation targets for annual reduction in GHG emissions and carbon footprint by 2025
- Working to reduce water consumption through use of technology and creating awareness with 60,000 kiloliters water consumption reduced across 7 Aster hospitals.
- 500,000+ liters treated sewage effluent used.
- Target set to reduce the use of single usage plastic water bottles to zero
- Switched over from plastic to paper bags at Aster pharmacy irrespective of financial implications
- During FY 20-21, partnered with 55
 organizations in India and 38 organizations in
 the UAE to enhance the reach of our CSR
 activities



Socia

- Code of Conduct policy is available and committed to providing employees with a safe working environment
- Information on gender ratio and women participation in several committees is publicly reported with 60% of workforce being women
- The company ensures that no person under the age of **18** is employed to work
- 15% increase in the hire of millennials
- 70+ nationalities working with Aster
- **3.6**% increase in the Aster Volunteer registrations from the previous year.
- Developed policies and procedures to handle specific health and safety issues depicted by colors to standardized safety protocols across hospitals
- 1,000,000 lives touched through CSR initiatives
- 900,736 COVID-19 support beneficiaries
- 14.8 million INR treatment support provided
- 10,813 people benefitted through early disease detection and cancer screening centers.



Governance

- The criteria for conducting the performance evaluation of the individual Directors, Committees of Board, Chairman and the Management has been formulated
- A digital transformation committee has been formulated to track, access and approve initiatives linked to technological achievements
- 100% eligible employees underwent the performance evaluation cycle
- Ethics line in place to report Whistleblowing and other incidents that are fully investigated maintaining utmost confidentiality
- 100% compliance for the Code of conduct policy
- Recognized by Chartered Institute of Procurement & Supply in accordance with Aster DM Healthcare's efforts to deploy ethical practices matching global standards across our network in seven countries.

Aster – ESG Strategy

Current ESG practices

ESG Pillars identified in Sustainability Report 2020-21

ESG Policy and ESG Risk framework approved by the Aster Board

Board level ESG commitment

External engagement for gap assessment of Aster's sustainability report against global frameworks

Next steps

- External Assurance of Aster's sustainability report
- Formulation of the ESG committee
- Regular engagement with key stakeholders to provide them with periodic ESG updates ensuring alignment with stakeholder expectations
- Introduction of Diversity and Inclusion committees at sub-vertical level
- Setting up a monitoring system to track and improve environmental data
- Further improve Aster's sustainability reporting to increase transparency and be compliant with BRSR requirements

Aster Leadership Team



Dr. Azad MoopenFounder, Chairman &
Managing Director



Alisha MoopenDeputy Managing Director



T. J. Wilson

Group Head - Governance &

Corporate Affairs, GCC



Sreenath ReddyGroup Chief Financial Officer



Fara Siddiqi Group Chief Human Resources Officer



Dr. MalathiGroup Chief Medical &
Quality Officer



Veneeth Purushotaman
Group Chief Information
Officer



Brandon Rowberry
CEO - Digital Health



Amitabh Johri Chief Financial Officer -GCC



Dr. Shanila LaijuChief Executive Officer,
Medcare Hospitals &
Medical Centers



Dr. Sherbaz BichuChief Executive Officer,
Aster Hospitals & Clinics - UAE



Bala NSChief Executive Officer,
Aster Pharmacies - UAE



Farhan Yasin
Regional Director - Kerala
Cluster & Oman Cluster



Dr. Nitesh ShettyRegional Director - Karnataka & Maharashtra Cluster



Devanand K TRegional Chief Executive

Officer-Telangana, Andhra

Pradesh



Sunil Kumar M R Head Of Finance - Aster India



Anindya Chowdhury Chief Operating Officer - Aster Labs



Ramakrishna D Chief Operating Officer - Aster Pharmacy India

Aster Board of Directors



Dr. Azad MoopenChairman and Managing
Director



Alisha Moopen
Deputy
Managing Director



T. J. Wilson

Non-Executive Director



Anoop MoopenNon-Executive
Director



Shamsudheen Bin Mohideen Mammu Haji Non-Executive Director



Daniel Robert Mintz Non-Executive Director



Prof. Biju Varkkey Independent Director



Sridar Arvamudhan Iyengar Independent Director



Dr. Layla Mohamed Hassan Ali Al Marzooqi Independent Director



Chenayappillil John George Independent Director



James Mathew
Independent Director



Wayne Earl Keathley Independent Director



Thank You

www.asterdmhealthcare.com

Investor Contact: Saurabh Paliwal Email: saurabh.paliwal@asterdmhealthcare.com investors@asterdmhealthcare.com