

#### **PNC Infratech Limited**

An ISO : 9001-2008 Certified Company

#### Ref No: PNC/SE/40/18-19

To, The Manager The Department of Corporate Services BSE Limited Floor 25, P.J. Towers, Dalal Street, Mumbai-400 001 Scrip code:539150 Date: 09.08.2018

To, The Manager The Listing Department National Stock Exchange of India Limited Exchange Plaza, Bandra Kurla Complex, Bandra (East), Mumbai-400 051 Scrip code: PNCINFRA

Dear Sir,

#### Sub: <u>Result Update Presentation on the financial results of the Company for the quarter ended</u> June 30, 2018 (Q1 & FY 2018-19)

We send herewith a copy of Result Update Presentation on Financial Performance for the quarter ended June 30, 2018 (Q1 & FY 2018-19).

This information is submitted pursuant to Regulation 30(6) of SEBI (Listing Obligations and Disclosure Requirements) Regulations, 2015.

We request you to take note of the same.

Thanking you,

**For PNC Infratech Limited** ATEC Tapan<sup>1</sup>Jain **Company Secretary & Compliance Officer** ICSI M. No.: A22603

Encl.: as above



Corporate Office : PNC Tower, 3/22-D, Civil Lines, Bypass Road, NH-2, Agra-282002

Regd. Office : NBCC Plaza, Tower II, 4th Floor, Pushp Vihar, Sector-V, Saket New Delhi--110017 (India) Tel.: 91-11-29574800 (10 Lines) 91-11-29566511, 64724122

91-562-4070000 (30 Lines)

Tel.: 91-562-4054400 (30 Lines)

Fax : 91-562-4070011 Fax : +91-11-29563844 Email : ho@pncinfratech.com

Email : delhioffice@pncinfratech.com Web. : www.pncinfratech.com CIN : L45201DL1999PLC195937



# **PNC Infratech Limited**

**Result Update Presentation** Q1 FY 2018-19









### Safe Harbour



This presentation and the accompanying slides (the "Presentation"), which have been prepared by PNC Infratech Limited (the "Company"), have been prepared solely for information purposes and do not constitute any offer, recommendation or invitation to purchase or subscribe for any securities, and shall not form the basis or be relied on in connection with any contract or binding commitment whatsoever. No offering of securities of the Company will be made except by means of a statutory offering document containing detailed information about the Company.

This Presentation has been prepared by the Company based on information and data which the Company considers reliable, but the Company makes no representation or warranty, express or implied, whatsoever, and no reliance shall be placed on, the truth, accuracy, completeness, fairness and reasonableness of the contents of this Presentation. This Presentation may not be all inclusive and may not contain all of the information that you may consider material. Any liability in respect of the contents of, or any omission from, this Presentation is expressly excluded.

This presentation contains certain forward looking statements concerning the Company's future business prospects and business profitability, which are subject to a number of risks and uncertainties and the actual results could materially differ from those in such forward looking statements. The risks and uncertainties relating to these statements include, but are not limited to, risks and uncertainties regarding fluctuations in earnings, our ability to manage growth, competition (both domestic and international), economic growth in India and abroad, ability to attract and retain highly skilled professionals, time and cost over runs on contracts, our ability to manage our international operations, government policies and actions regulations, interest and other fiscal costs generally prevailing in the economy. The Company does not undertake to make any announcement in case any of these forward looking statements become materially incorrect in future or update any forward looking statements made from time to time by or on behalf of the Company.

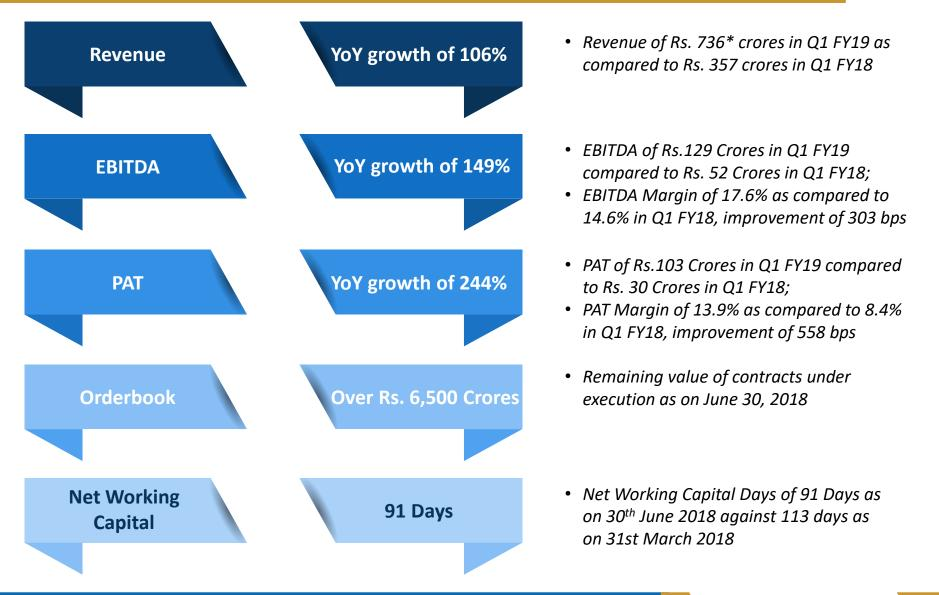




#### Key Highlights & Financials

# Key Highlights for Q1 FY19





#### \* - Includes bonus of Rs. 25.3 crores

## Key Highlights: Early Completion Bonus



#### Agra - Lucknow Expressway

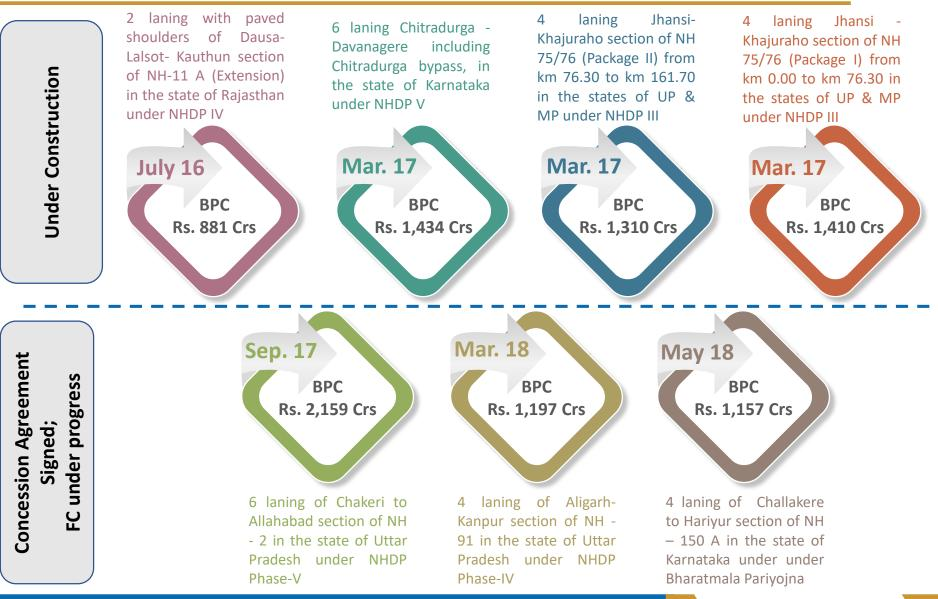
- Receipt of Rs. 58.23 crore towards bonus for the early completion on 3rd February 2018, <u>has been accounted in</u> <u>Q4 FY18</u>
- Bonus has been calculated at 0.04% of the total contract price, for each day of early completion
- The Provisional Completion Certificate for the project has been issued by UPEIDA w.e.f. 31st October 2017 Which is 89 days ahead of the scheduled completion date of 28th January 2018
- The project is part of access controlled Agra-Lucknow Green Field Expressway Project in the State of Uttar Pradesh
- Bonus amount is highest amount of early completion bonus ever received by the Company

#### Raebareli - Jaunpur BOT (Annuity) Project

- Receipt of Rs. 33.73 crore towards the 'Bonus Annuity' by one of its subsidiary company namely PNC Raebareli Highways Private Limited on 8<sup>th</sup> May 2018
- PNC Infratech being the EPC contractor is entitled for 75% of the bonus amount, which is Rs. 25.30 crore, <u>has</u> <u>been accounted in Q1 FY19 financials</u>
- The Completion Certificate for the Project has been issued w.e.f. 27th February 2016, which was 96 days ahead of the Scheduled Completion Date of 2nd June 2016

### Status of HAM Projects









#### Order-book Details

### Robust Order-book of over Rs. 6,500 crores



Remaining value of contracts under execution Rs. 6,617 crores as on June 30, 2018. The below orders are not included in orderbook as on June 30, 2018:

- SPV (PNC Triveni Sangam Highways Pvt. Ltd.) has Signed Concession Agreement for 6 laning of Chakeri to Allahabad section of NH - 2 in the state of Uttar Pradesh under NHDP phase-v, on HAM for a bid project cost of Rs. 2,159 crores\*
- SPV (PNC Aligarh Highways Pvt. Ltd.) has signed Concession Agreement for 4 laning of Aligarh-Kanpur section of NH - 91 in the state of Uttar Pradesh under NHDP Phase-IV, on HAM for a bid project cost of Rs. 1,197 crores\*
- SPV (PNC Challakere (Karnataka) Highways Pvt. Ltd.) has signed Concession Agreement for 4 laning of Challakere to Hariyur section of NH 150 A in the state of Karnataka under Bharatmala Pariyojna on HAM for a Bid Project Cost of Rs. 1157.0 Crore\*
- Two (2) contiguous packages of Lucknow Ghazipur Six Lane Access Controlled Purvanchal Expressway Project in the state of Uttar Pradesh for an aggregate quoted price of Rs. 2,520 crores\*. Contract Agreements have already been signed
- ✓ 54.4 km long 4th Package of Nagpur-Mumbai Six Lane Access Controlled Super Communication Expressway (Maharashtra Samruddhi Mahamarg) for a quoted price of Rs. 2,100 crores\*. LOI is yet to receive

Key EPC Projects Under Construction	Awarding Authority	Remaining Value (Rs. Crores)
Jhansi –Khajuraho (Package I)	NHAI	1,090
Chitradurga – Davanagere	NHAI	1,073
Nagina – Kashipur	NHAI	1,000
Jhansi –Khajuraho (Package II)	NHAI	985
Varanasi-Gorakhpur	NHAI	574
Bhojpur-Buxar	NHAI	474
Top 6 projects		5,196
Other Projects		1,421
Total Order Book		6,617
Top 6 projects as % to Total Order Book		78%

#### Road EPC projects constitute 98% of order-book

# Execution Status of Key Project



Project	Project Type	Execution Status
Nagina-Kashipur	EPC	Appointed Date received and project is under-construction
Koliwar-Bhojpur	EPC	Appointed Date received and project is under-construction
Bhojpur-Buxar	EPC	Appointed Date received and project is under-construction
Varanasi-Gorakhpur	EPC	Appointed Date received and project is under-construction
Aligarh-Moradabad	EPC	Appointed Date received and project is under-construction
Varanasi-Gorakhpur	EPC	Appointed Date received and project is under-construction
Sansarpur-Gobindpur	EPC	Contract Agreement signed and Appointed date is yet to be received
Gobindpur-Mojrapur	EPC	Contract Agreement signed and Appointed date is yet to be received
Dausa-Lalsot-Kathun	HAM	Appointed Date received and project is under-construction
Chitradurga-Davanagere	HAM	Appointed Date received and project is under-construction
Jhansi-Khajuraho (Package I)	HAM	Appointed Date received and project is under-construction
Jhansi-Khajuraho (Package II)	HAM	Appointed Date received and project is under-construction
Chakeri to Allahabad	HAM	NHAI signed concession agreement with SPV (PNC Triveni Sangam Highways Pvt. Ltd.), Financial Closure under progress
Aligarh-Kanpur Package-II	HAM	NHAI signed concession agreement with SPV (PNC Aligarh Highways Pvt. Ltd.), Financial Closure under progress
Challakere to Hariyur section	HAM	NHAI signed concession agreement with SPV (PNC Challakere (Karnataka) Highways Pvt. Ltd.), Financial Closure under progress





#### PORTFOLIO OF DEVELOPMENT PROJECTS ON PPP MODE

# Sizeable Project Portfolio: Operational Projects



Project	% Stake	Authority	State / Stretch	Туре	JV Partners	Kms / Lanes	TPC (Rs. Crs)	Invested Equity (Rs. Crs)	PNC Share of Invested Amount (Rs. Crs)	Grant (Rs. Crs)	Total Debt (Rs. Crs)	Debt as on 30 <sup>th</sup> Jun. '18 (Rs. Crs)
Ghaziabad Aligarh	35%*	NHAI	UP / NH-91	Toll	SREI, Galfar	125 / 4	2,019.0	194.0	67.9*/ 118.1#	311.0	1,514.0	1,174
Kanpur Kabrai	100%	NHAI	UP / NH-86	Toll	-	123 / 2	458.5	67.5	67.5	123.0	268.0	216
Gwalior Bhind	100%	MPRDC	MP / NH-92	Toll	-	107.68 / 2	340.3	78.3	78.3	27.0	235.0	201
Bareilly Almora	100%	UPSHA	UP / SH-37	Toll	-	54 / 4	604.5	74.6	74.6	70.0	460.0	447
Rae Bareli Jaunpur	100%	NHAI	UP / NH- 231	Annuity	-	166.40 / 2	837.4	139.6	139.6	0.0	697.8	657
Narela Industrial Area	100%	DSIIDC	Delhi / NA	Annuity	-	33 / -	175.0	35.0	35.0	0.0	140.0	84
Kanpur Ayodhya	100%	NHAI	UP / NH-28	ОМТ	-	217 / 4	-	0.1	0.1	-	-	-
							4,434.7	589.1	463.0 ^	531.0	3,314.8	2,779

All Projects Operational; No further equity commitment for any Operational BOT project

^ - Equity Invested excl. Warrants

# - Warrant

\* - PNC Share

# Sizeable Project Portfolio: HAM Projects



Project	% Stake	Authority	State / Stretch	Туре	JV Partners	Kms / Lanes	TPC (Rs. Crs)	Invested Equity (Rs. Crs)	PNC Share of Invested Amount (Rs. Crs)	Total Debt (Rs. Crs)	Debt as on 30 <sup>th</sup> Jun. '18 (Rs. Crs)
Dausa-Lalsot	100%	NHAI	Raj/ NH11A	Hybrid	-	83.45/ 4/2	820	46	46	371	261
Chitradurga – Davanagere^	100%	NHAI	Karnataka / NH 48	Hybrid	-	72.7/6	1,338	55	55	606	75
Jhansi- Khajuraho (Package I) ^	100%	NHAI	UP & MP / NH 75/76	Hybrid	-	76.3 / 4	1,342	5	5	604	-
Jhansi- Khajuraho (Package II) ^	100%	NHAI	UP & MP / NH 75/76	Hybrid	-	85.4/4	1,262	43	43	590	75
Chakeri- Allahabad **	100%	NHAI	UP / NH 2	Hybrid	-	145.1/6	2,159*	0.25	0.25	-	-
Aligarh- Kanpur**	100%	NHAI	UP / NH- 91	Hybrid	-	45 / 4	1,197*	0.25	0.25	-	-
Challakere- Hariyur**	100%	NHAI	Karnataka / NH 150 A	Hybrid	-	55.7 / 4	1,157*				
							9,075	149.5	149.5	2,171	411

Equity Requirement over the next 2-3 years of approximately Rs. 750 Crs for all 7 HAM projects





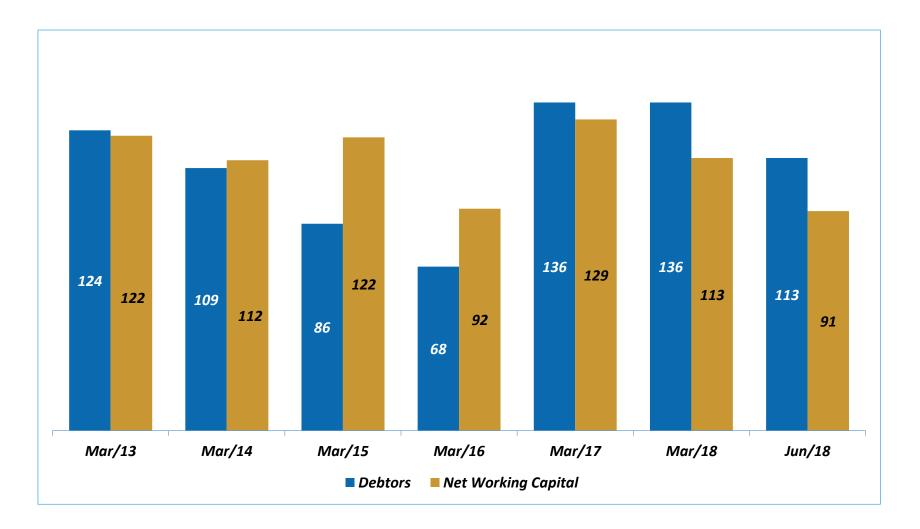
#### <u>Annexure I – Summary Financials</u>

### Standalone Profitability Statement – Quarter



Rs. Crores	Q1 FY19	Q1 FY18	ΥοΥ
REVENUE	735.50*	356.65	106%
EBITDA	129.42	51.96	149%
EBITDA margin	17.6%	14.6%	303 bps
Other Income	17.89	5.50	
Depreciation	19.28	17.52	
Interest	10.65	8.00	
Profit Before Tax	117.38	31.94	268%
Total Tax Expenses	14.86	2.13	
Current Tax	15.89	1.81	
Taxation in respect of earlier years	0.0	0.0	
Deferred Tax	-1.03	0.32	
Profit After Tax	102.52	29.81	244%
PAT Margin	13.9%	8.4%	558 bps
Total Other Comprehensive Income, net of tax	-0.10	0.06	
Total Comprehensive income	102.42	29.86	243%
Cash Profit (Total Comprehensive Income + Depreciation)	121.70	47.39	157%
Cash Profit Margin	16.5%	13.3%	326 bps





\* - Standalone

### Standalone Profitability Statement – Full Year



Rs. Crores	FY18	FY17	ΥοΥ
REVENUE	1,856.58*	1,689.11	10%
EBITDA	318.83	221.02	44%
EBITDA margin	17.2%	13.1%	410 bps
Other Income	23.02	46.55	
Depreciation	77.20	53.33	
Interest	30.72	20.31	
Profit Before Tax	233.93	193.93	21%
Total Tax Expenses	-17.11	-15.76	
Current Tax	32.30	8.87	
Taxation in respect of earlier years	-49.85	-25.24	
Deferred Tax	0.43	0.62	
Profit After Tax	251.04	209.69	20%
PAT Margin	13.5%	12.4%	110 bps
Total Other Comprehensive Income, net of tax	-0.41	0.22	
Total Comprehensive income	250.63	209.91	19%
Cash Profit (Total Comprehensive Income + Depreciation)	327.84	263.24	25%
Cash Profit Margin	17.7%	15.6%	210 bps

### Standalone Balance Sheet



ASSETS (Rs. Crores)	Mar-18	Mar-17	EQU
(1) NON-CURRENT ASSETS			EQI
(a) Property, plant & equipment	404.81	345.90	(;
(b) Capital work-in-progress	11.14	7.82	(
(c) Intangible Asset	1.60	1.99	
(d) Intangible Asset Under Development	0.00	0.00	LIA (1)
(e) Financial assets			(;
(i) Investments	494.79	467.57	
(ii) Other Financial Assets	167.67	168.74	
(f) Deferred Tax Asset	2.03	2.25	(
(g) Other Non - current assets	298.65	260.97	(0
Sub Total (A)	1,380.69	1,255.24	((
(2) CURRENT ASSETS			
(a) Inventories	175.75	153.48	(2)
(b) Financial Assets			(
(i) Trade receivables	689.99	630.86	
(ii) Cash and cash equivalents	106.12	4.43	
(iii) Bank Balances other than (ii) above	41.17	31.06	
(iv) Other Financial Assets	245.08	195.47	(
(c) Current tax assets (net)	0.00	0.00	(0
(d) Other current assets	147.63	123.20	((
Sub Total (B)	1,405.75	1,138.50	
Total Assets (A+B)	2,786.44	2,393.74	

Mar-18	Mar-17
51.31	51.31
1,755.39	1,520.86
1,806.70	1,572.17
128.55	57.63
107.26	99.96
4.70	3.49
0.00	0.00
57.92	64.04
298.44	225.12
0.00	89.72
462.84	236.90
140.49	106.85
65.11	142.36
0.00	0.00
12.85	20.63
681.30	596.45
2,786.44	2,393.74
	51.31 1,755.39 <b>1,806.70</b> 128.55 107.26 4.70 0.00 57.92 <b>298.44</b> 0.00 462.84 140.49 65.11 0.00 12.85 <b>681.30</b>

### Consolidated Profitability Statement – Full Year



Rs. Crores	FY18	FY17	YoY
REVENUE	2,411.39	2,252.33	7%
EBITDA	769.10	624.08	23%
EBITDA margin	31.9%	27.7%	420 bps
Other Income	24.35	40.60	
Depreciation	261.81	241.57	
Interest	309.31	310.19	
Profit Before Tax	222.33	112.91	97%
Total Tax Expenses	-26.65	-26.09	
Current Tax	35.34	9.71	
Taxation in respect of earlier years	-49.92	-25.30	
Deferred Tax	-12.06	-10.49	
Net Profit from Continuing Operations	248.98	139.00	79%
Share in Profit /(Loss) of Associates and Joint Ventures accounted for using equity method	-5.97	-20.73	
Net Profit After Tax	243.01	118.28	105%
PAT Margin	10.1%	5.3%	480 bps
Total other Comprehensive income, net of tax	-0.25	0.33	
Total Comprehensive income for the Period	242.76	118.60	105%
Cash Profit (Total Comprehensive Income + Depreciation)	504.57	360.17	40%
Cash Profit Margin	20.9%	16.0%	490 bps

## Consolidated Balance Sheet



ASSETS (Rs. Crores)	Mar-18	Mar-17
(1) NON-CURRENT ASSETS		
(a) Property, plant & equipment	409.23	351.21
(b) Capital work-in-progress	11.14	7.82
(c) Intangible Asset	1,869.51	2,053.62
(d) Intangible Asset Under Development	0.00	0.00
(e) Financial assets		
(i) Investments	29.19	35.16
(ii) Trade Receivables	1,640.26	1,161.19
(iii) Other Financial Assets	167.75	169.71
(f) Deferred Tax Asset	15.07	1.11
(g) Other Non - current assets	349.22	280.93
Sub Total (A)	4,491.36	4,060.75
(2) CURRENT ASSETS		
(a) Inventories	175.75	153.48
(b) Financial Assets		
(i) Investments	140.14	67.53
(ii) Trade receivables	594.53	652.37
(iii) Cash and cash equivalents	144.00	15.49
(iv) Bank balances other than (iii) above	41.17	31.06
(iv) Other Financial Assets	119.48	89.01
(c) Current tax assets (net)	0.00	0.00
(d) Other current assets	195.59	148.82
Sub Total (B)	1,410.67	1,157.76
Total Assets (A+B)	5,902.03	5,218.51

EQUITY AND LIABILITIES (Rs. Crores)	Mar-18	Mar-17
EQUITY		
(a) Equity Share capital	51.31	51.31
(b) Other equity	1,637.40	1,409.72
Non Controlling Interest	0.01	0.01
Sub Total (C)	1,688.72	1,461.04
LIABILITIES		
(1) Non-Current Liabilities		
(a) Financial Liabilities		
(i) Borrowings	1,842.72	1,673.37
(ii) Trade Payables	988.16	1,103.81
(iii) Other Financial Liabilities	130.20	112.88
(b) Provisions	119.96	64.88
(c) Deferred Tax Liability	0.00	0.00
(d) Other Non-Current Liabilities	155.55	64.04
Sub Total (D)	3,236.59	3,018.97
(2) Current Liabilities		
(a) Financial liabilities		
(i) Borrowings	22.51	121.29
(ii) Trade Payables	472.69	276.77
(iii) Other Financial Liabilities	264.90	171.27
(b) Other current liabilities	202.73	148.19
(c) Current tax liability	1.04	1.06
(d) Provisions	12.86	19.92
Sub Total (E)	976.71	738.50
Total Equity & Liabilities (C+D+E)	5,902.03	5,218.51
PI	NC infratech	10






#### <u>Annexure II – Company Overview</u>

#### Introduction





Infrastructure construction, development and management company; expertise in execution of projects including highways, bridges, flyovers, airport runways, industrial areas and transmission lines

Executed 60 major infrastructure projects spread across 13 states, of which 38 are road EPC projects; currently executing 19 projects

Strong credit rating of CARE AA- for Long Term, CARE A1+ for Short Term Loans, "Stable" outlook and CARE A1+ for Commercial Paper

Large fleet of sophisticated equipment and professionally qualified & experienced employee base

Operating 6 BOT & 1 OMT project, comprising of both toll & annuity assets; Total 7 HAM projects comprising - 4 HAM project under-construction and for 3 project we have signed concession agreement and Financial closure is under progress

Established track record of timely/early completion of projects

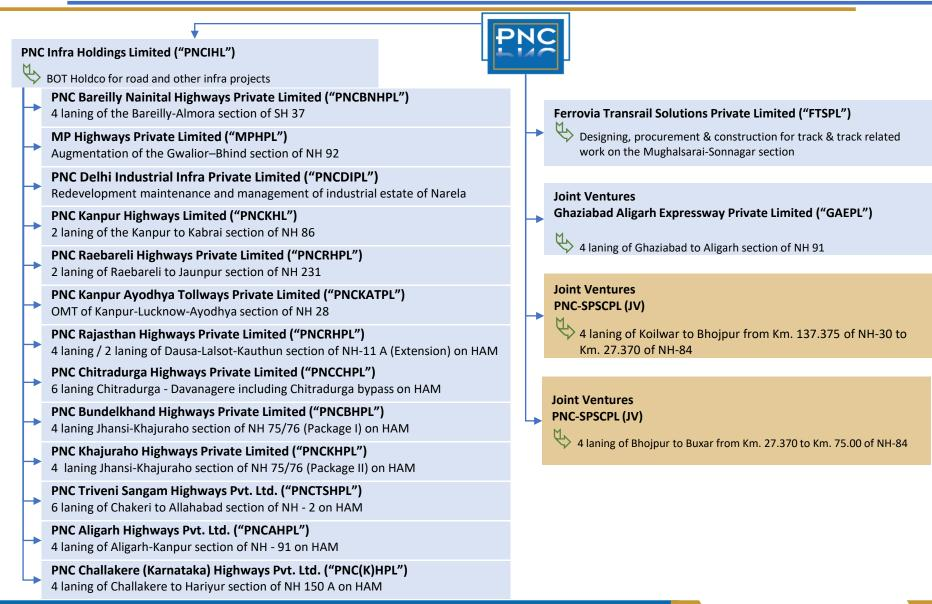
#### **Business Overview**





### **Corporate Structure**





PNC infratech

### Integrated Business Model



#### **In-house Design & Engineering**

 Controls the entire process from conceptualization to commissioning of a given project which helps in providing customized solutions as per clients' specific requirements

#### **Equipment Bank**

- Ownership of a fleet of modern equipment enables quick mobilization besides ensuring continuous availability of critical equipment
- Reduces costs and facilitates timely completion of projects through enhanced control

#### **In-house Construction**

Ensuring timely completion of projects, reducing reliance on third parties and lowering costs

#### **Own Quarries / Raw Material Sourcing**

Own / Leasing of Quarries helps in securing of raw material and project completion within scheduled time & budget



#### Man and Machine added to execute more projects

- Strengthening of In-house execution team with induction of engineers with strong technical knowledge
- Investments in Machinery over the years to augment and upgrade the execution capabilities



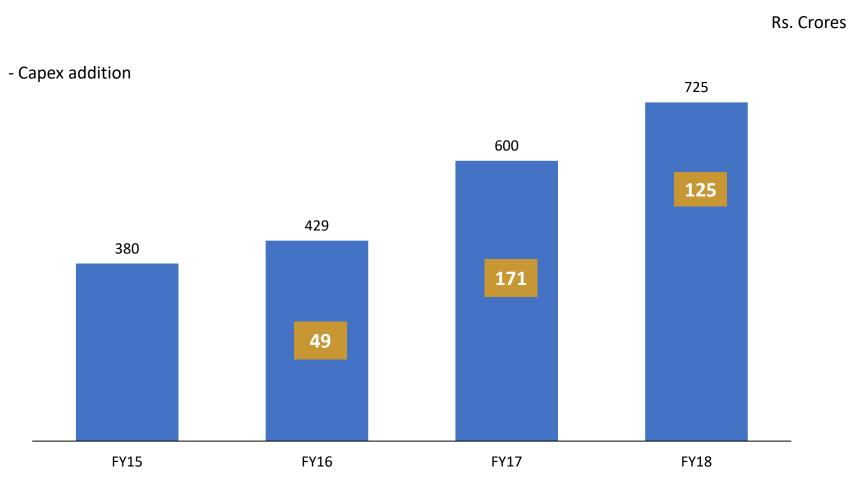
#### **Enhanced Working Capital Limits**

- Enhanced Fund Based Limits from Rs. 650 crores to Rs. 750 crores which will enable us to execute projects without financial constraints
- Enhanced Non-Fund Based Limits from Rs. 2,650 crores to Rs. 3,350 crores will enable to Bid for higher no. of projects which are larger in size

#### **Strong Credit Rating**

- Long term bank facilities "CARE AA- (Double A Minus)"
- Short term bank facilities "CARE A1+ (A One plus)"
- "Stable" outlook





Capex over last 3 years will enable us to achieve a Turnover of Rs. 3,500-4,000 crores

# In-house Equipment Bank

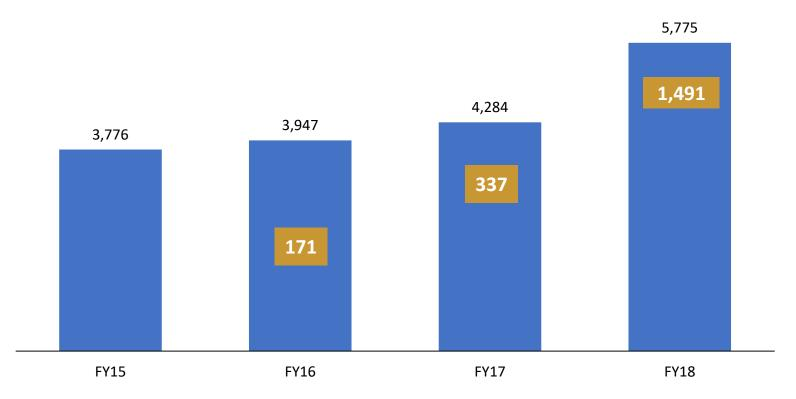


Name of Machinery	OEM	Quantity
Heavy Duty Vehicles	Ashok Leyland, Tata Motors	847
Diesel Generators	Cummins/Jackson, Sudhir, Kirloskar, A/L, Greaves, Prakash, Escorts	361
Light Duty Vehicles and Attachments	Mahindra, Tata, Farm Trac, John Deere	293
Storage Tank		121
Passenger Vehicles	Toyota, Mercedes, Tata, Mahindra, BMW	111
Weigh Bridge upto 100 Ton	Ashbee/ Vishwakarma/ Jyoti Weighing	99
Backhoe Loader	CAT, JCB	91
Wheel Loaders	CAT, HM, Liugong	82
Compressor	IR, Local	80
Soil Compactors	Escorts, Greaves, IR, Volvo, HAMM	76
Excavators	Komatsu, CAT, Volvo, Dozco	72
Tandem Rollers	IR, HAMM	73
Paver Finisher (Concrete / Bituminous)	IR, Apollo, Voegele, Wirtgen, Multiquip	68
Batching Plant & Concrete Mixture	Schwing Stetters, Universal, Allen Buildwell	64
Motor Grader	CAT, Volvo, Sany	49
Cranes	Alpha, CAT, Escorts	31
Static Roller / Plate Compactors	Local	30
Broomer	Apollo, Allwin	29
Tar Boiler/Bitumen Distributor	Local, Apollo, Allwin	37
Tower Light	Bellstone, IR, Akshay Patra, Prakash	32
Crusher Plants & Sand Screen/Washing Plant	Metso, Terex, Local, Wier Minerals	31
Hot Mix Plants	Apollo, Linnhoff, Speco, Shiv Shakti	18
Wet Mix Plants	Apollo, Everest, Shiv Shakti	16
Kerb Paver	Apollo, Arrow, Roadtech	14
Concrete Pump and Placer	Schwing Stetter, Putz, Greaves, Surilla	15
Chilling Plant	Schwing Stetter	11
PTR	HAMM, IR, Greaves	10
Milling Machine	Wirtgen	2
Gross Block*		Rs. 741 crores



Current Total Employees: ~5,700

- Employee addition



Strengthening of In-house execution team with induction of engineers with strong technical knowledge



- Enhanced Working Capital Limits
  - Enhanced Fund Based Limits from Rs. 650 crores to Rs. 750 crores which will enable us to execute projects without financial constraints
  - Enhanced Non-Fund Based Limits from Rs. 2,650 crores to Rs. 3,350 crores will enable to Bid for higher no. of projects which are larger in size
- Reduced Average Cost of Borrow during Calendar Year 2017
  - Cost of borrow of operational projects reduced from 10.05% to 8.84% resulting in savings of over Rs. 20 crore pa
  - ✓ Cost of Borrow on Working Capital Loans has **reduced** from 10.49% to **8.80%**

### Strong Credit Rating





- PNC Infratech Ltd.
  - Long term bank facilities stands at CARE
    AA- (Double A Minus)
  - Short term bank facilities stands at CARE
    A1+ (A One plus)
  - Commercial Paper rating stands at CARE
    A1+ (A One plus)
- PNC Delhi Industrialinfra Pvt. Ltd.
  - Long term bank facilities at CARE BBB;
    Stable (Triple B; Outlook: Stable)
- PNC Bareilly Nainital Highways Pvt. Ltd.
  - Long term bank facilities at CARE BBB;
    Stable (Triple B; Outlook: Stable)

#### Assigned

- PNC Khajuraho Highways Pvt. Ltd.
  - Assigned CARE A-; Stable (Single A Minus; Outlook: Stable) on long term bank facilities
- PNC Chitradurga Highways Pvt. Ltd.
  - Assigned CARE A-; Stable (Single A Minus; Outlook: Stable) on long term bank facilities
- PNC Rajasthan Highways Pvt. Ltd.
  - Assigned CARE A-; Stable (Single A Minus; Outlook: Stable on long term bank facilities
  - Assigned CARE A1 (A One) on short term bank facilities
- PNC Bundelkhand Highways Pvt. Ltd.
  - Assigned CARE A-; Stable (Single A Minus; Outlook: Stable) on long term bank facilities

#### Upgraded

- MP Highways Pvt. Ltd.: CARE upgraded credit rating by 1 notch
  - From CARE A-; Stable (Single A Minus; Outlook: Stable) to CARE A; stable (Single A; Outlook: Stable) for Long Term Bank Facilities
- PNC Raebareli Highways Pvt. Ltd.: Upgraded the credit rating by 2 notches
  - From CARE A+; Stable [Single A +; Outlook: Stable] to CARE AA; Stable
     [Double AA; Outlook: Stable] for Long Term Bank Facilities (Senior Debt)
  - From CARE A; Stable [Single A; Outlook: Stable] to CARE AA-; Stable[Double AA Minus; Outlook: Stable] for Long Term Bank Facilities (Subordinate Debt)

### **Experienced** Promoters





- > Mr. Pradeep Kumar Jain Chairman & Managing Director
  - Over 39 years of experience in the construction, infrastructure sector and allied areas
  - Responsible for overall administration and supervision of projects and liaison with agencies

#### Mr. Naveen Kumar Jain - Promoter

Over 30 years of experience in industries such as construction, cold storage, transportation, machineries and transport organization





#### Mr. Chakresh Kumar Jain - Managing Director & CFO

- Over 29 years of experience in development of infrastructure sector, such as construction of highways, airports, rail over-bridges among others
- Responsible for overall finance, project management and administration



#### Mr. Yogesh Kumar Jain - Managing Director

- Over 24 years of experience in planning, execution, supervision of work starting from pre-qualification and tendering up to completion and handing over of sites
- Responsible for technical supervision of projects up to completion stage of such projects





#### **Board of Directors**





Mr. Pradeep Kumar Jain CMD



Mr. Chakresh Kumar Jain Managing Director & CFO



Mr. Yogesh Kumar Jain Managing Director



Mr. Anil Kumar Rao Whole-time Director



Mr. Chhotu Ram Sharma Independent Director



Mr. Gauri Shankar Additional Non - Executive Independent Director



Mr. Ashok Kumar Gupta Independent Director



Mr. Rakesh Kumar Gupta Independent Director



Ms. Deepika Mittal Independent Director

#### Clientele















Delhi State Industrial and Infrastructure Development Corporation Ltd.







# Uttar Pradesh Power Corporation Limited

उत्तर प्रदेश राज्य राजमार्ग प्राधिकरण

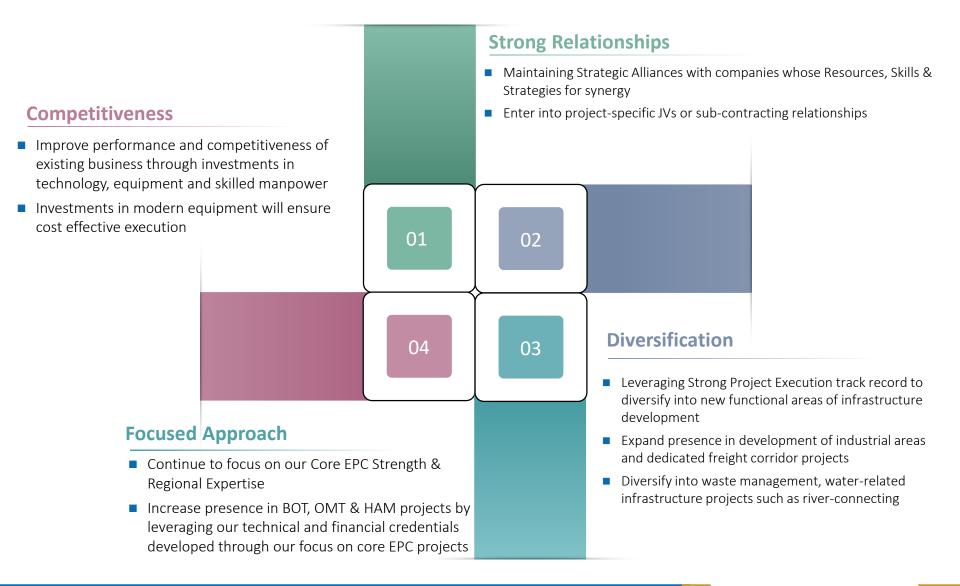
Uttar Pradesh State Highways Authority



PNC infratech

# Growth Strategy







#### For further information, please contact:

#### **Company :**

PNC Infratech Ltd CIN: L45201DL1999PLC195937

Mr. D. K. Maheshwari Assistant Vice President - Finance **Investor Relations Advisors :** 

Strategic Growth Advisors Pvt. Ltd. CIN: U74140MH2010PTC204285

Mr. Jigar Kavaiya Group Account Head +91-9920602034

jigar.kavaiya@sgapl.net

www.pncinfratech.com

dkm@pncinfratech.com

www.sgapl.net