

Certificate No. 16909 AN ISO 9001, ISO 14001, ISO 45001 Certified Company CIN: L24100GJ2015PLC081941



February 05, 2024

To,

BSE Limited	National Stock Exchange of India Limited
Corporate Relationship Department.	Exchange Plaza, Plot No. C/1, G-Block
PJ Towers, 25th Floor,	Bandra Kurla Complex,
Dalal Street, Mumbai- 400 001	Bandra (East), Mumbai- 400 051.
BSE Scrip Code No. 543687	NSE Symbol:-DHARMAJ

Dear Sir/Madam,

Sub: -Investors Presentation for the Third Quarter and Nine months ended on 31st December, 2023

Pursuant to Regulation 30 of the SEBI (Listing Obligations and Disclosure Requirements) Regulations, 2015 (Listing Regulations), we are enclosing herewith the presentation to the Investors on the Un-audited Standalone Financial Results of the Company for the Third Quarter and Nine months ended on 31st December, 2023.

The presentation is also being uploaded on the website of the Company <u>www.dharmajcrop.com</u> in accordance with Regulation 46 of the Listing Regulations.

We request you to take the same on record.

Thanking you,

For, Dharmaj Crop Guard Limited

Malvika Bhadreshbhai Kapasi Company Secretary & Compliance Officer ACS52602 Encl.: As above

Regd. Office/ Factory Unit-I : Plot No. 408 to 411, Kerala GIDC Estate, Off NH-8, At : Kerala, Ta.: Bavla, Dist.: Ahmedabad- 382220, Gujarat, India. Tel.: 02714-268000 Factory Unit-II : Plot No. DP-154, GIDC-Chemical Zone, Saykha-II, Ta.- Vagra, Dist.- Bharuch – 392140, Gujarat, India.

Corporate Office: Office No. 901 to 903 & 911, B Square 2, Iscon Ambli Road, Ahmedabad- 380058, Gujarat, India. Tel.: 079-29603735 • 02717438189

Email: info@dharmajcrop.com • Web: www.dharmajcrop.com

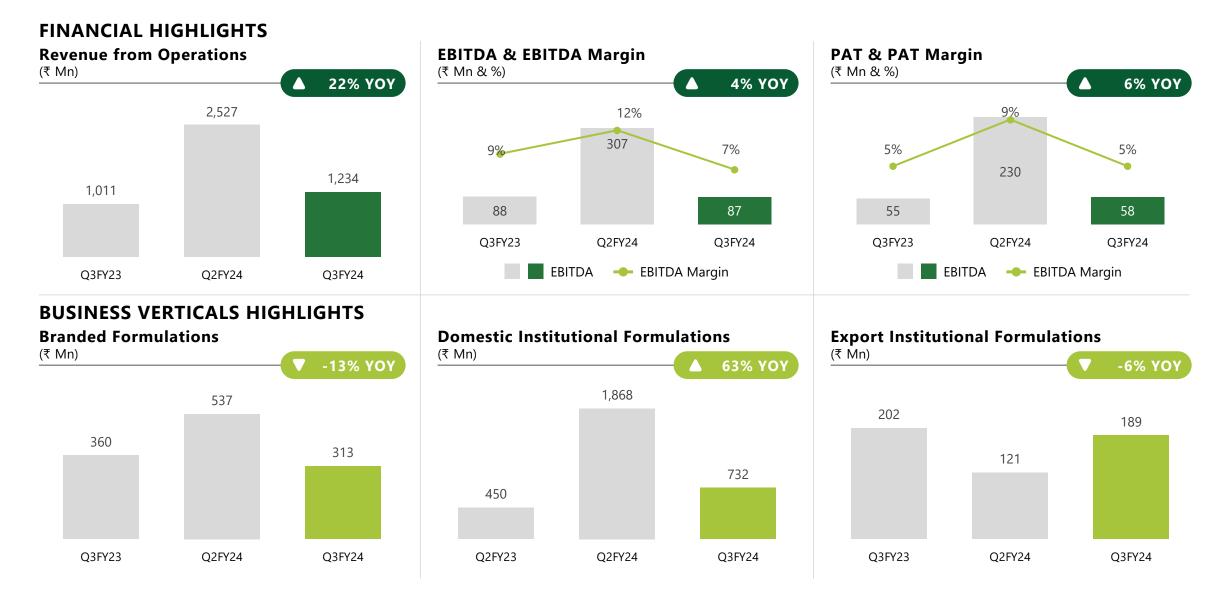
Limitless Growth



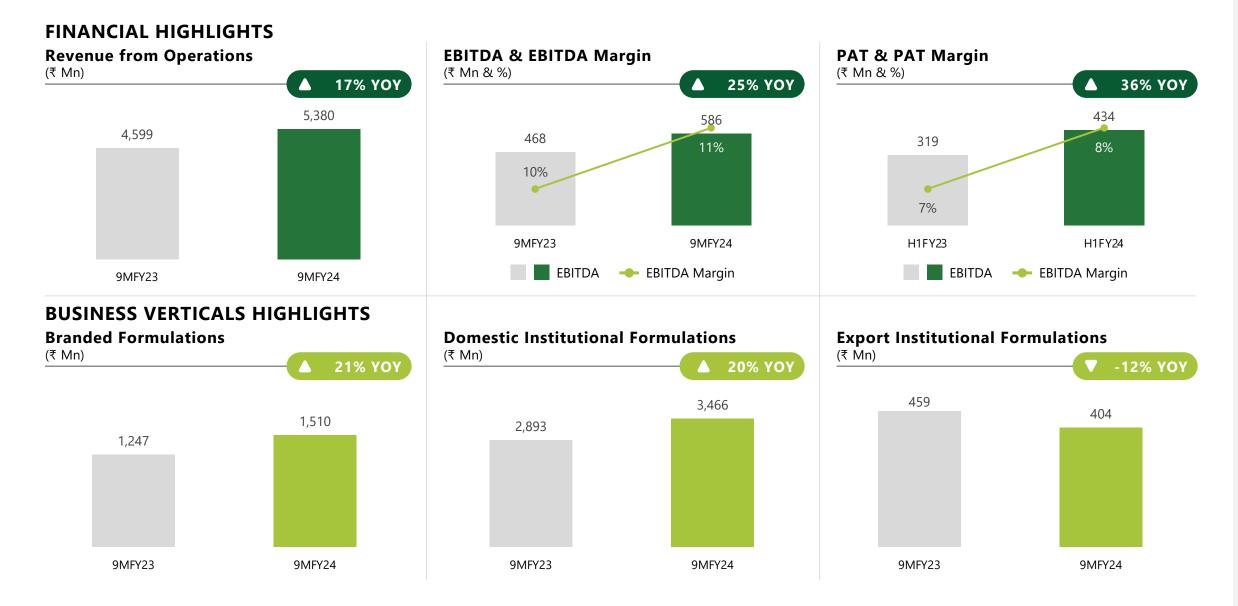
Dharmaj Crop Guard Limited Q3 & 9MFY24 Earnings Presentation | February 2024



Performance Highlights (Q3)



Performance Highlights (9M)



Profit & Loss Summary (Q3 & 9M)

(₹	Mn)

Particulars	Q3FY23	Q2FY24	Q3FY24	YoY Change	9MFY23	9MFY24	YoY Change
Revenue from Operations	1,011	2,527	1,234	22%	4,599	5,380	17%
Gross Profit	212	500	265	25%	861	1,121	30%
Gross Profit Margin (%)	21%	20%	21%	49 BSP	19%	21%	211 BSP
Operating Expenses	125	193	177	41%	393	535	36%
EBITDA	87	307	88	2%	468	586	25%
EBITDA Margin (%)	9%	12%	7%	(143 BSP)	10%	11%	71 BSP
Depreciation & Amortisation	12	1	10	-13%	36	24	-34%
EBIT	75	306	78	4%	433	562	30%
Finance Cost	7	4	3	-50%	20	14	-28%
Other Income	6	6	3	-54%	14	33	128%
Profit Before Taxes (and El)	74	308	77	5%	427	580	36%
Tax Expenses	19	78	19	-1%	109	147	35%
Profit After Taxes	55	230	58	6%	319	434	36%
Profit After Taxes Margin (%)	5%	9%	5%	(71 BSP)	7%	8%	113 BSP
Earnings Per Share (₹)*	1.63	6.81	1.73	6%	9.43	12.83	36%

5 Dharmaj Crop Guard Limited | Investor Presentation Q2 & H1FY24

Management Commentary

"Dharmaj Crop Guard continues to report robust financial performance in the backdrop of a challenging industry environment. Despite external headwinds, in Q3FY24, we achieved a remarkable 22% YOY increase in Revenue from Operations, reaching ₹123.4 Cr as compared to ₹101.1 Cr in Q3FY23. The cumulative topline for 9MFY24 stands at ₹538.03 Cr, registering a 17% growth compared to 9MFY23.

The realisation trend across our product portfolio has been relatively stable on an average. While some products experienced marginal recovery in Q3, others witnessed a slight decrease. Thus the predominant source of growth this quarter has been volumetric in nature.

While we have witnessed robust topline growth and healthy gross margins, there has been a marginal compression in EBITDA margins during the quarter. This can be attributed to higher Employee Benefit Expenses, including increased headcount at new plant and senior team hirings in Sales & Marketing, elevated Other Expenses such as Professional Fees & Consulting Expenses for development of new export markets, and higher Travelling & Conveyance expenses. Most of these expenses are precursory to our ongoing expansion initiatives, and some are one-time in nature.

Trade Receivables and thus Working Capital optimization from the season's business is underway and we have witnessed significant collections in Q3, which is expected to continue in the current quarter as well. Additionally, as part of our growth plans in the Formulations Business, we are progressing well in entering Southern India states in the coming financial year. We have hired senior personnel, initiated team building, and are in the process of selecting trade channels. The Company is actively scouting for locations for Stock Depots in these markets, and demand generation & farmer engagement activities will commence in the upcoming financial year.

The response from states entered during the last year has been positive, with good traction observed in Maharashtra & North India. On the Institutional front, we are onboarding new customer accounts in both categories i.e. small formulators and large corporate accounts.

A significant milestone in our journey was the successful commissioning of the Sayakha project on the historic day of 22nd January 2024. Subsequently, the first shipment from Sayakha was dispatched last week. The purity and quality achieved in the first batch is impressive, and we are continuously working to build on this trend in the coming quarters.

We are currently at a crucial juncture in our journey, focusing our efforts on stabilising the Sayakha plant and achieving planned capacity utilisation targets in the coming financial year. We appreciate your continued support as we strive towards our targets and remain optimistic about a more conducive industry environment in the coming financial year."



"The first shipment from Sayakha was dispatched last week, catering to both our captive consumption and a third-party client"

Mr. Rameshbhai Ravajibhai Talavia Chairman and Managing Director

6 Dharmaj Crop Guard Limited | Investor Presentation Q2 & H1FY24

Strengthened Product Portfolio & Team

300+

Dealers & Distributors added during 9MFY24, taking the total to 4,800+

~107

Team Strength addition during Q3FY24 primarily at Sayakha site, with few senior hirings in Sales & Marketing

Recently launched products (B2C portfolio)



Product Registration Activity

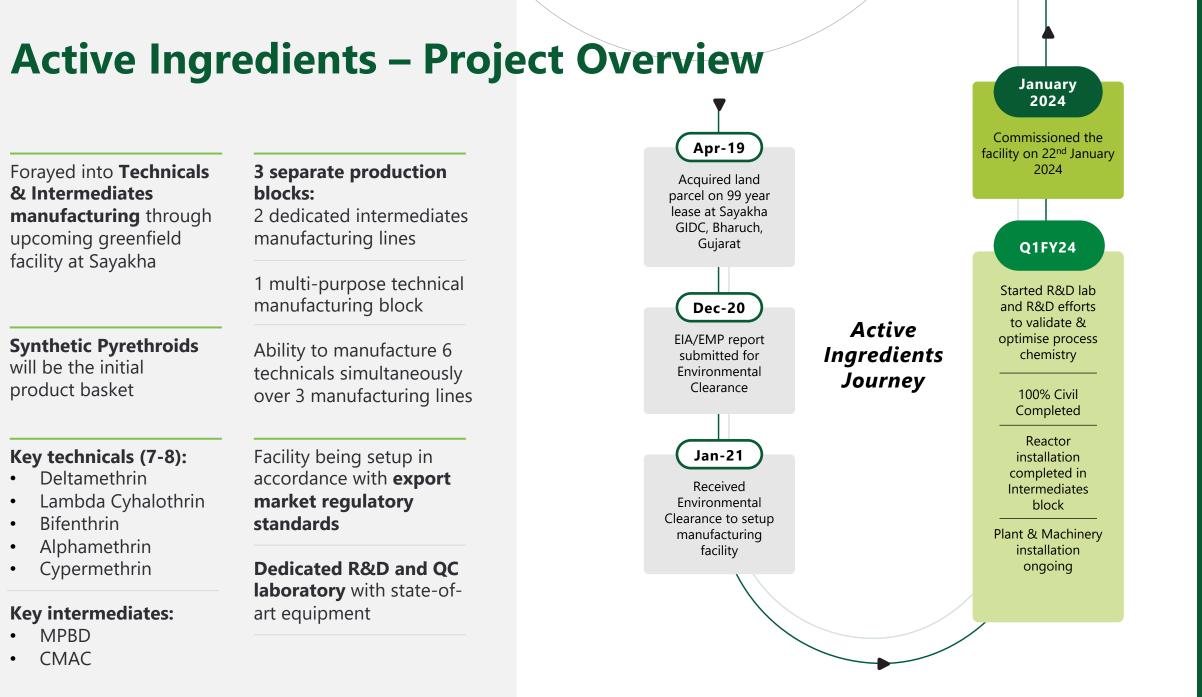
- 1 new technical registrations received
- 1 new technical registrations filed
- Cumulatively 14 technical registrations received, and 25 pending as of Q3FY24
- 4 export market product registrations received (formulations & technical)



Latest Demand Generation Activity

Dealer meets, field days, product demonstrations, in both, new & existing markets





Active Ingredients – Project Overview

Manufacturing Capacity

- 2,500 TPA dedicated MPBD capacity
- 2,500 TPA dedicated CMAC capacity
- 3,000 TPA multi-purpose technical capacity
- 8.000 TPA Cumulative production capacity

Project Financing

٠

- Partial IPO Proceeds: ₹105 Cr
- Term Loans Sanctioned: Up to ₹100 Cr
- Balance to be funded from internal accruals
- Short-term borrowings & internal accruals to finance additional working capital requirements

Potential ~3X Fixed Asset Turns at Optimum Capacity Utilization & Product-Mix

- **Captive Consumption vs. External Sales**
- 60-70% captive consumption for intermediates
- 20-25% captive consumption for technicals

Process Optimisations

- Latest generation P&M opted for higher overall efficiency
- Improvement in solvent recovery
- Improvement in distillation process to achieve better yields & purity

Why Synthetic Pyrethroids?

- **Open Public & Animal Health** vertical for the Company
- Confident of the technical learning curve & plant stabilisation in this product basket
- Complementary product profile ٠ to existing formulation business
- India strengthening its position as an export hub of Synthetic **Pyrethroids**
- High potential use in Public Health & Animal Health



Dharmaj Crop Guard Limited | Investor Presentation Q2 & H1FY24

Note: ~3X Asset Turns at Optimum Capacity assumes 100% external sales of the output manufactured at the Sayakha plant, however, the Company will

consume a part of the production as feedstock for formulations vertical.

Active Ingredients – Project Status

Commissioned on 22nd January 2024



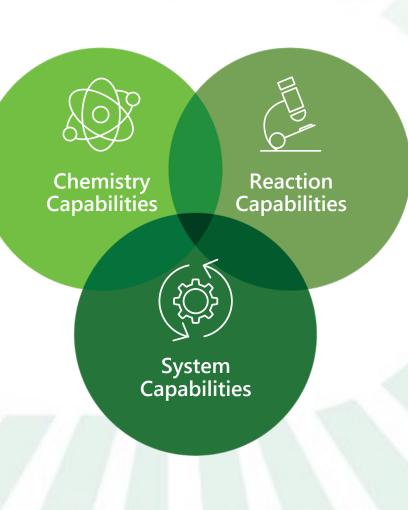




Active Ingredients – Plant Capabilities

Chemistry Capabilities

- Chlorination
- Alkylation
- Friedel Crafts
- Hydrogenation
- Acetylation
- Bromination
- Esterification
- Kharasch Reaction
- Condensation
- Favorskii Rearrangement
- Acidic Hydrolysis





- Batch Reaction
- Chain Reaction
- Continuous Process Reaction
- High Pressure Reaction
- High Vacuum Distillation
- Short Path Distillation
- Fraction Distillation

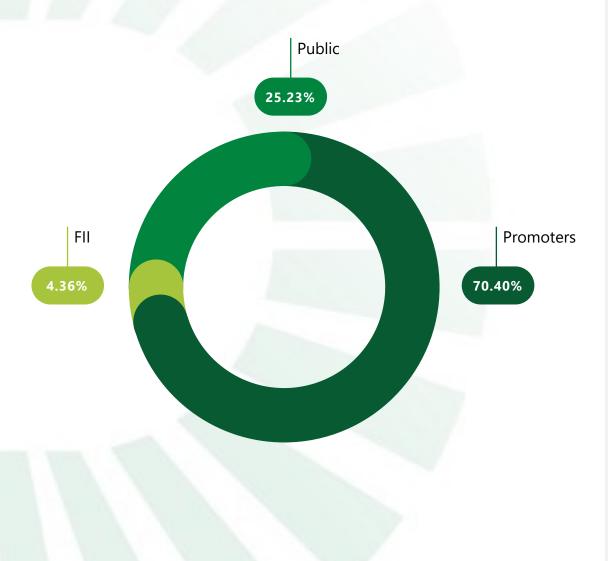


System Capabilities

• State-of-art ERP implementation

Shareholding & Market Statistics

NSE Symbol	DHARMAJ
BSE Scrip Code	<u>543687</u>
IPO Issue Price Band	₹216 to ₹237
Current Market Price	₹257
52 Week High/Low	₹290 / ₹137
Shares Outstanding	3.38 Cr
Market Capitalization	₹868 Cr
Industry Classification	Pesticides & Agrochemicals



Note: Market Price Data as on 5th February 2024

For more details read FY23 Investor Presentation



CROP GUARD LIMITED

DHARMAJ CROP GUARD LIMITED

Vinay Joshi

Chief Financial Officer cfo@dharmajcrop.com 079 2960 3735 W: www.dharmajcrop.com

Safe Harbour

This document which have been prepared by Dharmaj Crop Guard Limited (the "Company"), have been prepared solely for information purposes. This document has been prepared by the Company based on information and data which the Company considers reliable, but the Company makes no representation or warranty, express or implied, whatsoever, and no reliance shall be placed on, the truth, accuracy, completeness, fairness and reasonableness of the contents of this Document. This Document may not be all inclusive and may not contain all of the information that you may consider material. Any liability in respect of the contents of, or any omission from, this Document is expressly excluded.

Certain matters discussed in this Document may contain statements regarding the Company's market opportunity and business prospects that are individually and collectively forward-looking statements. Such forward-looking statements are not guarantees of future performance and are subject to known and unknown risks, uncertainties and assumptions that are difficult to predict. These risks and uncertainties include, but are not limited to, the performance of the Indian economy and of the economies of various international markets, the performance of the industry in India and world-wide, competition, the company's ability to successfully implement its strategy, the Company's future levels of growth and expansion, technological implementation, changes and advancements, changes in revenue, income or cash flows, the Company's market preferences and its exposure to market risks, as well as other risks. The Company's actual results, levels of activity, performance or achievements could differ materially and adversely from results expressed in or implied by this Document. The Company assumes no obligation to update any forward-looking information contained in this Document. Any forward-looking statements and projections made by third parties included in this Document are not adopted by the Company and the Company is not responsible for such third-party statements and projections.

TIL ADVISORS PRIVATE LIMITED

Investor Relations Advisor Sayam Pokharna Director sayam@theinvestmentlab.in +91 94266 60791