

ATLANTA LIMITED

An ISO 9001:2008 Company

101, Shree Amba Shanti Chambers, Opp. Hotel Leela,

Andheri - Kurla Road, Andheri (East), Mumbai - 400 059, India. Phone: +91-22-29252929 (5 lines) Fax: +91-22-29252900 E-Mail: mail@atlantainfra.com Website: www.atlantalimited.in

CIN : L64200MH1984PLC031852

May 17, 2017

Bombay Stock Exchange Limited

Phiroze Jeejeebhoy Towers Dalal Street Mumbai 400 001

Scrip Code: 532759

Fax No: 2272 3121 / 2272 2037

National Stock Exchange of India Limited

Exchange Plaza, Plot No. C/1, G Block Bandra-Kurla Complex, Bandra (East)

Mumbai 400 051

Trading Symbol: ATLANTA

Fax No: 2659 8348 / 2659 8237 / 38

Dear Sirs.

Re.: Atlanta Limited (BSE Code: 532759 & NSE Code: ATLANTA)

Subject: Investors' Presentation

This is to inform you that an Earnings call to discuss the Q4 and full year FY17 results of the Company with Mr. Rajhoo Bbarot, Chairman and Mr. Rajesh Verma, CFO is scheduled to be held on Friday, May 19, 2017 at 12.00 noon (IST).

In this regard, copy of the investor's presentation is enclosed herewith for your reference & record.

In line with the terms of Code of conduct and procedures for fair disclosure of unpublished price sensitive information read with SEBI (Prevention of Insider Trading) Regulations, 2015, we shall post relevant information, if any, on the website of the Company promptly after the meeting and also send copy of the same to the stock exchanges.

You are requested to kindly acknowledge the receipt and also take suitable action for dissemination of this information through your website at the earliest.

Thanking you

Yours faithfully

For Atlanta Limited

Narayan Ryloshi Company Secretary



ATLANTA LIMITED

Where Technology Moves with Time

Investor Presentation
May 2017



Safe Harbor




This presentation and the accompanying slides (the "Presentation"), which have been prepared by Atlanta Limited (the "Company"), have been prepared solely for information purposes and do not constitute any offer, recommendation or invitation to purchase or subscribe for any securities, and shall not form the basis or be relied on in connection with any contract or binding commitment whatsoever. No offering of securities of the Company will be made except by means of a statutory offering document containing detailed information about the Company.

This Presentation has been prepared by the Company based on information and data which the Company considers reliable, but the Company makes no representation or warranty, express or implied, whatsoever, and no reliance shall be placed on, the truth, accuracy, completeness, fairness and reasonableness of the contents of this Presentation. This Presentation may not be all inclusive and may not contain all of the information that you may consider material. Any liability in respect of the contents of, or any omission from, this Presentation is expressly excluded.

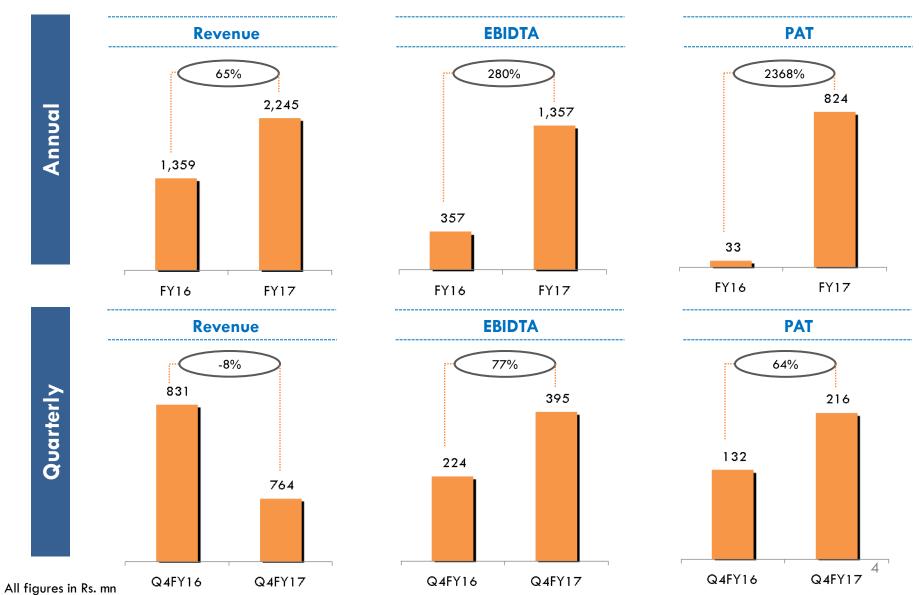
Certain matters discussed in this Presentation may contain statements regarding the Company's market opportunity and business prospects that are individually and collectively forward-looking statements. Such forward-looking statements are not guarantees of future performance and are subject to known and unknown risks, uncertainties and assumptions that are difficult to predict. These risks and uncertainties include, but are not limited to, the performance of the Indian economy and of the economies of various international markets, the performance of the industry in India and world-wide, competition, the company's ability to successfully implement its strategy, the Company's future levels of growth and expansion, technological implementation, changes and advancements, changes in revenue, income or cash flows, the Company's market preferences and its exposure to market risks, as well as other risks. The Company's actual results, levels of activity, performance or achievements could differ materially and adversely from results expressed in or implied by this Presentation. The Company assumes no obligation to update any forward-looking information contained in this Presentation. Any forward-looking statements and projections made by third parties included in this Presentation are not adopted by the Company and the Company is not responsible for such third party statements and projections.

Financial Highlights & Updates Q4 & FY17



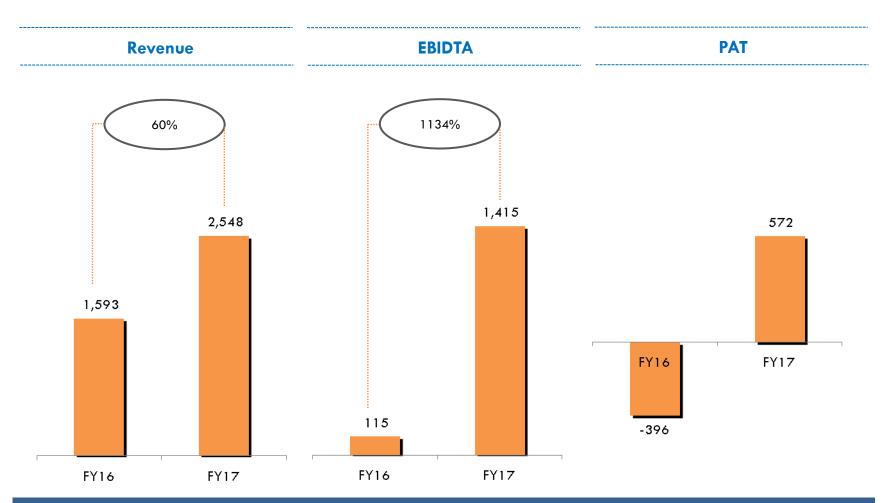
Standalone Financials





Annual Consolidated Financials





Formulated Dividend Distribution policy; recommended a dividend of 15% i.e Rs 0.30 per equity shares of Rs 2/- each to non promoter shareholders.

Management's Comment





Mr. Rajhoo Bbarot, Chairman

Commenting on the results, Mr. Rajhoo Bbarot, Chairman, Atlanta Ltd, said "I am pleased to present our performance for 2016-17 wherein the Company's consolidated revenues increased by 60% with PAT of Rs 572 mn against loss of Rs 396 mn in FY16.

With a receivables of over ~Rs 14 bn in arbitration award, we are focused on deleveraging and being debt free on standalone basis by FY18.

We are very optimistic about the growth opportunities in the infrastructure space, and are confident that based on our robust order book, skills and execution capabilities, we should be able to grow at a CAGR of 40-50% over the next couple of years".

Key Business Updates (FY17)



- Commencement of toll collection on Punjab Toll Project
 - Project involved 2/4 laning of Ropar-Chamkur Sahib-Neelon-Doraha Road (Sirhind canal) in Punjab
 - Length 55 Kms
 - Project cost Rs. 2.6 bn
- Awarded Hybrid Annuity (HAM) Project in Gujarat
 - Project involved 4/6 laning of Shamlaji- Himmatnagar-Chiloda in Gujarat
 - Length 93 Kms
 - Project cost Rs. 13 bn
 - EPC contract value to Atlanta Ltd Rs 11.5 bn
- Atlanta & its subsidiary Atlanta Infra Asset Ltd has received part of its Arbitration Award money amounting to Rs. 3.15 bn

Company Overview



Key Highlights



One of the leading players in EPC & BOT space

4 Decades of experience in Indian Infrastructure Sector

Executed more than 2,500 lane km projects

Robust order book of over Rs. 17 bn

Pre-qualified to bid for projects worth over Rs. 14 bn

Pan India operations

Business Segments



Infrastructure

- Over 4 decades experience in EPC
- Presence in DBFOT & HAM projects
- Completed more than 2,500 lane km projects Pan- India
- Servicing clients like NHAI, MoRTH, NHIDCL, PWD of various states, Airport Authority of India, etc



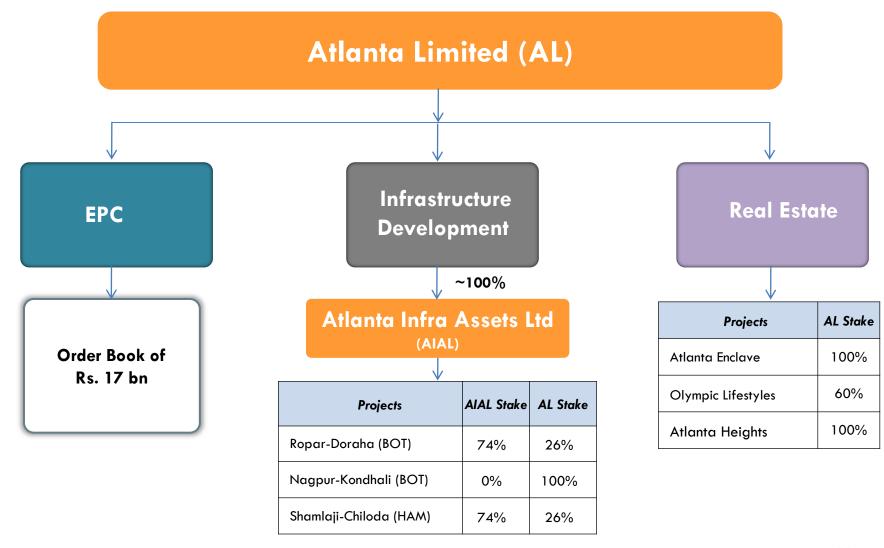


Real Estate

- Executed various commercial and residential projects in Mumbai, Delhi & Rajasthan
- Focus on Affordable Housing
- Over 1.8 mn square feet of space under various stages of development

Corporate Structure





Corporate Journey







- Awarded Mumbra-bypass road project for BOT model
- Ventured into contract coal mining business



- Listed on stock exchanges
- Bagged Nagpur-Kondhali highway project on BOT basis
- Successfully completed the prestigious Mumbra-bypass project

- Awarded India's 1st greenfield BOT project i.e. Udaipur Bypass
- Pioneer to introduce Surface Mining Technology in India



- Awarded 4 laning of Moran-bypass road
 Started tall collection on Page V Page V
- Started toll collection on Ropar-Doraha road
- Bagged 6 laning (93 Kms) in Gujarat on HAM basis



- Commenced toll collection for Nagpur-Kondhali project
- Won Ropar-Chamkaur-Sahib-Neelon Doraha road project on BOT basis

Business Strengths



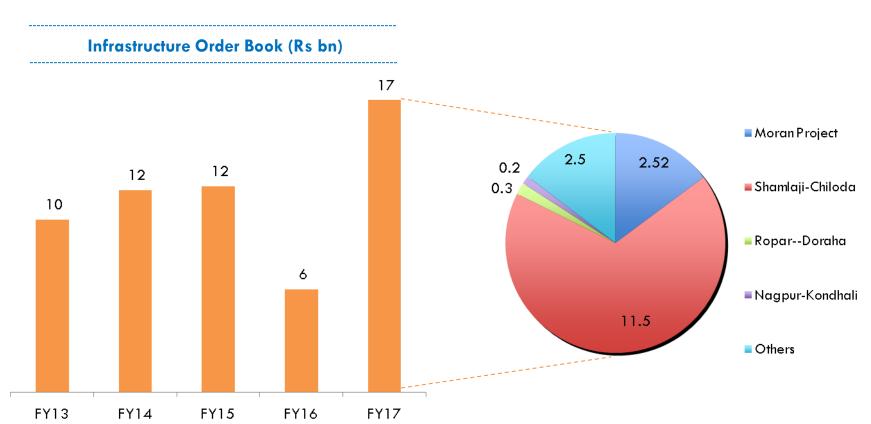
Strong Framework for Road to Success





Robust Order Book





Our current order book provides visibility for at least 2 years

Focused Approach



Projects

 Focus on road infra projects; exited out of noncore activities like mining, rate contract jobs



• Ensure Timely and Quality completion of projects

Partnership

Enter into strategic JV or form project specific
 SPV for big size and large projects



End to End Services

• Equipped to offer complete range of services from designing, engineering, constructing, operating and maintenance

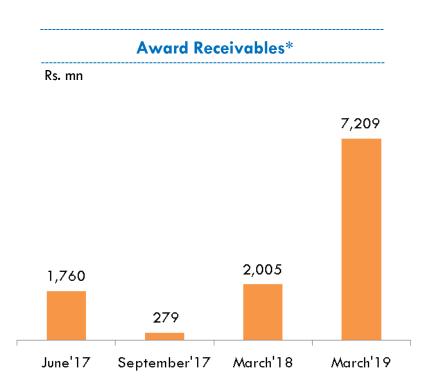


De-leveraging



Debt Position

FY17	Value (Rs. mn)
Standalone Debt	2,171
Consolidated Debt	10,343



Company targets to be debt free on standalone basis by FY18

Experienced Management Team





Rajhoo Bbarot Chairman

- Has promoted the Company and has been the driving force of the Company
- Has 37 years of experience in construction business



Rikiin Bbarot MD

- Holds Bachelor's degree in Commerce,
 Diploma in Civil Engineering and Diploma in Business Management
- Has an experience of 17 years in the industry



Rajesh Verma CFO

- Holds Bachelor's degree in Engineering,
 Post Graduate Diploma in Management
 From IIM, Kolkata
- Has an experience of 24 years in the finance industry



Ulhaas Bhole VP- Contracts

- Holds a Bachelor's degree in Civil
 Engineering from Mumbai University with
 Geotechnical Engineering as Elective Subject
- Has an experience of 30 years in the Industry and has carried out a large number of Projects



Narayan Joshi CS

- Holds Bachelor's degree in Commerce,
 Post graduate in LLB & member of Institute
 of CS in India
- Has an experience of 28 years in the Secretarial Department



Taj Khan VP- Sales & Realty

- Holds Bachelor's degree in Construction Engineering with Masters in Marketing & LLB from Mumbai University
- Has more than 13 years of experience in Real State

Projects



Projects: EPC



Key Ongoing Projects

Project	% Stake	Authority	State	Total Project Cost (Rs.mn)	Date of Commencement	Execution So far
Ropar-Doraha	100	PWD (Punjab)	Punjab	2,300	Apr'13	95%*
Nagpur-Kondhali (Major maintenance work)	100	NHAI	Maharashtra	350	May'16	60%
Moran Project	100	NHAI	Assam	2,520	Aug'16	10%
Shamlaji-Chiloda	100	NHAI	Gujarat	11,500	Oct'17	Yet to be started

^{*} Toll collection has started

Key Completed Projects

Project	% Stake	Authority	State	Total Project Cost (Rs.mn)
Dahej-Sez	100	GIDC	Gujarat	1,464
Lucknow Bypass	50	NHAI	U.P	2,200
Khurda-Bhubaneshwar	50	NHAI	Orissa	1,189
Parlakhemundi-Mohana road	51	R & B	Orissa	1,539
Nagpur-Kondhali	100	NHAI	Maharashtra	3,800

Projects: BOT



		Ropar-Doraha	Nagpur-Kondhali	Shamlaji-Chiloda
	Ownership (%)	100	100	100
tails	State	Punjab	Maharashtra	Gujarat
Project Details	Client	PWD (Punjab)	NHAI	NHAI
Proje	Туре	Toll	Toll	Hybrid Annuity
	Lanes / Lane kms	4 / 37.0 2 / 95.2	4 / 209.2	6 / 793.2
-	Concession Start Date	Apr'13	Jun'06	Oct'17 (Proposed)
Concession Terms	Concession Period	16.5 yrs	20 yrs	17 yrs
ŭ	COD	Nov'16	Sep'11	Oct'19 (Proposed)
<u>v</u>	Project Cost (Rs. mn)	2,540	3,800	12,920
Financials Terms	Promoter Contribution (Rs. mn)	840	2,100	1,940
证	Debt (Rs. mn)	1,700	1,300	5,680*

^{*} Expected debt for the project; Balance is grant from NHAI --- Under Financial Closure

Real Estate



- Executed commercial projects and residential projects in prime and emerging locations in Mumbai, Delhi & Rajasthan
- Over 11 mn square feet has been completed and 1.8 mn sq ft under various stages of development
- Focus on development of premium residential, commercial, integrated township and redevelopment of properties



Ongoing Projects

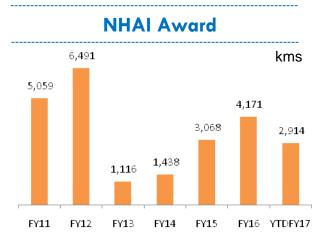
Project Name	City	Ownership (%)	Area (Mn Sq. Ft)	Project Cost (Rs mn.)	Current Status	Completion Date
Atlanta Enclave	Thane	100%	1.2	3,527	Phase I completed	Dec ['] 20
Olympic Lifestyles	Jodhpur, Rajasthan	60%	0.5	1,600	Under construction	Dec' 19
Atlanta Heights	Mumbai	100%	0.15	750	Yet to be started	NA
Total			1.85	5,877		

Opportunities



Infrastructure Opportunities





Bid Pipeline (Mar-May' 17)

Project	Rs. mn	Kms
HAM	1,83,141	712
EPC	77,981	559
Toll	87,668	148
Total	3,48,790	1,420

Focus is more on HAM projects going forward

Government Initiatives

- Allotted Rs 640 bn to NHAI for roads and highways and Rs 270 bn for PMGSY
- Planning to develop 35,000 kms of highways at an estimated cost of Rs
 3,000 bn under the Economic Corridor Project
- Proposed budgetary allocation for roads & Highways raised to Rs 649
 bn in FY18

Roads & Highways

- India has a road network of 4.8 mn km, the second largest globally
- India has been constructing highways at a rate of 27-28 kms per day, with the aim of speeding up the construction rate to 41 kms per day.
- 2,000 kms of coastal connectivity roads will be constructed
- The 'Char Dham' project includes developing 900 kms of national highways in Uttarakhand at a total cost of Rs 120 bn

Bid Pipeline

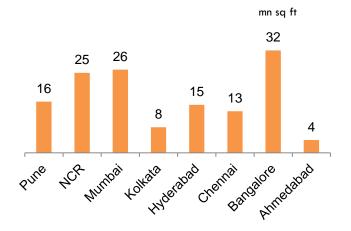
- NHAI has listed 27 road projects worth Rs. 349 bn totaling to 1,420 kms that are expected to be awarded in March- May 2017
- The focus would continue to be on PPP basis

Real Estate Opportunities





Demand Analysis (2013-2017)



Government Initiatives

- The government has allowed FDI of up to 100 per cent for townships & settlements development projects
- Under the Housing For All scheme, 6 crore houses are to be built in which 4 crore in rural areas & 2 crore in urban area by 2022
- Plan's to build 100 smart cities would reduce the migration of people to metro & other developed cities
- One crore houses are to be built in rural India by 2019
- Affordable housing is given Infrastructure status
- Criteria for affordable housing were also revised to 30 sq. m. and 60 sq. m. on carpet rather than saleable area in the four main metros and non-metros respectively

Real Estate

- Residential segment contributes ~80 per cent of the real estate sector
- India's real estate market is expected to reach US\$ 180 bn by 2020 from US\$ 93.8 bn in 2014
- Focus on affordable & midrange categories to meet the huge demand
- By 2022, real estate and construction sector in India is expected to generate 75 mn jobs & emerge as the largest employer in the country
- Urbanization & growing household incomes are driving demand for residential real estate & growth in the retail sector

25

Financials



Standalone: Financial Highlights



Particulars (Rs.mn)	Q4FY17	Q4FY16	% growth	FY17	FY16	% growth
Sales	764.4	830.9	-8%	2,244.8	1,358.7	65%
Construction Expenses	233.4	569.7	-59%	648.3	843.6	-23%
% of sales	31%	69%		29%	62%	
Employee Expenses	68.4	9.0	658%	115.3	53.3	116%
% of sales	9%	1%		5%	4%	
Other Expenses	67.2	28.7	135%	123.8	105.0	18%
% of sales	9%	3%		6%	8%	
EBIDTA	395	224	77 %	1,357	357	280%
% of sales	52%	27%		60%	26%	
Depreciation	11.3	9.2	24%	44.0	50.3	-12%
Finance Cost	94.7	88.2	7%	295.2	285.0	4%
% of sales	12%	11%		13%	21%	
Other Income	0.04	8.28	-100%	23.88	12.2	96%
PBT	289.3	134.5	115%	1,041.9	33.9	2976%
% of sales	38%	16%		46%	2%	
Taxes	73.4	3.0		217.5	0.5	
PAT	215.8	131.5	64%	824.4	33.4	2368%

Standalone: Financial Highlights



Sources of Funds (Rs. mn)	Mar-1 <i>7</i>	Mar-16
Shareholder's Funds	4608.1	3792.7
Share capital	163.0	163.0
Preference shares	25.0	25.0
Reserves & Surplus	4420.1	3604.7
Non-current liabilities	2007.9	2084.9
Long term borrowings	1612.0	1781.0
Deferred Tax Liability	5.9	10.3
Other Long term Liabilities	252.0	31.4
Long-Term Provisions	138.0	262.1
Current liabilities	1621.1	1473.6
Short Term Borrowings	265.6	167.6
Trade Payables	765.8	872.7
Other Current liabilities	371.3	367.8
Short-term provisions	218.4	65.6
Total Equities & Liabilities	8237.0	7351.2

Application of Funds(Rs. mn)	Mar-1 <i>7</i>	Mar-16
Non-current assets	5482.0	4575.3
Fixed assets	294.3	277.9
Non-current Investments	2731.0	2730.5
Long-term loans & advances	75.0	75.0
Other non-current assets	2381.7	1492.0
Current Assets	2755.1	2775.9
Current Investments	489.2	572.7
Inventories	837.8	1093.3
Trade receivables	553.7	241.7
Cash & Cash equivalents	94.5	127.4
Short-term loans & Advances	669.1	634.5
Other Current Assets	110.8	106.4
Total Assets	8237.0	7351.2

Consolidated: Financial Highlights



Particulars (Rs.mn)		FY17	FY16	% growth
Sales		2,547.7	1,592.8	60%
Construction Expenses		871.9	1,308.5	-33%
	% of sales	34%	82%	
Employee Expenses		129.5	60.4	114%
	% of sales	5%	4%	
Other Expenses		131.5	109.2	20%
	% of sales	5%	7%	
EBIDTA		1,415	115	1134%
	% of sales	56%	7%	
Depreciation		49.5	55.4	-11%
Finance Cost		643.3	544.9	18%
	% of sales	25%	34%	
Other Income		26.7	16.8	60%
PBT		748.7	-468.9	NA
	% of sales	29%	-29%	
Taxes		176.7	-73.1	NA
PAT before minority interest		572.0	-395.8	NA
	% of sales	22%	-25%	
Minority/ Associates		0.31	0.6	
Consolidated PAT		572.3	-395.2	

Consolidated: Financial Highlights



Source of Funds(Rs. mn)	Mar-17	Mar-16
Shareholder's Funds	7452.1	6891.2
Share capital	163.0	163.0
Preference shares	25.0	25.0
Reserves & Surplus	7264.1	6703.2
Minority Interest	14.2	13.9
Non-current liabilities	5270.9	5447.8
Long term borrowings	4868.6	5107.9
Deferred Tax Liability	0.0	0.0
Other Long term Liabilities	252.0	0.0
Long-Term Provisions	150.3	340.0
Current liabilities	6673.8	5524.6
Short Term Borrowings	271.5	168.2
Trade Payables	892.9	1000.8
Other Current liabilities	5291.0	4290.1
Short-term provisions	218.4	65.6
Total Equities & Liabilities	19411.0	17877.4

Application of Funds(Rs. mn)	Mar-1 <i>7</i>	Mar-16
Non-current assets	16384.0	14738.5
Fixed assets	6462.1	8057.8
Goodwill on consolidation	2850.5	2850.5
Deferred tax Assets (Net)	176.5	131.2
Non-current Investments	4.1	3.6
Long-term loans & advances	75.0	75.0
Other non-current assets	6815.8	3620.4
Current Assets	3027.0	3138.9
Current Investments	66.1	150.8
Inventories	1313.5	1568.3
Trade receivables	1048.8	899.1
Cash & Cash equivalents	101.9	131.6
Short-term loans & Advances	70.0	98.6
Other Current Assets	426.7	290.5
Total Assets	19411.0	17877.4



Let's Connect



CIN: L64200MH1984PLC031852

Mr. Amit Kumar Singh

Investor.relations@atlantainfra.com