DATAMATICS

January 19, 2023

To,

Corporate Communication Department

BSE Limited

Phiroze Jeejeeboy Towers, Dalal street, Mumbai - 400 001.

BSE Scrip Code: 532528

Listing Department

National Stock Exchange of India Limited Exchange Plaza, Bandra Kurla Complex,

Bandra (East), Mumbai - 400 051.

Symbol: DATAMATICS

Sub.: Investor Presentation on unaudited Financial Results for Q3FY23.

Ref.: Regulation 30 (2) of the SEBI (Listing Obligations and Disclosure Requirements) Regulations, 2015.

With reference to the captioned regulation, please find attached presentation on the unaudited Financial Results of the Company for the quarter and nine months ended December 31, 2022.

The presentation will also be hosted on website of the Company <u>www.datamatics.com</u>.

Kindly take the above on your record.

Thanking you,


For Datamatics Global Services Limited

Divya Kumat EVP, Chief Legal Officer and Company Secretary (FCS: 4611) Encl.: As above.

DATAMATICS

Investor Presentation

Q3FY23



D

Disclaimer

This presentation and the following discussion may contain "forward looking statements" by Datamatics Global Services ("DGS" or the Company) that are not historical in nature. These forward looking statements, which may include statements relating to future results of operations, financial condition, business prospects, plans and objectives, are based on the current beliefs, assumptions, expectations, estimates, and projections of the management of DGS about the business, industry and markets in which DGS operates.

These statements are not guarantees of future performance, and are subject to known and unknown risks, uncertainties, and other factors, some of which are beyond DGS' control and difficult to predict, that could cause actual results, performance or achievements to differ materially from those in the forward looking statements. Such statements are not, and should not be construed, as a representation as to future performance or achievements of DGS.

In particular, such statements should not be regarded as a projection of future performance of DGS. It should be noted that the actual performance or achievements of DGS may vary significantly from such statements.









About

Datamatics



Datamatics Overview

We build intelligent solutions for data-driven businesses to enhance their productivity and customer experience



Strong Revenue and PAT Growth 9MFY23

Revenue INR 1,043 Crore up by 17.5%; PAT INR 129 Crore up by 15.5%



Key Focus Areas

Digital Transformation Intelligent Automation Automatic Fare Collection (AFC)



Own IP Products

TruCap+, TruBot, iPM, TruBl, TruAl,
TruFare



Clientele

300+ Significant Customers Worldwide Added 13 new clients in Q3FY23



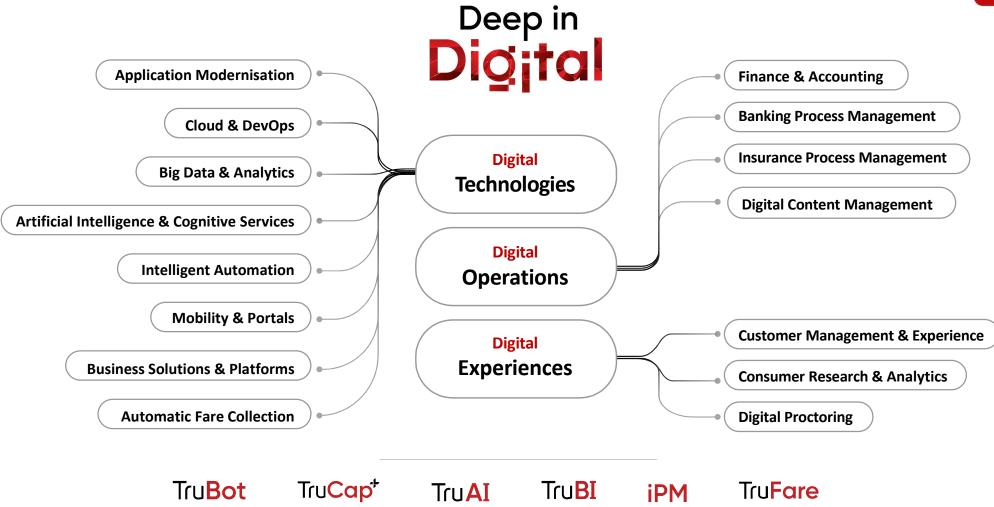
Attrition 24.9%



Healthy Financials

INR 455 Crore Total Cash and Investments (Zero Debt)







Digital Operations (Figures in INR Crore)



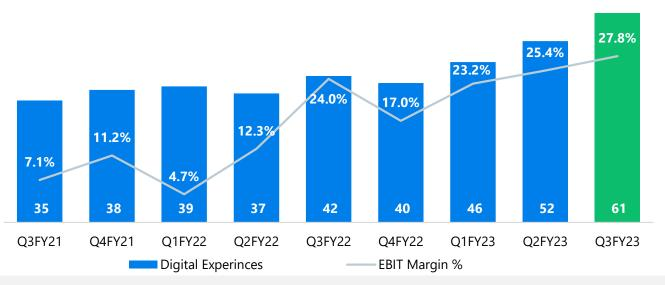
Happy with the value addition by Datamatics to our organisation in terms of Procure to Pay function and also continuing with the add on developments.

Regional Finance Controller, A leading cooling appliances company

- 41% of total revenue contribution
- Grew at 24.2% YoY and 6.7% QoQ in Q3FY23
- 19.5% EBIT margin in Q3FY23, up 225 bps YoY
- In Digital Operations industry-vertical-oriented operations and enterprise back-office operations segments are expected to witness the highest volume of new work in next 5 years. Finance & Accounting Operations are expected to grow at 9-10% CAGR over the next couple of years and is estimated to reach \$14.5Bn in 2025 (Source: Everest Group, NASSCOM)



Digital Experiences (Figures in INR Crore)

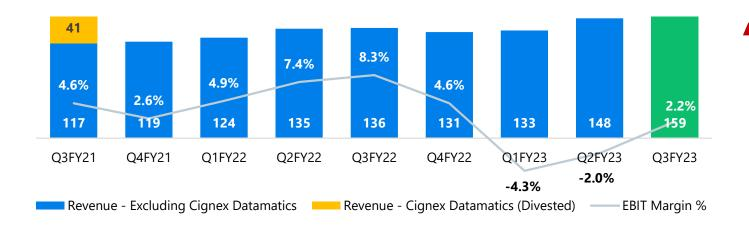


- We are confident with this strategic partnership that we will see immense transformational value added to our global premium services.
 - Managing Partner, A leader in premium international airfares

- 16% of total revenue contribution
- Grew at 46.9% YoY and 16.7% QoQ in Q3FY23
- 27.8% EBIT margin in Q3FY23, up 380 bps YoY
- Digital Experiences market is estimated to grow at CAGR of 14% to reach \$160 Billion in 2025 (Source: Everest Group)



Digital Technologies (Figures in INR Crore)



Datamatics' flexible approach and their culture of adoption has made them a tremendously valuable partner.

Vice President - IT, A global automotive services & management solutions company

- 43% of total revenue contribution
- Grew at 16.6% YoY and 7.4% QoQ in Q3FY23
- 2.2% EBIT margin in Q3FY23, down 614 bps YoY
- In Digital Technologies, in IT there is foundational shift to the growth of cloud over on-premises for new IT spending. Overall IT spending is estimated to grow at CAGR of 5% to \$5.3 Bn in 2025. Intelligent Process Automation market is growing at CAGR of 20-25% and is estimated to reach \$12Bn in 2025. (Source: Everest Group, Gartner).

Journey So Far...

1975	Datamatics incorporated
1983	India's 1st offshore development centre for Wang Labs, USA
1989	1st to develop & export S/W via satellite to Bell Labs

2003	Acquired Saztec USA
2003	Acquired Corpay for Accounts Payable solutions USA
2003	BUPA on boarded as customer
2004	IPO
2006	JV with Cybercom
2007	Launch of iPM & iQ

2017	Acquired TechJini, boutique mobile & web technology provider India					
2018	Acquired RJGlobus Solutions, voice & text based customer service provider					
2019	Gartner Peer Insights Customer choice for TruBot					
2020	Launched TruBot 4.0					
2021	Divested stake in Cignex					
2022	Datamatics featured in 2022 Gartner Magic Quadrant for F&A					

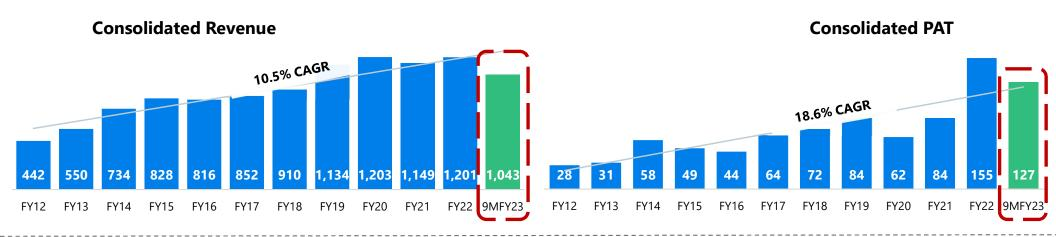
1975 - 1990 1991 - 2000 2001 - 2010 2011 - 2015 2016 - Present

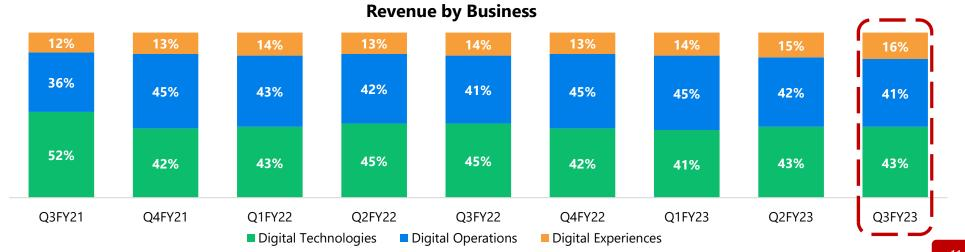
1992	India's 1 st e-publishing co				
1998	1st in India & 2nd in the world to obtain ISO 9002 certification in e-publishing				
1999	Most innovative S/W product awarded by the Prime Minister of India				

	<u> </u>
2011	Launched DataLabs
2011	Acquired Cignex, open source ECM (USA)
2013	Acquired PMG, publishing service provider (India)
2014	Launched own RPA product – TruBot
2015	Acquired TruBl from MAIA Intelligence (India)

D

Our Growth Performance (Figures in INR Crore)







Growth Strategy & Investment Rationale



Growth Strategy



Deep in Digital



Focus on Product and Platforms



Automatic Fare Collection (AFC)



Increase Account Penetration



Invest in Branding and Marketing



Investment Rationale: Business

IP Products

 Developed own IP products in high growth markets - TruCap+, TruBot, iPM, TruBI, TruAI, TruFare

Healthy Financials

Solid Cash flow and resilient margins



Strong R&D Centre

 DataLabs focused on new age technology areas - AI & Cognitive Science, RPA, AR & VR

Deep in Digital

 Offers Digital Operations, Digital Technologies and Digital Experiences to boost productivity, customer experience, and competitive advantage

Leading Indian company in AFC

- Executed over 30 marquee projects across the globe
- Strong pipeline in India & USA



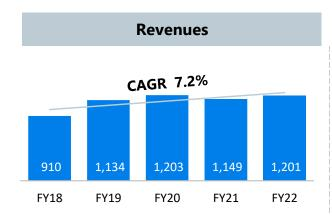
Financial

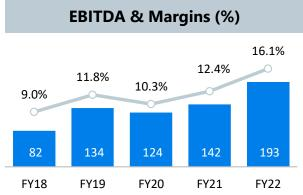
Performance

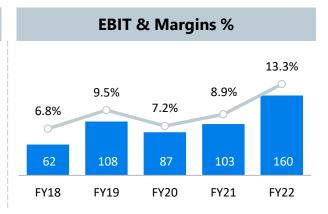


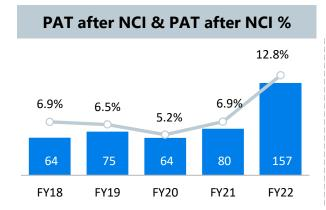
Key Performance Indicators

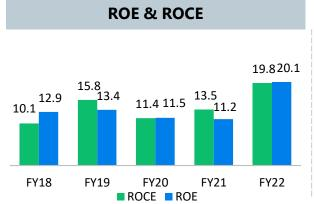
(Figures in INR Crore)

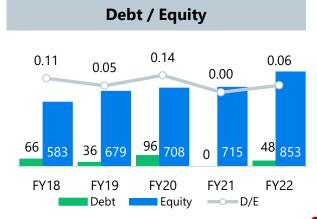














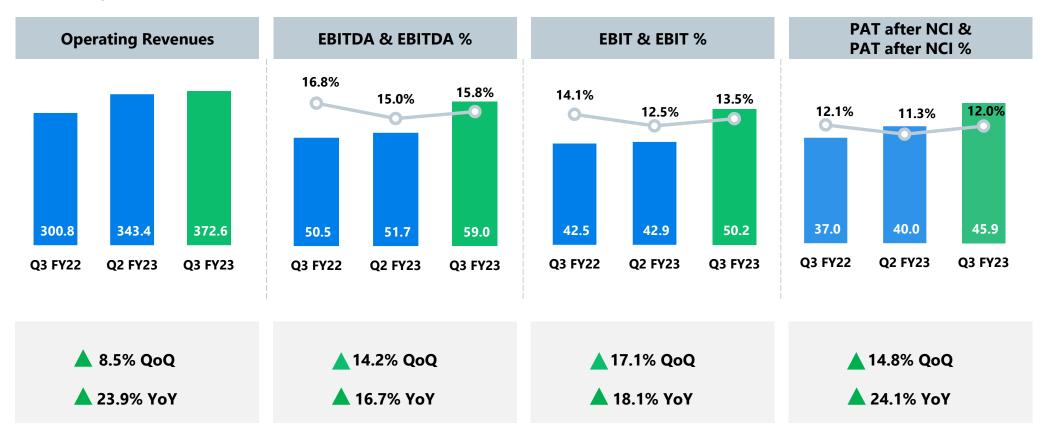
Consolidated Financial Summary – Q3FY23

Particulars (in INR Crore)	Q3FY23	Q2FY23	QoQ Growth	Q3FY22	YoY Growth	9MFY23	9MFY22	YoY Growth
Revenue from Operations	372.6	343.4	8.5%	300.8	23.9%	1042.9	887.8	17.5%
Other Income	10.6	9.6	10.0%	5.7	86.9%	33.4	14.2	135.6%
Total Revenue	383.2	353.0	8.6%	306.4	25.1%	1,076.3	902.0	19.3%
EBITDA	59.0	51.7	14.2%	50.5	16.7%	158.4	141.8	11.7%
EBITDA Margin (%)	15.8%	15.0%	78Bps	16.8%	(97Bps)	15.2%	16.0%	(78Bps)
EBIT	50.2	42.9	17.1%	42.5	18.1%	132.3	117.7	12.5%
EBIT Margin (%)	13.5%	12.5%	99Bps	14.1%	(66Bps)	12.7%	13.3%	(57Bps)
PBT (Before Exceptional Item)	60.2	51.5	16.9%	47.6	26.6%	163.3	130.4	25.3%
PBT Margin (%)	15.7%	14.6%	113Bps	15.5%	19Bps	15.2%	14.5%	72Bps
PBT (After Exceptional Item)	60.2	51.5	16.9%	47.6	26.6%	163.3	140.6	16.2%
PAT (After non-controlling interest)	45.9	40.0	14.8%	37.0	24.1%	129.2	111.9	15.5%
PAT Margin (%)	12.0%	11.3%	65Bps	12.1%	(10Bps)	12.0%	12.4%	(40Bps)
Basic & Diluted EPS (INR)	7.78	6.78	14.8%	6.27	24.1%	21.92	18.98	15.5%



Consolidated Financial Highlights – Q3FY23

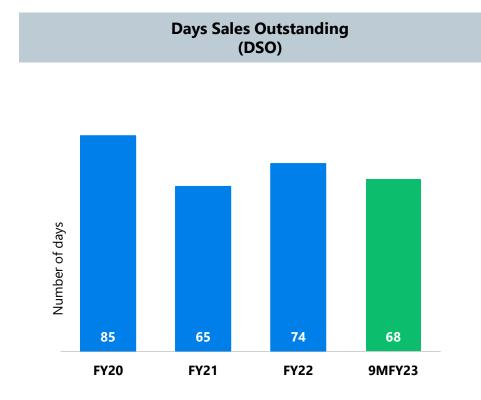
(Figures in INR Crore)



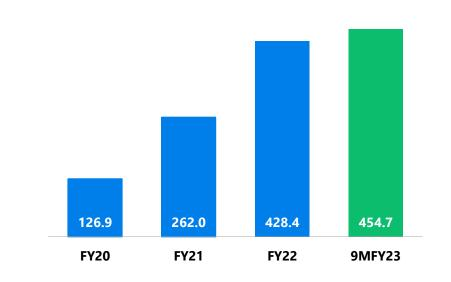


Balance Sheet Metrices – 9MFY23

(Figures in INR Crore)



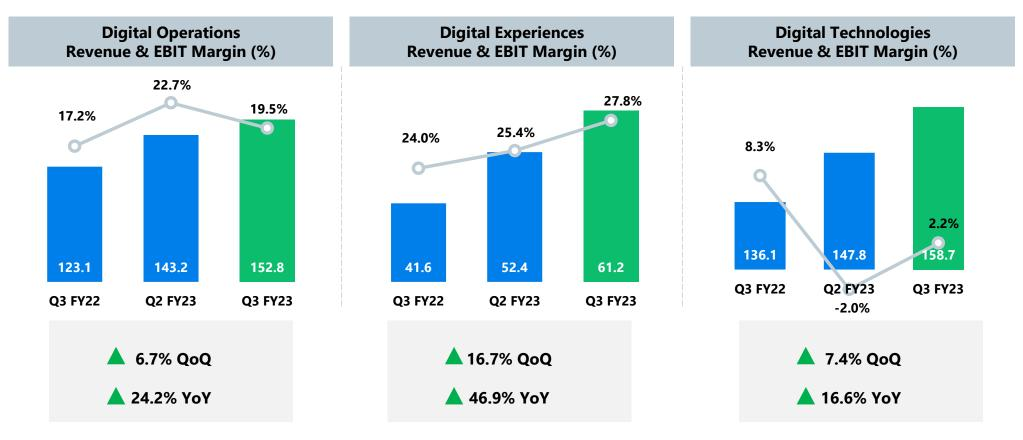
Total Cash & Investments (Net of debt)





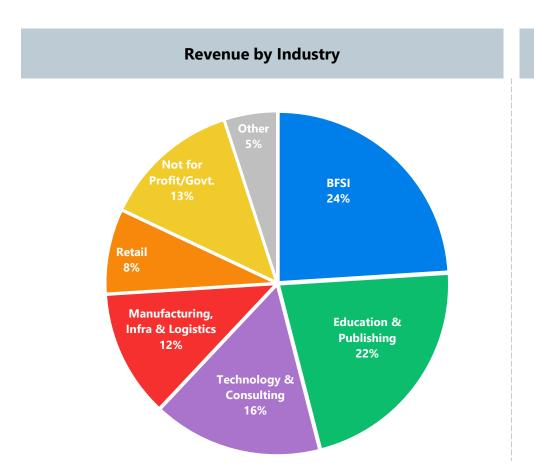
Revenue Segment Analysis – Q3FY23

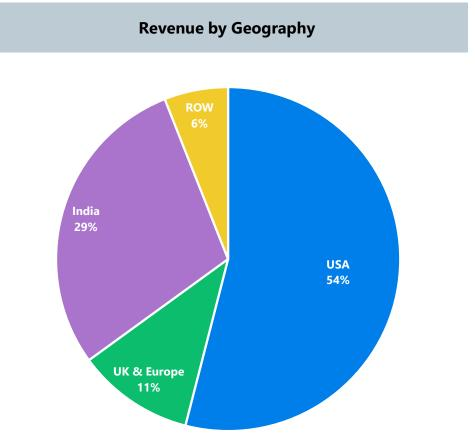
(Figures in INR Crore)





Revenue Segment Analysis – Q3FY23





D

Client Concentration – Q3FY23

Client concentration maintained at a comfortable level



D

Key Deal Wins – Q3FY23

A US based Fortune 500 engineering company selects
Datamatics for digitizing Finance
& Accounting operations

A US based electric utility company selects Datamatics for Digital Business Automation

A leading general insuarance company selects Datamatics for digitizing health and motor claim process

A **UN health agency** selects
Datamatics for **legacy application modernization**

A leading International Organisation selects Datamatics for digital transformation

A **US** based contact center selects Datamatics for next-generation digital services

World's leading manufacturer of wheels for vehicles selects
Datamatics for next-generation digital services

A US based leading logistics company to automate data collection process using intelligent automation platform



Recognition



Key Analyst Coverage



Niche Player

2022 Gartner Magic Quadrant for Finance & Accounting BPO Services



Finance and Accounting Outsourcing

(FAO) Services PEAK Matrix – 2022



Product Challenger

Provider Lens[™] – IA Services and Solutions 2022



Featured in Robotic Process Automation (RPA) State of the Market Report 2023



Major Contender

Intelligent Document Processing (IDP) Products PEAK Matrix – 2022



Featured in Transforming Financial Services with Cloud, SaaS, and BPaaS Services



Major Contender

Robotic Process Automation (RPA) Products PEAK Matrix – 2022



Recognized Datamatics among 44 Global IDP Vendors in "unlock the data in your documents to transform processing"



Featured in Customer Experience Management (CXM) in the America- Provider Compendium 2023



Challengers

SPARK Matrix - Data Management & Analytics Services, 2022



Strong Performer

Gartner Peer Insights 'Voice of the Customer': Robotic Process Automation



Strong Performer

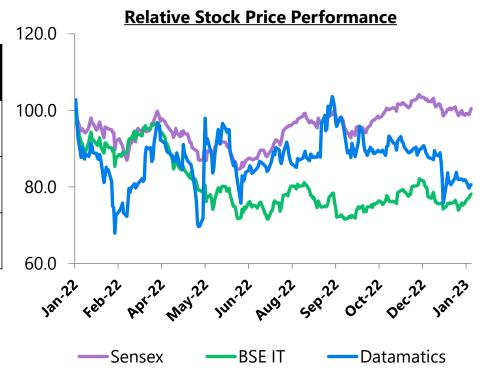
SPARK Matrix – "Application Transformation Services, 2022



Shareholder Value Creation

Total Shareholder Return

Returns	Datamatics	BSE IT	Sensex
1 Year	-19.4%	-21.8%	0.5%
3 Year	251.3%	85.3%	47.0%
5 Year	110.6%	142.7%	73.1%



DATAMATICS

Thank You

For Further Queries Contact:

Mr. Sandeep Mantri

Chief Financial Officer



investorrelations@datamatics.com











pratik.jagtap@in.ey.com



asha.gupta@in.ey.com

© Copyright 2022 Datamatics Global Services Limited and its subsidiaries (hereinafter jointly referred as Datamatics). All rights reserved.

Contents in this document are confidential and proprietary to Datamatics. No part of this document should be reproduced, published, transmitted or distributed in any form or by any means, electronic, mechanical, photocopying, recording or otherwise, nor should be disclosed to third parties without prior written approval from the marketing team at Datamatics.