#### PRAKASH PIPES LIMITED

Corp. Off: "Srivan", Near Indian Oil Petrol Pump, Najafgarh-Bijwasan Road,
Bijwasan, New Delhi-110 061
CIN: L25209PB2017PLC046660, Email.Id:pplho@prakash.com

PPL/SE/MIS/2020-21

August 4, 2020

Listing Department BSE Ltd. Phiroze Jeejeebhoy Towers Dalal Street Mumbai – 400001

Listing Department National Stock Exchange of India Ltd Exchange Plaza, 5th Floor, Plot No. C/1 G Block, Bandra-Kurla Complex, Bandra (E), Mumbai - 400051

Company Code: 542684

**Company Symbol: PPL** 

Sub: Intimation under Regulation 30 of the SEBI (Listing Obligations and Disclosure Requirements) Regulations, 2015.

Dear Sir / Madam,

Please find enclosed herewith Presentation on Financial & Operational Performance for the Financial Year 2019-20. You are requested to kindly update the same on your website.

Thanking you,

Yours faithfully

For Prakash Pipes Limited

PAWAN KUMAR Company Secretary

Encl: As above



# Disclaimer

This presentation and the accompanying slides (the "Presentation"), has been prepared solely for information purposes and do not constitute any offer, recommendation or invitation to purchase or subscribe for any securities, and shall not form the basis or be relied on in connection with any contract or binding commitment what so ever. No offering of securities of the Company will be made except by means of a statutory offering document containing detailed information about the Company.

This Presentation has been prepared based on information and data which the Company considers reliable, but the Company makes no representation or warranty, express or implied, whatsoever, and no reliance shall be placed on, the truth, accuracy, completeness, fairness and reasonableness of the contents of this Presentation. This Presentation may not be all inclusive and may not contain all of the information that you may consider material. Any liability in respect of the contents of, or any omission from, this Presentation is expressly excluded.

Certain matters discussed in this Presentation may contain statements regarding the market opportunity and business prospects that are individually and collectively forward-looking statements. Such forward-looking statements are not guarantees of future performance and are subject to known and unknown risks, uncertainties and assumptions that are difficult to predict. These risks and uncertainties include, but are not limited to, the performance of the Indian economy and of the economies of various international markets, the performance of the industry in India and world-wide, competition, the company's ability to successfully implement its strategy, the Company's future levels of growth and expansion, technological implementation, changes and advancements, changes in revenue, income or cash flows, the Company's market preferences and its exposure to market risks, as well as other risks. The Company's actual results, levels of activity, performance or achievements could differ materially and adversely from results expressed in or implied by this Presentation. The Company assumes no obligation to update any forward-looking information contained in this Presentation. Any forward-looking statements and projections made by third parties included in this Presentation are not adopted by the Company and the Company is not responsible for such third party statements and projections.

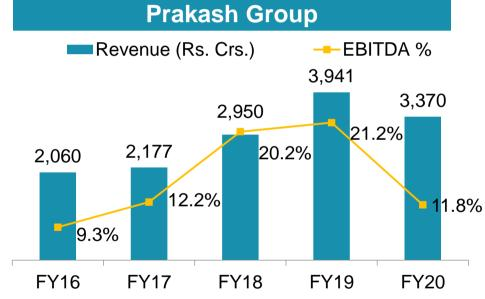


### **Prakash Group Introduction**

- Prakash Group was incorporated and promoted by Sh. Ved Prakash Agarwal in the year
   1980, as a PVC pipes manufacturing company
- Business interests spanning steel, power, mining, networking services, PVC pipes & fittings,

flexible packaging

- Rs. 40 billion group value by net worth
- Listed on major Indian bourses BSE & NSE
- 4000+ employee strength
- Technology & infrastructure at par with global standards
- Focused on quality through innovation & faster reach to customer
- Strong market presence of Prakash brand





### Prakash Group: Diversified Business Segments







Steel

**Power** 

**Plastics** 

#### **Prakash Industries Limited**

- 1.1 Mn MTPA Integrated
   Steel Plant at Chhattisgarh
- Captive Iron ore mines in Chhattisgarh & Odisha

- 230 MW Captive Power Plant at Chhattisgarh
- 5.6 MW Wind Farm at Tamil Nadu

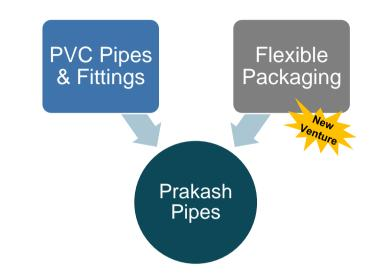
### **Prakash Pipes Limited**

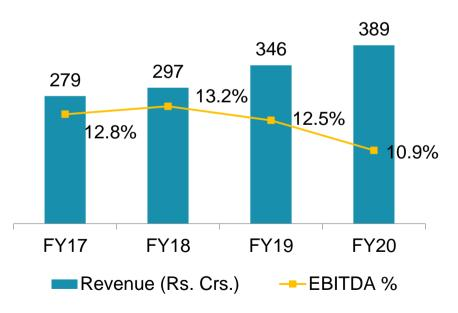
- 55,000 MTPA PVC Pipes & Fittings Plant at Uttarakhand
- 9,600 MTPA Flexible
   Packaging Plant at
   Uttarakhand



### Overview - Prakash Pipes Limited

- The state-of-the-art manufacturing facility is situated at Kashipur,
   Uttarakhand
- The Current Capacity of PVC Pipes & Fittings is 55,000 TPA
- Strong Brand presence of Prakash brand in North India
- Witnessing Revenue growth of 11% CAGR in last 4 years
- Operating Profit margin growth at 6% CAGR in last 3 years
- Ventured into Flexible Packaging business at Kashipur in 2018 by setting up 9,600 MTPA capacity in laminates
- The Flexible Packaging unit manufactures high performance barrier films and laminates that find application in packaging of food, beverages, oil, personal care and pharmaceutical products
- The Plant has been set up adjacent to the PVC Pipes & Fittings unit and funded entirely through internal accruals









### Product Portfolio – PVC Pipes & Fittings



**PVC Pipes** 



**SWR Pipes** 



**Plumbing Pipes** 





**Column Pipes** 



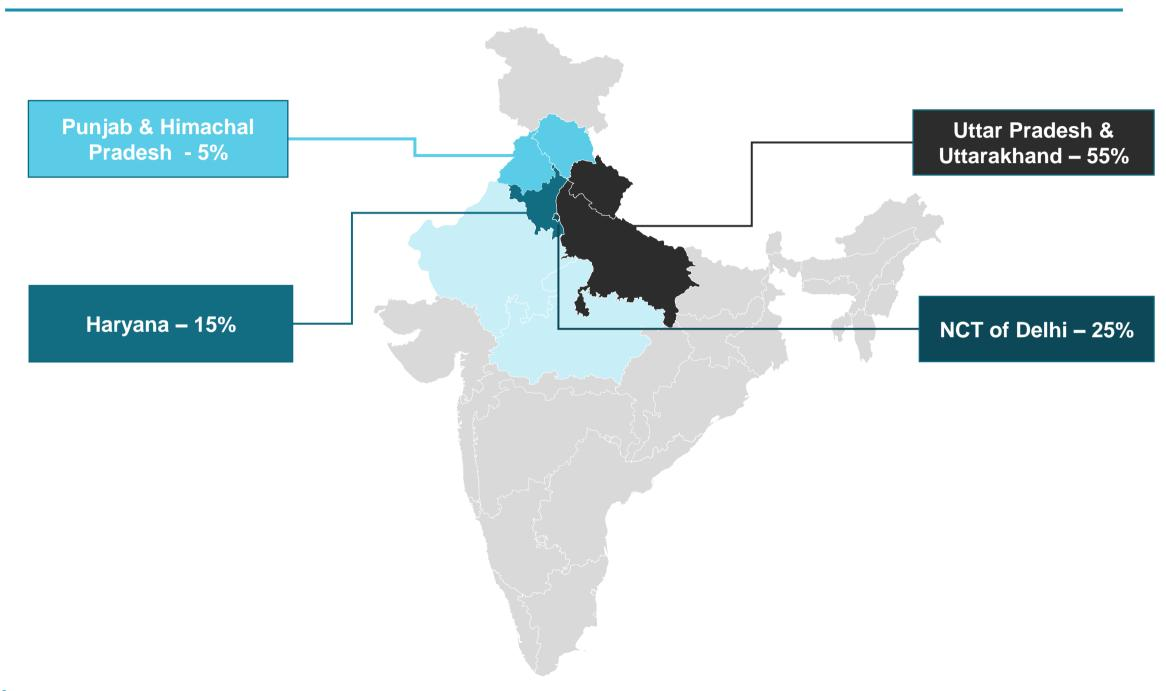
**PVC Fittings** 



**Casing Pipes** 

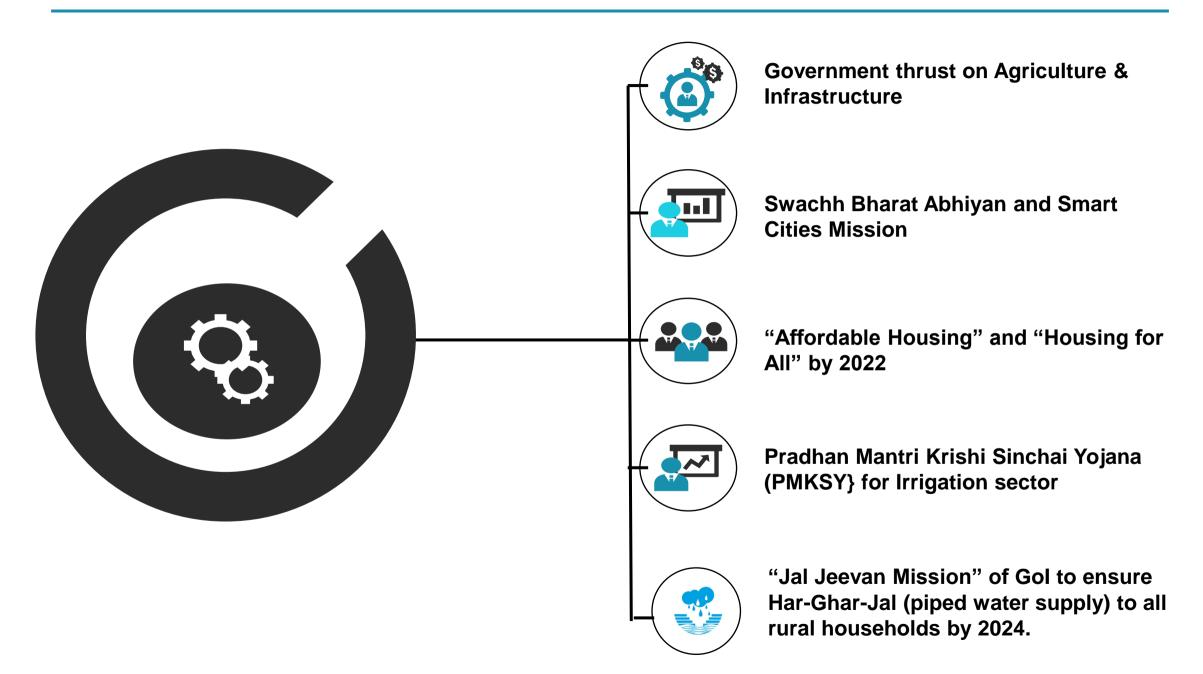


### Our Footprint – Geographical Contribution Mix





### Key Growth Drivers – PVC Pipes & Fittings





### Flexible Packaging – Product Offerings

The packaging business provides technologically superior and sustainable packaging solutions such as high performance barrier films and laminates by rotogravure printing, extrusion lamination / coating, solvent base / solvent less lamination that find application in packaging of food, beverages, oil, personal care and pharmaceutical products

- Success driven by high product quality coupled with the engagement of marquee clients – a range of prominent international and Indian brands
- Doubling flexible packaging capacity from 9,600 MTPA to 19,200 MTPA in FY21
- Driving efficiencies through backward integration into manufacturing of inks, Blown PE film, printing cylinders, and forward integration into value-added specialized products
- Vision and mission is to emerge as an attractive fastgrowing mid-sized player with an acceptable critical mass

#### APPLICATION OF FLEXIBLE PACKAGING

#### **FMCG** Wheat, Rice & Cereals Shampoo & **Spices**

Conditioners

Soaps & Detergents

**Vegetative Oils** Tea & Coffee

Juices & Drinks

**Candies** 

Confectionery

**Aromatic Oils** 

#### **FOOD** Chips

**Biscuits** 

**Noodles** 

Frozen food

Sugar

**Dairy Products** 

#### **INFRASTRUCTURE & OTHERS**

Cement

Motor Oil & Lubricants

**Paints** 

Garden Fertilizers **Pharmaceuticals** Contraceptives



### Flexible Packaging – State of the Art Technology

Packaging unit at Kashipur (Uttarakhand) is a blend of art, science and technology. It is a state-of-the-art plant with technologically advanced QA/QC lab.









**Gravure Printing** 











**Extrusion Coating Lamination** 

**Multilayer Blown Film** 

ISO 22000: 2005, ISO 9001: 2015 & BRC 'A' Grade Certified Plant



### Flexible Packaging – Key Clientele

























































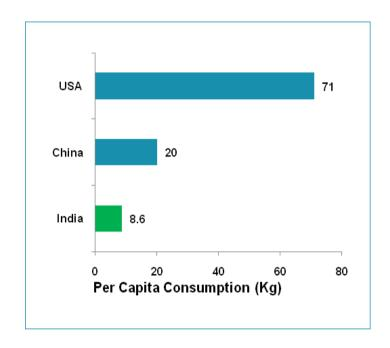


among others...



### Key Growth Drivers – Flexible Packaging

- Indian packaging industry valued at over INR 3 Lakh Crores and is further expected to grow at 13% CAGR over the next 5 years
- Indian packaging industry growth driven by:
  - Light weight, lower space requirement and carrying convenience
  - Rise of organized retail chains
  - Increase in smaller packages due to more nuclear families
  - Higher e-commerce penetration necessitating multilayer, durable packaging & security
  - Increase in purchasing power and demand for better packaged products
  - Tool for brand building
  - Urbanization and Increase in working woman population





### Financial & Operational Performance FY20

#### **PVC Pipe Division**

Despite the disruption due to the COVID-19 pandemic, the PVC Pipe division managed growth in its sales volume over the last financial year. Encouraged by the performance of the division and taking into consideration the future growth potential in the sector, the Company has undertaken expansion in its range of PVC fittings, which is a high margin and high growth segment.

#### **Flexible Packaging Division**

The Flexible Packaging division has registered phenomenal growth in its sales volume over the last financial year. The growth is driven at the back of new clientele, improved operational efficiencies and greater market acceptability of the products. During the year, the Company also doubled its manufacturing capacity.

Looking at the future growth prospects in the packaging industry, the Company is further doubling its flexible packaging capacity in the current financial year. The expansion is being funded entirely through internal accruals.

#### **Outlook**

Despite the challenging economic environment due to the COVID-19 pandemic, the Company is currently operating its manufacturing capacities at optimum utilization levels as demand is robust from essential sectors like Agriculture & Infrastructure for PVC Pipes & Fittings and FMCG & Pharmaceuticals for Flexible Packaging. The Company expects demand will continue to increase in coming quarters.



## **Profitability Highlights**

Profitability (Rs. Crs.)	FY17	FY18	FY19	FY20
Total Revenue	278.7	296.7	345.6	389.2
growth %	10.2%	6.5%	16.5%	12.6%
EBITDA	35.7	39.3	43.2	42.4
EBITDA margin (%)	12.8%	13.2%	12.5%	10.9%
Depreciation	2.7	3.6	4.7	6.5
Interest	-	-	0.2	1.6
Profit Before Tax	33.1	35.7	38.3	34.3
PBT margin (%)	11.9%	12.0%	11.1%	8.8%

Sales Volume (MTPA)	FY17	FY18	FY19	FY20
PVC Pipes & Fittings	34,864	38,772	42,012	43,305
growth %	2.4%*	11.2%	8.4%	3.1%
Flexible Packaging	-	-	316	3,227
growth %				921.2%



## **Balance Sheet Highlights**

(Rs. Crores)

Equities & Liabilities	FY19	FY20
Shareholder's Funds	109.2	132.3
Debt	0.1	5.1
Non Current liabilities	2.2	2.4
Current liabilities	29.0	39.0
Total Equities & Liabilities	140.5	178.8

Key Ratios	FY19	FY20
Book value per share	Rs. 53.5	Rs. 64.8
ROE	26%	18.7%
<b>Current Ratio</b>	2.6:1	2.3:1
Working Capital Cycle	45 Days	45 Days

Assets	FY19	FY20
Non-current assets		
Fixed assets	43.6	54.8
Other non-current assets	22.7	25.5
Current Assets		
Inventories	17.4	29.6
Trade receivables	31.6	43.2
Cash & other financial assets	14.9	18.5
Other Current Assets	10.3	7.2
Total Assets	140.5	178.8



### Corporate Social Responsibility

Corporate Social Responsibility (CSR) has been integral part of the Prakash Group of Companies. Following are the broad areas of the initiatives:

- Providing safe drinking water facilities
- Conducting training programs for promotion of vocational skills & environmental sustainability
- Promoting health care programs
- Maintaining sports & recreational facilities
- Generating employment opportunities for local people



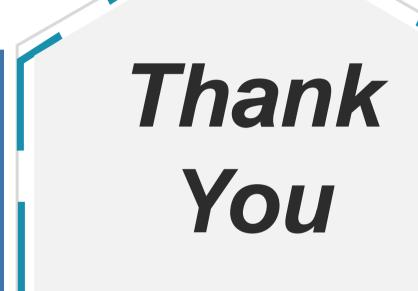




Clean & Safe Water

Education

**Wasteland Reclamation & Plantation** 



For more information:

Visit <a href="www.prakashplastics.in">www.prakashplastics.in</a>
or write to <a href="mailto:pplho@prakash.com">pplho@prakash.com</a>